

### Colorado Medicaid RAC

January 2024-March 2024





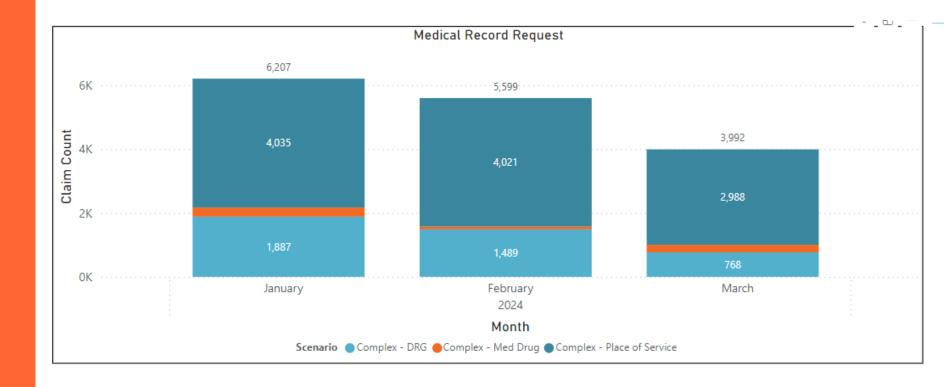




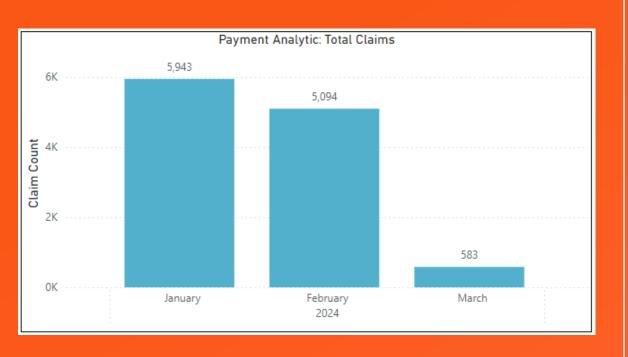


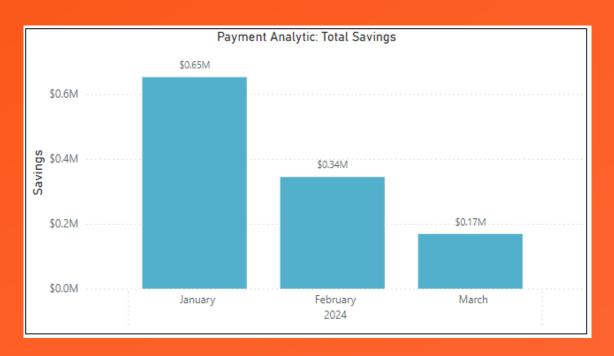
#### Complex Medical Records Request

January 2024 through March 2024

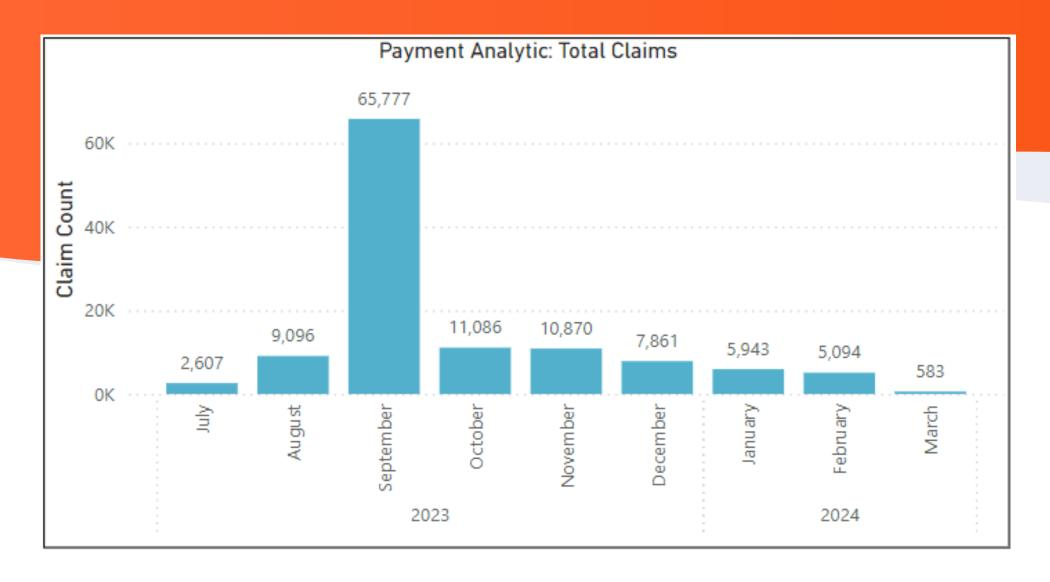


### Automated scenarios mailed this quarter






#### **Automated scenarios mailed**



## Approved Provider Extensions

Providers are often granted extensions to provide medical records or request an Informal Reconsideration. These are the number of claims that have had extensions approved this fiscal year



9,067

Medical Record extensions granted



1,759

Informal Reconsideration extensions granted

## IR Response Timeliness

How many Informal Reconsiderations had responses mailed within the required 45 days. These percentages reflect the average for the current SFY.





97%

Of Complex claims with an IR request had an IR response mailed within 45 days of the IR received date.



99%

Of Automated cases with an IR request had an IR response mailed within 45 days of the IR received date.



56,371

Total number of claims with an IR request received.

### **Finding Rate**

## **Complex Finding Rates**

Request date	Records Requested	Percent of Records Received	Finding Rate
July 2023	1,456	99%	40.06%
August 2023	4,403	99%	48.88%
September 2023	6,224	92%	48.47%
October 2023	4,705	97%	44.69%
November 2023	3,657	100%	44.55%
December 2023	3,954	99%	37.34%
January 2024	5,922	98%	46.60%
February 2024	5,510	98%	37.82%
March 2024	3,756	86%	19.68%
Total	39,587	96%	41.99%

### **Overpayments**

## Total Overpayments this SFY

Month	Automated Collected Overpayment Amounts	Automated Number of Claims with Collected Overpayments	Complex Collected Overpayment Amounts	Complex Number of Claims with Collected Overpayments
Quarter 1	\$8,047,803	22,713	\$8,726,564	1,085
Quarter 2	\$2,367,265	15,727	\$24,829,395	4,634
January 2024	\$93,815	1,210	\$4,879,636	997
February 2024	\$1,409,040	20,339	\$1,505,739	309
March 2024	\$78,612	1,378	\$475,718.59	102
Quarter 3 total	\$2,060,918	29,766	\$6,858,148.83	1,408
Quarter 4	TBD	TBD	TBD	TBD
Totals	\$12,475,986	68,206	\$40,414,108	7,127

### ASC Multiple Surgery

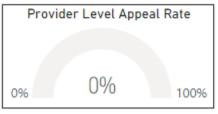
\*Only 2 providers have findings

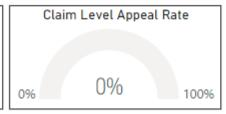
#### **Last Quarter**

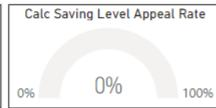








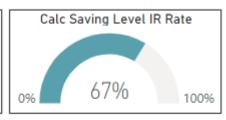


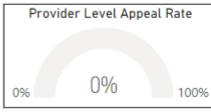


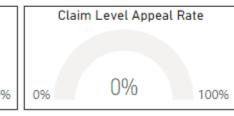
#### SFY to date

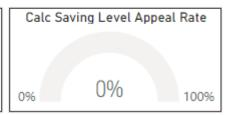






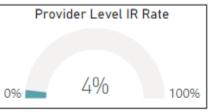






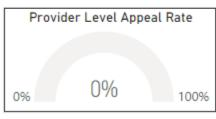
# CO RHC and FQHC Encounters one per day

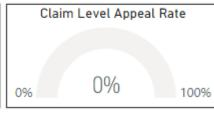
#### **Last Quarter**

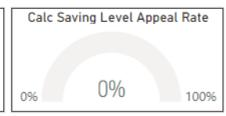




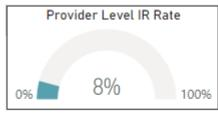




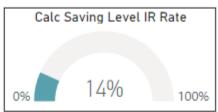


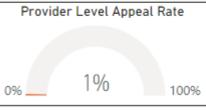


#### SFY to date

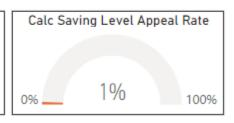








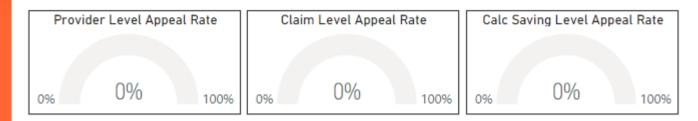




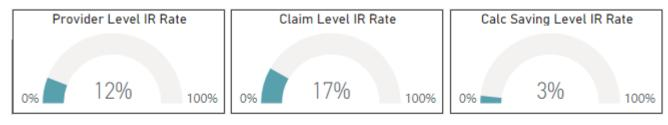
# Demographics or Inappropriate Age

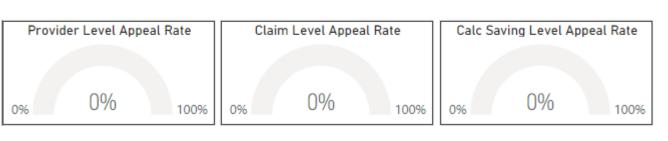
#### **Last Quarter**











### DME Rental Exceeds Purchase

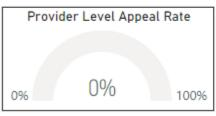
\*Only 4 providers have findings this quarter

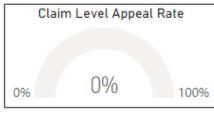
#### **Last Quarter**

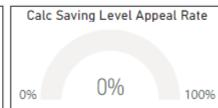






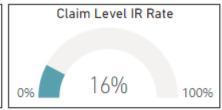






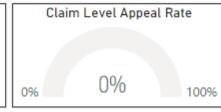
#### SFY to date

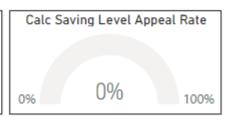












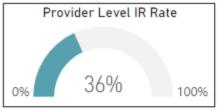
## E&M Services with modifier 59

\*Only 11 providers have findings

#### **Last Quarter**

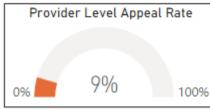
No Findings mailed this quarter for this scenario.

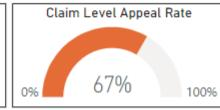
#### SFY to date

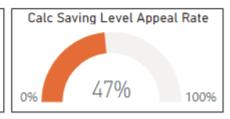









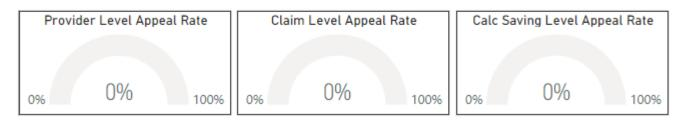




# E&M Services with modifier 59 Outpatient

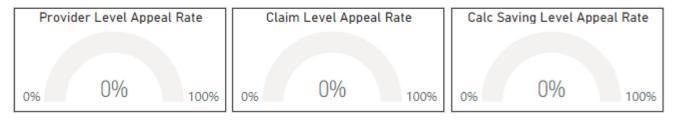
#### **Last Quarter**





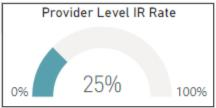
#### SFY to date



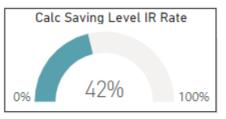


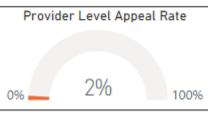
# EAPG Outpatient and Drug Split Lines

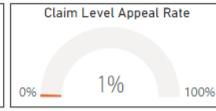
#### **Last Quarter**

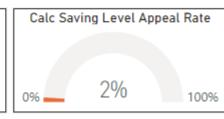












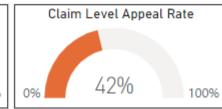
#### SFY to date

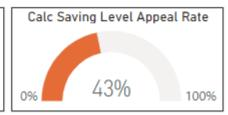












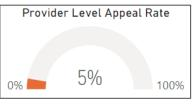
# Excessive Billing of Initial Hospital Care Codes

#### **Last Quarter**





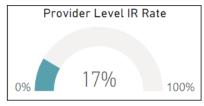






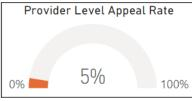


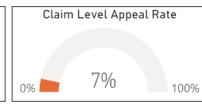
#### SFY to date

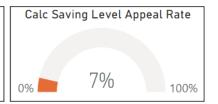









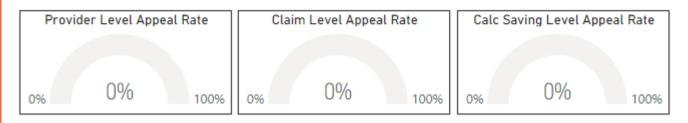




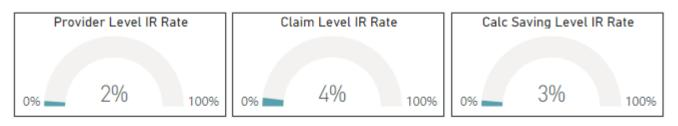
### Genetic Testing Expanded Carrier Screening

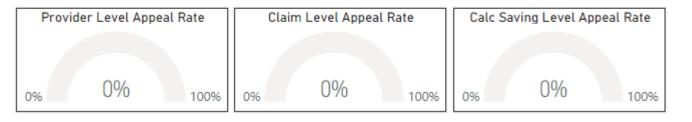
#### Last Quarter





#### SFY to date



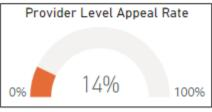


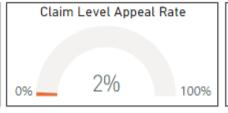
### Genetic Testing Cancer Screening

#### **Last Quarter**



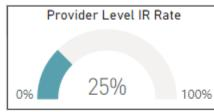


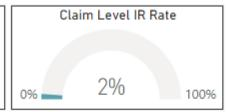




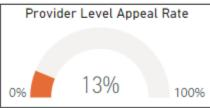


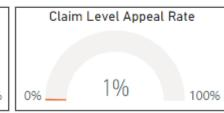
#### SFY to date

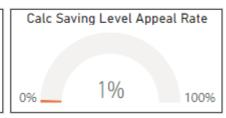










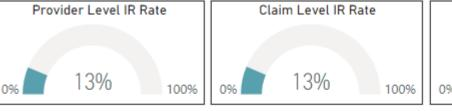


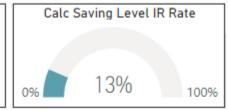
## Global days

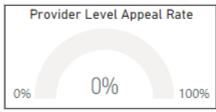
#### Last Quarter

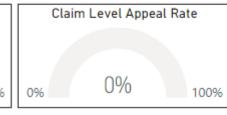
No Findings mailed this quarter for this scenario.

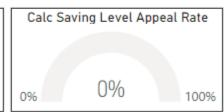
#### SFY to date












### **HCBS** while inpatient


#### Last Quarter

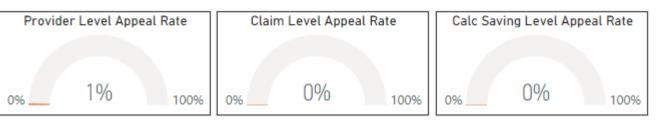






#### SFY to date

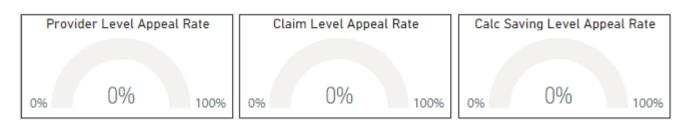




# Home Health during inpatient

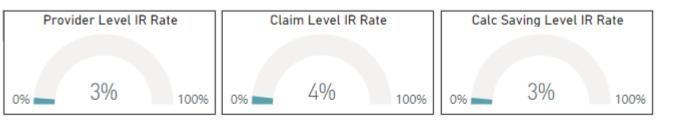
#### **Last Quarter**

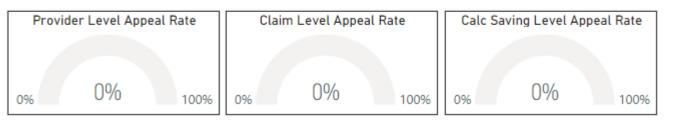




100%

#### SFY to date



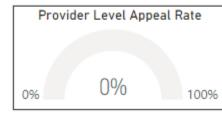


#### Last Quarter





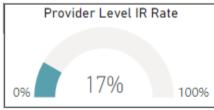






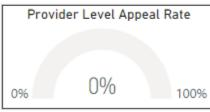


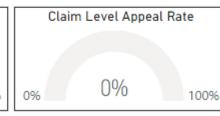
#### SFY to date

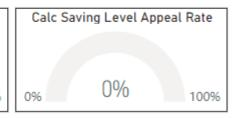












Quarter 3 January 2024-March 2024

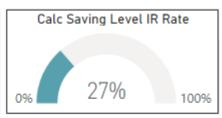
**IMRT** 

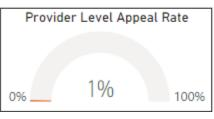
### Incorrect use of bilateral modifiers

#### **Last Quarter**





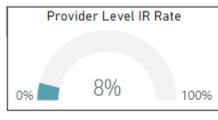




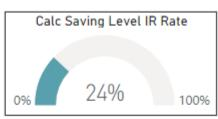


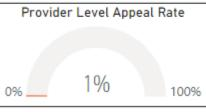


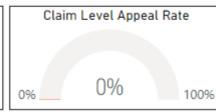
#### SFY to date

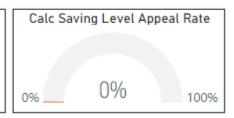






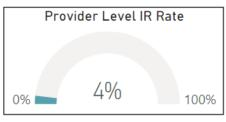




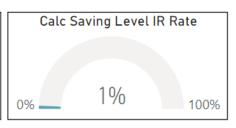


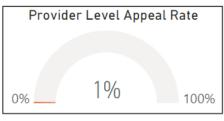
## Incorrect use of E&M Modifers

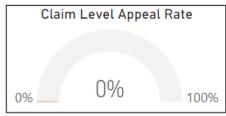
#### **Last Quarter**

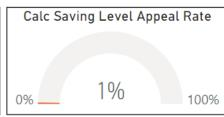




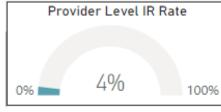




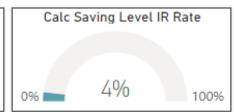


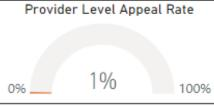


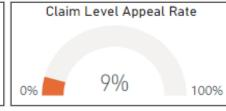
#### SFY to date

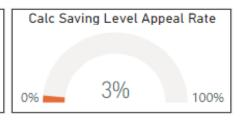










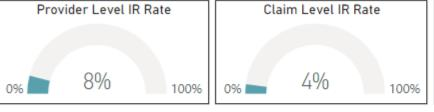


## Inpatient Duplicate

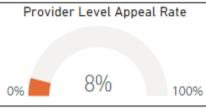
#### **Last Quarter**

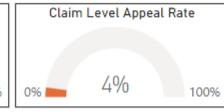
No Findings mailed this quarter for this scenario.

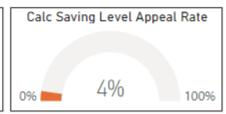
#### SFY to date





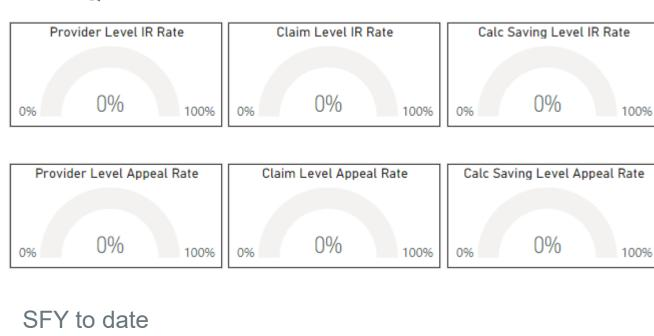





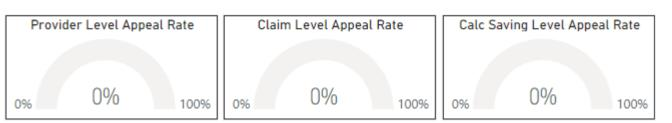


# Inpatient Transfer to specialty unit

#### **Last Quarter**







## **Inpatient Transfer**

#### Last Quarter

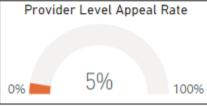
No Findings mailed this quarter for this scenario.

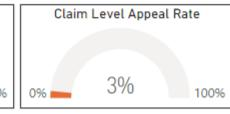
#### SFY to date

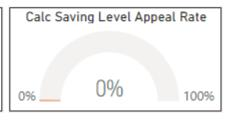










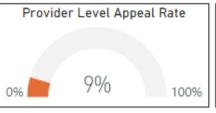


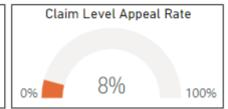
# Modifier 57 with 0- or 10-day global period

#### **Last Quarter**









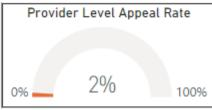


#### SFY to date













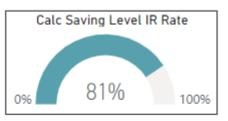
## Office Visit while inpatient

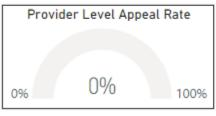
\*Only 3 providers have findings this quarter

#### **Last Quarter**

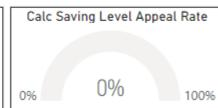




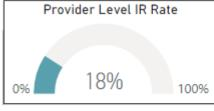


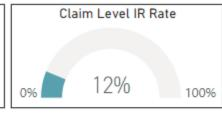


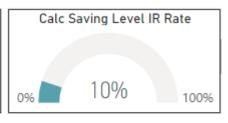


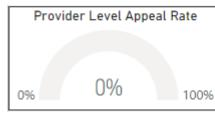


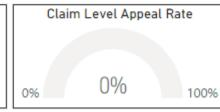
#### SFY to date

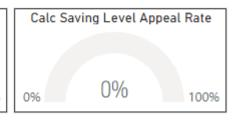














### Outpatient **NCCI**

#### Last Quarter



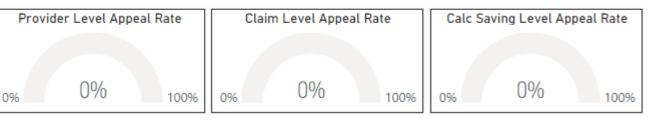
#### SFY to date

100%



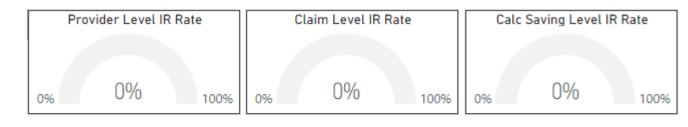
100%

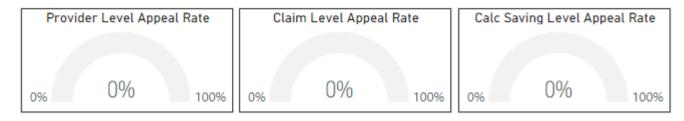
100%



## Outpatient Duplicate

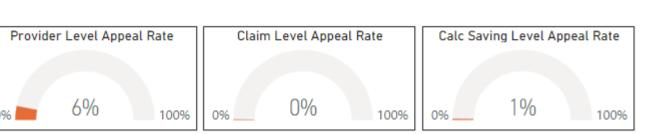
#### **Last Quarter**





#### SFY to date





## Professional NCCI

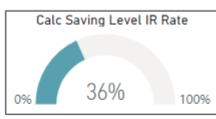
#### Last Quarter

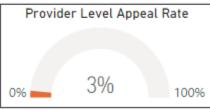
No Findings mailed this quarter for this scenario.

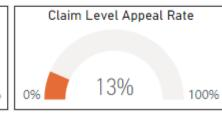
#### SFY to date

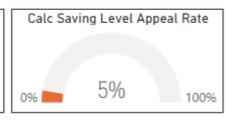












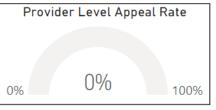
## Professional Duplicates

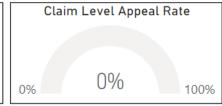
#### **Last Quarter**

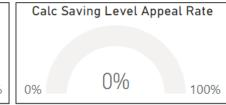




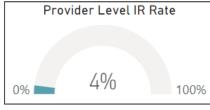


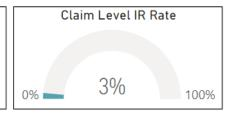




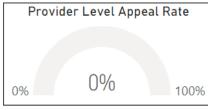


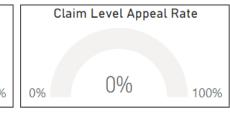
#### SFY to date









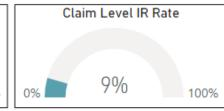


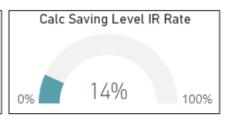


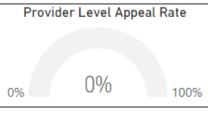
# Outpatient service while inpatient

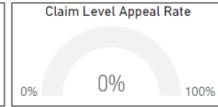
#### **Last Quarter**

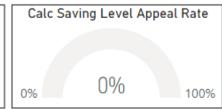












#### SFY to date

