# HB22.1302 Applicants & Awardees

Rachel Shuck, April Haynes, Tessa Stackow, and Evelyn Wiant



## Project Overview

The Colorado Legislature passed <u>House Bill 22-1302</u> in May 2022 with the goal of supporting, improving, and expanding integrated behavioral health services in Colorado. Through distribution of funds allocated by the <u>American Rescue Plan Act</u> (ARPA), the Department of Health Care Policy and Financing (Department) received \$31 million in funding for integrated behavioral health services in primary care settings. Short-term grant funding will be offered to physical and behavioral health care providers expanding access to care and treatment for mental health and substance use disorders using an evidence-based integrated care model.

# **Total Applications Summary**

151

total applications recieved

254

total sites in all applications

providers in

37

counties

\$70,875,941

total amount requested

104

total eligible applicants

1,560,000

total members served



#### **Total Applications Summary: Members**

#### All Applicants: Percentage of Medicaid Patients served

- 45% of the Applicant Sites serve a patient panel at or above 50% Medicaid and CHP+ members
- 46% average % of Medicaid members served by all applicant sites.

#### All Applicants: Serving Children and Youth

**Note:** This data includes all applicants, including ineligible provider types.

- 125 Providers, 82% of all applicants, indicated they currently serve children and youth.
- 130 Providers, 86% indicated accepting CHP+ members. Additional children and youth may be Health First Colorado Members or Dual eligible.



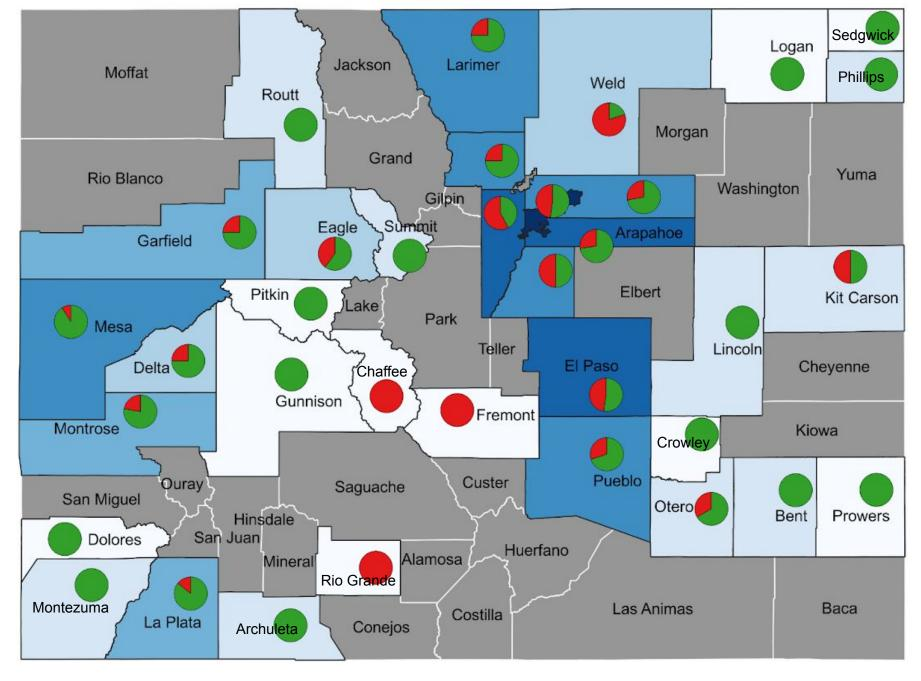
# Geographic Distribution of Counties All Applicants

Proportion of Eligible and Ineligible Applicants

- Eligible
- Ineligible

Number of Eligible Applicants per County

- \_\_\_\_ 1
- 1 3
- 3 5
- 5 9
- 9 18
- 18 38
- 38 48





## Scoring Applications

- Applications reviewed by 1302 team initially
- Internal comprehensive review consisted of 12 different HCPF department staff
- External scoring completed by Health Tech Solutions (HTS)
- Weighted scores were based on the priorities in HB 22.1302.
  - o Rural Sites, Indian Health Services Affiliations and Small or Independent Practices
  - Impact based on the organization's patient panel, % of Medicaid Members, CHP+ Members, needs of the population it serves.
  - Readiness/Sustainability approach to care, readiness for sustaining program after grant ends, contingency plan, and technology



# Eligible Applicants Summary

183

total eligible sites

Providers in 33 Colorado Counties

11

Urban

22

Rural and Frontier

105

eligible applicants

1,467,684

total members served

\$41,837,393

Total adjusted\* amount requested by Eligible Applicants



#### Eligible Applicants Summary: Members

Total % of Medicaid and CHP+ members served by all Eligible Applicants:

- 64% (67 eligible applicants) serve a patient panel at or above 50% Medicaid and CHP+ members
- 45% The average % of Medicaid and CHP+ members served by eligible applicants

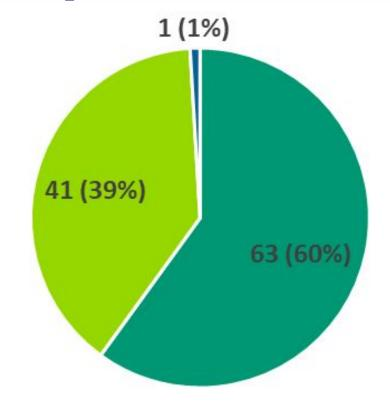
Eligible Applicants Serving Children and Youth, and accepts CHP+

- 87 Eligible Applicants (84%), indicated they currently serve children and youth
- 98 Eligible Applicants (94%) indicated accepting CHP+ members

Note: Additional children and youth may be Health First Colorado Members or Dual eligible.



### Eligible New Implementation vs Expansion Track











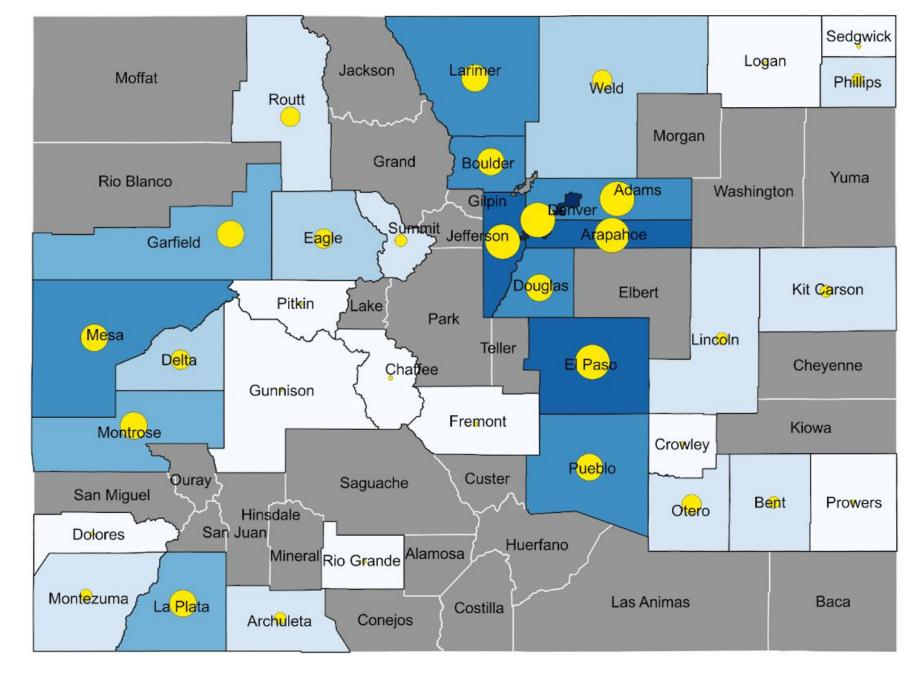
#### **Geographic Distribution** of Counties **Eligible Applicant Sites**

Number of sites per county

- 1 2
- 5 12
- 12 48

#### Sites per county

- 5 9
- 18 38





# Proposed Grantees Summary

represent

77%

of all eligible applicants

148

sites

81

grantees

842,025

total members served

\$28,680,441

awarded funds



## **Funding Details**

- No site awarded over the maximum amount per site allowable per HB22-1302
- A portion of grant funds are not yet allocated to grantees
  - many applications had missing areas such as indirect, fringe, included match that did not require it
  - maintaining funds to work with awardees and adjust submitted budgets
  - any additional funding will be distributed to additional sites
- 100% of all funding will be allocated up to \$29 million



## Geographic Distribution of Counties Proposed Grantees Sites

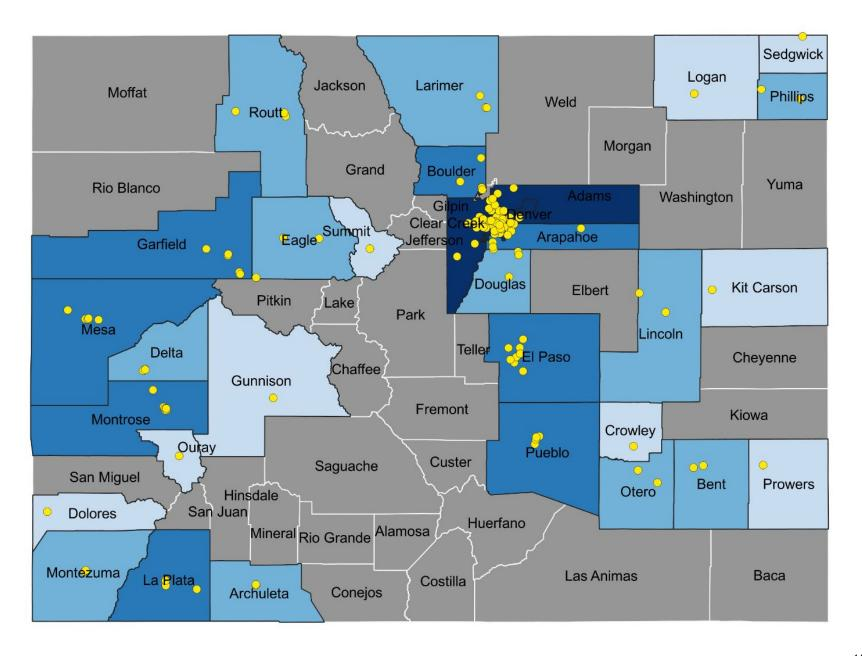
Grantee Locations

Number of Grantees Per County

1 - 3

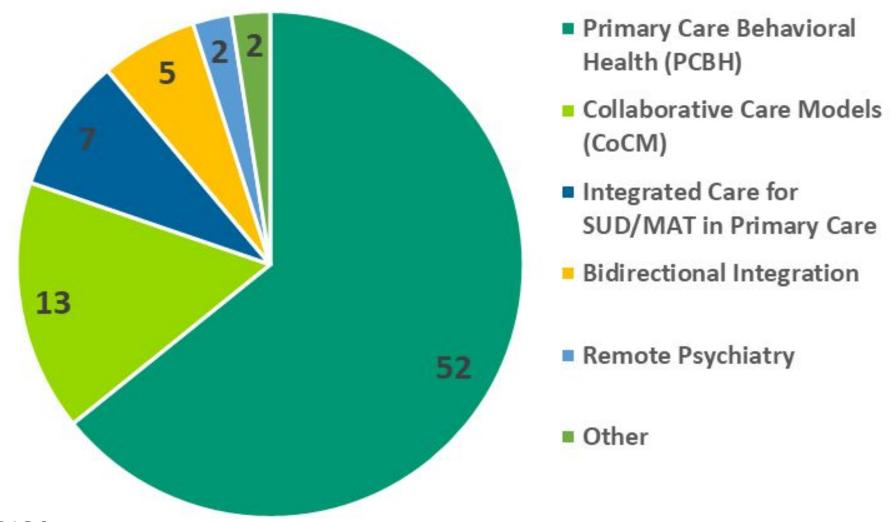
3 - 10

10 - 30





### Distribution of Proposed Models





90 Day Timeline

**Grantees announced** 

Next Steps

**Contract negotiations** 

**Contract executions** 

Workplans begin





# Thank you!