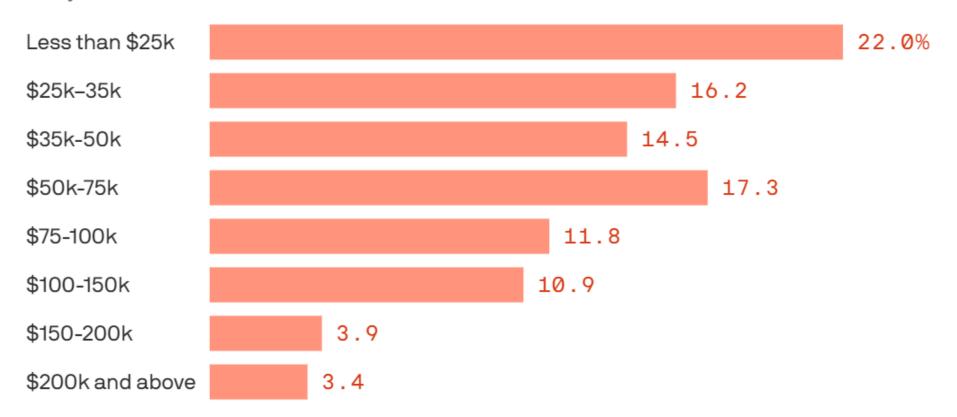
COVID-19 Vaccination Insights and Disparities

Updated September 2021



Income Disparity in Vaccine Uptake

Share of unvaccinated Americans, by household income

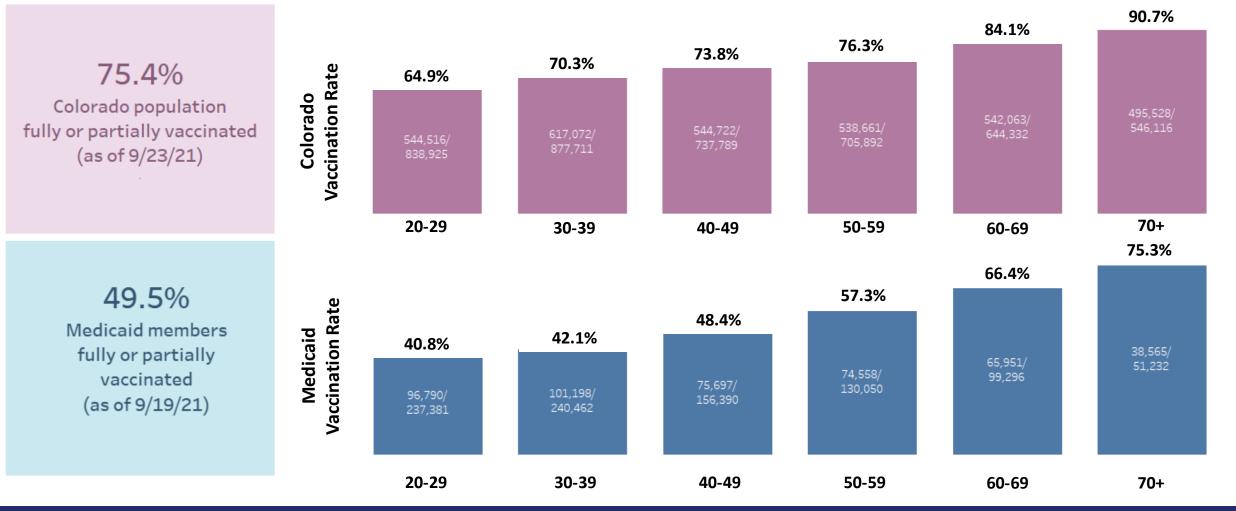


Survey of U.S. adults on their COVID-19 vaccination status, June 9-21, 2021

Data: U.S. Census Household Pulse Survey; Note: Does not include respondents who didn't report income; Chart: Axios Visuals



COVID-19 Vaccination Uptake Disparity 25-Point Gap Btw Low Income and Other Coloradans (Age 20 + only)





Note: Bars represent the vaccination rate within each age group (e.g. 75.3% of Medicaid members 70+ have received at least 1 dose of COVID-19 vaccine). Vaccination rates reported here include both fully and partially vaccinated members. Data only includes ages 20 and above. Data is as of 9/23/21 for the statewide rates and as of 9/19/21 for the Medicaid **Department of Health Care** rates. Statewide vaccine data was received from CDPHE. Statewide total population data was downloaded from the census website and represents the 7/1/2019 population estimate (based off of the 2010 census).

3

Inside Medicaid, disparity reduced among people of color through concerted efforts

| Asian | 20,838/27,716 | |
|--|-----------------|-------|
| Hispanic/Latino | 157,588/318,934 | 49.4% |
| Other/Unknown Race | 30,965/65,580 | 47.2% |
| Not Provided | 64,004/136,289 | 47.0% |
| White/Caucasian | 218,014/472,732 | 46.1% |
| Black/African American | 31,644/74,289 | 42.6% |
| Other People of Color | 16,756/40,233 | 41.6% |
| American Indian/Alaska Native | 4,569/11,011 | 41.5% |
| Native Hawaiian/Other Pacific Islander | 1,216/3,144 | 38.7% |

Thank you to providers, pharmacists and RAEs for your incredible contributions to reducing gaps.

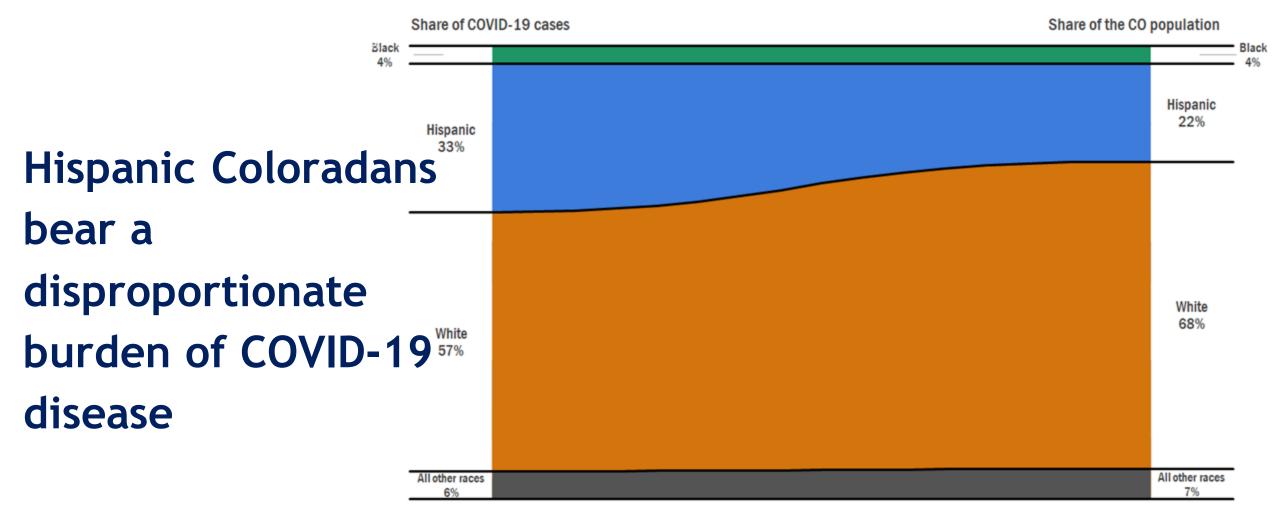


COLORADO Department of Health Care Policy & Financing

Note: Bars represent the vaccination rate within each race/ethnicity group (e.g. 75.2% of eligible Asian members have received at least 1 dose of COVID-19 vaccine). Data only includes Medicaid members 12 and above. Data includes vaccine service dates through 9/19/21. Vaccination rates reported here include both fully and partially vaccinated members.

75.2%

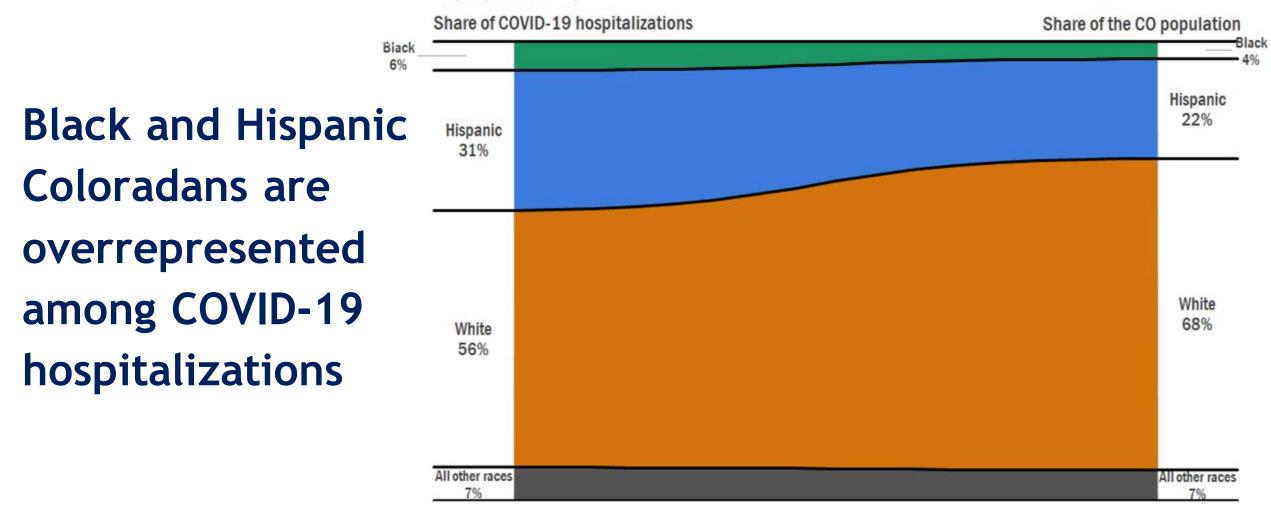
Hispanic Coloradans are disproportionately impacted by COVID-19. If there were no difference in COVID-19 case burden, the shares on both sides of the chart would be equal.



Source: Colorado Department of Public Health and Environment, Colorado Electronic Disease Reporting System (CEDRS), 03/01/2020-08/13/2021 Data note: Those with missing data for race/ethnicity (19.9%) were excluded from analysis.



Black and Hispanic people have been admitted to the hospital for COVID-19 disproportionately.



Source: Colorado Department of Public Health and Environment, Colorado Patient Hospitalization Surveillance (COPHS), 03/02/2020-08/13/2021. Data note: Those with missing data (3.4%) for race/ethnicity were excluded from analysis.



A majority of CO COVID cases that resulted in hospitalizations are among the unvaccinated

Daily Snapshot: Breakthrough Cases



PEOPLE CURRENTLY HOSPITALIZED WITH COVID-19 IN COLORADO

894 Hospitalized

*from daily numbers reported by hospitals

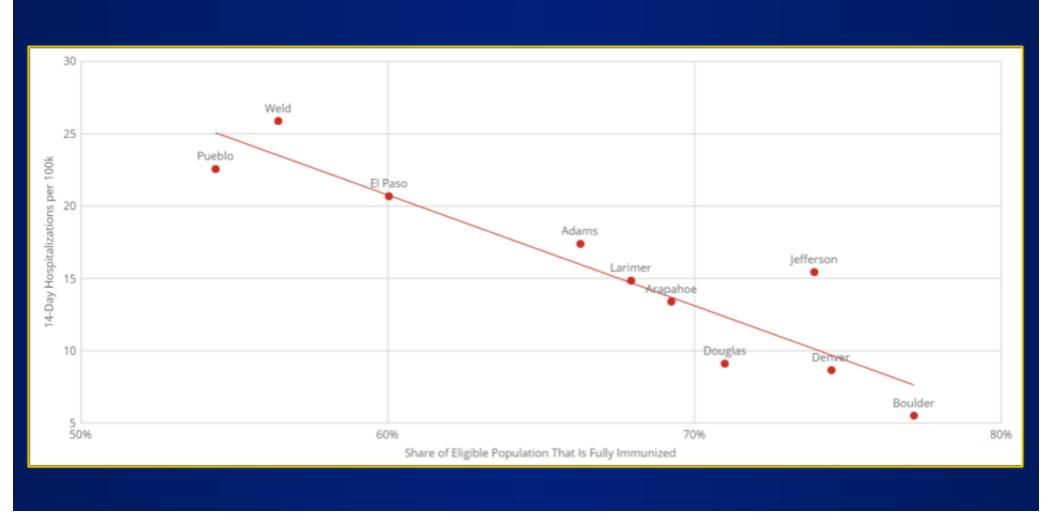
726 not fully vaccinated • 168 vaccinated

September 9's daily snapshot



COLORADO Department of Health Care Source: CDPHE COVID-19 Incident Commander Scott Bookman "Daily Snapshot: Breakthrough Cases" (9/9/21) Policy & Financing

Comparison of County-level Hospitalization Rates and Vaccination Rates



Counties that tend to have the highest hospitalization rates tend to be the counties with the lowest vaccination rates.

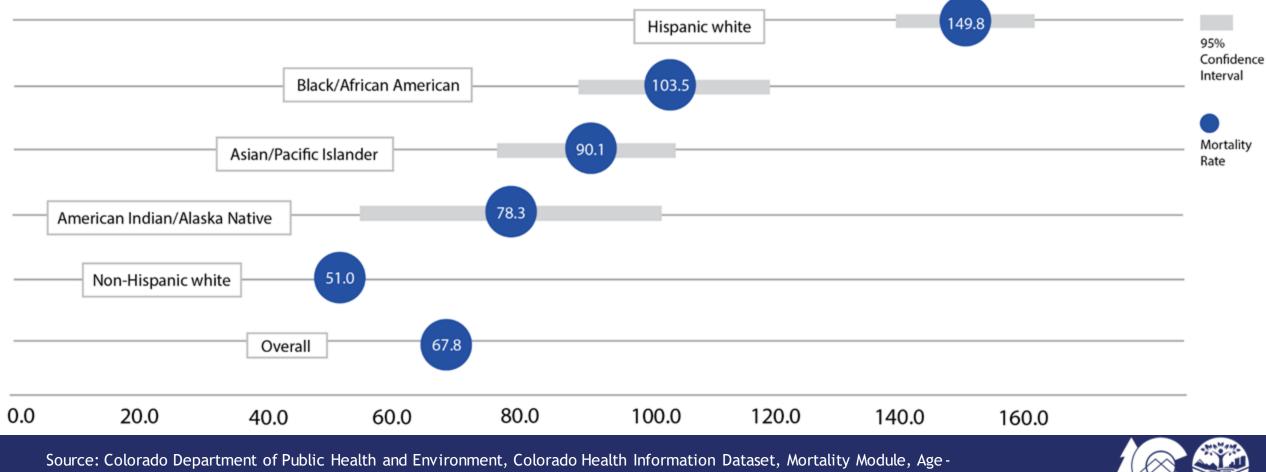


COLORADO Department of Health Care S Policy & Financing

Source: State of Colorado (9/21/21)

COVID-19 mortality rates are significantly higher for people of color in Colorado

Age-adjusted death rate from COVID-19 per 100,000 population



Adjusted Mortality Rates, 2020.

Unprecedented rise of respiratory virus infections in kids

- Pediatric inpatient & P-ICU volumes significantly and alarmingly higher than normal
- ER visits & admissions for respiratory disease unseasonably high and rising
- Trends driven by dramatic, off season (never seen before) rise in RSV, other seasonal respiratory viruses & COVID-19



- This rise in cases began before school started
- COVID-19 cases in Colorado's school-aged children more than doubled in the first three weeks of the school year
- Increase most notable ages 6-11
- Our state has a limited number of pediatric beds and staff to enable them



Protect Our Children A Message from the Nation's Children's Hospitals

Children's hospitals are on the frontline of care for kids, anchoring the pediatric safety net for the most vulnerable among us. Tragically, rising numbers of COVID-19 infections among children, surging cases of respiratory illnesses such as RSV, and the pandemic's ongoing impact on mental health are pushing our children's hospitals to capacity. Combined with significant hospital workforce shortages, the pediatric safety net for all children is being threatened in unprecedented ways.

We call on leaders in the public and private sectors and the American public to stand with us to help protect our children.

- All eligible populations should be vaccinated.
- Everyone should mask responsibly, particularly during school and while attending large gatherings.
- All should adhere to proven safe practices of social distancing and hand washing.

Together, we can keep our children safer. They need our support, our care and our commitment to their future. They need it now.

With urgency and respect,

The Presidents, CEOs and Executive Directors of the nation's children's hospitals



8/30/21

As ICU beds fill up, CO hospitals begging people to get vaccinated for COVID & flu

- CO ICUs almost full fewer ICU beds available now than during the worst days of last winter Larimer County >100% & South CO >95% ICU beds full; admissions tripling in some hospitals; 28% hospitals w/ staff shortages; burnout
- CO hospitals are strained, but less than other states in the region due to higher vaccination rate plus Colorado systems have surge capacity

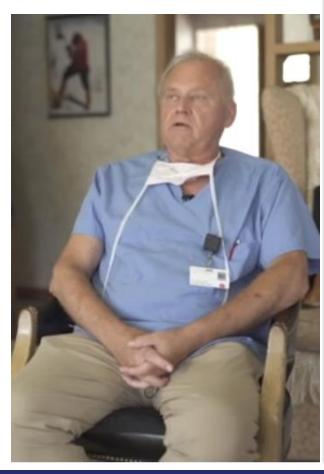


"We desperately need the community to get vaccinated," said Dr. Stephen Cobb, CMO, Centura Health.



COVID taking a heavy toll on rural hospitals

- Dr. Kurt Papenfus, who is recovering from long-haul COVID symptoms, was the only doctor in a rural Colorado hospital. When he got sick last year during a surge in cases, it put a huge strain on his hospital staff. He is one of few doctors serving 2,000 square miles.
- High proportion of cases are unvaccinated. The high severity of illness & acuity in rural areas takes a toll on limited resources & overwhelms staff.



"I was very healthy, you know, climbed a bunch of mountains...And I really thought, 'Well, if I get COVID, I should be okay. Man, it took months to get better," Dr. Kurt Papenfus. "When they really needed me, I was taken out by COVID."

