Joint House and Senate Health and Human Services Committee Colorado Department of Health Care Policy & Financing HB 14-1051 Update

Bonnie Silva, Office of Community Living Director Joined by:

Shari Repinksi, CEO, Rocky Mountain Human Services Randy Brodersen, CEO, North Metro Community Services 2025



Today's Presentation

Annual update on House Bill 14-1051: Developmental Disabilities Strategic Plan

- ✓ Background on Programs for People with Intellectual and Developmental Disabilities
- ✓ Waiting List Progress & Management
- ✓ New Enrollments Update
- ✓ Cost Estimate
- ✓ Outreach Improvements & Related Initiatives



Program Background



Who Receives Long-Term Services & Supports?





Children & Adolescents
ages 20 & younger & qualifying former foster care youth





Adults ages 21-64





Older Adults ages 65 or older

Cross Disability

- Physical Disabilities i.e., Spinal Cord Injury, Parkinson's disease
- Cognitive Disabilities I/DD, Brain Injury, Dementia
- Mental Health

86% have a **chronic condition** (compared to 28% of all Medicaid members)

37% have 5 or more chronic conditions



Long-Term Services & Supports Programs

Home & Community Based 50,034 Services (HCBS) Waivers **State-Funded Only** 7,526 **Programs** 12,628 **Facility-Based Programs** Program for All-Inclusive 5,590 Care for the Elderly Long-Term Home Health & 5,045 **Private Duty Nursing**

Total Served in LTSS 80,823

HCBS Waiver Enrollment in Colorado

Adult Waivers	Enrollment	Children's Waivers	Enrollment		
Brain Injury (BI)	684	Children's Extensive Support (CES)	2,842		
Community Mental Health Supports (CMHS)	3,637	Children's Home & Community -Based Services (CHCBS)	2,265		
Complementary & Integrative Health (CIH)	286	Children with Life Limiting	127		
*Developmental Disabilities (DD)	7,951	Illness (CLLI)	127		
Elderly, Blind & Disabled (EBD)	27,404	Children's Habilitation Residential Program (CHRP)	266		
Supported Living Services (SLS)	4,572	Total Members Served on Waivers: 50,034 (15,631 on IDD waivers)			



Waiting List Progress and Management



HCBS Waiver Program Growth

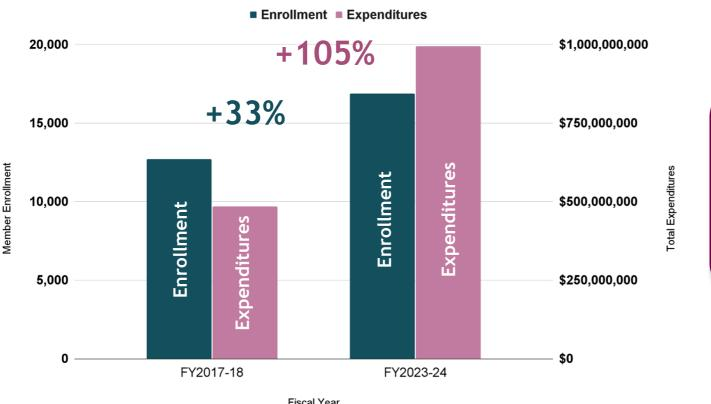
HCBS Waiver - Children	CLLI	CHCBS	CHRP	CES
Current Enrollment	127	2,265	266	2,842
Waiver Cost per member/year	\$4,000	\$88,000	\$71,000	\$31,000
Enrollment Growth FY18-24	-22%	+47%	+808%	+72%

Merging July 1, 2025

HCBS Waiver - Adults	СНІ	DD	ВІ	EBD	SLS	CMHS
Current Enrollment	286	7,951	684	27,404	4,572	3,637
Waiver Cost per member/year	\$69,000	\$97,000	\$75,000	\$37,000	\$22,000	\$16,000
Enrollment Growth FY18- 24	+153%	+53%	+49%	+17%	-7%	+6%



Investments into IDD Services

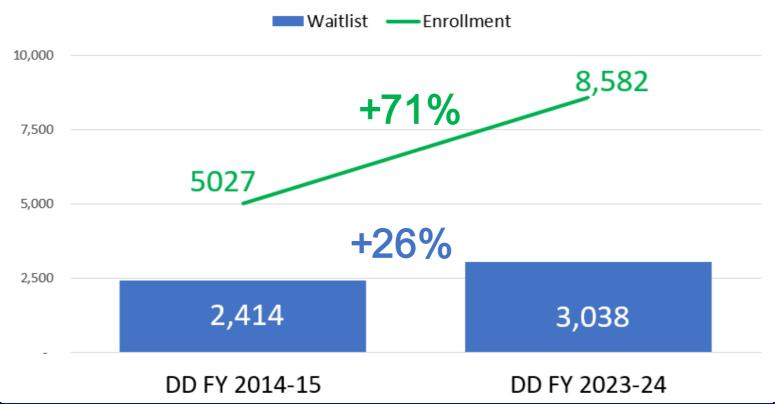


FY2023-4 19,840 Members Served Across all Waivers

Fiscal Year

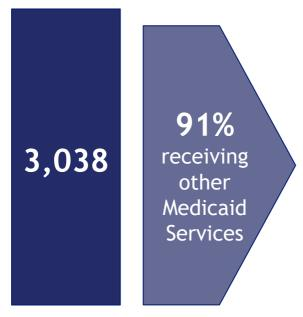
Waiting List Progress

DD Enrollments and Waitlist





Meeting The Needs of Members



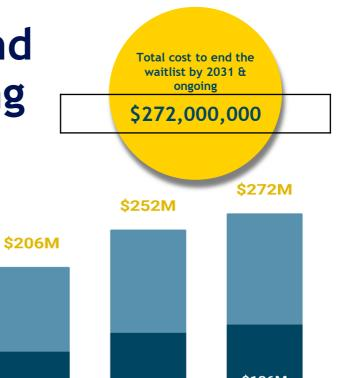
"As Soon As Available" DD Waiting List

Declinations are not Uncommon

25%
Declination Rate

Primary Declination
Reason: Individuals
reporting they are happy
with their current services

Estimated Cost to End the DD Waiver Waiting List



Amount Invested in **Ending the Waitlist Since** FY 14-15

\$70M

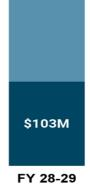
\$35M

FY 25-26

\$287,000,000+











Year

■ Federal Match
■ General Fund



Improvements to Member Outreach: General

Members and stakeholders have expressed how challenging it is to understand and navigate LTSS programs

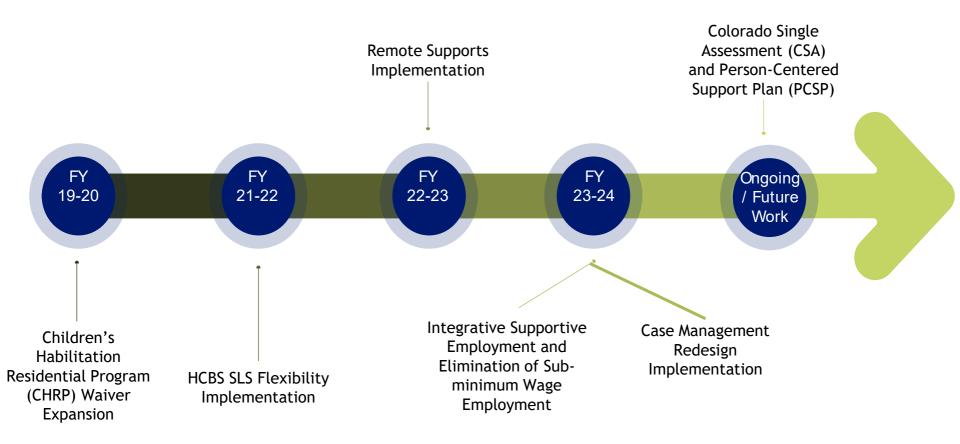
- Conducted learning exchanges with 66 community-driven organizations to increase knowledge and capacity to navigate and enroll in HCBS in underserved communities
- Worked with members and advocates on a comprehensive new HCBS Enrollment Guide in English and Spanish
- Developed 14 new brochures/posters that explain various HCBS and LTSS programs, as well as charts comparing all HCBS waivers
- Translated 63 documents and forms in up to six languages
- Created a new hcpf.colorado.gov/learn-about-ltss webpage with these resources and links, and more



Appendix



Related Initiatives





Thank You!

