## **MPRRAC Meeting**

**November 18, 2016** 9:00 AM – 12:00 PM Facilitator – Lila Cummings

Presenters – Kate Davidson Richard Delaney Jesse Durfee Elizabeth Freudenthal Elizabeth Lopez Alex Weichselbaum



COLORADO

## Agenda

Meeting Minutes Review	9:00-9:15 AM
Guiding Principles & Participation	9:15-9:25 AM
2016 Recommendation Report	9:25–9:45 AM
Physician Services Presentation (pt. 1)	9:45-10:30 AM
Break	10:30-10:40 AM
Break Physician Services Presentation (pt. 2)	10:30–10:40 AM 10:40–11:30 AM



## Meeting Minutes Review



COLORADO

## Guiding Principles & Participation



COLORADO

## 2016 Recommendation Report



COLORADO

## **Physician Services**



COLORADO

## **Physician Services Overview**

- Physician Services are services furnished in the office, the patient's home, a hospital, a nursing facility or elsewhere.
- Physician Services are a mandatory State Plan benefit.
- All Physician Services appear on the Fee Schedule.
- Physician Services will be reviewed by this committee over two years (see the <u>rate review five-year schedule</u>).



## **Physician Services Overview**

#### Year Two Review (this year):

- Cardiology
- Cognitive Capabilities Assessments
- ESRD and Dialysis Treatments
- Gastroenterology
- Ophthalmology
- Ear, Nose, and Throat
- Respiratory
- Speech Therapy
- Vascular

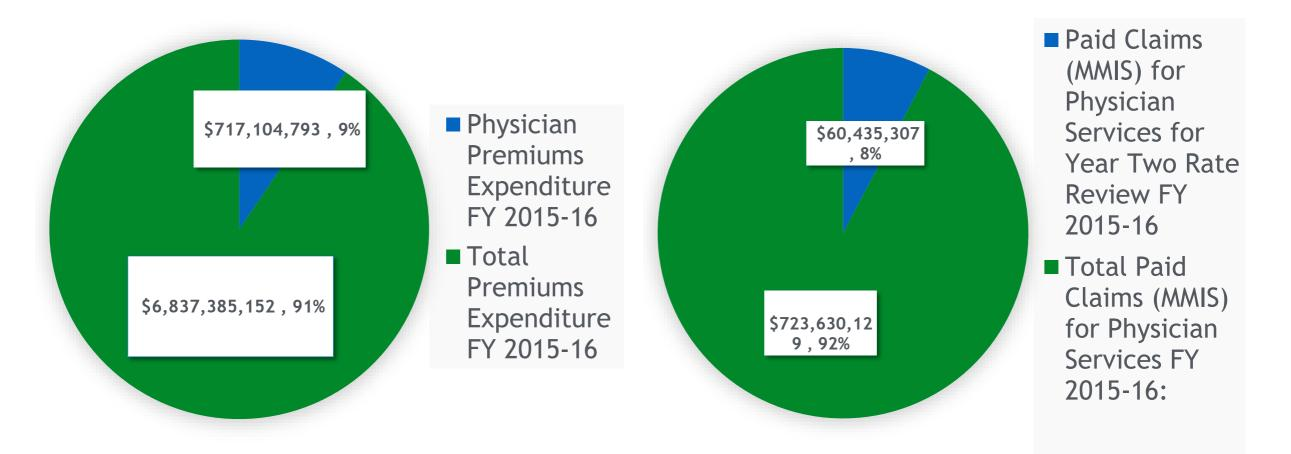
#### **Year Three Review:**

- Evaluation & Management
- Radiology
- Vaccines and Immunizations
- Psychiatric Treatment
- Allergy
- Sleep Studies
- Neurology
- Motion Analysis
- Genetic Counseling
- Health and Behavior Assessments
- Infusions and similar products
- Diagnostic and Therapeutic Skin
  Procedures
- Physical Therapy
- Treatment of Wounds
- Miscellaneous Services



## **Physician Services Overview**

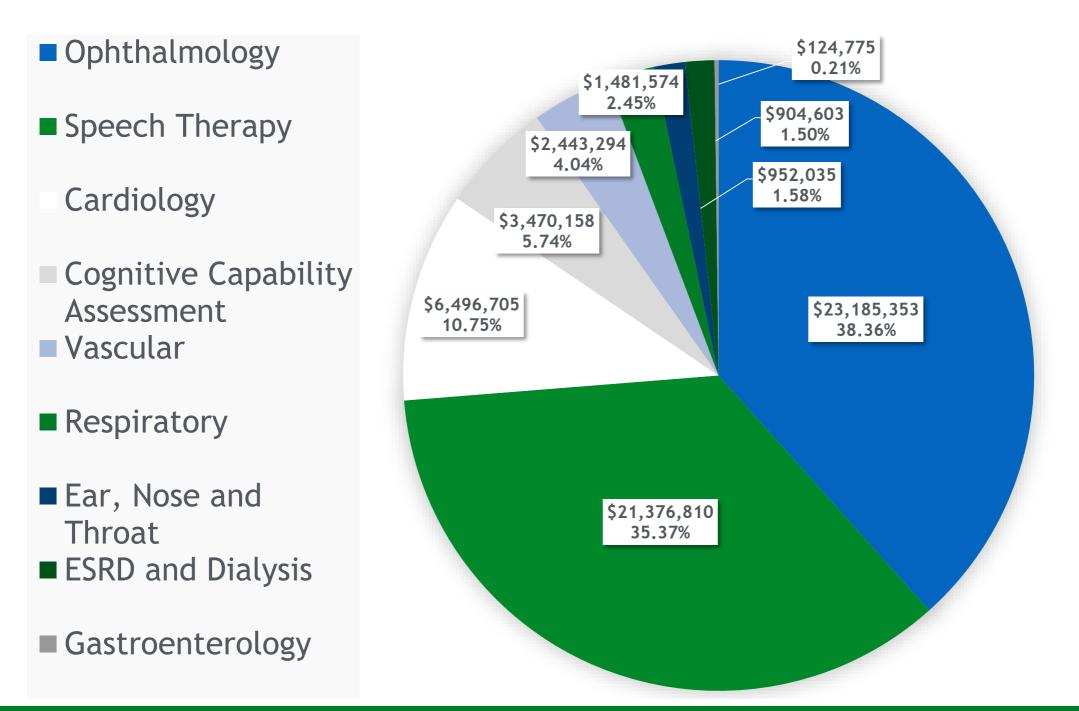
FY 2015-16 Physician Premiums Expenditure within total Premiums Expenditure (left) and FY 2015-16 Physician Paid Claims for Year Two of the Rate Review Process within Total Physician Paid Claims (right).





## **Physician Services Overview**

FY 2015-16 Year Two Physician Services Paid Claims





## **Physician Services Overview**

FY 2015-16 Year Two Physician Services Paid Claims

Service Type	Paid Amount Share	
Ophthalmology	\$23,185,353	38.36%
Speech Therapy	\$21,376,810	35.37%
Cardiology	\$6,496,705	10.75%
Cognitive Capability Assessment	\$3,470,158	5.74%
Vascular	\$2,443,294	4.04%
Respiratory	\$1,481,574	2.45%
Ear, Nose and Throat	\$952,035	<b>1.58</b> %
ESRD and Dialysis	\$904,603	1.50%
Gastroenterology	\$124,775	0.21%
Total	\$60,435,307	100%



## Physician Services Workgroup Impressions

- Commonly referred to as "professional" services; (workgroup's experience that a minority of the services are provided by physicians).
- Two major groupings of services:
  - Evaluation and treatment services: Ophthalmology and Speech
  - Diagnostic testing: Others
- Two major "typical" locations:
  - > Hospital-based: Cardiology, Vascular, Gastroenterology
  - Clinic-based: Ophthalmology, Speech, Cognitive Capabilities Assessment, Ear, Nose, and Throat, Respiratory

Slide prepared by the MPRRAC Physician Services Workgroup

## **Physician Services Presentation Structure**

- Service Description (including utilizer and provider characteristics)
- Physician Services Workgroup Impressions
- Preliminary Rate Comparison Analysis
- Utilization and Access Analysis



## Physician Services -Ophthalmology



# *Ophthalmology – Service Description and Utilizer and Provider Characteristics*

- Eye exams, as well as screening and diagnosing problems associated with the eye system (CPTs 92002-92499; HCPCS S0620 and S0621)
- Utilizers tend to be children; more females utilizing services
- Predominantly provided in the office setting
- A targeted rate increase (TRI) for eye exams began in 2014 and a TRI for retinal screening and diagnostic services, as well as frames and lenses, began in 2015



### Workgroup Impressions - Ophthalmology

- Three groups of codes
  - > Eye exams: Performed by optometrists, ophthalmologists
  - Diagnostic tests (ex., visual field testing, computerized picture of retina): Performed by technicians, interpreted by optometrists or ophthalmologists
  - Corrective lens fitting (glasses, contacts): Performed by opticians
- Typical setting: office or clinic

Slide prepared by the MPRRAC Physician Services Workgroup

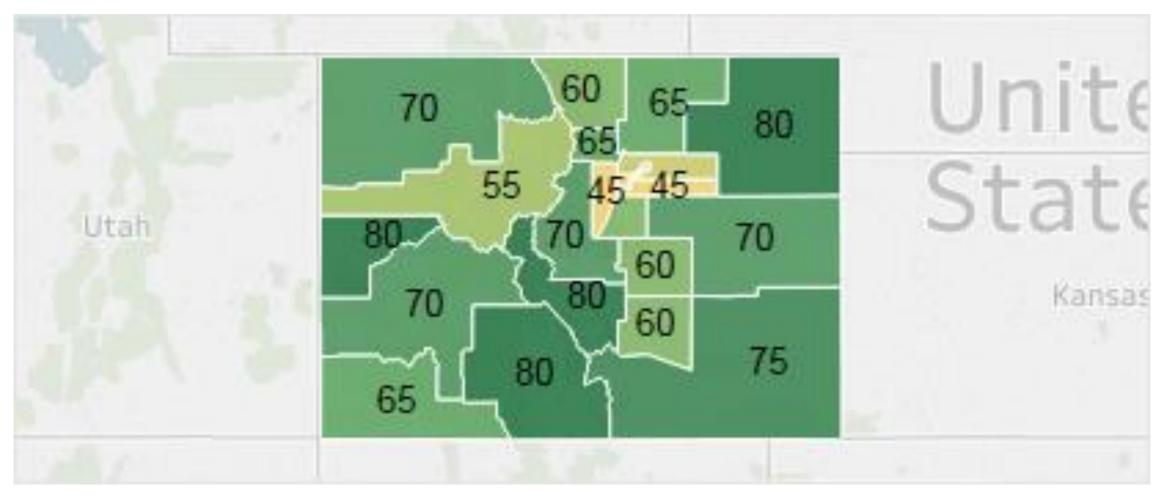
### Ophthalmology – Rate Comparison Analysis

Ophthalmology	Repriced Colorado	Repriced to Comparator	Colorado to Comparator
Medicare	\$21,469,253	\$26,984,824	79.60%
Other States' Avg	\$2,577,949	\$5,378,492	47.90%
Combined	\$24,047,202	\$32,363,316	74.30%
Benchmark			

- *Repriced Colorado* refers to the amount Health First Colorado would have paid in FY 2015-16, using Health First Colorado's FY 2016-17 Fee Schedule rates and FY 2015-16 utilization.
- *Repriced to Comparator* refers to the amount Health First Colorado would have paid in FY 2015-16, using a comparator's rates and Health First Colorado FY 2015-16 utilization.
- *Colorado to Comparator* refers to the percent of the comparator rates that Health First Colorado pays.
- Medicare rates are used as comparator rates when available; otherwise, an average of other state Medicaid rates is used for comparison. The combined benchmark incorporates both comparators.



### **Ophthalmology – Utilization and Access Analysis**



#### Index Score





## Physician Services – Speech Therapy



### Speech Therapy – Service Description and Utilizer and Provider Characteristics

- Services to address and remedy speech language deficits (CPTs)
- Utilizers tend to be children; more males utilizing services
- Most often provided in the outpatient hospital and office setting



### Workgroup Impressions – Speech Therapy

- Services typically performed by speech-language pathologists (SLP)
- Two groups of codes
  - > Diagnosis: Ex: evaluating speech or swallowing function
  - > Therapy: Ex: Speech therapy, feeding therapy
- Typical setting: school, outpatient hospital, office, and home.

Slide prepared by the MPRRAC Physician Services Workgroup

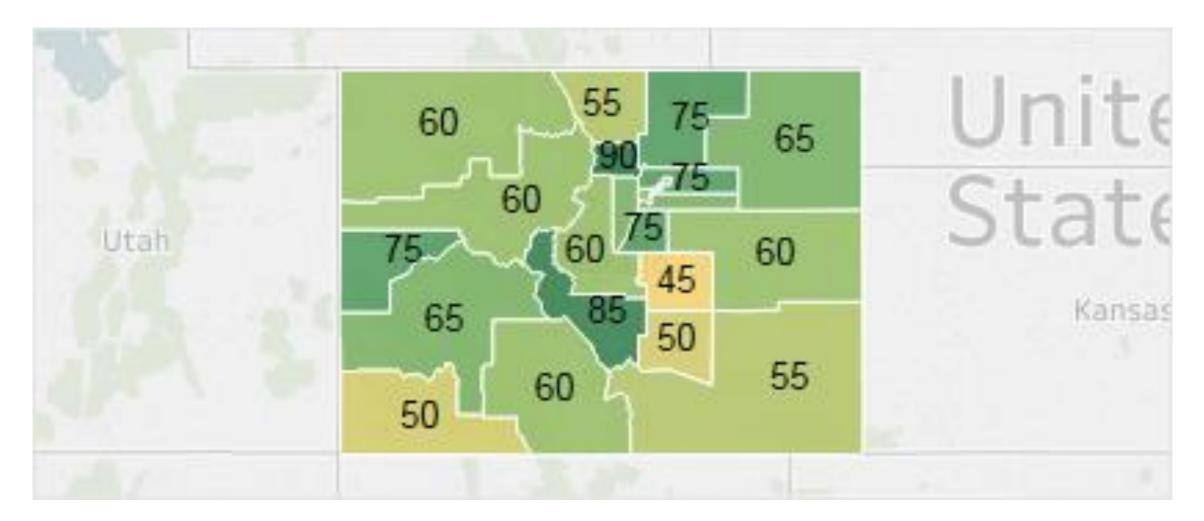
### Speech Therapy – Rate Comparison Analysis

Speech Therapy	Repriced Colorado	Repriced to Comparator	Colorado to Comparator
Medicare	\$21,523,174	\$30,325,052	71.00%
Other States' Avg	\$257,561	\$340,504	75.60%
Combined	\$21,780,736	\$30,665,556	71.00%
Benchmark			

- *Repriced Colorado* refers to the amount Health First Colorado would have paid in FY 2015-16, using Health First Colorado's FY 2016-17 Fee Schedule rates and FY 2015-16 utilization.
- *Repriced to Comparator* refers to the amount Health First Colorado would have paid in FY 2015-16, using a comparator's rates and Health First Colorado FY 2015-16 utilization.
- Colorado to Comparator refers to the percent of the comparator rates that Health First Colorado pays.
- Medicare rates are used as comparator rates when available; otherwise, an average of other state Medicaid rates is used for comparison. The combined benchmark incorporates both comparators.



### Speech Therapy – Utilization and Access Analysis



Index Score	
45	90



## Physician Services -Cardiology



COLORADO

### Cardiology – Service Description and **Utilizer and Provider Characteristics**

- Testing and treating the heart (CPTs 92920-93799)
- Utilizers of cardiology services tend to be adults; more females utilizing services
- Most often provided in the outpatient hospital setting (including Emergency Room)



Health Care

### Workgroup Impressions – Cardiology

#### Hospital-based diagnostic studies

- Example: Echocardiogram
- Ordered by many different types of physicians
- Performed by technicians and interpreted by cardiologists
- Typical setting: Inpatient hospital, outpatient hospital, cardiology office

#### Electrocardiogram (EKG)

- Ordered by many different types of physicians and interpreted by cardiologists
  and some primary care physicians
- Typical setting: Office, inpatient/outpatient hospital, etc.

#### Catheter procedures (diagnostic and therapeutic)

- Example: Cardiac catheterization, coronary artery stent placement
- Performed by cardiologists
- Typical setting: outpatient or inpatient hospital

Slide prepared by the MPRRAC Physician Services Workgroup

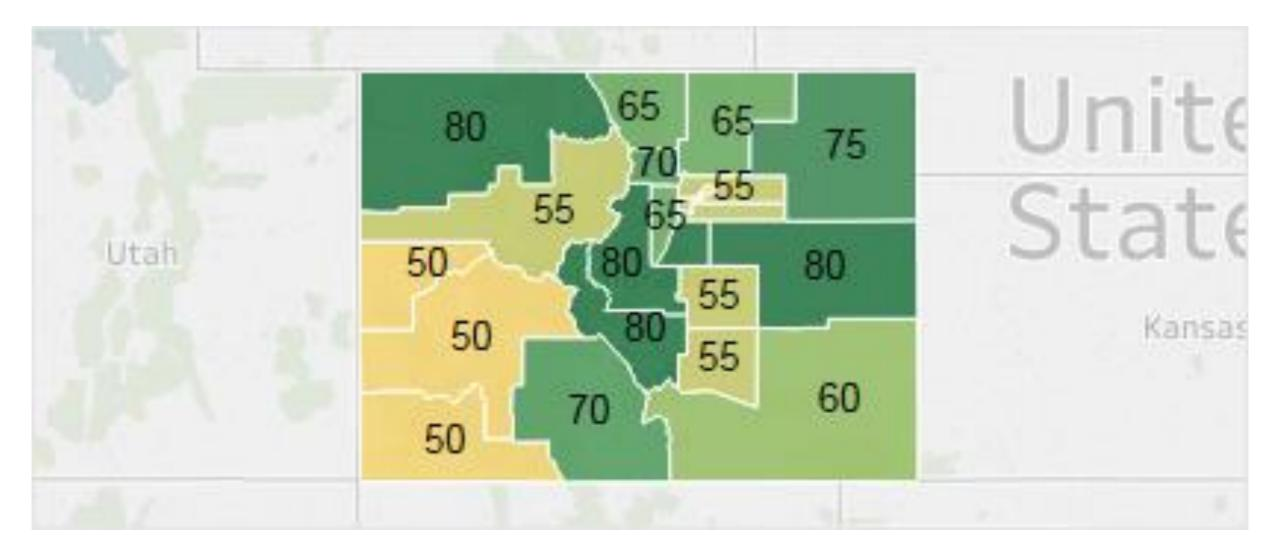
### Cardiology – Rate Comparison Analysis

Cardiology	Repriced Colorado	Repriced to Comparator	Colorado to Comparator
Medicare	\$6,589,371	\$7,778,050	84.70%
Other States' Avg	\$201	\$109	185.10%
Combined	\$6,589,572	\$7,778,159	84.70%
Benchmark			

- *Repriced Colorado* refers to the amount Health First Colorado would have paid in FY 2015-16, using Health First Colorado's FY 2016-17 Fee Schedule rates and FY 2015-16 utilization.
- *Repriced to Comparator* refers to the amount Health First Colorado would have paid in FY 2015-16, using a comparator's rates and Health First Colorado FY 2015-16 utilization.
- Colorado to Comparator refers to the percent of the comparator rates that Health First Colorado pays.
- Medicare rates are used as comparator rates when available; otherwise, an average of other state Medicaid rates is used for comparison. The combined benchmark incorporates both comparators.



### Cardiology – Utilization and Access Analysis



#### Index Score





## Physician Services – Cognitive Capabilities Assessment



COLORADO

### Cognitive Capabilities Assessment – Service Description and Utilizer and Provider Characteristics

- Services are generally types of depression screens, developmental testing and screening (CPTs 96101-96127, HCPCS G8431 and G8510)
- Majority of utilizers are children
- Most often provided in the office setting



### Workgroup Impressions – Cognitive Capabilities Assessment

Screening Tests

- Screen for developmental delay
  - > Performed by pediatricians or family practice (or staff)
- Screen for depression
  - Performed by primary care provider (or staff)
- Typical setting: Office

Psychological testing

- Example: Neuropsychiatric testing, developmental testing
- Performed by clinical psychologists, psychiatrists (occasionally others)
- Typical setting: Office

Slide prepared by the MPRRAC Physician Services Workgroup

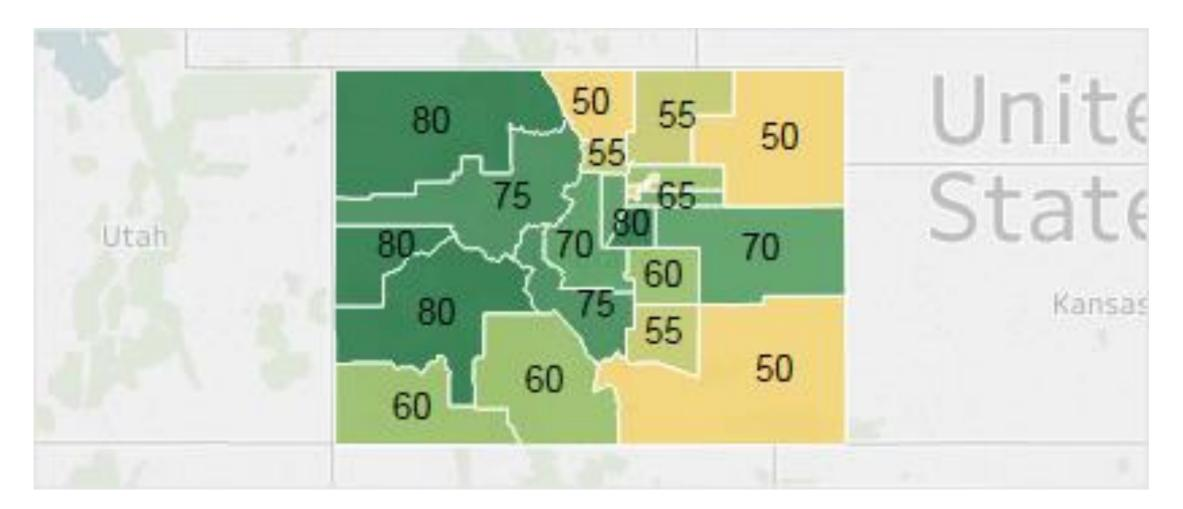
### Cognitive Capabilities Assessment – Rate Comparison Analysis

Cognitive Capabilities Assessments	Repriced Colorado	Repriced to Comparator	Colorado to Comparator
Medicare	\$1,388,974	\$1,714,112	81.00%
Other States' Avg	\$1,785,894	\$1,115,220	160.10%
Combined Benchmark	\$3,174,868	\$2,829,332	112.20%

- Repriced Colorado refers to the amount Health First Colorado would have paid in FY 2015-16, using Health First Colorado's FY 2016-17 Fee Schedule rates and FY 2015-16 utilization.
- Repriced to Comparator refers to the amount Health First Colorado would have paid in FY 2015-16, using a comparator's rates and Health First Colorado FY 2015-16 utilization.
- Colorado to Comparator refers to the percent of the comparator rates that Health First Colorado pays.
- Medicare rates are used as comparator rates when available; otherwise, an average of other state Medicaid rates is used for comparison. The combined benchmark incorporates both comparators.



### Cognitive Capabilities Assessment – Utilization and Access Analysis



Index Score	
50	80



## Physician Services -Vascular



### Vascular – Service Description and Utilizer and Provider Characteristics

- Testing the function of arteries and veins (CPTs 93880-93998)
- Utilizers tend to be adults; more females utilizing services
- Most often provided in the outpatient hospital setting



### Workgroup Impressions – Vascular

Ultrasound/Doppler-based diagnostic studies (all but one)

- Example: Ultrasound of leg to detect blood clot
- Ordered by many different types of physicians
- Performed by technicians and interpreted by radiologists
- Typical setting: Inpatient hospital, outpatient hospital

Ankle/brachial index

- Ordered by many different types of physicians and interpreted by cardiologists and some primary care physicians
- Typical setting: Inpatient/outpatient hospital, occasionally office

Slide prepared by the MPRRAC Physician Services Workgroup

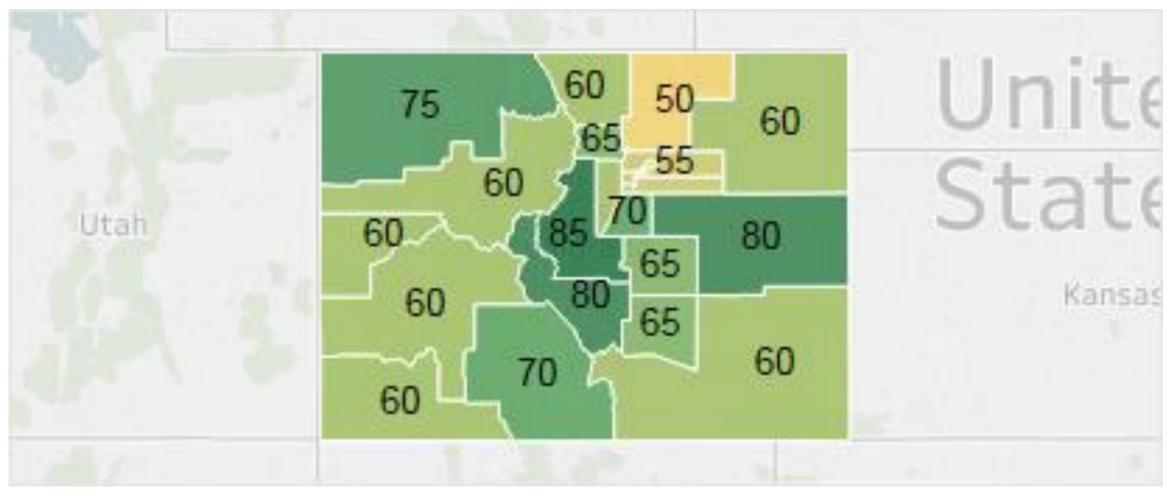
### Vascular – Rate Comparison Analysis

Vascular	Repriced Colorado	Repriced to Comparator	Colorado to Comparator
Medicare	\$2,460,514	\$2,090,277	117.70%
Other States' Avg	\$ -	\$0	0.00%
Combined	\$2,460,514	\$2,090,277	117.70%
Benchmark			

- Repriced Colorado refers to the amount Health First Colorado would have paid in FY 2015-16, using Health First Colorado's FY 2016-17 Fee Schedule rates and FY 2015-16 utilization.
- *Repriced to Comparator* refers to the amount Health First Colorado would have paid in FY 2015-16, using a comparator's rates and Health First Colorado FY 2015-16 utilization.
- Colorado to Comparator refers to the percent of the comparator rates that Health First Colorado pays.
- Medicare rates are used as comparator rates when available; otherwise, an average of other state Medicaid rates is used for comparison. The combined benchmark incorporates both comparators.



### Vascular – Utilization and Access Analysis







## Physician Services -Respiratory



### Respiratory – Service Description and Utilizer and Provider Characteristics

- Testing and treating breathing issues (CPTs 94002-94799)
- Majority of the utilizers are children
- Most often provided in the office setting



### Workgroup Impressions – Respiratory

Lung diagnostic tests (often called PFTs)

- Ordered by many different types of physicians
- Performed by technicians and interpreted by pulmonologists or PCPs
- Typical setting: Outpatient hospital, Inpatient hospital, office

Administration of breathing treatments (2 codes)

- Ordered by many different types of physicians
- Typical setting: Inpatient hospital, emergency department, office

Slide prepared by the MPRRAC Physician Services Workgroup

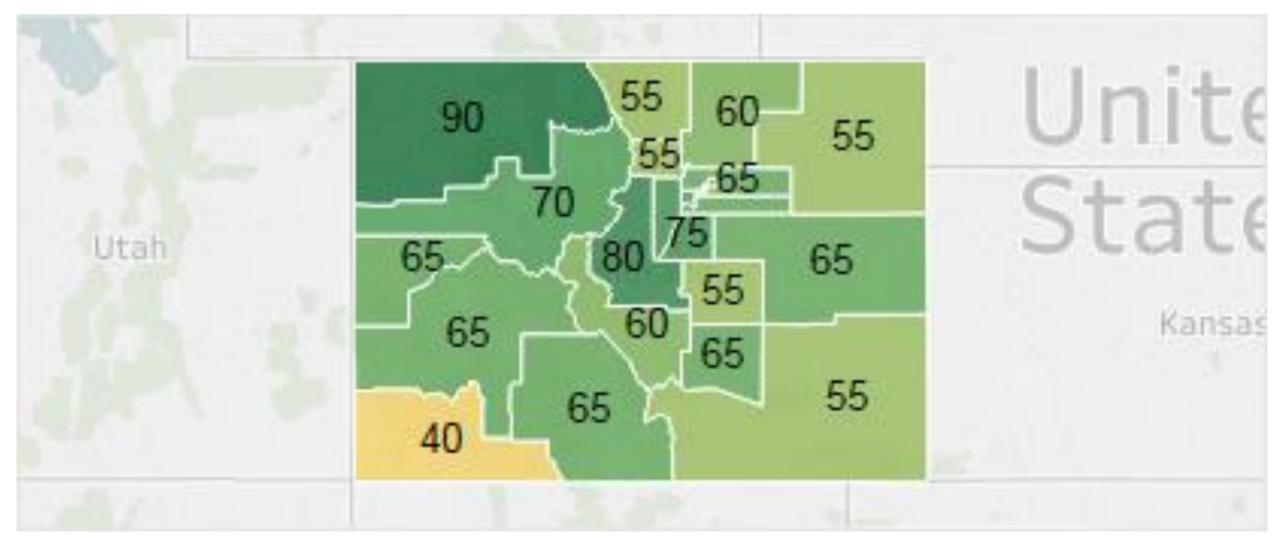
### Respiratory – Rate Comparison Analysis

Respiratory	Repriced Colorado	Repriced to Comparator	Colorado to Comparator
Medicare	\$1,530,566	\$2,072,960	73.80%
Other States' Avg	\$7,026	\$18,808	37.40%
Combined	\$1,537,593	\$2,091,767	73.50%
Benchmark			

- *Repriced Colorado* refers to the amount Health First Colorado would have paid in FY 2015-16, using Health First Colorado's FY 2016-17 Fee Schedule rates and FY 2015-16 utilization.
- *Repriced to Comparator* refers to the amount Health First Colorado would have paid in FY 2015-16, using a comparator's rates and Health First Colorado FY 2015-16 utilization.
- Colorado to Comparator refers to the percent of the comparator rates that Health First Colorado pays.
- Medicare rates are used as comparator rates when available; otherwise, an average of other state Medicaid rates is used for comparison. The combined benchmark incorporates both comparators.



### Respiratory – Utilization and Access Analysis



#### Index Score





## Physician Services – Ear, Nose, and Throat (ENT)



### *ENT – Service Description and Utilizer and Provider Characteristics*

- Hearing tests and hearing device fitting (generally, CPTs 92502-92700,;Speech Therapy is analyzed separately)
- Utilizers tend to be children



### Workgroup Impressions – ENT

Hearing tests

- Ordered by PCPs, otolaryngologists, others
- Performed by audiologists
- Typical setting: Office

Tympanometry

Ordered and performed by pediatricians, otolaryngologists (often performed by staff)

Physician diagnostic tests

- Ex: fiberoptic scope to view throat and larynx, ear microscopy
- Performed by otolaryngologists
- Typical setting: Office

Slide prepared by the MPRRAC Physician Services

### ENT – Rate Comparison Analysis

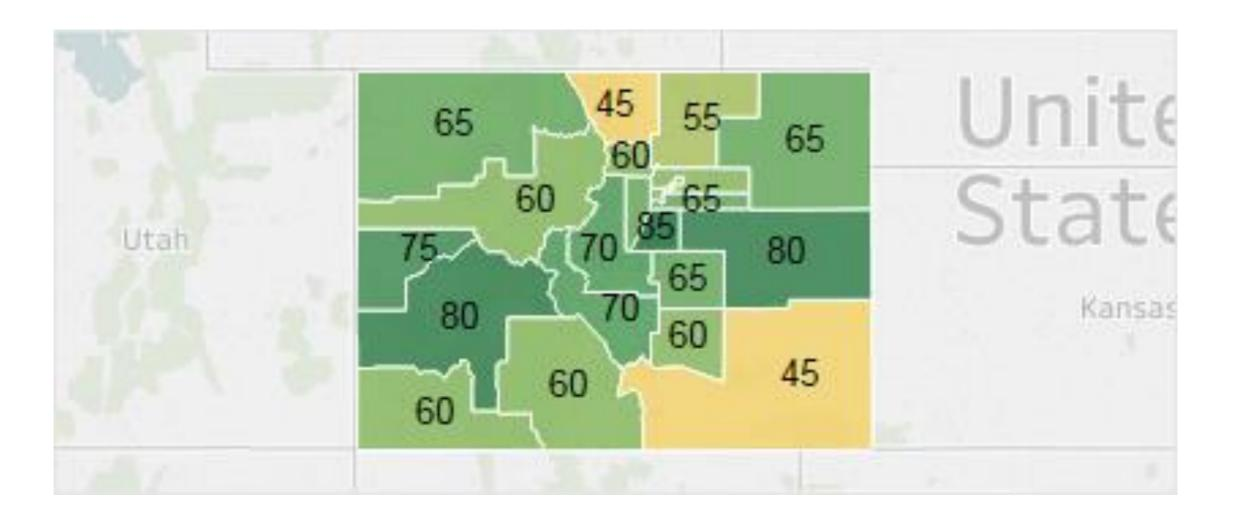
Ear, Nose, and Throat	Repriced Colorado	Repriced to Comparator	Colorado to Comparator
Medicare	\$777,577	\$1,047,829	74.20%
Other States' Avg	\$189,339	\$211,880	89.40%
Combined	\$966,916	\$1,259,709	76.80%
Benchmark			

- *Repriced Colorado* refers to the amount Health First Colorado would have paid in FY 2015-16, using Health First Colorado's FY 2016-17 Fee Schedule rates and FY 2015-16 utilization.
- *Repriced to Comparator* refers to the amount Health First Colorado would have paid in FY 2015-16, using a comparator's rates and Health First Colorado FY 2015-16 utilization.
- Colorado to Comparator refers to the percent of the comparator rates that Health First Colorado pays.
- Medicare rates are used as comparator rates when available; otherwise, an average of other state Medicaid rates is used for comparison. The combined benchmark incorporates both comparators.



**COLORADO** Department of Health Care Policy & Financing

### Preliminary Analysis ENT – Utilization and Access Analysis



#### Index Score





## Physician Services -Gastroenterology



### Gastroenterology – Service Description and Utilizer and Provider Characteristics

- Diagnosing and treating conditions and diseases of the digestive system (CPTs 91000-91299)
- Utilizers are adults; more females utilizing services
- Most services are provided in the outpatient hospital and office setting



### Workgroup Impressions – Gastroenterology

- All are diagnostic tests related to the gastrointestinal tract
- Examples: Various tests for gastroesohageal reflux (GERD), test of anal sphincter function
- Ordered by various physicians (most often gastroenterologists)
- Performed by technicians
- Typical setting: Outpatient hospital, office, inpatient hospital

Slide prepared by the MPRRAC Physician Services Workgroup

### Gastroenterology – Rate Comparison Analysis

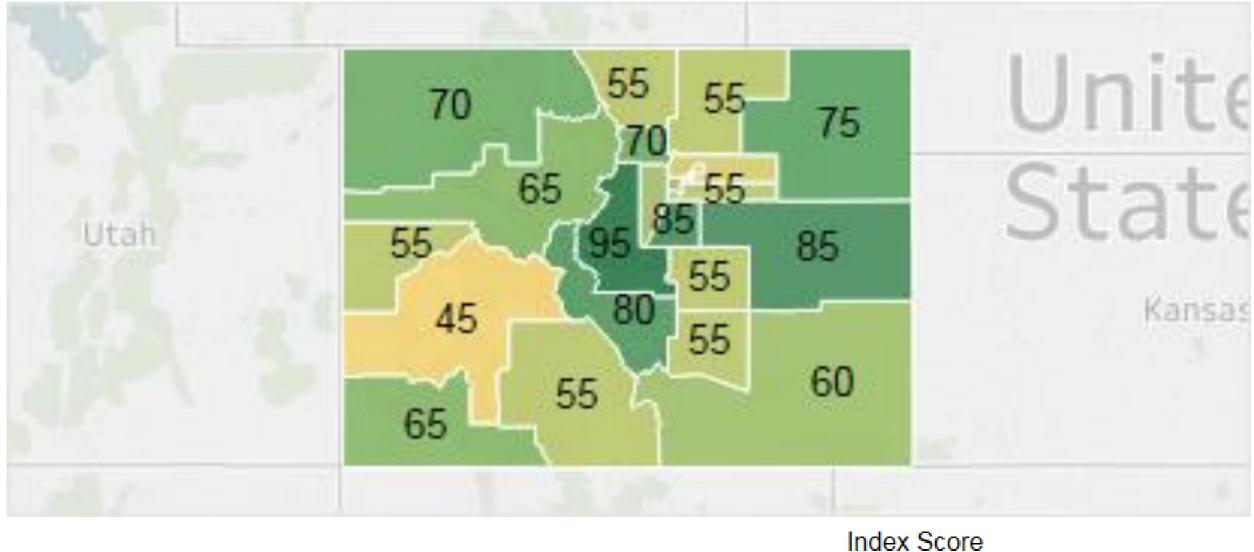
Gastroenterology	Repriced Colorado	Repriced to Comparator	Colorado to Comparator
Medicare	\$126,272	\$204,955	61.60%
Other States' Avg	\$ -	\$0	0.00%
Combined	\$126,272	\$204,955	61.60%
Benchmark			

- *Repriced Colorado* refers to the amount Health First Colorado would have paid in FY 2015-16, using Health First Colorado's FY 2016-17 Fee Schedule rates and FY 2015-16 utilization.
- *Repriced to Comparator* refers to the amount Health First Colorado would have paid in FY 2015-16, using a comparator's rates and Health First Colorado FY 2015-16 utilization.
- *Colorado to Comparator* refers to the percent of the comparator rates that Health First Colorado pays.
- Medicare rates are used as comparator rates when available; otherwise, an average of other state Medicaid rates is used for comparison. The combined benchmark incorporates both comparators.



**COLORADO** Department of Health Care Policy & Financing

### Gastroenterology – Utilization and Access Analysis



ndex Score

45





## Physician Services – ESRD and Dialysis



### ESRD and Dialysis – Service Description and Utilizer and Provider Characteristics

- Dialysis is the clinical purification of blood as a substitute for the normal functioning of the kidney (CPTs 90935-90999)
- Bulk of utilizers are between 41 and 60 years old; more males utilizing services
- Most often provided in the inpatient hospital setting, followed by dialysis centers



### ESRD and Dialysis – Rate Comparison Analysis

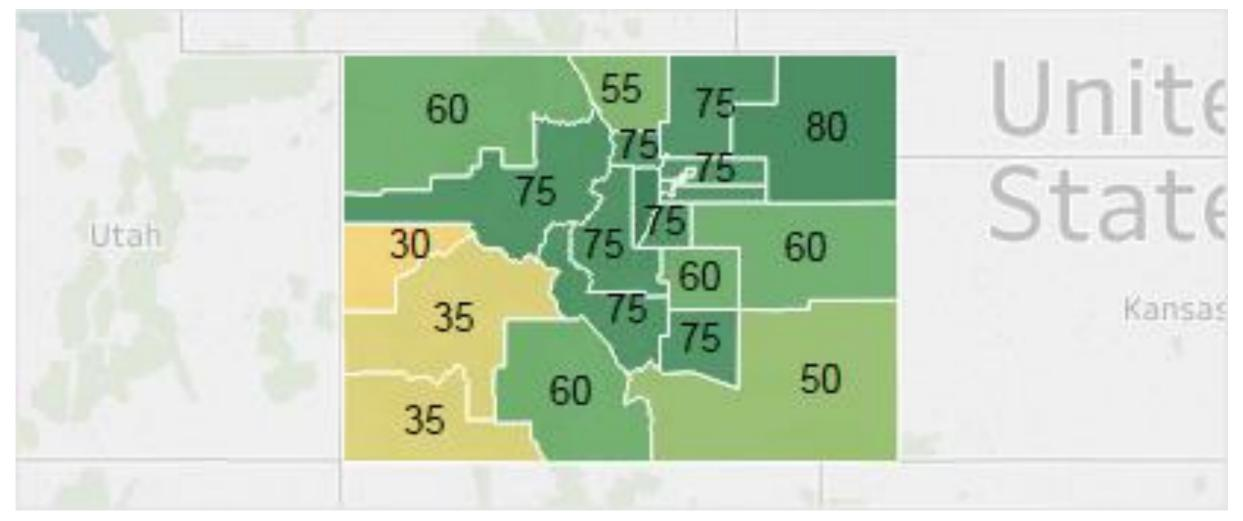
ESRD and Dialysis	Repriced		Colorado to
Services	Colorado		Comparator
Medicare	\$903,453	\$1,250,183	72.30%
Other States' Avg	\$4,409	\$2,974	148.20%
Combined	<b>\$907,862</b>	<b>\$1,253,157</b>	<b>72.40%</b>
Benchmark	\$707,00Z	<b>ΥΙ, ΖΟΟ, ΙΟΙ</b>	12.70/0

- *Repriced Colorado* refers to the amount Health First Colorado would have paid in FY 2015-16, using Health First Colorado's FY 2016-17 Fee Schedule rates and FY 2015-16 utilization.
- *Repriced to Comparator* refers to the amount Health First Colorado would have paid in FY 2015-16, using a comparator's rates and Health First Colorado FY 2015-16 utilization.
- Colorado to Comparator refers to the percent of the comparator rates that Health First Colorado pays.
- Medicare rates are used as comparator rates when available; otherwise, an average of other state Medicaid rates is used for comparison. The combined benchmark incorporates both comparators.



**COLORADO** Department of Health Care Policy & Financing

### ESRD and Dialysis – Utilization and Access Analysis









## Public Comment from Stakeholders



COLORADO

Department of Health Care Policy & Financing





COLORADO

Department of Health Care Policy & Financing

# Comments or Questions

 Contact Lila Cummings with additional questions between meetings: <u>Lila.Cummings@state.co.us</u>.



**COLORADO** Department of Health Care Policy & Financing