

# **Executive Summary**

II. Hospital Expenditure Report

This annual report is prepared by the Department of Health Care Policy & Financing (the Department) pursuant to Section 25.5-4-402.8, C.R.S.. Since the passage of House Bill (HB) 19-1001 in 2019, the Department has worked with Colorado hospitals to compile a dataset of hospital financial and utilization metrics to present a full picture of the hospital industry in Colorado. The Hospital Expenditure Report represents the compilation of historic dataset to date and includes some basic analysis of the dataset.

For the completion of the report, the bill requires hospitals to submit three forms of financial and utilization information: Medicare Cost Reports, audited financial statements and the completion of a data submission template. The Department believes hospitals have made a good-faith effort to satisfy the bill requirements, although some hospitals did not make a statement and/or submit data.

The Hospital Expenditure Report presents aggregated information on Colorado hospitals, with hospital-specific information in Hospital Expenditure Report Detailed Dataset by Hospital in this report.

# **Key Findings**

- Overall, net patient revenue increased by 35.8% from 2014 to 2019, or \$4.3 billion, averaging 6.3% growth per year. From 2018 to 2019 net patient revenue increased by 2.3% or \$368 million.
- While hospitals with more than 91 beds had the largest increase in net patient revenue in dollars, it increased the lowest in terms of percent change (34.2%). Over the period, net patient revenue for hospitals with between 26 and 90 beds increased the most with 50.3% percent change. Net patient revenue for the hospitals with 25 or fewer beds increased by 47.6%.
- While uncompensated care charges decreased after the expansion of health care coverage following the implementation of the Affordable Care Act (ACA), there was an uptick in 2019. Between 2018 and 2019, charity care charges increased by 25.7% or \$189.6 million. Bad debt charges increased by 12.4% or \$81.3 million. From 2014 to 2019, charity care decreased by 9.9%. Bad debt has increased over the period by 7.4%.
- Uncompensated care charges did not decrease to the same extent for all hospital peer groups. Hospitals with 25 or fewer beds saw the largest decline in uncompensated care (8.6%). Hospitals with more than 91 beds decreased by 3.4%. Hospital with 26 to 90 beds saw an increase in uncompensated care charges by 7.7%.



- ✓ The decline in uncompensated care was driven by a decline in charity care. Charity care declined 9.9% between 2014 and 2019, while bad debt increased 7.4%.
- ✓ Hospitals with 25 or fewer beds, unlike their counterparts, saw a decrease in bad debt of \$633,000 from 2014 to 2019, or 2.0%. Between 2018 and 2019, uncompensated care for the large peer group increased by 19.7% or \$251.4 million; the medium peer group increased by 27.7% or \$19.8 million; and the small peer group decreased by 0.7% or \$299.3 thousand.
- In 2019, there was \$452.4 million in total uncompensated care costs with charity care making up \$247.7 million, or 54.6%, and bad debt costs making up \$206.3 million, or 45.4%.
- Self-pay was the largest portion of uncompensated costs in 2019 with \$242.7 million, or 53.6%, and it was the largest in both components of charity care and bad debt: \$131.3 million and \$111.4 million, respectively.
- Total operating expenses increased on average \$736.0 million per year or 5.6%. Between 2018 and 2019 total operating expense increased by 2.7% or \$409.4 million.
- Patient expenses make up 66.8% of operating expenses with 57.0% for patient services and 9.8% for other patient related expenses.
- When added on to operating expenses, uncompensated care costs represent 2.6% of operating expenses.
- Hospital expenses can be for both inpatient services and outpatient services. Small hospitals reported that more of their expenses are for outpatient services (68.1%).
- In 2019, more people were insured through public programs (60.3% Medicaid/Medicare payer mix) than in 2014 (55.2%).



# Hospital Expenditure Report

Annual Report

January 15, 2021



# Contents

١.	Ove	erview	. 3			
	Α.	Legislative Background	3			
	Β.	Background to this Report	3			
	с.	Methodology and Limitations	4			
П.	Fina	ancial Analysis	. 6			
	Α.	Net Patient Revenue in Total	6			
	В.	Net Patient Revenue by Payer Type	9			
	С.	Uncompensated Care Charges in Total	11			
	D.	Uncompensated Care Costs by Payer Type	15			
	Ε.	Operating Expenses	19			
	F.	Payer Mix	32			
III.	Cor	clusion	34			
IV.	V. Map & Definitions					

# I. Overview

The purpose of the Hospital Expenditure Report is to fulfill the directive in House Bill (HB) 19-1001 to "annually prepare a written hospital expenditure report detailing uncompensated hospital costs and the different categories of expenditures".<sup>1</sup> To serve this directive, this report provides data summaries and analysis of Colorado hospitals that have submitted financial and utilization data to the Department of Health Care Policy & Financing.

Also included in this report is a map of Colorado hospitals as well as the Department of Regulatory Agencies' Division of Insurance (DOI) regions. A list of definitions is available as well.

#### A. Legislative Background

Under § 25.5-4-402.8, C.R.S., the Department shall annually prepare a written hospital expenditure report detailing the uncompensated hospital costs and the different categories of expenditures made by hospitals in the state. The Department shall consult with the Colorado Healthcare Affordability and Sustainability Enterprise Board (CHASE Board) in the development of the report. In compiling the Hospital Expenditure Report, the Department shall use publicly available data sources whenever possible. Each hospital in the state shall make information available to the Department for the compilation of the data set for and the completion of the Hospital Expenditure Report.

#### B. Background to this Report

HB 19-1001 requires hospitals make a good-faith effort to submit Medicare Cost Reports and audited financial statements and other utilization and financial data. The Department began gathering Audited Financial Statements and the Department-provided template of financial and utilization metrics in mid-2020. The Center for Medicare and Medicaid Services granted providers with fiscal years (FY) ending on Dec. 31 extensions for the submission for FY 2019 Medicare Cost Reports. In turn

<sup>&</sup>lt;sup>1</sup> Hospital Transparency Measures to Analyze Efficacy, HB19-1001. 2019 Regular Session. (2019). Available from <u>www.leg.colorado.gov/bills/hb19-1001.</u>



the Department chose not to request Medicare Cost Reports at the time of Audited Financial Statements.

Data submitted represent most Colorado hospitals. For 2019, hospitals submissions account for 98.6% of all licensed hospital beds. The **Hospital Expenditure Report Detailed Dataset by Hospital** displays the status of hospital data submissions and data for all hospital data submissions for 2014 through 2019 with notes when applicable.

#### C. Methodology and Limitations

The data within this report represents the cumulation of both historic and current financial and utilization data reported to the Department. After consultation with the CHASE Board and the Colorado Hospital Association (CHA), the Department developed rules to help with the administrative task of the data collection process. The Department collected data from general hospitals and critical access hospitals. Given the rules developed for the Hospital Expenditure Report, data from psychiatric, long term care and rehabilitation hospitals was not requested. For the historical data submission process, hospitals had the option to submit reports from the CHA's DATABANK Program<sup>2</sup> or to complete the Department's Acquisition, Financial and Utilization Reporting Tool. Most health systems or hospitals submitted a DATABANK report. For the current data submission process, hospitals only utilized the Department's reporting tool.

The Department presents the data by peer grouping based on the number of licensed beds. The three hospital peer groups are as follow: small with 25 or fewer beds, medium with 26 to 90 beds and large with 91 or more beds. The Department also presents the data by the Department of Regulatory Agencies' DOI geographic regional rating areas.

The Hospital Expenditure Report Detailed Dataset by Hospital is a representation of the dataset compilation, with both the historic data submissions and the current data submissions. As discussed in the previous

<sup>&</sup>lt;sup>2</sup> CHA DATABANK is an online program available to Colorado Hospital Association members and serves as a centralized location for the collection of hospital utilization and financial data.

section, not all hospitals submitted data. While all Colorado hospitals are listed in these tables, blank fields indicate hospitals that did not submit data for that year. In some cases, the hospital was not open at that time.

There are limitations in the dataset, including the following:

- Historic dataset does not have bad debt and charity care by payer type. Because of this limitation, uncompensated care and net patient revenue are not available by payer type for the dataset.
- Historic dataset is not fully complete:
  - Some hospitals did not report for all years that the hospital was open. For example, if a hospital was acquired by a health system, the health system submission only included data for the years that hospital was part of a health system.
  - Reported data is not complete for all years and/or for all categories even if a hospital has reported some data. This report looks at 2014 through 2018 because this was the most complete section of data collected.

To address the limitations of the dataset, the Department is analyzing trends for the most comprehensive period of the dataset (2014 through 2019). The aggregate and hospital peer group analysis within the report includes hospitals that submitted data for all years. This analytical approach is referred to as a same-store analysis.

- For the trend analyses, of the 77 hospitals open for the period, 57 hospitals are part of the same-store analysis within the body of the report, representing 93.8% of licensed beds.
- For the 2019 analyses, of the 84 hospitals open, 77 hospitals are part of the analysis within the body of the report, representing 98.6% of licensed beds.

Other limitations include the analysis of hospital volume or the number of hospital patients. There is a challenge in using a volume metric when



hospitals have different volume metrics for inpatient services, like discharges or patient days, and outpatient services like outpatient visits. Currently, the Department is not including an analysis that adjusts to a "per patient" or "per bed" basis. The Department has provided two volume metrics within the **Hospital Expenditure Report Detailed Dataset by Hospital:** discharges and outpatient visits.

#### 1. A Note on Submissions

For the completion of the report, the bill requires hospitals to submit three forms of financial and utilizations information: Medicare Cost Reports, audited financial statements and the completion of a data submission template. The Department believes hospitals have made a good-faith effort to satisfy the bill requirements, although some hospitals did not make a statement and/or data submission. The hospitals that did not make a data submission and are not included within the analysis of this report:

- Haxtun Hospital District
- Kit Carson County Health Service District
- The Memorial Regional Health
- Middle Park Medical Center
- Yuma District Hospital

The Department will continue to work with hospitals to gather missing data points where possible and improve upon the report.

The Hospital Expenditure Report presents aggregated information on Colorado hospitals, with hospital-specific information in the **Hospital Expenditure Report Detailed Dataset by Hospital** of this report.

# II. Financial Analysis

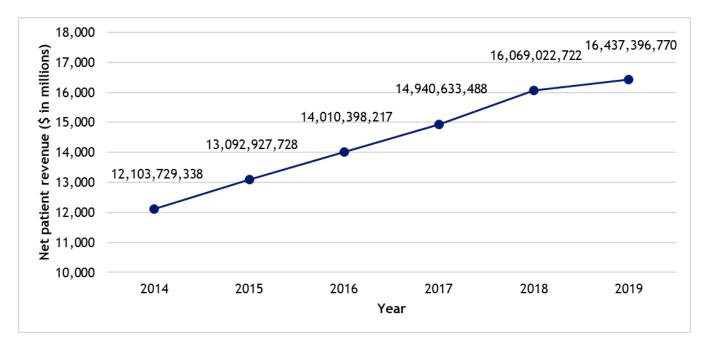
# A. Net Patient Revenue in Total

Net patient revenue approximates the payments a hospital receives for patient services. Net patient revenue is calculated by totaling all charges the hospital billed to patients, subtracting the total of all contractual



allowances for each major payer, such as Medicare, Medicaid, commercial, etc., then subtracting uncompensated care.





#### Graph 1: Total Net Patient Revenue

The above graph (**Graph 1**) presents net patient revenue in total for each year in the period. From 2014 to 2019, net patient revenue grew by 35.8% or approximately \$4.3 billion. Net patient revenue grew by an average of 6.3% a year.

In the analysis that follows (**Table 1**), the Department reports the breakdown of net patient revenue by hospital peer groups, which groups hospitals by the number of licensed beds. The three (3) groups are small: 25 beds or fewer, medium: 26 to 90 beds, and large: 91 beds and more.

						,
Peer Group	2014	2015	2016	2017	2018	2019
Large	\$10,815.8	\$11,657.3	\$12,432.9	\$13,259.4	\$14,222.1	\$14,512.7
Medium	\$884.9	\$991.1	\$1,111.3	\$1,188.3	\$1,299.0	\$1,329.9
Small	\$403.0	\$444.5	\$466.2	\$492.9	\$547.9	\$594.8
Total	\$12,103.7	\$13,092.9	\$14,010.4	\$14,940.6	\$16,069.0	\$16,437.4

Table 1: Net Patient Revenue by Hospital Peer Groups (in millions)
--

Each hospital peer group had growth for net patient revenue from 2014 to 2019. Overall, net patient revenue increased by \$4.3 billion, as stated above. The large peer group primarily made up the bulk of the overall increase with \$3.6 billion whereas the medium and small peer groups increased by \$445.0 million and \$191.8 million, respectively.



Peer Group	Net Patient Revenue % Change (2014- 2019)
Large	34.2%
Medium	50.3%
Small	47.6%
Total	35.8%

Table 2: Net Patient Revenue Percent Change by Hospital Peer Groups

In **Table 2** above, the percent change of net patient revenue for each hospital peer group is displayed. While the large peer group had the largest dollar amount, it increased the lowest in terms of percent change (34.2%). The medium peer group increased the most with 50.3% percent change and the small peer group increased by 47.6% percent change over the period. Overall, net patient revenue increased by 35.8% from 2014 to 2019.

# B. Net Patient Revenue by Payer Type

Net patient revenue by payer type approximates the payments a hospital receives for a particular payer type. For the analysis of this section all numbers are representative of all hospitals that reported for FY 2019. Due to this, one may see discrepancies between the trended analysis above. In addition to the peer groups for FY 2019 statewide totals are presented by payer type for the DOI regions.

Major Payer Type	Net Patient Revenue
Medicare	\$ 4,574.8
Medicaid	\$ 2,633.4
Commercial	\$ 9,677.0
Self-Pay	\$ 145.8
Colorado Indigent Care Program (CICP)/Other	\$ 536.6
Total	\$ 17,567.6

Table 3: 2019 Net Patient Revenue by Payer Type (in millions)

In **Table 3**, totals for net patient revenue by payer type is represented in millions. In 2019, total net patient revenue was \$ 17.3 billion. The commercial payer category made up approximately half (55.1%) of total net patient revenue with \$9.6 billion. The next largest payer category was Medicare, which roughly 26.0% of total net patient revenue with \$4.5 billion. Medicaid net patient revenue was \$2.6 billion, or 15.0% of total. The two remaining categories make up a little under 5% with CICP/Other

net patient revenue totaling \$536.6 million and self-pay totaling \$145.8 million, or 3.1% and 0.8%, respectively.

Payer Type	Large	Medium	Small
Medicare	\$ 3,746.6	\$ 501.5	\$ 326.7
Medicaid	\$ 2,278.5	\$ 209.9	\$ 144.9
Commercial	\$ 8,149.7	\$ 1,122.4	\$ 404.9
Self-Pay	\$ 87.4	\$ 31.7	\$ 26.6
CICP/Other	\$ 472.7	\$ 35.6	\$ 28.4
Total	\$ 14,735.0	\$ 1,901.1	\$ 931.5

Table 4: 2019 Net Patient Revenue by Payer Type by Hospital Peer Group (in<br/>millions)

In **Table 4**, 2019 net patient revenue by payer type is broken down by hospital peer groups. For the large peer group, net patient revenue came to a total of \$14.7 billion, which was approximately 83.9% of total net patient revenue. The commercial payer category makes up approximately half (55.3%) of the large peer group's total with \$8.1 billion. For the medium peer group, a total net patient revenue came to \$1.9 billion, 10.8% of the total net patient revenue for 2019. The split of net patient revenue by payer category was fairly similar for the large and the medium peer groups; the medium peer group was approximately half commercial payer category with \$1.1 billion, 59.0% and Medicare with \$501.5 million, or 26.4%. For the small peer group, the total net patient revenue came to \$931.5 million, which was approximately 5.3% of total net patient revenue for 2019. While commercial net patient revenue is the largest portion of the small peer group's total net patient revenue with \$404.9 million, or 43.5%; the Medicare category, \$326.7 million or 35.1%, made up a larger portion of the small peer groups net patient revenue compared to the large and medium peer groups, 25.4% and 26.4%, respectively.



Payer Type	Medicare	Medicaid	Commercial	Self-pay	CICP/ Other	Total
Boulder	\$ 288.4	\$ 76.8	\$ 535.8	\$ 19.1	\$ 17.9	\$ 937.9
Colorado Springs	\$ 511.1	\$ 254.0	\$ 879.0	\$ 25.5	\$ 97.4	\$ 1,767.1
Denver	\$ 2,248.1	\$ 1,658.3	\$ 5,589.7	\$ 1.0	\$ 300.1	\$ 9,797.2
East	\$ 222.8	\$ 136.1	\$ 214.9	\$ 18.5	\$ 28.9	\$ 621.1
Ft. Collins	\$ 403.2	\$ 158.1	\$ 877.3	\$ 16.0	\$ 28.0	\$ 1,482.6
Grand Junction	\$ 204.0	\$ 61.4	\$ 291.2	\$ 6.5	\$ 79.2	\$ 642.3
Greeley	\$ 123.3	\$ 85.6	\$ 228.5	\$ 15.0	\$ 47.4	\$ 461.8
Pueblo	\$ 201.2	\$ 67.2	\$ 190.6	\$ 11.2	-\$ 4.1	\$ 466.2
West	\$ 372.7	\$ 135.9	\$ 870.1	\$ 32.9	-\$ 20.2	\$ 1,391.4
Total	\$ 4,574.8	\$ 2,316.6	\$ 9,677.6	\$ 145.8	\$ 604.4	\$ 17,318.6

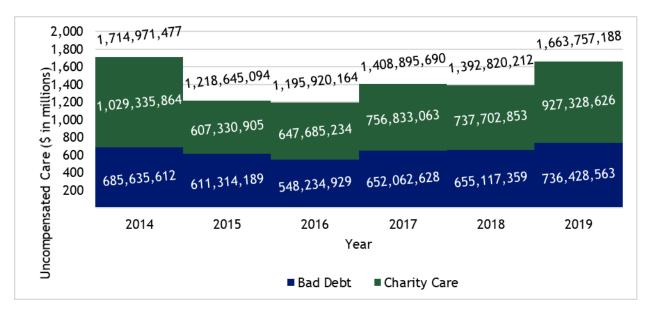
Table 5: 2019 Net Patient Revenue by Payer by DOI region (in millions)

In **Table 5**, 2019 net patient revenue by payer type is broken down by the nine DOI regions. The Denver region made up total net patient revenue with \$9.7 billion, or 55.8% of total net patient revenue. Overall, the Denver region made up most of the net patient revenue in each of the payer categories, except for the self-pay category, which was more evenly distributed across all regions, with the highest being in the West region with \$32.9 million, or 22.6%. In the majority of regions, commercial net patient revenue made up the highest proportion of total net patient revenue; on average, the percentage of total net patient each region had for commercial is 50.7%. Medicare was the second largest in terms of net patient revenue for each DOI region; when averaged Medicare net patient revenue approximated 30.5% for all regions.

# C. Uncompensated Care Charges in Total

Uncompensated care is the total amount of care a hospital provides that does not expect to, or will not, receive compensation for providing the service. There are two main components that make up uncompensated care, bad debt and charity care, both are expressed within this report in terms of charges written-off.







The data in **Graph 2** shows total uncompensated care has declined since 2014, but that there was a noticeable uptick from 2018 to 2019, that brought total uncompensated care almost to 2014 levels. This graph indicates charity care is where the most variation takes place, with a range of \$422.0 million over the period. From 2014 to 2019, charity care decreased by 9.9%, or \$102.0 million. Bad debt has had less variation over the period with a range of \$188.2 million. Bad debt has increased over the period, with an uptick in 2019, saw an increase over the period of 7.4% or \$50.8 million.

 Table 6: Uncompensated Care Charges by Hospital Peer Groups (in millions)

Peer Group	2014	2015	2016	2017	2018	2019		
Large	\$1,582.1	\$1,120.0	\$1,092.8	\$1,273.3	\$1,277.1	\$1,528.4		
Medium	\$84.6	\$61.7	\$64.4	\$89.8	\$71.3	\$91.1		
Small	\$48.2	\$36.9	\$38.8	\$45.8	\$44.4	\$44.1		
Total	\$1,715.0	\$1,218.6	\$1,195.9	\$1,408.9	\$1,392.8	\$1,663.8		

Table 7: Uncompensated Care Charges Percent Change by Hospital Peer Groups

Peer Group	Uncompensated Care Charges % Change (2014 -2019)
Large	-3.4%
Medium	7.7%
Small	-8.6%
Total	-3.0%



In the table above (**Table 6**) uncompensated care is broken down by the hospital peer groups, with whole dollar amounts for each year and hospital peer group and in total presented. **Table 7** shows uncompensated growth care from 2014 to 2019 for each of the hospital peer groups. The majority of uncompensated care can be found in the large peer group, \$1.5 billion of the total \$1.6 billion in 2019. Overall, uncompensated care for the large peer group decreased by 3.8% from 2014 to 2019. The small peer groups decreased overall but less than the large peer group, by 1.3%. The Medium peer group increased in uncompensated care costs by \$13.2 million, or 7.7%. Uncompensated care decreased by 3.8% over the same period.

#### 2. Charity Care Charges

One main component of uncompensated care is charity care. It is defined as health services for which hospitals do not expect to receive, in full or in part, payment because the hospital had determined, with the assistance of the patient, the patient's inability to pay.<sup>3</sup>

Table 0. Charley care charges by hospital reer or oup							
Peer Group	2014	2015	2016	2017	2018	2019	
Large	\$980.7	\$573.2	\$615.9	\$712.8	\$703.3	\$882.9	
Medium	\$32.7	\$24.2	\$24.8	\$33.0	\$23.7	\$32.0	
Small	\$16.0	<b>\$9.9</b>	\$7.0	\$11.0	\$10.6	\$12.5	
Total	\$1,029.3	\$607.3	\$647.7	\$756.8	\$737.7	\$927.3	

Table 8: Charity Care Charges by Hospital Peer Group

#### Table 9: Charity Care Charges Percent Change by Hospital Peer Group

Peer Group	Charity Care Charges % Change (2014 -2019)
Large	-10.0%
Medium	-2.3%
Small	-22.0%
Total	-9.9%

The data in **Table 8** shows how charity care was distributed amongst the hospital peer groups and in total. **Table 9** shows the

<sup>&</sup>lt;sup>3</sup> Definition of Uncompensated Care. Retrieved from <u>https://www.aha.org/system/files/2019-01/uncompensated-care-fact-sheet-jan-2019.pdf</u>.



percent change for each hospital peer group. Overall, charity care decreased by \$102.0 million, or as mentioned above, 9.9% from 2014 to 2019. The large peer group composed most of the overall decrease with a reduction of \$97.8 million over the period, or a decrease 10.0%. The medium and small peer groups by roughly \$0.7 million and \$3.5 million, respectively. The medium peer groups decreased by 2.3% and the small peer group decreased by 22.0%.

#### 3. Bad Debt Charges

The other portion of uncompensated care is bad debt. Bad debt is a record of lost revenue for health services for which a hospital determined the patient had a financial responsibility to pay, but that patient did not pay.<sup>10</sup> This is in contrast to charity care, in which hospitals have determined before the billing process begins that partial or full non-payments would occur for patients.

Peer Group	2014	2015	2016	2017	2018	2019
Large	\$601.5	\$546.8	\$476.9	\$560.5	\$573.7	\$645.6
Medium	\$51.9	\$37.5	\$39.5	\$56.8	\$47.6	\$59.2
Small	\$32.2	\$27.0	\$31.8	\$34.8	\$33.8	\$31.6
Total	\$685.6	\$611.3	\$548.2	\$652.1	\$655.1	\$736.4

Table 10: Bad Debt Charges by Hospital Peer Group (in millions)

#### Table 11: Bad Debt Charges Percent Change by Hospital Peer Group

Peer Group	Bad Debt Charges % Change (2014 -2019)
Large	7.3%
Medium	13.9%
Small	-2.0%
Grand Total	7.4%

In **Table 10**, bad debt is displayed in total by year and by each of the hospital peer groups. In **Table 11**, the percent change for each category in **Table 10** is presented. On the aggregate level, bad debt increased by \$50.7 million between 2014 and 2019, or 7.4%. Like charity care the large peer group made up the bulk of the decrease in overall bad debt for the period. Bad debt for the



large peer group increased by \$44.2 million, or 7.3%. The medium peer group saw an increase in bad debt of \$7.2 million, or 13.9%, while the small peer group, saw a decrease in bad debt over the period of \$633.1 thousand, or 2.0%.

#### D. Uncompensated Care Costs by Payer Type

Uncompensated care costs are calculated by adding charity care and bad debt charges together and multiplying by a cost-to-charge ratio. Each individual hospital has a cost-to-charge ratio and it is calculated by total expenses (exclusive of bad debt) and dividing that figure by the sum of total charges and other operating revenue. The table below represents uncompensated care costs by payer types.

Major Payer	Bad Debt Costs	Charity Care Costs	Uncompensated Care Costs
Medicare	\$ 19.3	\$ 5.2	\$ 24.5
Medicaid	\$ 4.1	\$ 6.6	\$ 10.6
Commercial	\$ 60.7	\$ 14.5	\$ 75.1
Self-pay	\$ 111.4	\$ 131.3	\$ 242.7
CICP/ Other	\$ 9.2	\$ 90.2	\$ 99.4
Total	\$ 204.7	\$ 247.7	\$ 452.4

#### Table 12: 2019 Uncompensated Care Costs by Payer Type (in millions)

In **Table 12**, uncompensated care costs are represented in total and for bad debt and charity care by payer type. In 2019, uncompensated care costs totaled \$452.4 million, and was primarily made up of the self-pay category with \$242.7 million, or 53.6%. The second highest payer type to contribute to uncompensated care costs was the CICP/other payer type with \$99.4 million in uncompensated care costs. The lowest proportion of uncompensated care costs came from the Medicaid payer type category with \$10.7 million in compensated care costs, or 2.4%.

Charity care costs came to a total of \$247.7 million, which is approximately 53.6% of total uncompensated care. The self-pay payer category made up most of charity care in 2019, 53.0% of the costs, or \$131.3 million. The second largest category for charity care uncompensated care costs was the CICP/Other category, which was \$90.2 million, or 36.4% of total uncompensated care costs.



Bad debt costs were \$204.7 million, representing approximately 45.2% of total uncompensated care costs. The self-pay category made up approximately half of the costs for bad debt with 54.4%, followed by commercial payers making up 29.6%, or \$ 111.4 million and \$60.7 million, respectively.

# 1. Charity Care Costs

Payer Type	Large	Medium	Small	Total
Medicare	\$ 3.6	\$ 1.0	\$ 0.5	\$ 5.2
Medicaid	\$ 5.7	\$ 0.8	<b>\$ 0.1</b>	\$ 6.6
Commercial	\$ 8.7	\$ 3.9	\$ 1.9	\$ 14.5
Self-pay	\$ 119.5	\$6.4	<b>\$ 5.4</b>	\$ 131.3
CICP/ Other	\$ 71.7	\$ 14.7	\$ 3.9	\$ 90.2
Total	\$ 209.2	\$ 26.8	<b>\$11.8</b>	\$ 247.7

Table 13: 2019 Charity Care Costs by Payer by Peer Group (in million)

In **Table 13**, charity care costs are broken down by hospital peer groups and by major payer types. In 2019, the large peer group made up the majority of charity care costs which totaled \$209.2 million, or 84.5% of the total charity care costs. Self-pay payer made up 57.1% of charity care costs, or \$119.5 million. The medium peer group made up approximately 10.8% of total charity care costs, or \$26.8 million. Unlike the large or the small peer groups, the CICP/Other category made up the majority of charity care costs for the medium peer group with \$14.7 million, or 54.9% of total. The small peer group made up approximately 4.7% of total charity care costs with \$11.8 million. Like the large peer group, the self-pay payer category made up the majority of the small peer group's charity care costs with \$5.4 million. Overall the large peer group made up the majority care costs for each payer type.

Table 14: 2019 Charity Care Costs by Payer Type by DOI Region (in millions)

DOI Region	Medicare	Medicaid	Commercial	Self- pay	CICP/ Other	Total
Boulder	\$ 1.5	\$ 0.3	\$ 1.3	\$ 0.8	\$ 4.1	\$ 8.1



DOI Region	Medicare	Medicaid	Commercial	Self- pay	CICP/ Other	Total
Colorado Springs	\$ 0.3	\$ 0.3	\$ 1. <b>5</b>	\$ 3.5	\$ 15.2	\$ 20.7
Denver	\$ 1 <b>.</b> 4	\$ 4.7	\$ 6.0	\$ 97.5	\$ 46.2	\$ 155.8
East	\$ 0.8	\$ 0.4	\$ 0.4	\$ 2.3	\$ 1.9	\$ 5.8
Ft. Collins	\$ 0.2	\$ 0.1	\$ 1.2	\$ 9. <b>5</b>	\$ 5.9	\$ 16.9
Grand Junction	\$ 0.3	\$ 0.3	\$ 1.8	\$ 5.6	\$ 0.7	\$ 8.8
Greeley	\$ 0.1	\$ 0.0	\$ 0.4	\$ 8.4	\$ 1.5	\$ 10.4
Pueblo	\$ 0.0	\$ 0.0	\$ 0.0	\$ 0.0	\$ 2.8	\$ 2.8
West	\$ 0.6	\$ 0.5	\$ 1.8	\$ 3.7	\$ 11.9	\$ 18.4
Total	\$ 5.2	\$ 6.6	\$ 14.4	\$ 131.3	\$ 90.2	\$ 247.7

In **Table 14**, charity care costs are represented in total for each payer type broken down by DOI regions. In 2019, total charity care costs were \$245.0 million. The majority of charity care costs were in the Denver region with \$155.8 million, or 62.9%. The second largest region in total for charity care costs was the Colorado Springs region with \$20.7 million, or 8.3%. The Denver region was the driver of charity care costs in 2019, making up the largest portion of each payer type except for the Medicare payer, which was slightly more in the Boulder region.

# 2. Bad Debt Costs

Payer Type	Large	Medium	Small	Total
Medicare	\$ 13.0	\$ 4.3	\$ 2.1	\$ 19.3
Medicaid	\$ 2.1	\$ 1.1	\$ 0.9	\$ 4.1
Commercial	\$ 42.1	\$ 11.7	\$ 6.9	\$ 60.7
Self-pay	\$ 84.8	\$ 15.8	\$ 10.7	\$ 111.4
CICP/ Other	\$ 6.2	\$ 0.7	\$ 2.3	\$ 9.2
Total	\$ 148.2	\$ 33.6	\$ 22.9	\$ 204.7

In **Table 15**, bad debt costs are broken down by hospital peer groups and by major payer types. In 2019, the large peer group made up the majority of bad debt costs which totaled \$148.2 million, or 72.4% of the total bad debt costs. Self-pay made up 57.3% of bad debt costs for the large peer group, or \$84.8 million. The second largest payer category was the commercial payer,



with \$42.1 million, or 28.4% of the total large peer group. The medium peer group made up approximately 16.4% of total bad debt costs, or \$33.6 million. Like the large peer groups the self-pay category made up the majority of bad debt costs for the medium peer group with \$15.8 million, or 47.2% of total bad debt costs for the medium peer group. The small peer group made up approximately 11.2% of total bad debt costs with \$22.9 million. Like the large and medium peer group, the self-pay payer category made up the majority of the small peer group's bad debt costs with \$11.3 million. Overall the large peer group made up the majority of bad debt costs with \$11.3 million. Overall the large peer group made up the majority of total bad debt costs with \$11.4 million, or 54.4%; followed by the Commercial payer group with \$60.7 million, or 29.6%.

DOI	Medicare	Medicaid	Commercial	Self-Pay	CICP/	Total
Region					Other	
Boulder	\$ 1.6	\$ 0.2	\$ 3.3	\$ 2.1	3\$ 0.2	\$ 7.4
Colorado	\$ 2.0	\$ 0.8	\$ 4.0	\$ 10.9	\$ 0.8	\$ 18.6
Springs						
Denver	\$ 7.5	\$ 0.0	\$ 26.8	\$ 61.7	\$ 4.3	\$ 100.2
East	\$ 2.6	\$ 1.4	\$ 5.2	\$ 5.6	\$ 0.6	\$ 15.4
Ft.	\$ 1.0	\$ 0.5	\$ 4.8	\$ 7.0	\$ 0.2	\$ 13.6
Collins						
Grand	\$ 1.4	\$ 0.1	\$ 3.0	\$ 3.2	\$ 0.6	\$ 8.4
Junction						
Greeley	\$ 1.0	\$ 0.3	\$ 3.6	\$ 2.2	\$ 0.1	\$ 7.2
Pueblo	\$ 0.5	\$ 0.0	\$ 1.7	\$ 1.8	\$ 0.1	\$ 4.1
West	\$ 1.7	\$ 0.5	\$ 8.3	\$ 16.9	\$ 2.3	\$ 29.7
Total	\$ 19.3	\$ 4.1	\$ 60.7	\$ 111.4	\$ 9.2	\$ 204.7

Table 16: 2019 Bad Debt Costs by Payer Type by DOI Region (in millions)

In **Table 16**, bad debt costs are represented in total for each payer type and broken down by DOI regions. In 2019, total bad debt costs were \$204.7 million. The majority of bad debt costs were in the Denver region with \$100.0 million, or 48.9%. The second largest region in total for bad debt costs was the West region with \$29.7 million, or 14.5%. The Denver region was the driver of bad debt costs in 2019 and made up the largest portion



of each payer type except for the Medicaid payer, which was spread out over several regions, with the largest being the East region with 35.2% of total Medicaid bad debt costs, or \$1.4 million. While they appear as zero in million, both Denver and Pueblo regions reported bad debt Medicaid costs of \$28 thousand and \$18 thousand, respectively.

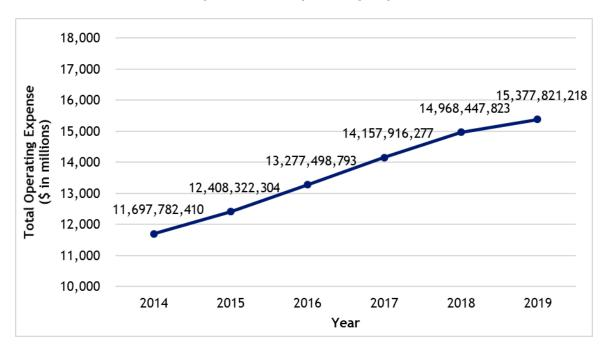
#### E. Operating Expenses

Operating expenses for hospitals are the expenses incurred from the normal business operations of running and operating a hospital. For a hospital, some of these expenses could include salaries, rent, management fees, purchase of supplies and utilities. In this section, the Department will break down total operating expenses by expense type and review total operating expense over the period.

#### 1. Total Operating Expense Growth

In **Graph 3**, total operating expense for all reporting hospitals is displayed for the period of 2014 to 2019. Between this period, the total operating expenses increased by roughly \$3.7 billion, or 31.5%. This analysis is only looking at hospitals open for the full period of the dataset (from 2014 to 2019) and reported data for all year.





Graph 3: Total Operating Expense

Each year, total operating expenses grew between \$409.4 million and \$880.4 million, or between 2.7% and 7.0% percent change, with an average growth of \$736.0 million each year, or 5.6%.

When split up by hospital peer group, total operating expenses growth is greatest for the medium peer group (Tables 17 and 18).

Table 17: Total Operating Expense by Total and by Hospital Peer Group (in millions)

			/			
Peer Group	2014	2015	2016	2017	2018	2019
Large	\$10,296.1	\$10,874.1	\$11,628.3	\$12,406.9	\$13,091.9	\$13,372.7
Medium	\$978.4	\$1,083.1	\$1,166.5	\$1,235.4	\$1,319.7	\$1,408.6
Small	\$423.3	\$451.1	\$482.7	\$515.6	\$556.8	\$596.5
Total	\$11,697.8	\$12,408.3	\$13,277.5	\$14,157.9	\$14,968.4	\$15,377.8

#### Table 18: Total Operating Expense Percent Change by Hospital Peer Group

Peer Group	Total Operating Expense % Change (2014 -2019)
Large	29.9%
Medium	44.0%
Small	40.9%
Total	31.5%



#### 2. Operating Expense Mix

Hospitals submitted around 30 different types of expenses. Expense types ranged from the highest expense category (salaries, benefits, and wages) to small fill-in categories for expenses like bank fees and debt issuance.

To better understand operating expenses, in addition to reporting the total for each expense type, the Department also asked hospitals to allocate expenses into categories: general and administrative, patient and other. Some hospitals did not allocate their expenses to these categories, so an unallocated category is presented as well.

The pie chart in **Graph 4** displays a high-level mix of aggregate operating expenses by type for 2019, showing most Colorado hospital expenses are for patient services. **Table 19** below provides a more detailed breakdown of operating expenses and uses color to indicate how the expenses are included in the operating expense pie chart of **Graph 4**.

Patient expenses (service and other) represent 66.8% of Colorado hospital operating expenses. Patient service expenses make up 57.0% of operating expenses and patient other expenses make up 9.8% of operating expenses.<sup>4</sup>

General and administrative expenses represent 14.1% of operating expenses and building and major equipment expenses make up 9.1% of operating expenses.

<sup>&</sup>lt;sup>4</sup> For expenses that hospitals allocated as being for patients, the Department chose expense lines that clearly relate to patient services to be classified as patient services, while the remainder are classified as patient other. Examples of expenses that hospitals reported as being for patients that fall in the patient other category include: contracted services, general other, insurance expense, management fees, provider fees, and purchased services.

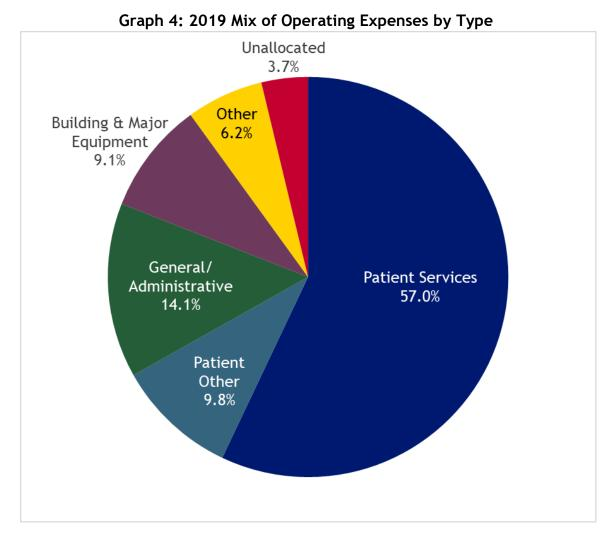


Table 19: 2019 Mix of Operating Expenses by Type (in millions)

Expense Type	Expense	Patient	General/ Admin	Other	Unallocated⁵	Total
Services	Salaries, Wages, & Benefits	\$5,734.2	\$980.3	\$344.1	\$455.0	\$7,513.9
Services	Physician <mark>Remuneration</mark>	\$860.0	\$6.3	\$27.6	\$10.3	\$904.3
Services	Medical Drugs	\$877.4	\$84.6	\$16.9	\$27.2	\$1,006.1
Services	Medical Supplies	\$1,613.6	\$7.2	\$30.5	\$58.0	\$1,709.3
Services	Minor Equipment & Other Supplies	\$421.1	\$39.8	\$20.1	\$15.9	\$496.6
Other	Interest	\$120.1	\$65.0	\$14.6	\$13.8	\$213.4



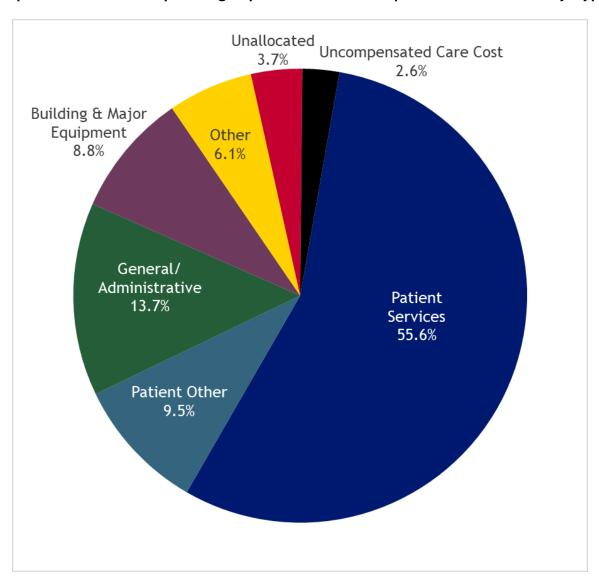
<sup>&</sup>lt;sup>5</sup> Unallocated costs that were other expenses were put into the Other category.

Expense Type	Expense	Patient	General/ Admin	Other	Unallocated⁵	Total
Other	Other	\$1,512.4	\$1,168.0	\$547.7	\$79.8	\$3,308.0
Building & Major Equipment	Depreciation	\$680.3	\$166.6	\$58.6	\$36.6	\$942.1
Building & Major Equipment	Leases & Rental	\$138.8	\$35.2	\$33.6	\$10.9	\$218.5
Building & Major Equipment	Maintenance & Utilities	\$195.9	\$84.6	\$46.1	\$25.2	\$351.8
Total	Total	\$12,153.8	\$2,637.6	\$1,140.0	\$732.8	\$16,664.2

Another assessment of expense mix is the addition of uncompensated care costs as an additional operating expense. Uncompensated care is typically reported as write-offs to gross charges, but as discussed in the Uncompensated Care Costs section above, a cost-to-charge ratio can be applied to the writeoffs to estimate the cost of uncompensated care.

As depicted in **Graph 5**, uncompensated care costs represent 2.6% of costs when included as an operating expense. When included as a patient expense, patient expenses represent 67.7% of operating expenses.





Graph 5: 2019 Mix of Operating Expenses with Uncompensated Care Costs by Type

Below (**Graph 6 and Table 20**) represents the mix of operating expense types by hospital peer group. Unallocated costs are excluded from the graph.<sup>6</sup> With the exclusion, the medium and small peer groups do not represent all operating expenses reported, but those that hospitals allocated to these expense types. In order to improve the dataset for future reports, the

<sup>&</sup>lt;sup>6</sup> Half of smaller hospitals did not allocate or are unable to allocate expense lines as being for patients or for administration.



Department will work with smaller hospitals to improve the allocation of expenses in the expense type categories.

Graph 6: 2019 Operating Expense Mix by Hospital Peer Group Excluding Unallocated Costs

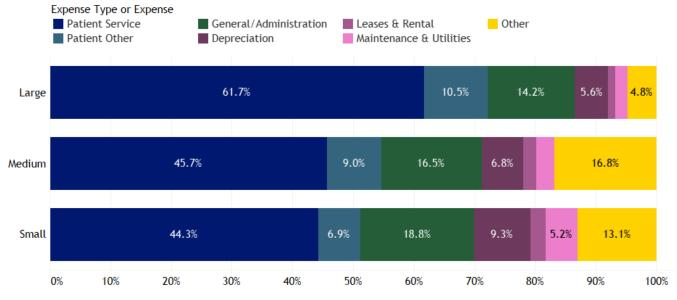


Table 20: 2019 Operating Expense Mix by Hospital Peer Group Excluding Unallocated Costs

Unallocated Costs					
Expense Type or Expense	Large	Medium	Small		
Patient	72.2%	54.7%	51.1%		
Patient Service	61.7%	45.7%	44.3%		
Patient Other	10.5%	9.0%	<b>6.9</b> %		
General/Administration	14.2%	16.5%	18.8%		
Building & Major Equipment	8.7%	12.0%	17.0%		
Depreciation	5.6%	6.8%	9.3%		
Leases & Rental	1.2%	2.2%	2.6%		
Maintenance & Utilities	1.9%	3.0%	5.2%		
Other	4.8%	16.8%	13.1%		
Grand Total	100.0%	100.0%	100.0%		



Although not an all-inclusive dataset, mix of remaining costs by peer groups has the following findings:

- Larger hospitals were able to fully allocate costs and have the smallest category of other expenses. This may indicate this group has a more advanced expense tracking system or were able to dedicate more resources for the submission process for this report.
- A greater proportion of the large hospital peer group's operating expenses were allocated for patients (72.2%), while the small hospital peer group's proportion of expenses allocated as for patients was the lowest (51.1%).
- The small hospital peer group has the largest proportion of expenses for buildings and major equipment (17.0%) and general and administration (18.8%). This is an indication of economies of scale.

When operating expenses are reviewed by DOI region (**Graph 7** and **Table 21**), there is regional variation in expense mix when allocated to patient, and general and administration categories. Unallocated costs are excluded from this graph to make the regions more comparable. Three regions (East, Grand Junction, and West) are less comparable to the others as these are regions where hospitals did not allocate their expenses as being for patients or for administration.





#### Graph 7: 2019 Operating Expense Mix by DOI Region, Excluding Unallocated Costs

General/Administration Leases & Rental

Other

 Table 21: 2019 Operating Expense Mix by DOI Region, Excluding Unallocated Costs

DOI Region	Boulder	CO Springs	Denver	East	Ft Collins	Grand Junctio n	Greeley	Pueblo	West
Patient	74.3%	83.0%	69.5%	54.8%	77.9%	74.7%	57.8%	61.2%	48.8%
Patient Service	58.9%	69.7%	60.3%	43.7%	69.5%	50.7%	52 <b>.9</b> %	53.3%	40.7%
Patient Other	15.4%	13.3%	9.3%	11.1%	8.4%	24.0%	4.9%	7.9%	8.1%
General/ Administration	8.6%	9.1%	15.3%	16.1%	11.5%	11.5%	17.7%	25.2%	20.4%
Building & Major Equipment	9.5%	8.0%	9.0%	11.8%	8.4%	11 <b>.9</b> %	13.8%	5.7%	13.9%
Depreciation	6.1%	4.7%	5.8%	5.5%	5.5%	8.5%	4.9%	4.9%	8.3%
Leases & Rental	1.2%	1.9%	1.1%	1.5%	0.8%	1.6%	5.4%	0.5%	1.9%
Maintenance & Utilities	2.1%	1.3%	2.1%	4.8%	2.0%	1.8%	3.5%	0.3%	3.7%
Other	7.6%	0.0%	6.1%	17.4%	2.3%	2.0%	10.8%	8.0%	16.9%
Grand Total	100.0%	100.0%	100.0%	100.0%	100.0%	100.0%	100.0%	100.0%	100.0%

Several of the findings from comparing operating expense mix by DOI region when split up into these expense types are as follows:



**COLORADO** Department of Health Care Policy & Financing

Expense Type or Expense

Patient Service

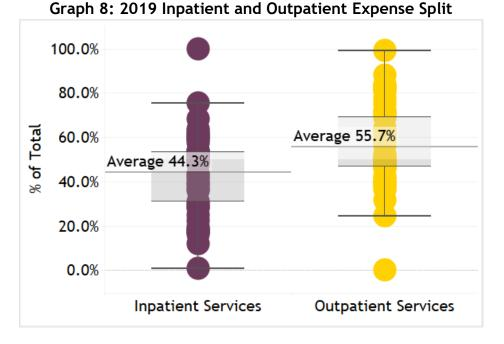
- Colorado Springs has the greatest proportion of expenses allocated to patients (83.0%) followed by Ft. Collins (77.9%).
- Boulder's proportion of operating expenses for general and administration cost are the lowest amongst the regions (8.6%), followed by Colorado Springs (9.1%). Pueblo's are the highest (25.2%).
- Pueblo's proportion of building and major equipment costs is the lowest (5.7%) while the West is the highest (13.8%).

#### 3. Inpatient and Outpatient Service Split

The Department asked hospitals to review what proportion of their expenses were for inpatient and outpatient services. The Department received feedback that this was not a straightforward split. Hospitals have staff who admit and treat both inpatient and outpatient patients, and hospital equipment is used for both inpatient and outpatient services. Many hospitals used gross charges in their allocation.

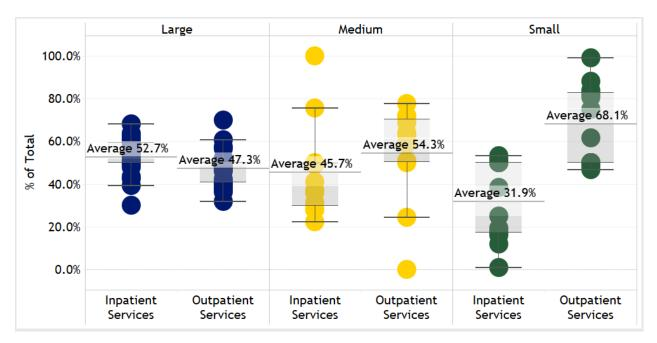
**Graph 8** represents hospital estimates of what proportion of delivery of service expenses are for inpatient and outpatient services for all hospitals who reported a split. Hospitals reported their operating expenses are, on average, 44.7% for inpatient services and, on average, 55.3% for outpatient services.





The variation amongst the hospital peer groups is revealed by looking at the inpatient and outpatient service split. The large group does not reflect the statewide values. More of the large group's service expenses are for inpatient services (on average 52.7%). As a result of the quantity of hospitals in the peer groups, the medium and small peer groups drive the statewide results. The medium peer group's inpatient and outpatient service split reflects the statewide values, with inpatient services representing 45.7% of expenses while outpatient services represent an average of 54.3%. The small peer group's expenses are the most heavily weighted towards outpatient services as hospitals in that peer group reported 68.1% of their service expenses for outpatient services.

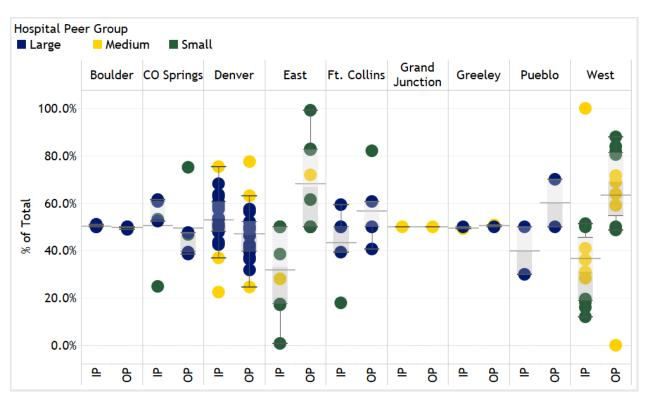




Graph 9: 2019 Inpatient and Outpatient Expense Split by Hospital Peer Group

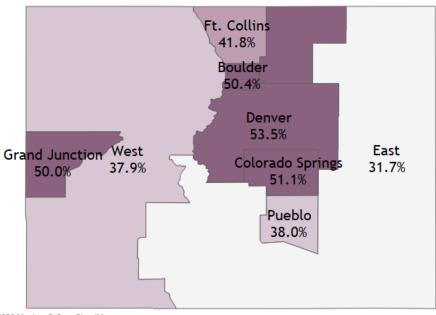
As seen in **Graph 10 and 11**, regions with more small and medium hospitals have more outpatient service expenses than inpatient service expenses. Along with size, distance from the state's most populous metropolitan region, Denver, seems to correspond with the proportion of expenses allocated between inpatient and outpatient services.





#### Graph 10: 2019 Inpatient (IP) and Outpatient (OP) Expense Split by DOI Region

Graph 11: 2019 Inpatient Expense Split by DOI Region



© 2020 Mapbox © OpenStreetMap



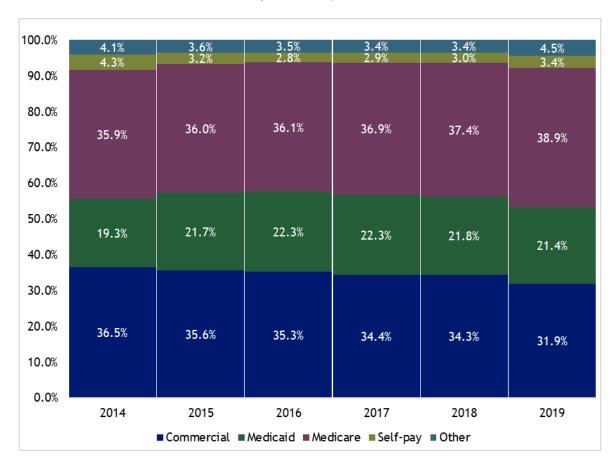
#### F. Payer Mix

Payer mix is the percentage composition of all the payer types that make up hospital services. The Department assesses payer mix by looking at the proportion of payer types that make up total charges.<sup>7</sup> To assess payer mix, proportions of charges are calculated. The dataset has four payer types: Medicare, Medicaid, commercial and self-pay. The difference between total charges and the sum of these payer types has been labeled as "Other."

**Graph 12** and **Table 22** shows payer mix has not changed significantly between 2014 and 2019, but there has been some shift between payer types. In 2019, more people were insured through public programs (60.3% Medicaid/Medicare payer mix) than in 2014 (55.1% Medicaid/Medicare payer mix). While Medicaid payer mix increased from 2014 to 2017 (from 19.3% to 22.3%), Medicaid payer mix has dropped since 2017 (from 22.3% to 21.4%).



<sup>&</sup>lt;sup>7</sup> A hospital's chargemaster is a layer of financial values tied to services rendered that applies to all patients. Two patients who receive the same services will be "charged" the same amount. What the patients and their insurance coverage will end up paying varies based on their insurance's negotiated rate with the hospital. As the top layer of the charge system is universal amongst patients, charges are a good indication of the proportion of services associated with a payer type.



Graph 12: Payer Mix	Graph	12:	Payer	Mix
---------------------	-------	-----	-------	-----

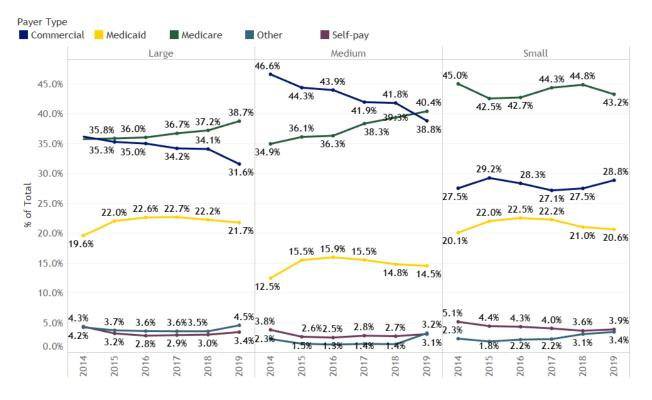
Year	Commercial	Medicaid	Medicare	Self-pay	Other	Total
2014	36.5%	19.3%	35.9%	4.3%	4.1%	100.0%
2015	35.6%	21.7%	36.0%	3.2%	3.6%	100.0%
2016	35.3%	22.3%	36.1%	2.8%	3.5%	100.0%
2017	34.4%	22.3%	36.9%	<b>2.9</b> %	3.4%	100.0%
2018	34.3%	21.8%	37.4%	3.0%	3.4%	100.0%
2019	31.9%	21.4%	<b>38.9</b> %	3.4%	4.5%	100.0%

Table 22: Payer Mix

The Department also looked at payer mix by the hospital peer groups, displayed in **Graph 13**. Some interesting findings from this view of the data are that the small peer group has the lowest commercial payer mix for all years (28.8% in 2019) and this hospital peer group also has the highest proportion of self-pay payer types (3.9% in 2019). Most patients seen at small peer group hospitals are insured through Medicare. Medicare is now the largest payer mix of the large and medium peer group's payer mix as



well. For all hospital peer groups, there was an increase in the proportion of Medicaid payer mix between 2014 and 2017, which has since dropped.



Graph 13: Payer Type by Hospital Peer Groups

# III. Conclusion

Satisfying requirements from HB 19-1001, this report provides information on hospital uncompensated care and operating expenses. While not all hospitals reported, the Department is satisfied all hospitals made a good faith effort to report the required data. The same-store analysis within the report represents a significant portion of licensed beds for the period under review.

Net patient revenue grew from \$11.9 billion to roughly \$16.4 billion between 2014 to 2019, an increase of 35.8% from 2014. The increase in net patient revenue was primarily driven by the large peer group which grew \$3.6 billion, whereas medium and small grew by \$445 million and \$191.8 million, respectively. The medium peer group, however, grew the most over the period in terms of percent change with 50.3%. The large and small peer groups increased by 34.2% and 47.6%, respectively. From 2018 to 2019 net patient revenue increased by 2.3% or \$368 million.



Uncompensated care charges decreased overall by 3.0% from 2014, or approximately \$322.1 million. The small peer group decreased total uncompensated care by 8.6%, the medium peer group increased its total uncompensated care by 7.7% from 2014, and finally the large peer group, decreased by 3.4%. Between 2018 and 2019 uncompensated care for the small peer group decreased by 0.7% or \$299.3 thousand; the medium peer group increased by 27.7% or \$19.8 million; and the large peer group increased by 19.7% or \$251.4 million. In reviewing the two components of uncompensated care (bad debt and charity care) the data show from 2014 to 2019 bad debt increased by 7.4% overall, or approximately \$50.9 million, whereas charity care decreased significantly by 9.9%, or approximately \$108.1 million. Between 2018 and 2019, charity care charges increased by 25.7% or \$189.6 million; and bad debt charges increased by 12.4% or \$81.3 million.

In terms uncompensated care costs, in 2019 there was \$452.4 million in total uncompensated care costs, with charity care making up \$247.7 million, or 54.8%, and bad debt costs making up \$204.7 million, or 45.2%. Self-pay was the largest portion of uncompensated costs in 2019 with \$242.7 million, or 53.6% and the largest in both components charity care and bad debt, \$132.0 million and \$110.5 million, respectively.

Total operating expenses increased overall by approximately \$3.7 billion from \$11.6 billion in 2014 to \$15.4 billion in 2019 or increased an average growth of \$736.0 million each year or 5.6% a year. Between 2018 and 2019 total operating expense increased by 2.7% or \$409.4 million. Additionally, with the breakdown of allocation type, a majority of expense types were allocated to the patient category.

With the Department's payer mix analysis, the conclusion is there were shifts in payer mix from commercial and self-pay categories to Medicare and Medicaid over the period. Additionally, the payer mix for the small hospital peer group had the lowest percentage of commercial when compared to the large and medium hospital peer groups.

The Department will continue to work with hospitals to obtain the missing data and work to improve and enhance the report and its collection process for the

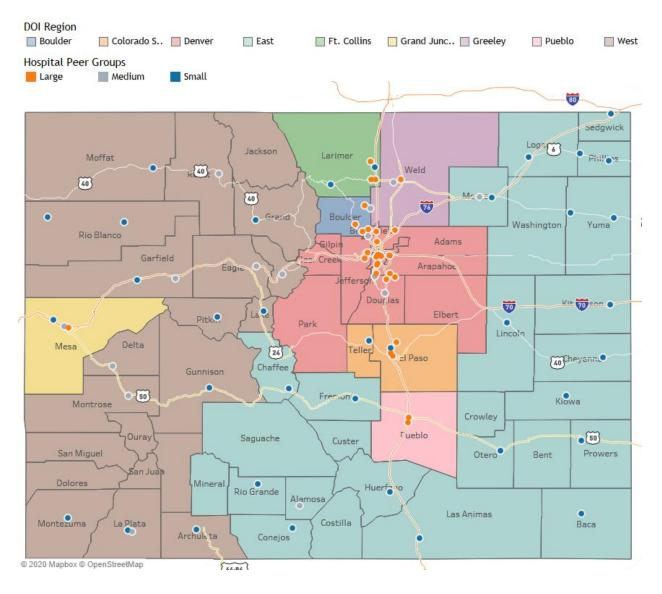


**COLORADO** Department of Health Care Policy & Financing future annual reports. See the Hospital Expenditure Report Detailed Dataset by Hospital for a full report of each hospital's data.



## IV. Map & Definitions

# A. Map of Colorado Hospitals Identified by Hospital Peer Group and DOI Regions





## B. Definitions

Affordable Care Act (ACA): The comprehensive federal health care reform law enacted in March 2010. The law was enacted in two parts: The Patient Protection and Affordable Care Act was signed into law on March 23, 2010 and was amended by the Health Care and Education Reconciliation Act on March 30, 2010. The name "Affordable Care Act" is used to refer to the final, amended version of the law.

**Bad debt:** The sum of all charged amounts a provider billed but did not receive payment for the service.

**Charity care:** The sum of all charged amounts determined by the health care provider to be charity care and thus unreceived revenue.

**Colorado Healthcare Affordability and Sustainability Enterprise Board** (CHASE Board): The CHASE Board makes recommendations to the Medical Services Board regarding the implementation of the health care affordability and sustainability fee. The CHASE Board also directs the implementation of delivery system reform incentive payments program and monitors the impact of the fee on the health care market.

**Contractual allowances:** Also known as adjustments, contractual allowances are the difference between what a health care provider charges for the care provided to the patient and what the provider will be contractually paid by a third-party (commercial insurer and/or government program such as Medicare, Medicaid, etc.).

**Critical access hospitals:** A hospital qualified as a critical access hospital under 42 U.S.C. § 1395i4(c)(2) and certified as a critical access hospital by the Colorado Department of Public Health and Environment

**Department of Health Care Policy & Financing (Department):** A department of the government of the State of Colorado.

**DATABANK Program:** An online program available to Colorado Hospital Association members and serves as a centralized location for the collection of hospital utilization and financial data.



**COLORADO** Department of Health Care Policy & Financing **Depreciation expense:** The decrease in the fair value of a tangible asset, reported as an expense for the reporting period.

**Discharge:** A record of a formal release of a patient. This excludes newborns leaving with mothers, death on arrivals and includes death.

**General hospital:** A hospital licensed as a general hospital by the Colorado Department of Public Health and Environment. Sometimes referred to as a "short-stay, acute care hospital".

**Health system:** Also known as hospital system. A multi-hospital system is two or more hospital owned, leased, sponsored or contract managed by a central organization.

Hospital peer groups: For the purposes of this report hospital peer groups are determined by grouping together number of licensed beds (for a definition of licensed beds please see below). The three (3) peer groups are as follow: the small peer group with 25 or fewer beds, the medium peer group with 26 to 90 beds, and the large peer group with 91 or more beds.

House Bill 19-1001: The <u>Hospital Transparency Measures to Analyze</u> <u>Efficacy Bill</u> signed into law on March 28, 2019.

**Interest expense:** Expenses for mortgages, bonds, notes, lines-of-credit, convertible debt and any other short-term or long-term borrowings.

**Licensed beds:** The maximum number of beds a licensure agency, such as the state or other governing body, allows a hospital or health facility to operate at any given time. Provide the number of beds at the end of the fiscal year.

**Long-term care hospital:** A general hospital that is certified as a long-term care hospital by the Colorado Department of Public Health and Environment. Sometimes referred to as a sub-acute care hospital or long-term acute care hospital.

**Major payer groups:** A major payer in health care is the entity or individual paying the medical bill or claim. The major payers for the purposes of this report are Medicare, Medicaid, commercial and self-pay. Others can

include compensation programs, like workman's compensation, and other government programs, like TRICARE/CHAMPUS.

**Medicare Cost Reports:** Medicare hospital cost report, form Center for Medicare and Medicaid Services (CMS) 2552-96 or CMS 2552-10, or any successor form created by CMS, and the annual required submission of worksheets and schedules by Medicare certified providers used for Medicare reimbursement

**Net patient revenue:** Net patient revenue approximates the payments a hospital receives for patient services. Net patient revenue is calculated by totaling all charges the hospital billed to patients, subtracting contractual allowances and then subtracting bad debt and charity care.

Calculation	Variable
	Total charges
-	Total contractual allowance
-	Total charity care
-	Total bad debt
=	Net patient revenue

Table 14: Net Patient Revenue Calculation

**Other expense:** The difference between total operating expense and specified categories of expenses (salaries, wages, and benefits, supply, interest, and depreciation). These expenses might be for taxes, utilization, contract services, fees, insurance, marketing expenses, etc.

**Outpatient visit:** Determined by counting only one visit day for each calendar day a patient visits an outpatient department or multiple outpatient departments.

**Psychiatric Hospital:** A hospital licensed as a psychiatric hospital by the Colorado Department of Public Health and Environment.

Rehabilitation hospital: An inpatient rehabilitation facility.

Salaries, Wages and Benefit Expense: Salaries and wages paid to hospital employees and employee benefits paid and provided by the hospital. These



include employee expenses for physicians, interns, residents, other trainees, facility employees and home office wages.

**Supply expense:** The sum of all expenses related to medical supplies, food, housekeeping, maintenance, general facility upkeep, minor equipment, administration and medical drugs.

**Total operating expense:** The sum of all operating expenses to run the hospital. This include expenses like materials, supplies, contract services, management fees and home office allocations, depreciation, interest, taxes, consultants' services, utilities, pharmaceuticals and insurance.

Calculation	Variable
	Depreciation
+	Interest
+	Salaries, wages, and benefits
+	Supplies
+	All other expenses
=	Total operating expenses

Table 15: Total Operating Expense Calculation

**Uncompensated care:** Health care or services provided by hospitals or health care providers that are not reimbursed.



#### Data Reporting Status

			Years	Same-Store	
Hospital	System	Beds	reported	Analysis	Notes
Animas Surgical Hospital	,	12	2019	,	
Arkansas Valley Regional Medical Center		25	2012 - 2019	TRUE	
Aspen Valley Hospital	Centura Health Adventist	25 114	2019 2012 - 2019	TRUE	
Avista Adventist Hospital Banner Fort Collins Medical Center	Banner Health	23	2012 - 2019	INUE	New hospital
Boulder Community Health	bainer ricateir	178	2012 - 2019	TRUE	
Castle Rock Adventist Hospital	Centura Health Adventist	55	2012 - 2019	TRUE	
Children's Hospital Colorado	Children's Hospital CO	465	2012 - 2019	TRUE	
Children's Hospital Colorado Springs Colorado Canyons Hospital and Medical Center	Children's Hospital CO	99 25	2019 2015 - 2019		New hospital
Colorado Plains Medical Center		50	2012 - 2019	TRUE	
Community Hospital		60	2019		
Delta County Memorial Hospital		49	2012 - 2019	TRUE	
Denver Health Medical Center	<b>D</b> 11 14	555	2012 - 2019 2012 - 2019	TRUE	
East Morgan County Hospital Estes Park Health	Banner Health	25 23	2012 - 2019	TRUE	
Good Samaritan Medical Center	SCL Health	234	2012 - 2019	TRUE	
Grand River Hospital District		25	2014 - 2019	TRUE	
Gunnison Valley Health		24	2012 - 2019	TRUE	
Haxtun Hospital District		25	2015 - 2018	TRUE	
Heart of the Rockies Regional Medical Center Keefe Memorial Health Service District		25 25	2012 - 2019 2019	TRUE	
Kit Carson County Health Service District		19	2019 2019		
Lincoln Community Hospital		15	2012 - 2019		
Littleton Adventist Hospital	Centura Health Adventist	231	2012 - 2019	TRUE	
Longmont United Hospital	Centura Health CHI	186	2016 - 2019	70115	
Lutheran Medical Center McKee Medical Center	SCL Health Banner Health	338 115	2012 - 2019 2012 - 2019	TRUE TRUE	
Melissa Memorial Hospital	Banner Health	115	2012 - 2019 2012 - 2019, missing 2017	IKUE	
Memorial Regional Health		25	None		
Mercy Regional Medical Center	Centura Health CHI	82	2012 - 2019	TRUE	
Middle Park Medical Center - Kremmling		23	None		
Montrose Memorial Hospital		75	2019	TDUE	
Mt. San Rafael Hospital National Jewish Health		25 46	2012 - 2019 2012 - 2019	TRUE TRUE	
North Colorado Medical Center	Banner Health	378	2012 - 2019	TRUE	
North Suburban Medical Center	HealthONE	157	2012 - 2019	TRUE	Historic reporting at system level
OrthoColorado Hospital	Centura Health CHI	48	2012 - 2019	TRUE	
Pagosa Springs Medical Center	• · · · · · · · · · · · ·	11	2019	70115	
Parker Adventist Hospital Parkview Medical Center	Centura Health Adventist	170 350	2012 - 2019 2012 - 2019	TRUE TRUE	
Penrose-St. Francis Health Services	Centura Health CHI	330	2012 - 2019	TRUE	
Pioneers Medical Center	ochicara neakin onn	10	2012 - 2019	TRUE	
Platte Valley Medical Center	SCL Health	98	2012 - 2019	TRUE	
Porter Adventist Hospital	Centura Health Adventist	368	2012 - 2019	TRUE	
Presbyterian/St. Luke's Medical Center Prowers Medical Center	HealthONE	680 25	2012 - 2019 2019	TRUE	Historic reporting at system level
Rangely District Hospital		25	2019 2019		
Rio Grande Hospital		17	2012 - 2019	TRUE	
Rose Medical Center	HealthONE	422	2012 - 2019	TRUE	Historic reporting at system level
San Luis Valley Health Conejos County Hospital	San Luis Valley	17	2012 - 2019	TRUE	
San Luis Valley Health Regional Medical Center	San Luis Valley	49	2012 - 2019	TRUE	
Sedgwick County Health Center Sky Ridge Medical Center	HealthONE	15 284	2012 - 2019 2012 - 2019	TRUE TRUE	Historic reporting at system level
Southeast Colorado Hospital District	ICULIONE	284	2012 - 2019	TRUE	instance reporting at system tevet
Southwest Health System, Inc.		25	2019		
Spanish Peaks Regional Health Center		20	2017 - 2019		
St. Anthony Hospital	Centura Health CHI	237	2012 - 2019	TRUE	
St. Anthony North Health Campus St. Anthony Summit Medical Center	Centura Health CHI Centura Health CHI	100 35	2012 - 2019 2012 - 2019	TRUE TRUE	
St. Joseph Hospital	SCL Health	400	2012 - 2019	TRUE	
St. Mary-Corwin Medical Center	Centura Health CHI	408	2012 - 2019	TRUE	
St. Mary's Hospital & Medical Center, Inc.	SCL Health	346	2012 - 2019	TRUE	
St. Thomas More Hospital	Centura Health CHI	25	2012 - 2019	TRUE	
St. Vincent General Hospital District Sterling Regional MedCenter	Banner Health	25 25	2012 - 2019 2012 - 2019	TRUE TRUE	
Swedish Medical Center	HealthONE	408	2012 - 2019 2012 - 2019	TRUE	Historic reporting at system level
The Medical Center of Aurora	HealthONE	346	2012 - 2019	TRUE	Historic reporting at system level
UCHealth Broomfield Hospital	UCHealth	22	2018 - 2019		New hospital
UCHealth Grandview Hospital	UCHealth	22	2018 - 2019		New hospital
UCHealth Greeley UCHealth Highlands Ranch	UCHealth UCHealth	50 87	2018 - 2019 2018 - 2019		New hospital New hospital
UCHealth Longs Peak Hospital	UCHealth	51	2018 - 2019 2018 - 2019		New hospital
UCHealth Medical Center of the Rockies	UCHealth	174	2014 - 2019	TRUE	
UCHealth Memorial Hospital Central	UCHealth	583	2014 - 2019	TRUE	
UCHealth Pikes Peak Regional Hospital	UCHealth	15	2018 - 2019		
UCHealth Poudre Valley Hospital	UCHealth	255	2014 - 2019	TRUE	
UCHealth University of Colorado Hospital	UCHealth	673	2014 - 2019 2018 - 2019	TRUE	
UCHealth Yampa Valley Medical Center Vail Health Hospital	UCHealth	39 56	2018 - 2019 2012 - 2019	TRUE	
Valley View Hospital		78	2012 - 2019	TRUE	
Weisbrod Memorial County Hospital		25	2012 - 2019	TRUE	
Wray Community District Hospital		15	2012 - 2019	TRUE	
Yuma District Hospital		15	None		

#### Bad Debt Costs by Payer Type 2019

Size	Hospital	System	DOI	Beds		Medicare	Medicaid	Commercial	Self Pay	CICP/Other
	Animas Surgical Hospital		9 - West	12	Rural	\$12,613	\$15,777	\$136,953	\$123,830	\$1,903
	Aspen Valley Hospital		9 - West	25	CAH	\$96,874	\$10,049	\$1,250,753	\$1,425,630	\$47,581
	Banner Fort Collins Medical Center	Banner Health	4 - Ft. Collins	23	Urban	\$82,246	\$15,878	\$719,827	\$266,613	\$45,943
_	Colorado Canyons Hospital and Medical Center East Morgan County Hospital	Banner Health	5 - Grand Junction 8 - East	25 25	CAH CAH	\$253,353 \$89,498	\$7,038 \$40,593	\$147,789 \$393,411	\$295,578 \$36,043	\$41,876
less)	Estes Park Health	builter ricuter	4 - Ft. Collins	25	CAH	\$45,348	\$6,478	\$323,914	\$226,740	\$45,348
ē	Grand River Hospital District		9 - West	25	CAH	\$13,435	\$22,563	\$54,042	\$2,478,288	\$6,582
P	Gunnison Valley Health		9 - West	24	CAH	\$18,812	\$9,406	\$442,079	\$470,297	
Š	Haxtun Hospital District Heart of the Rockies Regional Medical Center		8 - East 8 - East	25 25	CAH CAH	\$50,548	\$5,347	\$331,661	\$636,706	\$16,332
beds	Keefe Memorial Health Service District		8 - East	25	CAH	\$34,068	Ş5,547	\$34,068	\$158,983	\$10,552
ă	Kit Carson County Health Service District		8 - East	19	CAH					
(25	Lincoln Community Hospital		8 - East	15	CAH*			\$467,185	\$835,270	\$113,257
	Melissa Memorial Hospital Memorial Regional Health		8 - East 9 - West	15	CAH CAH*				\$673,254	
Ę	Middle Park Medical Center - Kremmling		9 - West	25 23	CAH					
Small	Mt. San Rafael Hospital		8 - East	25	CAH*	\$324,039	\$149,556	\$535,910	\$236,797	
	Pagosa Springs Medical Center		9 - West	11	CAH					\$1,835,277
Ë	Prowers Medical Center		8 - East	25	CAH	\$59,699	\$3,829	\$120,449	\$329,133	\$540
<u>0</u>	Rangely District Hospital Rio Grande Hospital		9 - West 8 - East	25 17	CAH* CAH	\$5,167		\$249,578	\$638,266	\$41,208
at	San Luis Valley Health Conejos County Hospital	San Luis Valley	8 - East	17	CAH	\$90,497	\$51,480	\$249,378	\$8,671	\$7,586
<u>9</u>	Sedgwick County Health Center	Sur Lais Face,	8 - East	15	CAH*	\$59,974	\$21,809	\$158,113	\$305,322	\$7,500
Classification:	Southeast Colorado Hospital District		8 - East	23	CAH*	-\$8,743	\$102,100	\$5,948	\$43,680	
as	Southwest Health System, Inc.		9 - West	25	CAH					
Ü	Spanish Peaks Regional Health Center St. Thomas More Hospital	Centura Health CHI	8 - East 8 - Fast	20 25	CAH* CAH	\$15,727 \$153,372	\$2,018 \$55,605	\$35,275 \$456,456	\$65,517 \$255,618	\$6,792 \$42,283
<u>u</u>	St. Vincent General Hospital District	centura neatur chi	8 - East 9 - West	25	CAH	\$335,746	\$298,441	\$436,436 \$522,272	\$255,618 \$87,045	\$42,283
Size	Sterling Regional MedCenter	Banner Health	8 - East	25	Rural	\$232,452	\$67,225	\$378,719	\$164,253	\$25,464
01	UCHealth Grandview Hospital	UCHealth	2 - Colorado Springs		Urban	\$5		\$62,980	\$79,430	\$514
	UCHealth Pikes Peak Regional Hospital	UCHealth	2 - Colorado Springs		CAH	\$328		\$12,870	\$159,064	\$0
	Weisbrod Memorial County Hospital Wray Community District Hospital		8 - East 8 - East	25 16	CAH* CAH*	\$127,340	\$42,707	\$513	\$738,269	\$27,816 \$161
	Yuma District Hospital		8 - East	15	CAH*	\$127,540	<i>Ş</i> -12,707	2515	\$750,207	\$101
	Subtotal			727		\$2,092,398	\$927,898	\$6,863,162	\$10,738,300	\$2,306,461
	Arkansas Valley Regional Medical Center		8 - East	55	CAH	\$58,021	\$16,586	\$1,300,876	\$361,294	\$47,435
_	Castle Rock Adventist Hospital	Centura Health Adventist		55	Urban	\$36,816	-\$21,560	\$837,019	\$822,593	\$22,637
beds)	Colorado Plains Medical Center Community Hospital		8 - East 5 - Grand Junction	50 44	Rural Urban	\$389,941 \$872,763	\$255,121	\$284,159 \$1,454,604	\$50,817 \$905,087	\$58,076
e e	Delta County Memorial Hospital		9 - West	44	Rural	\$515,329	\$171,776	\$229,035	\$28,629	\$9,543
٩	Mercy Regional Medical Center	Centura Health CHI	9 - West	82	Rural	\$183,463	-\$133,208	\$1,343,050	\$549,406	\$34,451
6	Montrose Memorial Hospital		9 - West	75	Rural	\$194,220	\$48,742	\$277,907	\$976,286	\$79,155
(26-90	National Jewish Health		3 - Denver	46	Urban	\$505,985	\$12,302	\$1,134,866	\$112,257	\$21,529
5	OrthoColorado Hospital	Centura Health CHI	3 - Denver	48	Urban	\$101,157	-\$829	\$29,992	-\$35,009	\$297
	Pioneers Medical Center San Luis Valley Health Regional Medical Center	San Luis Valley	9 - West 8 - East	40 49	CAH* Rural	\$724 \$872,983	\$19,232 \$618,716	\$263,726 \$408,946	\$296,510 \$80,518	\$166,823 \$137,728
5	St. Anthony Summit Medical Center	Centura Health CHI	9 - West	35	Rural	\$25,729	\$32,539	\$1,598,917	\$1,461,858	\$58,478
Medium	UCHealth Broomfield Hospital	UCHealth	3 - Denver	40	Urban	\$12		\$147,592	\$210,323	\$1,155
e Ve	UCHealth Longs Peak Hospital	UCHealth	6 - Greeley	51	Urban	\$218,931		\$215,379	\$1,007,009	\$0
<	UCHealth Yampa Valley Medical Center	UCHealth	9 - West	39	Rural	\$213,218	Č 45 475	\$408,581	\$705,655	\$46,814
	Vail Health Hospital Valley View Hospital		9 - West 9 - West	58 78	Rural Rural	\$83,375	\$45,475	\$1,765,001	\$6,014,890 \$2,294,500	\$11,153
	Subtotal			1031		\$4,272,667	\$1,064,892	\$11,699,650	\$15,842,622	\$695,274
	Avista Adventist Hospital	Centura Health Adventist	1 - Boulder	114	Urban	\$164,164	-\$22,761	\$631,351	\$683,745	\$5,271
	Boulder Community Health		1 - Boulder	167	Urban	\$1,305,896	\$273,678	\$1,017,672	\$27,745	\$68,689
	Children's Hospital Colorado	Children's Hospital CO	3 - Denver	465	Urban	62 (72 270	6 JEE / JE	£4.244.040	\$6,519,234	62,020,027
	Denver Health Medical Center Good Samaritan Medical Center	SCL Health	3 - Denver 1 - Boulder	555 234	Urban Urban	\$2,473,370 \$83,039	\$455,615 \$28,836	\$6,366,069 \$402,872	\$23,245,099 \$231,387	\$2,929,837 \$182,530
	Littleton Adventist Hospital	Centura Health Adventist		234	Urban	\$167,874	-\$76,359	\$1,069,415	\$2,047,358	-\$19,515
	Longmont United Hospital	Centura Health CHI	1 - Boulder	186	Urban	\$65,336	-\$37,090	\$1,201,139	\$1,170,051	-\$35,323
~	Lutheran Medical Center	SCL Health	3 - Denver		Urban	\$3,249	\$52,324	\$564,949	\$1,115,756	\$181,470
beds)	McKee Medical Center	Banner Health	4 - Ft. Collins	115	Urban	\$252,816	\$75,404	\$854,881	\$350,340	\$40,624
ě	North Colorado Medical Center North Suburban Medical Center	Banner Health HealthONE	6 - Greeley 3 - Denver	378 157	Urban Urban	\$797,611 \$176,469	\$285,200 \$2,444	\$3,358,950 \$776,952	\$1,199,981 \$1,230,492	\$92,060 \$36,858
	Parker Adventist Hospital	Centura Health Adventist		157	Urban	\$161,374	-\$8,020	\$1,578,209	\$1,230,492	-\$71,704
Ĕ	Parkview Medical Center		7 - Pueblo	350	Urban	\$189,950	\$18,684	\$1,223,776	\$1,597,448	\$84,076
more	Penrose-St. Francis Health Services	Centura Health CHI	2 - Colorado Springs		Urban	\$1,339,119	\$387,796	\$2,121,360	\$3,398,672	\$492,320
	Platte Valley Medical Center	SCL Health	3 - Denver	98	Urban	\$80,701	\$42,904	\$1,885,941	\$918,465	\$694,979
ō	Porter Adventist Hospital Presbyterian/St. Luke's Medical Center	Centura Health Adventist HealthONE	3 - Denver 3 - Denver	368 680	Urban Urban	\$608,500 \$245,409	-\$145,858 \$6,560	\$904,170 \$817,361	\$1,089,977 \$695,929	-\$37,008 \$42,977
(91	Rose Medical Center	HealthONE	3 - Denver 3 - Denver	402	Urban	5245,409	ş0,560	ا ۵۵, ۱۱ مډ	\$1,593,874	\$42,977
0	Sky Ridge Medical Center	HealthONE	3 - Denver	284	Urban	\$95,074		\$588,510	\$270,807	\$41,169
ge	St. Anthony Hospital	Centura Health CHI	3 - Denver	237	Urban	\$566,476	-\$711,786	\$2,110,927	\$2,504,767	\$92,788
Large	St. Anthony North Health Campus	Centura Health CHI	3 - Denver	100	Urban	\$243,122	-\$67,583	\$1,292,395	\$2,039,429	-\$60,052
Ľ.	St. Joseph Hospital St. Mary-Corwin Medical Center	SCL Health Centura Health CHI	3 - Denver 7 - Pueblo	400 408	Urban Urban	\$117,832 \$300,575	\$59,087 -\$6,850	\$714,327 \$462,378	\$450,082 \$235,427	\$68,106 -\$1,753
	St. Mary's Hospital & Medical Center, Inc.	SCL Health	5 - Grand Junction		Urban	\$308,547	\$122,360	\$1,443,963	\$2,022,584	\$579,080
	Swedish Medical Center	HealthONE	3 - Denver	408	Urban	\$427,808	\$8,162	\$1,354,548	\$1,531,565	\$51,091
	The Medical Center of Aurora	HealthONE	3 - Denver	346	Urban	\$438,728	\$5,476	\$1,779,326	\$2,183,490	\$62,170
	UCHealth Medical Center of the Rockies	UCHealth	4 - Ft. Collins	174	Urban	\$249,499	\$179,844	\$1,659,421	\$2,979,905	\$54,038
	UCHealth Memorial Hospital Central UCHealth Poudre Valley Hospital	UCHealth UCHealth	2 - Colorado Springs 4 - Ft. Collins	553 255	Urban Urban	\$686,206 \$396,871	\$456,413 \$258,334	\$1,819,311	\$5,683,902	\$340,054
	UCHealth Poudre Valley Hospital UCHealth University of Colorado Hospital	UCHealth	4 - Ft. Collins 3 - Denver	255 699	Urban Urban	\$396,871 \$1,038,025	\$415,825	\$1,279,791 \$2,819,966	\$3,141,997 \$11,324,837	\$63,651 \$220,402
	Children's Hospital Colorado Springs	Children's Hospital CO	2 - Colorado Springs	99	Urban				\$1,567,550	
	Subtotal Total			9863 11621		\$12,983,640 \$19,348,705	\$2,058,641 \$4,051,431	\$42,099,929 \$60,662,742	\$84,831,210 \$111,412,133	\$6,198,885 \$9,200,620

#### Bad Debt Charges by Payer Type 2019

Size	Hospital	System	DOI	Beds		Medicare	Medicaid	Commercial	Self Pay	CICP/Other
	Animas Surgical Hospital		9 - West	12	Rural	\$47,581	\$59,515	\$516,622	\$467,118	\$7,179
	Aspen Valley Hospital		9 - West	25	CAH	\$128,993	\$13,381	\$1,665,440	\$1,898,298	\$63,356
	Banner Fort Collins Medical Center	Banner Health	4 - Ft. Collins	23	Urban	\$190,234	\$36,725	\$1,664,944	\$616,669	\$106,265
	Colorado Canyons Hospital and Medical Center East Morgan County Hospital	Banner Health	5 - Grand Junction 8 - East	25 25	CAH CAH	\$587,072 \$162,996	\$16,308 \$73,929	\$342,459 \$716,491	\$684,918 \$65,643	\$76,266
less)	Estes Park Health	banner neatur	4 - Ft. Collins	25	CAH	\$79,118	\$11,303	\$565,126	\$395,588	\$79,118
ě	Grand River Hospital District		9 - West	25	CAH	\$26,667	\$44,785	\$107,266	\$4,919,091	\$13,064
	Gunnison Valley Health		9 - West	24	CAH	\$40,634	\$20,317	\$954,891	\$1,015,842	
Ъ	Haxtun Hospital District		8 - East	25	CAH					
beds	Heart of the Rockies Regional Medical Center		8 - East	25	CAH	\$110,002	\$11,636	\$721,763	\$1,385,607	\$35,541
ě	Keefe Memorial Health Service District		8 - East	25	CAH	\$62,239		\$62,239	\$290,450	
	Kit Carson County Health Service District Lincoln Community Hospital		8 - East 8 - East	19 15	CAH CAH*			\$727,120	\$1,300,002	\$176,272
(25	Melissa Memorial Hospital		8 - East	15	CAH			\$727,120	\$957,240	\$170,272
$\leq$	Memorial Regional Health		9 - West	25	CAH*				<b>,</b> ,,,,,,,,,,,,,,,,,,,,,,,,,,,,,,,,,,,	
Small	Middle Park Medical Center - Kremmling		9 - West	23	CAH					
E	Mt. San Rafael Hospital		8 - East	25	CAH*	\$795,408	\$367,111	\$1,315,482	\$581,259	
S	Pagosa Springs Medical Center		9 - West	11	CAH	604.055	65.000	6402 742	¢500.000	\$3,470,959
Ë	Prowers Medical Center Rangely District Hospital		8 - East 9 - West	25 25	CAH CAH*	\$91,055	\$5,839	\$183,712	\$502,002	\$823
9.	Rio Grande Hospital		8 - East	17	CAH	\$8,311		\$401,450	\$1,026,662	\$66,284
at	San Luis Valley Health Conejos County Hospital	San Luis Vallev	8 - East	17	CAH	\$151,297	\$86,067	\$37,447	\$14,496	\$12,682
ic	Sedgwick County Health Center		8 - East	15	CAH*	\$94,750	\$34,455	\$249,796	\$482,366	
Classification:	Southeast Colorado Hospital District		8 - East	23	CAH*	-\$10,806	\$126,194	\$7,352	\$53,988	
as	Southwest Health System, Inc.		9 - West	25	CAH					
Ü	Spanish Peaks Regional Health Center	Carthurs Haalith Chill	8 - East	20	CAH*	\$27,523	\$3,531	\$61,733	\$114,659	\$11,886
C)	St. Thomas More Hospital St. Vincent General Hospital District	Centura Health CHI	8 - East 9 - West	25 25	CAH CAH	\$539,877 \$418,547	\$195,731 \$372,042	\$1,606,751 \$651,073	\$899,788 \$108,512	\$148,839
Size	Sterling Regional MedCenter	Banner Health	8 - East	25	Rural	\$554,882	\$160,473	\$904,034	\$392,086	\$60,784
S	UCHealth Grandview Hospital	UCHealth	2 - Colorado Springs	22	Urban	\$354,002	÷,	\$242,983	\$306,452	\$1,984
	UCHealth Pikes Peak Regional Hospital	UCHealth	2 - Colorado Springs		CAH	\$707		\$27,721	\$342,624	
	Weisbrod Memorial County Hospital		8 - East	25	CAH*					\$26,912
	Wray Community District Hospital		8 - East	16	CAH*	\$196,439	\$65,881	\$792	\$1,138,882	\$249
	Yuma District Hospital		8 - East	15	CAH*	Č4 202 E47	C4 705 222	C42 724 (97	£40.0(0.242	¢4.259.4(2
	Subtotal Arkansas Valley Regional Medical Center		8 - East	727	CAH	\$4,303,547 \$126,205	\$1,705,223 \$36,078	\$13,734,687 \$2,829,612	\$19,960,242 \$785,872	\$4,358,462 \$103,179
	Castle Rock Adventist Hospital	Centura Health Adventist		55	Urban	\$159,458	-\$93,382	\$3,625,325	\$3,562,841	\$98,047
<u>.</u>	Colorado Plains Medical Center	Centara neutar naventise	8 - East	50	Rural	\$1,455,076	\$951,991	\$1,060,348	\$189,624	
beds)	Community Hospital		5 - Grand Junction	44	Urban	\$2,787,566		\$4,645,944	\$2,890,809	
e	Delta County Memorial Hospital		9 - West	49	Rural	\$1,199,913	\$399,971	\$533,295	\$66,662	\$22,221
2	Mercy Regional Medical Center	Centura Health CHI	9 - West	82	Rural	\$642,125	-\$466,233	\$4,700,714	\$1,922,936	
6	Montrose Memorial Hospital		9 - West	75	Rural	\$552,820	\$138,738	\$791,024	\$2,778,861	\$225,302
(26-90	National Jewish Health	Conture Upsith CIII	3 - Denver	46	Urban	\$761,967	\$18,526	\$1,709,004	\$169,048	
5	OrthoColorado Hospital Pioneers Medical Center	Centura Health CHI	3 - Denver 9 - West	48 40	Urban CAH*	\$572,298 \$855	-\$4,689 \$22,714	\$169,678 \$311,487	-\$198,062 \$350,208	\$1,678 \$197,035
	San Luis Valley Health Regional Medical Center	San Luis Valley	8 - East	40	Rural	\$2,056,593	\$1,457,585	\$963,404	\$189,686	
5	St. Anthony Summit Medical Center	Centura Health CHI	9 - West	35	Rural	\$92,108	\$116,488	\$5,724,016	\$5,233,353	\$209,347
edium	UCHealth Broomfield Hospital	UCHealth	3 - Denver	40	Urban	\$23		\$284,440	\$405,335	
ē	UCHealth Longs Peak Hospital	UCHealth	6 - Greeley	51	Urban	\$686,358		\$675,222	\$3,157,018	
₹	UCHealth Yampa Valley Medical Center	UCHealth	9 - West	39	Rural	\$345,573		\$662,206	\$1,143,689	
	Vail Health Hospital		9 - West 9 - West	58 78	Rural	\$149,130	\$81,339	\$3,156,993	\$10,758,614 \$5,050,398	\$19,949
	Valley View Hospital Subtotal		9 - West	1031	Rural	\$11,588,067	\$2,659,126	\$31,842,710	\$38,456,893	\$1,645,164
	Avista Adventist Hospital	Centura Health Adventist	1 - Boulder	114	Urban	\$727,937	-\$100,928	\$2,799,545	\$3,031,870	
	Boulder Community Health	Centara neuter navenese	1 - Boulder	167	Urban	\$6,042,779	\$1,266,391	\$4,709,080	\$128,384	\$317,844
	Children's Hospital Colorado	Children's Hospital CO	3 - Denver	465	Urban				\$17,654,929	
	Denver Health Medical Center		3 - Denver	555	Urban	\$6,889,127	\$1,269,034	\$17,731,541	\$64,745,045	\$8,160,535
	Good Samaritan Medical Center	SCL Health	1 - Boulder	234	Urban	\$451,544	\$156,806	\$2,190,725	\$1,258,228	\$992,556
	Littleton Adventist Hospital	Centura Health Adventist		231	Urban	\$914,284	-\$415,869	\$5,824,300	\$11,150,419	-\$106,284
	Longmont United Hospital Lutheran Medical Center	Centura Health CHI SCL Health	1 - Boulder	186 362	Urban Urban	\$271,385	-\$154,059	\$4,989,127 \$2,932,595	\$4,859,997 \$5,791,777	-\$146,721 \$941,994
s)	McKee Medical Center	Banner Health	3 - Denver 4 - Ft. Collins	115	Urban	\$16,864 \$834,235	\$271,608 \$248,817	\$2,820,910	\$1,156,043	\$941,994
beds)	North Colorado Medical Center	Banner Health	6 - Greeley	378	Urban	\$2,669,418	\$954,498	\$11,241,616	\$4,016,054	\$308,103
Å	North Suburban Medical Center	HealthONE	3 - Denver	157	Urban	\$1,805,000	\$25,000	\$7,947,000	\$12,586,000	\$377,000
	Parker Adventist Hospital	Centura Health Adventist	3 - Denver	170	Urban	\$796,561	-\$39,586	\$7,790,204	\$8,782,888	-\$353,938
more	Parkview Medical Center		7 - Pueblo	350	Urban	\$1,117,534	\$109,921	\$7,199,848	\$9,398,275	\$494,646
Ĕ	Penrose-St. Francis Health Services	Centura Health CHI	2 - Colorado Springs		Urban	\$6,979,020	\$2,021,057	\$11,055,783	\$17,712,686	\$2,565,800
	Platte Valley Medical Center	SCL Health	3 - Denver	98 368	Urban	\$234,733	\$124,795	\$5,485,594 \$4,007,338	\$2,671,517 \$4,830,849	\$2,021,471 -\$164,023
ō	Porter Adventist Hospital Presbyterian/St. Luke's Medical Center	Centura Health Adventist HealthONE	3 - Denver 3 - Denver	368 680	Urban Urban	\$2,696,913 \$1,833,000	-\$646,453 \$49,000	\$4,007,338 \$6,105,000	\$4,830,849 \$5,198,000	
(91	Rose Medical Center	HealthONE	3 - Denver		Urban	\$1,000,000	÷+7,000	20,105,000	\$13,618,000	ç521,000
0	Sky Ridge Medical Center	HealthONE	3 - Denver	284	Urban	\$963,000		\$5,961,000	\$2,743,000	
6	St. Anthony Hospital	Centura Health CHI	3 - Denver	237	Urban	\$2,908,375	-\$3,654,421	\$10,837,830	\$12,859,866	\$476,388
Large	St. Anthony North Health Campus	Centura Health CHI	3 - Denver	100	Urban	\$1,220,537	-\$339,282	\$6,488,157	\$10,238,460	
Ľ	St. Joseph Hospital	SCL Health	3 - Denver	400	Urban	\$608,504	\$305,137	\$3,688,902	\$2,324,301	\$351,710
	St. Mary-Corwin Medical Center St. Mary's Hospital & Medical Center, Inc.	Centura Health CHI	7 - Pueblo	408	Urban	\$1,485,733 \$1,035,843	-\$33,858	\$2,285,518	\$1,163,706	
	St. Mary's Hospital & Medical Center, Inc.	SCL Health HealthONE	5 - Grand Junction 3 - Denver	346 408		\$1,035,843	\$410,782 \$77,000	\$4,847,628 \$12,779,000	\$6,790,156 \$14,449,000	\$1,944,068 \$482,000
	The Medical Center of Aurora	HealthONE	3 - Denver		Urban	\$3,846,000	\$48,000	\$15,598,000	\$19,141,000	\$482,000
	UCHealth Medical Center of the Rockies	UCHealth	4 - Ft. Collins	174	Urban	\$899,067	\$648,067	\$5,979,707	\$10,738,056	\$194,724
	UCHealth Memorial Hospital Central	UCHealth	2 - Colorado Springs		Urban	\$3,311,169	\$2,202,345	\$8,778,775	\$27,426,702	\$1,640,873
	UCHealth Poudre Valley Hospital	UCHealth	4 - Ft. Collins	255	Urban	\$1,357,753	\$883,796	\$4,378,345	\$10,749,218	\$217,759
	UCHealth University of Colorado Hospital	UCHealth	3 - Denver	699	Urban	\$5,138,214	\$2,058,328	\$13,958,799	\$56,057,819	\$1,090,990
									CA 472 010	
	Children's Hospital Colorado Springs	Children's Hospital CO	2 - Colorado Springs	99	Urban	\$41 000 F20	C7 745 000	C200 444 847	\$4,672,918	¢22.027.774
		Children's Hospital CO	2 - Colorado Springs	99 9863 11621	Urban	\$61,090,528 \$76,982,142	\$7,745,928 \$12,110,276	\$200,411,867 \$245,989,264	\$367,945,163 \$426,362,298	\$22,937,776 \$28,941,402

#### Charity Care Costs by Payer Type 2019

Size	Hospital	System	DOI	Beds		Medicare	Medicaid	Commercial	Self Pay	CICP/Other
	Animas Surgical Hospital		9 - West	12	Rural	\$777	\$211	\$309	\$27,442	
	Aspen Valley Hospital		9 - West	25	CAH	\$40,266	\$7,680	\$204,028	\$207,367	\$1,067,970
	Banner Fort Collins Medical Center Colorado Canyons Hospital and Medical Center	Banner Health	4 - Ft. Collins 5 - Grand Junction	23 25	Urban CAH	\$954 \$10,322		\$25,785 \$47,188	\$700,952 \$22,120	
_	East Morgan County Hospital	Banner Health	8 - East	25	CAH	\$17,699		\$24,290	\$519,240	
or less)	Estes Park Health		4 - Ft. Collins	25	CAH			\$146,724	\$422,564	
e	Grand River Hospital District		9 - West	25	CAH	\$7,768	-\$23,012		\$618,385	\$336,904
5	Gunnison Valley Health Haxtun Hospital District		9 - West 8 - East	24 25	CAH CAH			\$451,359		
š	Heart of the Rockies Regional Medical Center		8 - East	25	CAH	\$61,953	\$26,574	\$54,499	\$115,050	\$3,039
(25 beds	Keefe Memorial Health Service District		8 - East	25	CAH*	\$2,889	<i>,,</i>	\$2,889	\$13,484	
ڡ	Kit Carson County Health Service District		8 - East	19	CAH*					
22	Lincoln Community Hospital		8 - East	15	CAH*				\$18,101	
	Melissa Memorial Hospital Memorial Regional Health		8 - East 9 - West	15 25	CAH CAH*				\$53,942	
Small	Middle Park Medical Center - Kremmling		9 - West	23	CAH					
Ĕ	Mt. San Rafael Hospital		8 - East	25	CAH*				\$364,599	
	Pagosa Springs Medical Center		9 - West	11	CAH					\$394,680
Ë	Prowers Medical Center		8 - East	25 25	CAH CAH*					\$160,397
<u>.e</u>	Rangely District Hospital Rio Grande Hospital		9 - West 8 - East	17	CAH				\$382,236	\$359,632
at	San Luis Valley Health Conejos County Hospital	San Luis Valley	8 - East	17	CAH	\$80,170	\$45,606	\$19,843	\$7,681	
ii Li	Sedgwick County Health Center		8 - East	15	CAH*	\$8,277	\$2,069	\$25,866	\$67,252	
, iš	Southeast Colorado Hospital District		8 - East	23	CAH*				\$14,970	
Classification:	Southwest Health System, Inc.		9 - West	25	CAH	6400.040	C44 204	ČO 4 700		£204 404
U	Spanish Peaks Regional Health Center St. Thomas More Hospital	Centura Health CHI	8 - East 8 - East	20 25	CAH* CAH	\$120,868	\$46,306	\$24,782		\$204,496 \$445,117
e.	St. Vincent General Hospital District	contara ricatar erii	9 - West	25	CAH	\$38,216	\$33,969	\$59,446	\$9,908	
Size	Sterling Regional MedCenter	Banner Health	8 - East	25	Rural	\$31,565	-\$55,621	\$37,581	\$677,660	\$2,448
0,	UCHealth Grandview Hospital	UCHealth	2 - Colorado Springs		Urban	\$1,027		\$533,587	\$1,053,709	
	UCHealth Pikes Peak Regional Hospital	UCHealth	2 - Colorado Springs	s 15 25	CAH CAH*	\$103,223		\$45,916	\$25,936 \$45,355	
	Weisbrod Memorial County Hospital Wray Community District Hospital		8 - East 8 - East	16	CAH*				\$45,355 \$16,905	
	Yuma District Hospital		8 - East	15	CAH*				\$10,705	
	Subtotal			727		\$525,974	\$83,781	\$1,901,129	\$5,384,858	\$3,863,686
	Arkansas Valley Regional Medical Center		8 - East	55	CAH					\$240,578
_	Castle Rock Adventist Hospital	Centura Health Adventist		55	Urban					\$500,906
beds)	Colorado Plains Medical Center Community Hospital		8 - East 5 - Grand Junction	50 44	Rural Urban	\$10,191	\$30,573	\$774,527	\$203,823	\$354,841
ĕ	Delta County Memorial Hospital		9 - West	49	Rural	\$134,780	\$44,927	\$59,902	\$7,488	
<u> </u>	Mercy Regional Medical Center	Centura Health CHI	9 - West	82	Rural		•••••			\$1,099,971
6	Montrose Memorial Hospital		9 - West	75	Rural					\$2,005,947
Ъ.	National Jewish Health		3 - Denver	46	Urban	\$369		\$15,852		\$4,615
(26-90	OrthoColorado Hospital Pioneers Medical Center	Centura Health CHI	3 - Denver 9 - West	48 40	Urban CAH*				\$68,242	\$10,191
	San Luis Valley Health Regional Medical Center	San Luis Valley	8 - East	40	Rural	\$463,977	\$328,838	\$217,349	\$42,794	
5	St. Anthony Summit Medical Center	Centura Health CHI	9 - West	35	Rural	• • • • • • • • •	+,	<b>1</b> , <b>2</b>	•,	\$1,543,956
Medium	UCHealth Broomfield Hospital	UCHealth	3 - Denver	40	Urban	\$659		\$1,783,695	\$2,786,853	
Ae	UCHealth Longs Peak Hospital	UCHealth	6 - Greeley	51	Urban	\$13,125	-\$6,930	\$219,321	\$523,340	
<	UCHealth Yampa Valley Medical Center Vail Health Hospital	UCHealth	9 - West 9 - West	39 58	Rural Rural	\$49,991	\$110,917	\$352,375	\$939,214	
	Valley View Hospital		9 - West	78	Rural	\$333,509	\$307,276	\$450,053	\$1,673,100 \$133,422	
	Subtotal			1031		\$1,006,602	\$815,602	\$3,873,075	\$6,378,277	
	Avista Adventist Hospital	Centura Health Adventist		114	Urban					\$1,582,727
	Boulder Community Health		1 - Boulder	167	Urban	\$1,437,838	\$301,329	\$1,120,493	\$30,548	
	Children's Hospital Colorado	Children's Hospital CO	3 - Denver	465	Urban				\$10,855,925	
	Denver Health Medical Center Good Samaritan Medical Center	SCL Health	3 - Denver 1 - Boulder	555 234	Urban Urban	\$91,000	\$27,329	\$193,443	\$47,959,809 \$808,950	\$21,404,434 \$37,057
	Littleton Adventist Hospital	Centura Health Adventist		231	Urban	\$71,000	<i>JL1,JL1</i>	çı 75,445	\$000,750	\$1,065,937
	Longmont United Hospital	Centura Health CHI	1 - Boulder	186	Urban					\$2,420,653
~	Lutheran Medical Center	SCL Health	3 - Denver	362	Urban	\$77,331	\$2,435	\$352,113	\$3,181,988	\$27,325
Ş	McKee Medical Center	Banner Health	4 - Ft. Collins	115		\$14,939	\$2,327	\$74,255	\$2,070,213	
beds)	North Colorado Medical Center North Suburban Medical Center	Banner Health HealthONE	6 - Greeley 3 - Denver	378 157	Urban Urban	\$85,669 \$10,070	\$530,678	\$191,327 \$202,964	\$7,862,790 \$2,778,334	
	Parker Adventist Hospital	Centura Health Adventist		157	Urban	\$10,070	3330,078	\$202,904	22,770,334	\$1,022,572
Ĕ	Parkview Medical Center		7 - Pueblo	350	Urban					\$1,511,995
more	Penrose-St. Francis Health Services	Centura Health CHI	2 - Colorado Springs		Urban					\$5,601,880
	Platte Valley Medical Center	SCL Health	3 - Denver	98	Urban	\$17,350	\$3,647	\$200,489	\$2,323,401	
ō	Porter Adventist Hospital Presbyterian/St. Luke's Medical Center	Centura Health Adventist HealthONE	3 - Denver 3 - Denver	368 680	Urban Urban	\$50,340	\$1,159,033	\$176,459	\$1,302,423	\$1,850,283 \$32,534
(91	Rose Medical Center	HealthONE	3 - Denver		Urban	\$50,540	\$1,157,055	\$170,439	\$1,464,777	
e e	Sky Ridge Medical Center	HealthONE	3 - Denver	284		\$14,118	\$269,228	\$433,707	\$990,920	\$7,405
ge	St. Anthony Hospital	Centura Health CHI	3 - Denver	237	Urban					\$3,731,229
Large	St. Anthony North Health Campus	Centura Health CHI	3 - Denver	100	Urban	6101.001	6224 207	6000 C · ·	642.072.427	\$1,916,774
1	St. Joseph Hospital St. Mary-Corwin Medical Center	SCL Health Centura Health CHI	3 - Denver 7 - Pueblo	400 408	Urban Urban	\$104,326	\$331,287	\$383,911	\$13,973,637	\$23,558 \$1,301,168
	St. Mary's Hospital & Medical Center, Inc.	SCL Health	5 - Grand Junction	346	Urban	\$258,720	\$310,980	\$1,001,139	\$5,370,855	
	Swedish Medical Center	HealthONE	3 - Denver	408		\$21,518	\$801,663		\$4,010,963	
	The Medical Center of Aurora	HealthONE	3 - Denver	346	Urban	\$50,763	\$844,033	\$528,276	\$4,047,800	\$2,281
	UCHealth Medical Center of the Rockies	UCHealth	4 - Ft. Collins	174		\$60,911	\$52,371		\$3,329,069	
	UCHealth Memorial Hospital Central	UCHealth UCHealth	2 - Colorado Springs		Urban	\$164,114 \$150,057	\$252,963		\$1,934,975 \$2,979,973	
	UCHealth Poudre Valley Hospital UCHealth University of Colorado Hospital	UCHealth UCHealth	4 - Ft. Collins 3 - Denver	255 699	Urban Urban	\$150,057 \$1,016,655	\$42,735 \$785,420		\$2,979,973 \$1,778,404	
		Children's Hospital CO	2 - Colorado Springs		Urban	\$1,010,033	\$705,420	21,303,019	\$450,641	
	Children's Hospital Colorado Springs	cinturens nospitat co	z - colorado springs							
	Subtotal			9863		\$3,625,719	\$5,717,457 \$6,616,840	\$8,685,815 \$14,460,019	\$119,506,396	\$71,676,943

## Charity Care Charges by Payer Type 2019

Size	Hospital	System	DOI	Beds		Medicare	Medicaid	Commercial	Self Pay	CICP/Other
	Animas Surgical Hospital		9 - West	12	Rural	\$2,930	\$796	\$1,167	\$103,518	
	Aspen Valley Hospital	<b>D</b>	9 - West	25	CAH	\$53,616	\$10,226	\$271,674	\$276,119	\$1,422,05
	Banner Fort Collins Medical Center Colorado Canyons Hospital and Medical Center	Banner Health	4 - Ft. Collins 5 - Grand Junction	23 25	Urban CAH	\$2,207 \$23,919		\$59,640 \$109,346	\$1,621,285 \$51,256	\$3,18 \$157,18
~	East Morgan County Hospital	Banner Health	8 - East	25	CAH	\$32,234		\$44,238	\$945,654	\$8,47
less)	Estes Park Health		4 - Ft. Collins	25	CAH			\$255,986	\$737,239	\$30,71
e	Grand River Hospital District		9 - West	25	CAH	\$15,419	-\$45,677	\$391,090	\$1,227,416	\$668,71
P	Gunnison Valley Health		9 - West	24	CAH			\$974,934		
	Haxtun Hospital District		8 - East 8 - East	25 25	CAH CAH	\$134,822	\$57,830	\$118,601	\$250,373	\$6,61
Ť.	Heart of the Rockies Regional Medical Center Keefe Memorial Health Service District		8 - East	25	CAH*	\$5,279	\$37,630	\$5,279	\$24,633	Ş0,01
Å	Kit Carson County Health Service District		8 - East	19	CAH*	\$3,277		\$5,277	Ş2 1,000	
(25 beds	Lincoln Community Hospital		8 - East	15	CAH*				\$28,172	
2	Melissa Memorial Hospital		8 - East	15	CAH				\$76,695	
=	Memorial Regional Health		9 - West	25	CAH*					
Small	Middle Park Medical Center - Kremmling Mt. San Rafael Hospital		9 - West 8 - East	23 25	CAH CAH*				\$894,971	
5	Pagosa Springs Medical Center		9 - West	11	CAH				<b>JUIH</b>	\$746,43
	Prowers Medical Center		8 - East	25	CAH					\$244,64
ъ	Rangely District Hospital		9 - West	25	CAH*					
ġ.	Rio Grande Hospital		8 - East	17	CAH				\$614,834	\$578,47
Ü	San Luis Valley Health Conejos County Hospital	San Luis Valley	8 - East	17	CAH	\$134,032	\$76,246	\$33,174	\$12,842	\$11,23
Ξ	Sedgwick County Health Center Southeast Colorado Hospital District		8 - East 8 - East	15 23	CAH* CAH*	\$13,077	\$3,268	\$40,865	\$106,248 \$18,503	
SS	Southwest Health System, Inc.		9 - West	25	CAH				\$10,505	
Classification:	Spanish Peaks Regional Health Center		8 - East	20	CAH*	\$211,527	\$81,039	\$43,371		\$357,88
0	St. Thomas More Hospital	Centura Health CHI	8 - East	25	CAH					\$1,566,83
Size	St. Vincent General Hospital District	<b>D</b>	9 - West	25	CAH	\$47,640	\$42,347	\$74,107	\$12,351	
Si	Sterling Regional MedCenter	Banner Health UCHealth	8 - East	25	Rural Urban	\$75,349	-\$132,773	\$89,708	\$1,617,633	\$5,84
	UCHealth Grandview Hospital UCHealth Pikes Peak Regional Hospital	UCHealth UCHealth	2 - Colorado Springs 2 - Colorado Springs	22 15	Urban CAH	\$3,961 \$222,341		\$2,058,643 \$98,903	\$4,065,336 \$55,866	\$683,51 \$1,321,79
	Weisbrod Memorial County Hospital	Scheden	8 - East	25	CAH*	1+0,222		270,703	\$43,882	\$1,521,75
	Wray Community District Hospital		8 - East	16	CAH*				\$26,079	
	Yuma District Hospital		8 - East	15	CAH*					
	Subtotal			727		\$978,353	\$93,303	\$4,670,726	\$12,810,905	\$7,813,60
	Arkansas Valley Regional Medical Center	C	8 - East	55	CAH					\$523,29
	Castle Rock Adventist Hospital Colorado Plains Medical Center	Centura Health Adventist	3 - Denver 8 - East	55 50	Urban Rural					\$2,169,54 \$1,324,09
<sup>S</sup>	Community Hospital		5 - Grand Junction	44	Urban	\$32,550	\$97,650	\$2,473,807	\$651,002	\$1,524,05
ě	Delta County Memorial Hospital		9 - West	49	Rural	\$313,828	\$104,609	\$139,479	\$17,435	\$5,81
<u> </u>	Mercy Regional Medical Center	Centura Health CHI	9 - West	82	Rural					\$3,849,93
6	Montrose Memorial Hospital		9 - West	75	Rural					\$5,709,64
(26-90 beds)	National Jewish Health		3 - Denver	46	Urban	\$555		\$23,872		\$6,95
5	OrthoColorado Hospital	Centura Health CHI	3 - Denver	48	Urban CAH*				¢90.704	\$57,65
	Pioneers Medical Center San Luis Valley Health Regional Medical Center	San Luis Valley	9 - West 8 - East	40 49	Rural	\$1,093,048	\$774,685	\$512,035	\$80,601 \$100,815	\$172,44
Medium	St. Anthony Summit Medical Center	Centura Health CHI	9 - West	35	Rural	\$1,075,040	\$774,005	\$512,055	\$100,015	\$5,527,26
÷Ē	UCHealth Broomfield Hospital	UCHealth	3 - Denver	40	Urban	\$1,270		\$3,437,535	\$5,370,820	\$458,75
ē	UCHealth Longs Peak Hospital	UCHealth	6 - Greeley	51	Urban	\$41,147	-\$21,727	\$687,582	\$1,640,695	\$4,789,55
2	UCHealth Yampa Valley Medical Center	UCHealth	9 - West	39	Rural	\$81,023	\$179,769	\$571,111	\$1,522,229	\$1,406,27
	Vail Health Hospital		9 - West 9 - West	58 78	Rural	6724 084	6676 242	\$990,607	\$2,992,613	\$10,077,41
	Valley View Hospital Subtotal		9 - West	1031	Rural	\$734,084 \$2,297,505	\$676,342 \$1,811,328	\$8,836,028	\$293,673 \$12,669,883	\$36,302,60
	Avista Adventist Hospital	Centura Health Adventist	1 - Boulder	114	Urban	\$2,297,303	\$1,011,320	\$0,030,020	\$12,009,005	\$7,018,14
	Boulder Community Health	centura neaten Auventise	1 - Boulder	167	Urban	\$6,653,315	\$1,394,342	\$5,184,864	\$141,355	\$349,95
	Children's Hospital Colorado	Children's Hospital CO	3 - Denver	465	Urban		1 / /		\$29,399,250	
	Denver Health Medical Center		3 - Denver	555	Urban				\$133,583,429	\$59,618,20
	Good Samaritan Medical Center	SCL Health	1 - Boulder	234	Urban	\$494,834	\$148,609	\$1,051,896	\$4,398,879	\$201,50
	Littleton Adventist Hospital	Centura Health Adventist		231	Urban					\$5,805,35
	Longmont United Hospital Lutheran Medical Center	Centura Health CHI SCL Health	1 - Boulder 3 - Denver	186 362	Urban Urban	\$401,419	\$12,639	\$1,827,781	\$16,517,375	\$10,054,57 \$141,84
ŝ	McKee Medical Center	Banner Health	4 - Ft. Collins	115	Urban	\$49,296	\$7,677	\$1,827,781 \$245,025	\$6,831,229	\$141,84 \$24,66
b a	North Colorado Medical Center	Banner Health	6 - Greeley	378	Urban	\$286,713		\$640,326	\$26,314,911	\$3,43
beds)	North Suburban Medical Center	HealthONE	3 - Denver	157	Urban	\$103,000	\$5,428,000	\$2,076,000	\$28,418,000	\$20,00
e U	Parker Adventist Hospital	Centura Health Adventist		170	Urban					\$5,047,52
lore	Parkview Medical Center	Conturn Health CIII	7 - Pueblo	350	Urban					\$8,895,52
E	Penrose-St. Francis Health Services Platte Valley Medical Center	Centura Health CHI SCL Health	2 - Colorado Springs 3 - Denver	522 98	Urban Urban	\$50,465	\$10,607	\$583,157	\$6,758,025	\$29,195,03 \$563,24
Ъ	Porter Adventist Hospital	Centura Health Adventist		368		\$50,405	\$10,007	\$505,157	\$0,750,025	\$8,200,57
	Presbyterian/St. Luke's Medical Center	HealthONE	3 - Denver	680	Urban	\$376,000	\$8,657,000	\$1,318,000	\$9,728,000	\$243,00
(91	Rose Medical Center	HealthONE	3 - Denver	402	Urban				\$12,515,000	
<u></u>	Sky Ridge Medical Center	HealthONE	3 - Denver	284	Urban	\$143,000	\$2,727,000	\$4,393,000	\$10,037,000	\$75,00
ğ	St. Anthony Hospital	Centura Health CHI	3 - Denver	237	Urban		_			\$19,156,71
Large	St. Anthony North Health Campus St. Joseph Hospital	Centura Health CHI SCL Health	3 - Denver 3 - Denver	100 400	Urban Urban	\$538,759	\$1,710,822	\$1,982,580	\$72,162,205	\$9,622,69 \$121,65
-	St. Mary-Corwin Medical Center	Centura Health CHI	7 - Pueblo	400	Urban	£1,050,739	ş1,710,0ZZ	1,702,J0U و	\$72,102,205	\$6,431,63
	St. Mary's Hospital & Medical Center, Inc.	SCL Health	5 - Grand Junction		Urban	\$868,565	\$1,044,011	\$3,360,993	\$18,030,865	\$2,213,71
	Swedish Medical Center	HealthONE	3 - Denver	408	Urban	\$203,000	\$7,563,000	\$5,876,000	\$37,840,000	\$89,00
	The Medical Center of Aurora	HealthONE	3 - Denver	346	Urban	\$445,000	\$7,399,000	\$4,631,000	\$35,484,000	\$20,00
	UCHealth Medical Center of the Rockies	UCHealth	4 - Ft. Collins	174	Urban	\$219,493	\$188,719	\$1,801,562	\$11,996,263	\$11,329,33
	UCHealth Memorial Hospital Central	UCHealth UCHealth	2 - Colorado Springs 4 - Ft. Collins	553 255	Urban Urban	\$791,903	\$1,220,630 \$146,203	\$4,365,836	\$9,336,894	\$42,547,57
	UCHealth Poudre Valley Hospital UCHealth University of Colorado Hospital	UCHealth UCHealth	4 - Ft. Collins 3 - Denver	255 699	Urban Urban	\$513,368 \$5,032,432	\$146,203 \$3,887,822	\$1,689,542 \$6,463,789	\$10,194,910 \$8,803,083	\$9,181,75 \$62,088,70
	Children's Hospital Colorado Springs	Children's Hospital CO	2 - Colorado Springs		Urban	\$3,032,43Z	\$3,007,022	\$0,405,707	\$1,343,375	<i>402,000,70</i>
	Subtotal			9863		\$17,170,562	\$41,546,081	\$47,491,351	\$489,834,048	\$298,260,39

#### Contractual Allowances by Payer Type 2019

Size	Hospital	System	DOI	Beds		Medicare	Medicaid	Commercial	Self Pay	CICP/Other
	Animas Surgical Hospital		9 - West	12	Rural	\$46,457,212	\$8,730,173	\$19,813,171	\$5,272,841	\$4,072,980
	Aspen Valley Hospital		9 - West	25	CAH	\$19,518,995	\$4,808,820	\$14,227,268	\$1,245,718	\$2,137,643
	Banner Fort Collins Medical Center	Banner Health	4 - Ft. Collins	23	Urban	\$27,173,584	\$13,470,609	\$13,694,895		\$3,174,686
	Colorado Canyons Hospital and Medical Center	Danaan Unaléh	5 - Grand Junction	25	CAH CAH	\$24,166,786	\$4,906,004	\$14,522,562	\$318,335	\$3,275,923
less)	East Morgan County Hospital Estes Park Health	Banner Health	8 - East 4 - Ft. Collins	25 25	CAH	\$11,381,961 \$25,390,255	\$4,396,838 \$7,638,146	\$3,753,597 \$3,458,934	\$6,154 \$328,815	\$2,022,637 \$3,888,122
S	Grand River Hospital District		9 - West	25	CAH	\$21,647,690	\$10,706,691	\$11,032,221	\$1,420,832	\$9,134,245
	Gunnison Valley Health		9 - West	24	CAH	\$17,933,988	\$10,070,789	\$12,331,528	\$500,801	<b>*</b> ,,, <b>*</b> ,, <b>*</b> ,, <b>*</b> ,, <b>*</b> ,, <b>*</b> ,, <b>*</b> ,, <b>*</b>
P	Haxtun Hospital District		8 - East	25	CAH					
÷5	Heart of the Rockies Regional Medical Center		8 - East	25	CAH	\$53,870,555	\$10,210,349	\$10,066,200	\$1,409,672	\$3,184,527
beds	Keefe Memorial Health Service District		8 - East	25	CAH*					
	Kit Carson County Health Service District		8 - East 8 - East	19 15	CAH* CAH*	\$5,218,107	\$1,244,693	\$3,444,133		
(25	Lincoln Community Hospital Melissa Memorial Hospital		8 - East	15	CAH	\$4,327,419	\$1,356,333	\$1,333,259	\$134,655	\$941,958
<u> </u>	Memorial Regional Health		9 - West	25	CAH*	Ş4,527,417	\$1,550,555	\$1,555,257	\$154,055	Ş741,750
Small	Middle Park Medical Center - Kremmling		9 - West	23	CAH					
Ĕ	Mt. San Rafael Hospital		8 - East	25	CAH*	\$19,811,015	\$15,622,550	\$9,516,955		
Š	Pagosa Springs Medical Center		9 - West	11	CAH	\$12,556,447	\$4,322,441	\$10,098,555	\$72,029	\$1,118,197
Ë	Prowers Medical Center		8 - East	25	CAH	\$7,035,732	\$8,534,364	-\$31,909	\$76,108	\$179,180
. <u>ē</u>	Rangely District Hospital		9 - West	25	CAH* CAH	C40 077 249	C2 204 E84	C2 E04 204	\$134,470	\$564,740
at	Rio Grande Hospital San Luis Valley Health Conejos County Hospital	San Luis Vallov	8 - East 8 - East	17 17	CAH	\$10,077,218 \$3,364,646	\$2,304,584 \$1,701,754	\$2,594,201 \$467,446	\$134,470	\$285,965
<u>ü</u>	Sedgwick County Health Center	Sall Luis Valley	8 - East	15	CAH*	\$3,526,780	-\$480,067	\$1,410,368	\$113,295	\$222,894
1	Southeast Colorado Hospital District		8 - East	23	CAH*	\$4,660,408	\$636,992	\$617,111	\$275,170	\$548,667
Classification:	Southwest Health System, Inc.		9 - West	25	CAH	,,,,,,,,,,,,,,,,,,,,,,,,,,,,,,,,,,,,,,,			,	10.1700
10	Spanish Peaks Regional Health Center		8 - East	20	CAH*	\$4,933,442	\$3,886,444	\$428,960	\$602,305	\$1,122,831
0	St. Thomas More Hospital	Centura Health CHI	8 - East	25	CAH	\$72,881,420	\$45,204,923	\$32,117,766	\$2,616,087	\$4,274,279
Size	St. Vincent General Hospital District	Demons Health	9 - West	25	CAH	\$909,416	\$2,940,372	\$694,001	\$42,723	CE 477 011
Si	Sterling Regional MedCenter UCHealth Grandview Hospital	Banner Health	8 - East	25	Rural Urban	\$36,429,399	\$11,529,598	\$4,887,140	-\$3,382	\$5,177,317
	UCHealth Grandview Hospital UCHealth Pikes Peak Regional Hospital	UCHealth UCHealth	2 - Colorado Springs 2 - Colorado Springs	22 15	CAH	\$37,728,300 \$13,681,561	\$34,612,856 \$8,633,256	\$22,898,057 \$3,794,731	\$3,286,411 \$315,969	\$9,303,609 \$1,922,832
	Weisbrod Memorial County Hospital		8 - East	25	CAH*	-\$292,884	\$373,526	\$389,077	2515,209	\$35,417
	Wray Community District Hospital		8 - East	16	CAH*	\$6,471,060	\$3,050,273	\$3,742,888		\$118,305
	Yuma District Hospital		8 - East	15	CAH*					
	Subtotal			727		\$490,860,514	\$220,413,311	\$201,303,116	\$18,513,564	\$56,706,958
	Arkansas Valley Regional Medical Center		8 - East	55	CAH	\$18,931,083	\$12,475,363	\$6,033,055	\$2,177,572	\$3,913,058
_	Castle Rock Adventist Hospital	Centura Health Adventist		55	Urban	\$143,457,360	\$64,423,226	\$133,542,303	\$15,437,866	\$13,341,155
beds)	Colorado Plains Medical Center		8 - East	50	Rural Urban	\$39,899,758 \$181,695,896	\$23,705,891	\$11,375,357	\$2,926,343	\$7,134,756
e e	Community Hospital Delta County Memorial Hospital		5 - Grand Junction 9 - West	44 49	Rural	\$57,064,235	\$60,746,033 \$22,789,270	\$44,230,250 \$4,775,546	\$6,008,394	\$49,364,023 \$35,256,237
ڡ	Mercy Regional Medical Center	Centura Health CHI	9 - West	82	Rural	\$262,949,718	\$106,280,212	\$91,946,768	\$7,200,994	\$12,984,568
0	Montrose Memorial Hospital	Concara neutra en	9 - West	75	Rural	\$124,050,804	\$42,096,826	\$15,033,278	\$5,553,080	\$12,458,608
6	National Jewish Health		3 - Denver	46	Urban	\$87,392,250	\$23,488,817	\$32,635,957	\$533,780	\$5,286,326
(26-90	OrthoColorado Hospital	Centura Health CHI	3 - Denver	48	Urban	\$163,302,044	-\$134,201	\$108,942,186	\$1,692,893	\$4,132,969
	Pioneers Medical Center		9 - West	40	CAH*	\$4,470,436	\$2,385,785	\$3,308,565	\$21,008	
Medium	San Luis Valley Health Regional Medical Center		8 - East	49	Rural	\$54,547,246	\$33,682,562	\$13,138,013	\$4,460,131	\$3,899,173
. <u>.</u>	St. Anthony Summit Medical Center	Centura Health CHI	9 - West	35	Rural	\$49,177,495	\$37,029,365	\$52,747,759	\$10,906,891	\$5,243,896
D.	UCHealth Broomfield Hospital	UCHealth UCHealth	3 - Denver	40 51	Urban Urban	\$12,909,760 \$127,993,827	\$19,226,568	\$17,080,433 \$75,820,873	\$3,497,239	\$2,594,323 \$8,927,783
ž	UCHealth Longs Peak Hospital UCHealth Yampa Valley Medical Center		6 - Greeley 9 - West	39	Rural	\$35,963,286	\$62,986,133 \$8,829,277	\$5,760,718	\$6,438,224 \$807,184	\$3,884,239
	Vail Health Hospital	ocheatth	9 - West	58	Rural	\$73,439,329	\$16,800,969	\$26,174,674	\$1,009,125	\$6,404,825
	Valley View Hospital		9 - West	78	Rural	\$144,970,626	\$45,423,374	\$44,125,353	\$5,114,746	\$7,694,154
	Subtotal			1031		\$1,583,384,510	\$582,430,183	\$689,352,611	\$73,785,470	\$182,520,091
	Avista Adventist Hospital	Centura Health Adventist	1 - Boulder	114	Urban	\$178,418,450	\$82,579,662	\$168,182,404	\$17,459,178	\$5,951,368
	Boulder Community Health		1 - Boulder	167	Urban	\$614,248,994	\$118,359,162	\$497,647,068	\$29,626,040	\$55,344,254
	Children's Hospital Colorado	Children's Hospital CO	3 - Denver	465	Urban	\$7,437,077		\$608,179,932	\$12,815,982	\$99,355,906
	Denver Health Medical Center	CL Health	3 - Denver	555	Urban	\$407,701,279	\$901,335,525	\$170,456,427	\$89,105,042	\$18,767,513
	Good Samaritan Medical Center	SCL Health Centura Health Adventist	1 - Boulder 3 - Denver	234 231	Urban	\$615,794,462 \$610,096,825	\$116,565,594	\$397,006,924 \$364,900,703	\$13,170,090	\$32,831,771
	Littleton Adventist Hospital Longmont United Hospital	Centura Health Adventist	3 - Denver 1 - Boulder	186	Urban Urban	\$610,096,825 \$243,698,694	\$141,935,118 \$116,225,403	\$364,900,703 \$97,663,839	\$25,395,231 \$12,963,734	\$17,080,844 \$6,213,046
	Lutheran Medical Center	SCL Health	3 - Denver	362	Urban	\$781,932,020	\$288,440,023	\$310,414,128	\$26,950,833	\$31,471,599
(s	McKee Medical Center	Banner Health	4 - Ft. Collins	115	Urban	\$149,752,329	\$51,970,572	\$40,427,080	\$10,082	\$8,680,790
beds)	North Colorado Medical Center	Banner Health	6 - Greeley	378	Urban	\$409,886,625	\$193,667,820	\$99,672,152	\$1,048,759	\$37,861,696
Ă	North Suburban Medical Center	HealthONE	3 - Denver	157	Urban	\$507,774,000	\$626,355,000	\$274,271,000	\$94,960,000	\$57,750,000
e	Parker Adventist Hospital	Centura Health Adventist		170	Urban	\$415,528,252	\$148,556,605	\$343,628,993	\$24,666,789	\$32,512,049
ore	Parkview Medical Center	Cantum Haalit Citt	7 - Pueblo	350	Urban	\$1,041,293,940	\$537,643,217	\$281,077,515	\$17,909,127	\$30,465,227
Ĕ	Penrose-St. Francis Health Services Platte Valley Medical Center	Centura Health CHI SCL Health	2 - Colorado Springs 3 - Denver	522 98	Urban Urban	\$1,428,341,020 \$94,530,586	\$487,700,788 \$59,456,512	\$530,264,202 \$44,866,095	\$30,258,908 \$8,476,459	\$201,372,430 \$14,128,583
F	Platte Valley Medical Center Porter Adventist Hospital	Centura Health Adventist		368		\$94,530,586 \$562,151,011	\$185,313,967	\$295,705,370	\$8,476,459 \$22,695,463	\$14,128,583 \$20,647,667
ō	Presbyterian/St. Luke's Medical Center	HealthONE	3 - Denver	680	Urban	\$766,000,000	\$920,364,000	\$948,582,000	\$146,033,000	\$97,879,000
(91	Rose Medical Center	HealthONE	3 - Denver	402	Urban	\$827,160,000	\$343,875,000	\$625,126,000	\$128,637,000	\$92,928,000
-	Sky Ridge Medical Center	HealthONE	3 - Denver	284	Urban	\$1,479,746,000	\$275,085,000	\$1,178,321,000	\$82,485,000	\$174,528,000
e e e e e e e e e e e e e e e e e e e	St. Anthony Hospital	Centura Health CHI	3 - Denver	237	Urban	\$791,401,728	\$332,374,433	\$352,014,853	\$31,377,629	\$23,964,085
00	St. Anthony North Health Campus	Centura Health CHI	3 - Denver	100	Urban	\$309,265,320	\$203,076,583	\$170,621,570	\$22,848,026	\$11,863,815
arg			3 - Denver	400 408	Urban	\$965,145,334	\$368,506,777	\$683,838,878	\$39,547,388	\$14,444,971
Large	St. Joseph Hospital	SCL Health			Urban	\$281,785,047	\$161,018,451	\$80,327,887	\$4,632,433	\$15,574,640
Larg	St. Joseph Hospital St. Mary-Corwin Medical Center	Centura Health CHI	7 - Pueblo			CA76 44E 46 4	\$224 047 224	\$40 0/2 E/4	CO 405 000	
Larg	St. Joseph Hospital St. Mary-Corwin Medical Center St. Mary's Hospital & Medical Center, Inc.	Centura Health CHI SCL Health	5 - Grand Junction	346	Urban	\$476,445,464	\$234,917,331	\$68,963,561	\$8,495,829	
Larg	St. Joseph Hospital St. Mary-Corwin Medical Center St. Mary's Hospital & Medical Center, Inc. Swedish Medical Center	Centura Health CHI SCL Health HealthONE	5 - Grand Junction 3 - Denver	346 408	Urban Urban	\$1,841,743,000	\$832,369,000	\$1,031,156,000	\$116,449,000	\$194,217,000
Larg	St. Joseph Hospital St. Mary-Conwin Medical Center St. Mary's Hospital & Medical Center, Inc. Swedish Medical Center The Medical Center of Aurora	Centura Health CHI SCL Health HealthONE HealthONE	5 - Grand Junction 3 - Denver 3 - Denver	346 408 346	Urban Urban Urban	\$1,841,743,000 \$1,214,156,000	\$832,369,000 \$689,594,000	\$1,031,156,000 \$549,226,000	\$116,449,000 \$160,501,000	\$194,217,000 \$103,086,000
Larg	St. Joseph Hospital St. Mary-Corwin Medical Center St. Mary's Hospital & Medical Center, Inc. Swedish Medical Center The Medical Center of Aurora UCHealth Medical Center of the Rockies	Centura Health CHI SCL Health HealthONE HealthONE UCHealth	5 - Grand Junction 3 - Denver 3 - Denver 4 - Ft. Collins	346 408 346 174	Urban Urban Urban Urban	\$1,841,743,000 \$1,214,156,000 \$705,627,476	\$832,369,000 \$689,594,000 \$145,111,094	\$1,031,156,000 \$549,226,000 \$119,969,598	\$116,449,000 \$160,501,000 \$7,211,812	\$194,217,000 \$103,086,000 \$43,439,826
Larg	St. Joseph Hospital St. Mary-Corwin Medical Center St. Mary's Hospital & Medical Center, Inc. Swedish Medical Center The Medical Center of Aurora UCHealth Medical Center of the Rockies UCHealth Memorial Hospital Central	Centura Health CHI SCL Health HealthONE HealthONE	5 - Grand Junction 3 - Denver 3 - Denver	346 408 346	Urban Urban Urban Urban Urban	\$1,841,743,000 \$1,214,156,000 \$705,627,476 \$1,237,031,839	\$832,369,000 \$689,594,000 \$145,111,094 \$929,380,966	\$1,031,156,000 \$549,226,000 \$119,969,598 \$524,367,925	\$116,449,000 \$160,501,000 \$7,211,812 \$50,615,038	\$194,217,000 \$103,086,000 \$43,439,826 \$318,211,675
Larg	St. Joseph Hospital St. Mary-Corwin Medical Center St. Mary's Hospital & Medical Center, Inc. Swedish Medical Center The Medical Center of Aurora UCHealth Medical Center of the Rockies	Centura Health CHI SCL Health HealthONE HealthONE UCHealth UCHealth	<ul> <li>5 - Grand Junction</li> <li>3 - Denver</li> <li>3 - Denver</li> <li>4 - Ft. Collins</li> <li>2 - Colorado Springs</li> <li>4 - Ft. Collins</li> <li>3 - Denver</li> </ul>	346 408 346 174 553	Urban Urban Urban Urban	\$1,841,743,000 \$1,214,156,000 \$705,627,476	\$832,369,000 \$689,594,000 \$145,111,094	\$1,031,156,000 \$549,226,000 \$119,969,598	\$116,449,000 \$160,501,000 \$7,211,812	\$194,217,000 \$103,086,000 \$43,439,826 \$318,211,675 \$35,228,538
Larg	St. Joseph Hospital St. Mary-Corwin Medical Center St. Mary's Hospital & Medical Center, Inc. Swedish Medical Center The Medical Center of Aurora UCHealth Medical Center of the Rockies UCHealth Memorial Hospital Central UCHealth Memorial Hospital UCHealth University of Colorado Hospital UCHealth University of Colorado Springs	Centura Health CHI SCL Health HealthONE HealthONE UCHealth UCHealth UCHealth	<ul> <li>5 - Grand Junction</li> <li>3 - Denver</li> <li>3 - Denver</li> <li>4 - Ft. Collins</li> <li>2 - Colorado Springs</li> <li>4 - Ft. Collins</li> </ul>	346 408 346 174 553 255 699 99	Urban Urban Urban Urban Urban Urban	\$1,841,743,000 \$1,214,156,000 \$705,627,476 \$1,237,031,839 \$688,202,062 \$2,694,247,993 \$85,059	\$832,369,000 \$689,594,000 \$145,111,094 \$929,380,966 \$222,786,125 \$1,551,471,290 \$117,865,580	\$1,031,156,000 \$549,226,000 \$119,969,598 \$524,367,925 \$163,131,726 \$1,894,630,424 \$33,309,651	\$116,449,000 \$160,501,000 \$7,211,812 \$50,615,038 \$8,054,833 \$130,629,771 \$1,475,780	\$85,478,564 \$194,217,000 \$103,086,000 \$43,439,826 \$318,211,675 \$35,228,538 \$390,784,674 \$39,712,633
Larg	St. Joseph Hospital St. Mary-Corwin Medical Center St. Mary's Hospital & Medical Center, Inc. Swedish Medical Center The Medical Center of Aurora UCHealth Medical Center of the Rockies UCHealth Medical Center of the Rockies UCHealth Memorial Hospital Central UCHealth Duriversity of Colorado Hospital	Centura Health CHI SCL Health HealthONE HealthONE UCHealth UCHealth UCHealth UCHealth	<ul> <li>5 - Grand Junction</li> <li>3 - Denver</li> <li>3 - Denver</li> <li>4 - Ft. Collins</li> <li>2 - Colorado Springs</li> <li>4 - Ft. Collins</li> <li>3 - Denver</li> </ul>	346 408 346 174 553 255 699	Urban Urban Urban Urban Urban Urban	\$1,841,743,000 \$1,214,156,000 \$705,627,476 \$1,237,031,839 \$688,202,062 \$2,694,247,993	\$832,369,000 \$689,594,000 \$145,111,094 \$929,380,966 \$222,786,125 \$1,551,471,290 \$117,865,580 \$12,484,441,677	\$1,031,156,000 \$549,226,000 \$119,969,598 \$524,367,925 \$163,131,726 \$1,894,630,424	\$116,449,000 \$160,501,000 \$7,211,812 \$50,615,038 \$8,054,833 \$130,629,771	\$194,217,000 \$103,086,000 \$43,439,826 \$318,211,675 \$35,228,538 \$390,784,674

#### Net Patient Revenue by Payer Type 2019

Size	Hospital	System	DOI	Beds		Medicare	Medicaid	Commercial	Self Pay	CICP/Other
	Animas Surgical Hospital		9 - West	12		\$8,545,509	\$2,041,466	\$18,294,300	\$2,906,031	\$2,426,580
	Aspen Valley Hospital		9 - West	25	CAH	\$25,428,139	\$5,127,242	\$55,459,389	\$2,281,395	\$3,372,711
	Banner Fort Collins Medical Center	Banner Health	4 - Ft. Collins	23		\$9,824,206	\$10,246,464	\$25,485,248	\$88,409	\$1,268,825
_	Colorado Canyons Hospital and Medical Center East Morgan County Hospital	Banner Health	5 - Grand Junction 8 - East	25 25	CAH CAH	\$21,198,907 \$13,939,796	\$2,525,243 \$7,569,083	\$26,246,854 \$11,575,702	\$1,204,657 \$989,149	\$6,039,043 \$537,072
or less)	Estes Park Health	builter ricuter	4 - Ft. Collins	25	CAH	\$23,493,004	\$5,950,664	\$16,934,325	\$1,874,213	\$84,865
ě	Grand River Hospital District		9 - West	25	CAH	\$17,245,011	\$13,431,593	\$30,086,413	-\$192,431	-\$7,771,995
5	Gunnison Valley Health		9 - West	24	CAH	\$15,154,952	\$3,318,165	\$30,932,777	\$3,951,613	
ŝ	Haxtun Hospital District Heart of the Rockies Regional Medical Center		8 - East 8 - East	25 25	CAH CAH	\$34,860,802	\$12,783,011	\$30,561,900	\$2,255,837	\$1,037,545
(25 beds	Keefe Memorial Health Service District		8 - East	25	CAH*	\$3,525,964	\$1,393,674	\$1,875,870	-\$27,840	\$201,841
på	Kit Carson County Health Service District		8 - East	19	CAH*	\$5,525,701	\$1,575,671	\$1,075,070	<i>\$27,610</i>	\$201,011
LO LO	Lincoln Community Hospital		8 - East	15	CAH*	\$6,925,943	\$3,899,950	\$767,894	\$252,738	\$4,657,776
2	Melissa Memorial Hospital		8 - East	15	CAH	\$8,563,824	\$1,263,097	\$4,073,882	-\$703,338	\$3,200,966
	Memorial Regional Health Middle Park Medical Center - Kremmling		9 - West	25	CAH* CAH					
na	Mt. San Rafael Hospital		9 - West 8 - East	23 25	CAH*	\$10,387,710	\$4,104,625	\$17,700,091	\$563,038	
ی د	Pagosa Springs Medical Center		9 - West	11	CAH	\$10,329,847	\$6,353,788	\$12,499,623	\$2,737,901	-\$2,536,967
2	Prowers Medical Center		8 - East	25	CAH	\$12,687,095	\$6,662,517	\$10,561,246	\$1,951,119	\$719,896
ō	Rangely District Hospital		9 - West	25	CAH*			40.010.000	400.000	4500.010
ati	Rio Grande Hospital	Con Luis Vollov	8 - East 8 - East	17 17	CAH CAH	\$8,759,354	\$5,417,153	\$9,267,837	-\$38,979	\$599,943 \$429,325
<u>ü</u>	San Luis Valley Health Conejos County Hospital Sedgwick County Health Center	Sall Luis Valley	8 - East	15	CAH*	\$5,053,371 \$4,667,789	\$2,923,270 \$4,681,989	\$1,494,309 \$2,087,494	\$456,786 \$1,620,293	-\$73,519
if	Southeast Colorado Hospital District		8 - East	23	CAH*	\$6,583,278	\$6,074,887	\$3,275,220	\$1,542,882	-\$544,341
as:	Southwest Health System, Inc.		9 - West	25	CAH					
Size Classification: Small	Spanish Peaks Regional Health Center	<b>C</b>	8 - East	20	CAH*	\$6,859,429	\$1,919,283	\$2,337,850	-\$144,693	-\$264,801
۵ ۵	St. Thomas More Hospital St. Vincent General Hospital District	Centura Health CHI	8 - East 9 - West	25 25	CAH CAH	\$22,251,267 \$2,006,594	\$13,973,718 -\$196,779	\$33,482,091 \$5,189,141	\$2,262,318 \$677,883	\$515,941
iz	Sterling Regional MedCenter	Banner Health	8 - East	25	Rural	\$19,628,966	\$13,184,935	\$22,067,896	\$730,952	\$2,898,542
S	UCHealth Grandview Hospital	UCHealth	2 - Colorado Springs			\$10,542,452	\$3,964,958	\$18,454,572	-\$1,676,163	\$4,431,320
	UCHealth Pikes Peak Regional Hospital	UCHealth	2 - Colorado Springs	15	CAH	\$8,826,552	\$1,741,577	\$7,248,344	\$954,334	\$408,475
	Weisbrod Memorial County Hospital		8 - East	25	CAH*	\$3,052,202	\$1,534,768	\$1,244,430	\$509,687	-\$2,085
	Wray Community District Hospital Yuma District Hospital		8 - East 8 - East	16 15	CAH* CAH*	\$6,333,110	\$3,046,558	\$5,697,746	-\$420,509	\$6,720,023
	Subtotal		0 - Last	727	CAIT	\$326,675,072	\$144,936,898	\$404,902,443	\$26,607,281	\$28,356,980
	Arkansas Valley Regional Medical Center		8 - East	55	CAH	\$15,075,517	\$13,274,061	\$5,423,288	\$1,190,105	\$643,485
	Castle Rock Adventist Hospital	Centura Health Adventist		55	Urban	\$24,107,334	\$8,308,352	\$84,912,774	\$3,614,992	\$746,112
(s	Colorado Plains Medical Center		8 - East	50	Rural	\$8,421,830	\$7,884,847	\$23,568,507	\$2,361,820	-\$94,667
eq	Community Hospital Delta County Memorial Hospital		5 - Grand Junction 9 - West	44 49	Urban Rural	\$45,010,898 \$54,234,604	\$14,236,019 \$13,109,975	\$81,778,056 \$43,884,301	\$902,244 \$5,102,976	\$37,903,568 -\$32,368,044
ڡ	Mercy Regional Medical Center	Centura Health CHI	9 - West	82	Rural	\$72,706,738	\$22,828,403	\$138,371,119	\$6,765,165	\$316,161
00	Montrose Memorial Hospital		9 - West	75	Rural	\$40,014,989	\$14,140,851	\$58,510,072	-\$301,196	\$6,006,793
	National Jewish Health		3 - Denver	46	Urban	\$32,747,070	\$16,335,679	\$50,460,742	\$172,565	\$2,948,230
(26-90 beds)	OrthoColorado Hospital	Centura Health CHI	3 - Denver 9 - West	48 40	Urban CAH*	\$31,967,918	\$52,114	\$60,919,709	\$461,163	\$443,676
c	Pioneers Medical Center San Luis Valley Health Regional Medical Center	San Luis Valley	8 - East	40	Rural	\$9,571,804 \$25,173,480	\$937,235 \$24,470,178	\$8,883,727 \$27,804,470	\$135,474 \$3,178,950	-\$197,035 \$7,731,477
Medium	St. Anthony Summit Medical Center	Centura Health CHI	9 - West	35	Rural	\$7,964,986	\$5,964,098	\$106,036,406	\$5,501,810	-\$3,652,449
ġ.	UCHealth Broomfield Hospital	UCHealth	3 - Denver	40	Urban	\$4,632,310	\$5,030,343	\$15,144,790	-\$3,301,833	\$1,383,498
Ae	UCHealth Longs Peak Hospital	UCHealth	6 - Greeley	51	Urban	\$20,194,237	\$14,238,247	\$55,315,368	\$2,099,425	-\$448,406
	UCHealth Yampa Valley Medical Center Vail Health Hospital	UCHealth	9 - West 9 - West	39 58	Rural Rural	\$22,405,534 \$38,567,979	\$11,515,039 \$5,875,969	\$67,050,522 \$143,613,906	\$891,163 -\$833,583	\$1,519,748 \$912,787
	Valley View Hospital		9 - West	78	Rural	\$48,514,045	\$31,426,858	\$151,256,178	\$3,306,932	\$11,809,495
	Subtotal			1031		\$501,487,012	\$209,929,410	\$1,122,417,672	\$31,721,358	\$35,562,275
	Avista Adventist Hospital	Centura Health Adventist		114	Urban	\$35,083,864	\$11,341,167	\$108,025,129	\$8,896,289	-\$4,421,990
	Boulder Community Health	Children's Userital CO	1 - Boulder	167	Urban	\$111,247,046	\$31,537,968	\$182,833,157	\$750,016	\$20,177,406
	Children's Hospital Colorado Denver Health Medical Center	Children's Hospital CO	3 - Denver 3 - Denver	465 555	Urban Urban	\$1,312,864 \$136,066,994	\$368,422,254 \$328,282,961	\$749,517,617 \$255,004,026	-\$36,133,547 \$21,426,425	\$45,825,956 \$48,468,136
	Good Samaritan Medical Center	SCL Health	1 - Boulder	234	Urban	\$100,614,466	\$12,939,125	\$164,627,668	\$1,396,866	\$8,576,934
	Littleton Adventist Hospital	Centura Health Adventist	3 - Denver	231	Urban	\$90,830,764	\$12,435,909	\$204,419,478	\$4,714,524	-\$2,205,372
	Longmont United Hospital	Centura Health CHI	1 - Boulder	186		\$41,459,966	\$20,954,321	\$80,277,086	\$8,036,569	-\$6,428,536
<b></b>	Lutheran Medical Center McKee Medical Center	SCL Health Banner Health	3 - Denver 4 - Ft. Collins	362 115		\$118,963,855 \$38,146,534	\$37,131,729 \$21,615,281	\$173,931,014 \$74,267,004	\$4,124,310 \$2,217,076	\$10,109,734 \$2,465,858
beds)	North Colorado Medical Center	Banner Health	6 - Greeley	378	Urban	\$103,119,485	\$71,391,246	\$173,170,960	\$12,864,145	\$9,815,092
þ	North Suburban Medical Center	HealthONE	3 - Denver	157	Urban	\$44,216,000	\$46,821,000	\$97,584,000	-\$1,188,000	\$7,198,000
	Parker Adventist Hospital	Centura Health Adventist	3 - Denver	170	Urban	\$68,369,765	\$17,129,827	\$219,312,919	\$5,750,344	\$1,664,932
more	Parkview Medical Center	Conturn Health CIII	7 - Pueblo	350	Urban	\$153,490,649	\$43,466,028	\$140,858,174	\$4,745,222	-\$1,514,084
Ē	Penrose-St. Francis Health Services Platte Valley Medical Center	Centura Health CHI SCL Health	2 - Colorado Springs 3 - Denver	522 98	Urban Urban	\$252,912,119 \$24,233,118	\$74,697,327 \$29,712,216	\$354,771,358 \$71,892,450	\$18,126,604 \$1,586,283	\$15,283,745 \$6,547,791
Ъ	Porter Adventist Hospital	Centura Health Adventist		368		\$102,208,611	\$21,273,327	\$167,579,269	\$11,771,922	-\$2,706,600
	Presbyterian/St. Luke's Medical Center	HealthONE	3 - Denver	680	Urban	\$86,662,000	\$103,721,000	\$419,345,000	-\$637,000	\$28,736,000
(91	Rose Medical Center	HealthONE	3 - Denver			\$83,476,000	\$44,806,000	\$225,590,000	-\$13,178,000	\$15,615,000
۵ U	Sky Ridge Medical Center	HealthONE	3 - Denver	284		\$131,776,000	\$38,821,000	\$346,950,000	-\$5,897,000 \$17,004,409	\$27,188,000 -\$10,788,831
5	St. Anthony Hospital St. Anthony North Health Campus	Centura Health CHI Centura Health CHI	3 - Denver 3 - Denver	237 100	Urban Urban	\$127,489,757 \$59,389,913	\$41,806,261 \$23,170,942	\$249,839,589 \$114,681,360	\$17,004,409 \$10,363,780	-\$10,788,831 -\$5,923,901
Large (	St. Joseph Hospital	SCL Health	3 - Denver	400	Urban	\$190,448,605	\$44,112,556	\$323,359,480	\$5,165,498	\$3,369,453
	St. Mary-Corwin Medical Center	Centura Health CHI	7 - Pueblo	408	Urban	\$47,735,152	\$23,740,242	\$49,759,597	\$6,480,047	-\$2,603,193
	St. Mary's Hospital & Medical Center, Inc.	SCL Health	5 - Grand Junction	346	Urban	\$137,761,059	\$44,624,625	\$183,217,747	\$4,398,497	\$35,277,768
	Swedish Medical Center	HealthONE	3 - Denver	408		\$183,743,000	\$99,206,000	\$364,569,000	-\$17,142,000	\$35,288,000
	The Medical Center of Aurora UCHealth Medical Center of the Rockies	HealthONE UCHealth	3 - Denver 4 - Ft. Collins	346 174	Urban Urban	\$130,916,000 \$144,090,007	\$87,352,000 \$51,430,917	\$196,724,000 \$355,361,697	-\$15,452,000 \$5,674,166	\$17,344,000 \$11,045,445
	UCHealth Memorial Hospital Central	UCHealth	2 - Colorado Springs		Urban	\$238,846,647	\$151,382,273	\$455,155,064	\$11,910,290	\$61,110,346
	UCHealth Poudre Valley Hospital	UCHealth	4 - Ft. Collins	255	Urban	\$187,669,955	\$68,855,793	\$405,214,284	\$6,160,121	\$13,133,998
	UCHealth University of Colorado Hospital	UCHealth	3 - Denver	699	Urban	\$574,336,057	\$284,072,624	\$1,198,503,191	\$7,343,018	\$68,864,777
	Children's Hospital Colorado Springs Subtotal	Children's Hospital CO	2 - Colorado Springs	99 9863	Urban	\$16,102 \$3,746,632,354	\$22,255,358 \$2,278,509,277	\$43,350,026 \$8,149,691,344	-\$3,833,163 \$87,445,710	\$16,210,590 \$472,724,454
	Total			11621		\$4,574,794,438	\$2,633,375,585	\$9,677,011,459	\$145,774,349	\$536,643,710
			* Thes		L Access			are based in any count		

#### Total Charges by Payer Type 2019

Size	Hospital	System	DOI	Beds		Medicare	Medicaid	Commercial	Self Pay	CICP/Other
	Animas Surgical Hospital		9 - West	12	Rural	\$55,053,232	\$10,831,950	\$38,625,261	\$8,749,507	\$6,506,740
	Aspen Valley Hospital		9 - West	25	CAH	\$45,129,743	\$9,959,669	\$71,623,771	\$5,701,530	\$6,995,766
	Banner Fort Collins Medical Center	Banner Health	4 - Ft. Collins	23	Urban	\$37,190,231	\$23,753,798	\$40,904,727	\$2,326,363	\$4,552,961
	Colorado Canyons Hospital and Medical Center		5 - Grand Junction	25	CAH	\$45,976,685	\$7,447,555	\$41,221,220	\$2,259,165	\$9,472,150
-	East Morgan County Hospital	Banner Health	8 - East	25	CAH	\$25,516,987	\$12,039,850	\$16,090,028	\$2,006,600	\$2,644,450
less)	Estes Park Health		4 - Ft. Collins	25	CAH	\$48,962,377	\$13,600,113	\$21,214,371	\$3,335,856	\$4,082,823
<u>e</u>	Grand River Hospital District		9 - West	25	CAH	\$38,934,787	\$24,137,392	\$41,616,990	\$7,374,908	\$2,044,025
P	Gunnison Valley Health		9 - West	24	CAH	\$33,129,573	\$13,409,271	\$45,194,130	\$5,468,256	
0	Haxtun Hospital District		8 - East	25	CAH		*** *** ***	A	45 001 100	
beds	Heart of the Rockies Regional Medical Center		8 - East	25	CAH	\$88,976,181	\$23,062,826	\$41,468,464	\$5,301,489	\$4,264,227
Ŭ.	Keefe Memorial Health Service District		8 - East	25	CAH*	\$3,593,482	\$1,393,674	\$1,943,387	\$287,243	\$201,841
	Kit Carson County Health Service District		8 - East	19 15	CAH* CAH*	C42 444 0E0	CE 444 (42	¢4.020.447	C4 E80 042	C4 924 049
(25	Lincoln Community Hospital		8 - East		CAH	\$12,144,050 \$12,891,243	\$5,144,643	\$4,939,147	\$1,580,912	\$4,834,048
<u> </u>	Melissa Memorial Hospital Memorial Regional Health		8 - East 9 - West	15 25	CAH*	\$12,071,245	\$2,619,430	\$5,407,142	\$465,252	\$4,142,923
=	Middle Park Medical Center - Kremmling		9 - West	23	CAH					
Small	Mt. San Rafael Hospital		8 - East	25	CAH*	\$30,994,133	\$20,094,286	\$28,532,528	\$2,039,268	
5	Pagosa Springs Medical Center		9 - West	11	CAH	\$22,886,294	\$10,676,229	\$22,598,178	\$2,809,930	\$2,798,626
	Prowers Medical Center		8 - East	25	CAH	\$19,813,882	\$15,202,720	\$10,713,049	\$2,529,229	\$1,144,547
5	Rangely District Hospital		9 - West	25	CAH*	<i>•••••••••••••••••••••••••••••••••••••</i>	<i>•••••••••••••••••••••••••••••••••••••</i>	•••••••••	<i><b>4</b></i> -, <b>6</b> -, ) <u></u> ,	<b>4</b> · , · · · , <b>2</b> · ·
Ĕ	Rio Grande Hospital		8 - East	17	CAH	\$18,844,884	\$7,721,737	\$12,263,488	\$1,736,987	\$1,809,441
a la	San Luis Valley Health Conejos County Hospital	San Luis Valley	8 - East	17	CAH	\$8,703,346	\$4,787,337	\$2,032,376	\$828,680	\$739,207
<u>9</u>	Sedgwick County Health Center		8 - East	15	CAH*	\$8,302,396	\$4,239,645	\$3,788,523	\$2,322,202	\$149,375
2i	Southeast Colorado Hospital District		8 - East	23	CAH*	\$11,232,880	\$6,838,073	\$3,899,683	\$1,890,543	\$4,326
3S.	Southwest Health System, Inc.		9 - West	25	CAH					
Classification:	Spanish Peaks Regional Health Center		8 - East	20	CAH*	\$12,031,921	\$5,890,297	\$2,871,914	\$572,271	\$1,227,797
0	St. Thomas More Hospital	Centura Health CHI	8 - East	25	CAH	\$95,672,565	\$59,374,372	\$67,206,608	\$5,778,193	\$6,505,895
Size	St. Vincent General Hospital District		9 - West	25	CAH	\$3,382,197	\$3,157,981	\$6,608,322	\$841,469	
Si	Sterling Regional MedCenter	Banner Health	8 - East	25	Rural	\$56,688,596	\$24,742,233	\$27,948,778	\$2,737,289	\$8,142,486
	UCHealth Grandview Hospital	UCHealth	2 - Colorado Springs		Urban	\$48,274,734	\$38,577,814	\$43,654,255	\$5,982,036	\$14,420,431
	UCHealth Pikes Peak Regional Hospital	UCHealth	2 - Colorado Springs		CAH	\$22,731,161	\$10,374,833	\$11,169,699	\$1,668,793	\$3,653,103
	Weisbrod Memorial County Hospital		8 - East	25	CAH* CAH*	\$2,759,318	\$1,908,294 \$6,162,712	\$1,633,507	\$553,569	\$60,244
	Wray Community District Hospital Yuma District Hospital		8 - East	16 15	CAH*	\$13,000,609	\$0,102,712	\$9,441,426	\$744,452	\$6,838,577
	Subtotal		8 - East	727	САП	\$822,817,487	\$367,148,734	\$624,610,972	\$77,891,992	\$97,236,009
	Arkansas Valley Regional Medical Center		8 - East	55	CAH	\$34,132,805	\$25,785,502	\$14,285,955	\$4,153,549	\$5,183,017
	Castle Rock Adventist Hospital	Centura Health Adventist		55	Urban	\$167,724,152	\$72,638,196	\$222,080,402	\$22,615,698	\$16,354,854
	Colorado Plains Medical Center	centura ricatari Adventise	8 - East	50	Rural	\$49,776,664	\$32,542,729	\$36,004,212	\$5,477,787	\$8,577,032
ъ С	Community Hospital		5 - Grand Junction	44	Urban	\$229,526,910	\$75,079,702	\$133,128,056	\$10,452,449	\$87,267,591
beds)	Delta County Memorial Hospital		9 - West	49	Rural	\$112,812,580	\$36,403,825	\$49,332,621	\$5,187,073	\$2,916,225
٩	Mercy Regional Medical Center	Centura Health CHI	9 - West	82	Rural	\$336,298,581	\$128,642,382	\$235,018,601	\$15,889,095	\$17,271,239
0	Montrose Memorial Hospital		9 - West	75	Rural	\$164,618,614	\$56,376,415	\$74,334,373	\$8,030,745	\$24,400,352
S,	National Jewish Health		3 - Denver	46	Urban	\$120,901,842	\$39,843,022	\$84,829,575	\$875,393	\$8,273,926
(26-90	OrthoColorado Hospital	Centura Health CHI	3 - Denver	48	Urban	\$195,842,260	-\$86,776	\$170,031,573	\$1,955,993	\$4,635,980
9	Pioneers Medical Center		9 - West	40	CAH*	\$14,043,095	\$3,345,734	\$12,503,779	\$587,291	
Medium	San Luis Valley Health Regional Medical Center		8 - East	49	Rural	\$82,870,367	\$60,385,010	\$42,417,922	\$7,929,582	\$12,127,561
	St. Anthony Summit Medical Center	Centura Health CHI	9 - West	35	Rural	\$57,234,588	\$43,109,951	\$164,508,181	\$21,642,055	\$7,328,054
Ġ	UCHealth Broomfield Hospital	UCHealth	3 - Denver	40	Urban	\$17,543,363	\$24,256,911	\$35,947,198	\$5,971,561	\$4,438,805
e e	UCHealth Longs Peak Hospital	UCHealth	6 - Greeley	51	Urban	\$148,915,569	\$77,202,653	\$132,499,045	\$13,335,362	\$13,268,929
<	UCHealth Yampa Valley Medical Center	UCHealth	9 - West	39	Rural	\$58,795,416	\$20,524,085	\$74,044,557	\$4,364,265	\$6,886,137
	Vail Health Hospital		9 - West	58	Rural	\$112,156,438	\$22,758,277	\$172,945,573	\$13,926,769	\$7,337,561
	Valley View Hospital		9 - West	78	Rural	\$194,218,755	\$77,526,574	\$196,372,138	\$13,765,749	\$29,581,064
	Subtotal	Centura Health Adventist	1 Poulder	<u>1031</u> 114	Urban	\$2,098,757,094	\$796,830,047	\$1,852,449,020	\$156,633,603	\$256,030,131 \$8,570,900
	Avista Adventist Hospital Boulder Community Health	Centura neattii Auventist	1 - Boulder	167	Urban	\$214,230,250 \$738,192,134	\$93,819,902 \$152,557,863	\$279,007,078 \$690,374,169	\$29,387,337 \$30,645,795	\$76,189,462
	Children's Hospital Colorado	Children's Hospital CO	3 - Denver	465	Urban	\$8,749,941	\$1,468,963,331	\$1,357,697,549	\$23,736,614	\$145,181,861
	Denver Health Medical Center	entarens nospitat eU	3 - Denver	555	Urban	\$550,657,400	\$1,230,887,520	\$443,191,994	\$308,859,941	\$135,014,387
	Good Samaritan Medical Center	SCL Health	1 - Boulder	234	Urban	\$717,355,306	\$129,810,134	\$564,877,213	\$20,224,063	\$42,602,766
	Littleton Adventist Hospital	Centura Health Adventist		234	Urban	\$701,841,873	\$153,955,159	\$575,144,481	\$41,260,173	\$20,574,542
	Longmont United Hospital	Centura Health CHI	1 - Boulder	186		\$285,430,045	\$137,025,665	\$182,930,051	\$25,860,300	\$9,692,364
	Lutheran Medical Center	SCL Health	3 - Denver		Urban	\$901,314,158	\$325,855,999	\$489,105,518	\$53,384,295	\$42,665,170
beds)	McKee Medical Center	Banner Health	4 - Ft. Collins	115	Urban	\$188,782,394	\$73,842,347	\$117,760,019	\$10,214,430	\$11,305,365
0	North Colorado Medical Center	Banner Health	6 - Greeley		Urban	\$515,962,241	\$266,013,564	\$284,725,054	\$44,243,869	\$47,988,330
ڡٞ	North Suburban Medical Center	HealthONE	3 - Denver	157	Urban	\$553,898,000	\$678,629,000	\$381,878,000	\$134,776,000	\$65,345,000
<u>ں</u>	Parker Adventist Hospital	Centura Health Adventist	3 - Denver	170	Urban	\$484,694,577	\$165,646,847	\$570,732,116	\$39,200,021	\$38,870,566
					Urban	\$1,195,902,122	\$581,219,166	\$429,135,537	\$32,052,625	\$38,341,317
ō	Parkview Medical Center		7 - Pueblo	350						\$248,417,008
Ē	Parkview Medical Center Penrose-St. Francis Health Services	Centura Health CHI	2 - Colorado Springs	522	Urban	\$1,688,232,159	\$564,419,171	\$896,091,343	\$66,098,197	
r more	Parkview Medical Center Penrose-St. Francis Health Services Platte Valley Medical Center	SCL Health	2 - Colorado Springs 3 - Denver	522 98	Urban Urban	\$1,688,232,159 \$119,048,902	\$564,419,171 \$89,304,130	\$896,091,343 \$122,827,296	\$19,492,284	\$23,261,094
or moi	Parkview Medical Center Penrose-St. Francis Health Services Platte Valley Medical Center Porter Adventist Hospital	SCL Health Centura Health Adventist	2 - Colorado Springs 3 - Denver 3 - Denver	522 98 368	Urban Urban Urban	\$1,688,232,159 \$119,048,902 \$667,056,535	\$564,419,171 \$89,304,130 \$205,940,842	\$896,091,343 \$122,827,296 \$467,291,977	\$19,492,284 \$39,298,235	\$23,261,094 \$25,977,618
Ъ	Parkview Medical Center Penrose-St. Francis Health Services Platte Valley Medical Center Porter Adventist Hospital Presbyterian/St. Luke's Medical Center	SCL Health Centura Health Adventist HealthONE	2 - Colorado Springs 3 - Denver 3 - Denver 3 - Denver	522 98 368 680	Urban Urban Urban Urban	\$1,688,232,159 \$119,048,902 \$667,056,535 \$854,871,000	\$564,419,171 \$89,304,130 \$205,940,842 \$1,032,791,000	\$896,091,343 \$122,827,296 \$467,291,977 \$1,375,350,000	\$19,492,284 \$39,298,235 \$160,322,000	\$23,261,094 \$25,977,618 \$127,179,000
Ъ	Parkview Medical Center Penrose-St. Francis Health Services Platte Valley Medical Center Porter Adventist Hospital Presbyterian/St. Luke's Medical Center Rose Medical Center	SCL Health Centura Health Adventist HealthONE HealthONE	2 - Colorado Springs 3 - Denver 3 - Denver 3 - Denver 3 - Denver	522 98 368 680 402	Urban Urban Urban Urban Urban	\$1,688,232,159 \$119,048,902 \$667,056,535 \$854,871,000 \$910,636,000	\$564,419,171 \$89,304,130 \$205,940,842 \$1,032,791,000 \$388,681,000	\$896,091,343 \$122,827,296 \$467,291,977 \$1,375,350,000 \$850,716,000	\$19,492,284 \$39,298,235 \$160,322,000 \$141,592,000	\$23,261,094 \$25,977,618 \$127,179,000 \$108,543,000
(91 or	Parkview Medical Center Penrose-St. Francis Health Services Platte Valley Medical Center Porter Adventist Hospital Presbyterian/St. Luke's Medical Center Rose Medical Center Sky Ridge Medical Center	SCL Health Centura Health Adventist HealthONE HealthONE HealthONE	<ol> <li>2 - Colorado Springs</li> <li>3 - Denver</li> </ol>	522 98 368 680 402 284	Urban Urban Urban Urban Urban Urban	\$1,688,232,159 \$119,048,902 \$667,056,535 \$854,871,000 \$910,636,000 \$1,612,628,000	\$564,419,171 \$89,304,130 \$205,940,842 \$1,032,791,000 \$388,681,000 \$316,633,000	\$896,091,343 \$122,827,296 \$467,291,977 \$1,375,350,000 \$850,716,000 \$1,535,625,000	\$19,492,284 \$39,298,235 \$160,322,000 \$141,592,000 \$89,368,000	\$23,261,094 \$25,977,618 \$127,179,000 \$108,543,000 \$202,208,000
(91 or	Parkview Medical Center Penrose-St. Francis Health Services Platte Valley Medical Center Porter Adventist Hospital Presbyterian/St. Luke's Medical Center Rose Medical Center Sky Ridge Medical Center St. Anthony Hospital	SCL Health Centura Health Adventist HealthONE HealthONE HealthONE Centura Health CHI	2 - Colorado Springs 3 - Denver 3 - Denver 3 - Denver 3 - Denver 3 - Denver 3 - Denver	522 98 368 680 402 284 237	Urban Urban Urban Urban Urban Urban	\$1,688,232,159 \$119,048,902 \$667,056,535 \$854,871,000 \$910,636,000 \$1,612,628,000 \$921,799,860	\$564,419,171 \$89,304,130 \$205,940,842 \$1,032,791,000 \$388,681,000 \$316,633,000 \$370,526,273	\$896,091,343 \$122,827,296 \$467,291,977 \$1,375,350,000 \$850,716,000 \$1,535,625,000 \$612,692,271	\$19,492,284 \$39,298,235 \$160,322,000 \$141,592,000 \$89,368,000 \$61,241,905	\$23,261,094 \$25,977,618 \$127,179,000 \$108,543,000 \$202,208,000 \$32,808,358
(91 or	Parkview Medical Center Penrose-St. Francis Health Services Platte Valley Medical Center Porter Adventist Hospital Presbyterian/St. Luke's Medical Center Rose Medical Center Sky Ridge Medical Center St. Anthony Hospital St. Anthony North Health Campus	SCL Health Centura Health Adventist HealthONE HealthONE Centura Health CHI Centura Health CHI	2 - Colorado Springs 3 - Denver 3 - Denver 3 - Denver 3 - Denver 3 - Denver 3 - Denver 3 - Denver	522 98 368 680 402 284 237 100	Urban Urban Urban Urban Urban Urban Urban	\$1,688,232,159 \$119,048,902 \$667,056,535 \$854,871,000 \$910,636,000 \$1,612,628,000 \$921,799,860 \$369,875,770	\$564,419,171 \$89,304,130 \$205,940,842 \$1,032,791,000 \$388,681,000 \$316,633,000 \$370,526,273 \$225,908,243	\$896,091,343 \$122,827,296 \$467,291,977 \$1,375,350,000 \$850,716,000 \$1,535,625,000 \$612,692,271 \$291,791,088	\$19,492,284 \$39,298,235 \$160,322,000 \$141,592,000 \$89,368,000 \$61,241,905 \$43,450,265	\$23,261,094 \$25,977,618 \$127,179,000 \$108,543,000 \$202,208,000 \$32,808,358 \$15,261,136
Ъ	Parkview Medical Center Penrose-St. Francis Health Services Platte Valley Medical Center Porter Adventist Hospital Presbyterian/St. Luke's Medical Center Rose Medical Center Sky Ridge Medical Center St. Anthony Hospital St. Anthony North Health Campus St. Joseph Hospital	SCL Health Centura Health Adventist HealthONE HealthONE Centura Health CHI Centura Health CHI SCL Health	2 - Colorado Springs 3 - Denver 3 - Denver	522 98 368 680 402 284 237 100 400	Urban Urban Urban Urban Urban Urban Urban Urban	\$1,688,232,159 \$119,048,902 \$667,056,535 \$854,871,000 \$910,636,000 \$1,612,628,000 \$921,799,860 \$369,875,770 \$1,156,741,202	\$564,419,171 \$89,304,130 \$205,940,842 \$1,032,791,000 \$388,681,000 \$316,633,000 \$370,526,273 \$225,908,243 \$414,635,292	\$896,091,343 \$122,827,296 \$467,291,977 \$1,375,350,000 \$1,535,625,000 \$612,692,271 \$291,791,088 \$1,012,869,840	\$19,492,284 \$39,298,235 \$160,322,000 \$141,592,000 \$89,368,000 \$61,241,905 \$43,450,265 \$119,199,392	\$23,261,094 \$25,977,618 \$127,179,000 \$108,543,000 \$202,208,000 \$32,808,358 \$15,261,136 \$18,287,791
(91 or	Parkview Medical Center Penrose-St. Francis Health Services Platte Valley Medical Center Porter Adventist Hospital Presbyterian/St. Luke's Medical Center Rose Medical Center Sky Ridge Medical Center St. Anthony Hospital St. Anthony North Health Campus St. Joseph Hospital St. Mary-Corwin Medical Center	SCL Health Centura Health Adventist HealthONE HealthONE Centura Health CHI Centura Health CHI SCL Health Centura Health CHI	2 - Colorado Springs 3 - Denver 3 - Denver 3 - Denver 3 - Denver 3 - Denver 3 - Denver 3 - Denver 7 - Pueblo	522 98 368 680 402 284 237 100 400 408	Urban Urban Urban Urban Urban Urban Urban Urban	\$1,688,232,159 \$119,048,902 \$667,056,535 \$854,871,000 \$910,636,000 \$1,612,628,000 \$321,799,860 \$369,875,770 \$1,156,741,202 \$331,005,932	\$564,419,171 \$89,304,130 \$205,940,842 \$1,032,791,000 \$388,681,000 \$316,633,000 \$370,526,273 \$225,908,243 \$414,635,292 \$184,724,835	\$896,091,343 \$122,827,296 \$467,291,977 \$1,375,350,000 \$15,355,625,000 \$612,692,271 \$291,791,088 \$1,012,869,840 \$132,373,002	\$19,492,284 \$39,298,235 \$160,322,000 \$141,592,000 \$61,241,905 \$43,450,265 \$119,199,392 \$12,276,186	\$23,261,094 \$25,977,618 \$127,179,000 \$108,543,000 \$202,208,000 \$32,808,358 \$15,261,136 \$18,287,791 \$19,394,418
(91 or	Parkview Medical Center Penrose-St. Francis Health Services Platte Valley Medical Center Porter Adventist Hospital Presbyterian/St. Luke's Medical Center Rose Medical Center Sky Ridge Medical Center St. Anthony Hospital St. Anthony North Health Campus St. Joseph Hospital	SCL Health Centura Health Adventist HealthONE HealthONE Centura Health CHI Centura Health CHI SCL Health Centura Health CHI SCL Health	2 - Colorado Springs 3 - Denver 3 - Denver 7 - Pueblo 5 - Grand Junction	522 98 368 680 402 284 237 100 400 408 346	Urban Urban Urban Urban Urban Urban Urban Urban Urban	\$1,688,232,159 \$119,048,902 \$667,056,535 \$854,871,000 \$1910,636,000 \$1,612,628,000 \$369,875,770 \$1,156,741,202 \$331,005,932 \$616,110,931	\$564,419,171 \$89,304,130 \$205,940,842 \$1,032,791,000 \$388,681,000 \$370,526,273 \$225,908,243 \$414,635,292 \$184,724,835 \$280,996,749	\$896,091,343 \$122,827,296 \$467,291,977 \$1,375,350,000 \$850,716,000 \$1,535,625,000 \$612,692,271 \$291,791,088 \$1,012,869,840 \$132,373,002 \$260,389,929	\$19,492,284 \$39,298,235 \$160,322,000 \$141,592,000 \$61,241,905 \$43,450,265 \$119,199,392 \$12,276,186 \$37,715,347	\$23,261,094 \$25,977,618 \$127,179,000 \$108,543,000 \$202,208,000 \$32,808,358 \$15,261,136 \$18,287,791 \$19,394,418 \$124,914,115
(91 or	Parkview Medical Center Penrose-St. Francis Health Services Platte Valley Medical Center Porter Adventist Hospital Presbyterian/St. Luke's Medical Center Rose Medical Center St. Anthony Hospital St. Anthony North Health Campus St. Joseph Hospital St. Mary-Corwin Medical Center St. Mary-Shospital & Medical Center, Inc.	SCL Health Centura Health Adventist HealthONE HealthONE Centura Health CHI Centura Health CHI SCL Health Centura Health CHI	2 - Colorado Springs 3 - Denver 3 - Denver 3 - Denver 3 - Denver 3 - Denver 3 - Denver 3 - Denver 7 - Pueblo	522 98 368 680 402 284 237 100 400 408	Urban Urban Urban Urban Urban Urban Urban Urban	\$1,688,232,159 \$119,048,902 \$667,056,535 \$854,871,000 \$910,636,000 \$1,612,628,000 \$321,799,860 \$369,875,770 \$1,156,741,202 \$331,005,932	\$564,419,171 \$89,304,130 \$205,940,842 \$1,032,791,000 \$388,681,000 \$316,633,000 \$370,526,273 \$225,908,243 \$414,635,292 \$184,724,835	\$896,091,343 \$122,827,296 \$467,291,977 \$1,375,350,000 \$15,355,625,000 \$612,692,271 \$291,791,088 \$1,012,869,840 \$132,373,002	\$19,492,284 \$39,298,235 \$160,322,000 \$141,592,000 \$61,241,905 \$43,450,265 \$119,199,392 \$12,276,186	\$23,261,094 \$25,977,618 \$127,179,000 \$108,543,000 \$202,208,000 \$32,808,358 \$15,261,136 \$18,287,791 \$19,394,418 \$124,914,115
(91 or	Parkview Medical Center Penrose-St. Francis Health Services Platte Valley Medical Center Porter Adventist Hospital Presbyterina/St. Luke's Medical Center Rose Medical Center Sky Ridge Medical Center St. Anthony Hospital St. Anthony North Health Campus St. Joseph Hospital St. Mary-Corwin Medical Center St. Mary's Hospital & Medical Center, Inc. Swedish Medical Center	SCL Health Centura Health Adventist HealthONE HealthONE Centura Health CHI Centura Health CHI SCL Health Centura Health CHI SCL Health HealthONE	2 - Colorado Springs 3 - Denver 3 - Denver 5 - Grand Junction 5 - Grand Junction	522 98 368 680 402 284 237 100 400 408 346 408	Urban Urban Urban Urban Urban Urban Urban Urban Urban Urban Urban	\$1,688,232,159 \$119,048,902 \$667,056,535 \$854,871,000 \$910,636,000 \$10,12,628,000 \$921,799,860 \$369,875,770 \$1,156,741,202 \$331,005,932 \$616,110,931 \$2,029,725,000	\$564,419,171 \$89,304,130 \$205,940,842 \$1,032,791,000 \$388,681,000 \$370,526,273 \$225,908,243 \$414,635,292 \$184,724,835 \$280,996,749 \$939,215,000	\$896,091,343 \$122,827,296 \$467,291,977 \$1,375,350,000 \$850,716,000 \$1,535,625,000 \$612,692,271 \$291,791,088 \$1,012,869,840 \$132,373,002 \$260,389,929 \$1,414,380,000	\$19,492,284 \$39,298,235 \$160,322,000 \$141,592,000 \$89,368,000 \$61,241,905 \$43,450,265 \$119,199,392 \$12,276,186 \$37,715,347 \$151,596,000	\$23,261,094 \$25,977,618 \$127,179,000 \$108,543,000 \$202,208,000 \$32,808,358 \$15,261,136 \$18,287,791 \$19,394,418 \$124,914,115 \$230,076,000
(91 or	Parkview Medical Center Penrose-St. Francis Health Services Platte Valley Medical Center Porter Adventist Hospital Presbyterian/St. Luke's Medical Center Rose Medical Center Sky Ridge Medical Center St. Anthony North Health Campus St. Joseph Hospital St. Mary-Corwin Medical Center St. Mary's Hospital & Medical Center, Inc. Swedish Medical Center The Medical Center of Aurora	SCL Health Centura Health Adventist HealthONE HealthONE Centura Health CHI Centura Health CHI SCL Health Centura Health CHI SCL Health HealthONE HealthONE	2 - Colorado Springs 3 - Denver 3 - Denver 5 - Grand Junction 5 - Grand Junction 3 - Denver 3 - Denver	522 98 368 680 402 284 237 100 400 400 408 346 408 346 174	Urban Urban Urban Urban Urban Urban Urban Urban Urban Urban Urban	\$1,688,232,159 \$119,048,902 \$667,056,533 \$854,871,000 \$10,636,000 \$10,612,628,000 \$329,875,770 \$1,156,741,202 \$331,005,932 \$616,110,931 \$2,029,725,000 \$1,349,363,000 \$850,836,043	\$564,419,171 \$89,304,130 \$205,940,842 \$1,032,791,000 \$318,631,000 \$310,526,273 \$225,908,243 \$414,635,292 \$184,724,835 \$280,996,749 \$399,215,000 \$784,393,000 \$784,393,000	\$896,091,343 \$122,827,296 \$467,291,977 \$1,375,350,000 \$1535,625,000 \$612,692,271 \$291,791,088 \$1,012,869,840 \$132,373,002 \$260,389,929 \$1,414,380,000 \$766,179,000	\$19,492,284 \$39,298,235 \$160,322,000 \$141,592,000 \$61,241,905 \$43,450,265 \$119,199,392 \$12,276,186 \$337,715,347 \$151,596,000 \$199,674,000	\$23,261,094 \$25,977,618 \$127,179,000 \$108,543,000 \$22,208,000 \$32,208,358 \$15,261,136 \$18,287,791 \$19,394,418 \$124,914,115 \$230,076,000 \$120,995,000 \$66,009,331
(91 or	Parkview Medical Center Penrose-St. Francis Health Services Platte Valley Medical Center Porter Adventist Hospital Presbyterian/St. Luke's Medical Center Rose Medical Center St. Anthony Hospital St. Anthony North Health Campus St. Joseph Hospital St. Mary-Corwin Medical Center St. Mary-Storpital & Medical Center St. Mary-Sorpital & Medical Center The Medical Center of Aurora UCHealth Medical Center of the Rockies	SCL Health Centura Health Adventist HealthONE HealthONE Centura Health CHI Centura Health CHI SCL Health Centura Health CHI SCL Health HealthONE HealthONE UCHealth	2 - Colorado Springs 3 - Denver 3 - Denver 5 - Grand Junction 3 - Denver 4 - Ft. Collins	522 98 368 680 402 284 237 100 400 408 346 408 346 174	Urban Urban Urban Urban Urban Urban Urban Urban Urban Urban Urban	\$1,688,232,159 \$119,048,902 \$667,056,535 \$854,871,000 \$10,632,680,000 \$12,612,628,000 \$321,799,860 \$339,875,770 \$1,156,741,202 \$331,005,932 \$616,110,931 \$2,029,725,000 \$1,349,363,000	\$564,419,171 \$89,304,130 \$205,940,842 \$1,032,791,000 \$318,681,000 \$370,526,273 \$225,908,243 \$414,635,292 \$184,724,835 \$280,996,749 \$939,215,000 \$784,393,000	\$896,091,343 \$122,827,296 \$467,291,977 \$1,375,350,000 \$1535,625,000 \$11,535,625,000 \$11,535,625,000 \$11,791,088 \$1,012,869,840 \$132,373,002 \$260,389,929 \$1,414,380,000 \$766,179,000 \$483,112,564	\$19,492,284 \$39,298,235 \$160,322,000 \$141,592,000 \$61,241,905 \$43,450,265 \$119,199,392 \$12,276,186 \$37,715,347 \$151,596,000 \$199,674,000 \$35,620,297	\$23,261,094 \$25,977,618 \$127,179,000 \$108,543,000 \$22,208,000 \$32,208,358 \$15,261,136 \$18,287,791 \$19,394,418 \$124,914,115 \$230,076,000 \$120,995,000 \$66,009,331
(91 or	Parkview Medical Center Penrose-St. Francis Health Services Platte Valley Medical Center Porter Adventist Hospital Presbyteina/St. Luké's Medical Center Rose Medical Center Sky Ridge Medical Center St. Anthony Hospital St. Anthony North Health Campus St. Joseph Hospital St. Mary-Corwin Medical Center St. Mary-Corwin Medical Center St. Mary's Hospital & Medical Center The Medical Center The Medical Center of the Rockies UCHealth Medical Lottral UCHealth Memorial Hospital Central UCHealth University of Colorado Hospital	SCL Health Centura Health Adventist HealthONE HealthONE Centura Health CHI Centura Health CHI Centura Health CHI SCL Health Centura Health CHI SCL Health HealthONE UCHealth UCHealth UCHealth	2 - Colorado Springs 3 - Denver 3 - Denver 5 - Grand Junction 3 - Denver 4 - Ft. Collins 2 - Colorado Springs 4 - Ft. Collins 3 - Denver	522 98 368 680 402 284 237 100 400 400 408 346 346 174 553 255 699	Urban Urban Urban Urban Urban Urban Urban Urban Urban Urban Urban Urban Urban	\$1,68,232,159 \$119,048,902 \$667,056,535 \$854,871,000 \$1612,628,000 \$309,875,770 \$1,156,741,202 \$3616,110,931 \$2,029,725,000 \$1,349,363,000 \$850,836,043 \$1,479,981,558 \$3,278,754,696	\$564,419,171 \$89,304,130 \$205,940,842 \$1,032,791,000 \$386,681,000 \$316,633,000 \$370,526,273 \$225,908,243 \$414,635,292 \$184,724,835 \$280,996,749 \$393,215,000 \$784,393,000 \$784,393,000 \$197,378,797 \$1,084,186,214 \$292,671,917 \$1,841,490,064	\$896,091,343 \$122,827,296 \$467,291,977 \$1,375,350,000 \$850,716,000 \$1,335,625,000 \$132,355,625,000 \$132,373,002 \$200,389,929 \$1,414,380,000 \$766,179,000 \$786,179,000 \$786,179,000 \$784,113,556,203	\$19,492,284 \$39,298,235 \$160,322,000 \$141,592,000 \$89,368,000 \$61,241,905 \$43,450,265 \$119,199,392 \$12,276,186 \$37,715,347 \$151,596,000 \$199,674,000 \$35,620,297 \$99,288,924 \$35,159,082 \$202,833,691	\$23,261,094 \$25,977,618 \$127,179,000 \$202,208,000 \$202,208,000 \$32,808,358 \$15,261,136 \$18,827,791 \$19,394,418 \$124,914,115 \$230,076,000 \$120,995,000 \$160,9331 \$423,510,466 \$57,762,054 \$522,829,149
(91 or	Parkview Medical Center Penrose-St. Francis Health Services Platte Valley Medical Center Porter Adventist Hospital Presbyteina/NSL Luke's Medical Center Rose Medical Center Sky Ridge Medical Center St. Anthony North Health Campus St. Joseph Hospital St. Mary-Corwin Medical Center, Inc. Swedish Medical Center The Medical Center of the Rockies UCHealth Memorial Hospital Central UCHealth Memorial Hospital Central UCHealth Meorial Center of the Rockies UCHealth Meopital Center al UCHealth Meopital Center al UCHealth Meopital Center of the Rockies UCHealth Meopital Center of the Rockies UCHealth Meopital Center of Lorental UCHealth Deudre Valley Hospital UCHealth Deudre Valley Hospital UCHealth Deudre Valley Hospital UCHealth Deudre Valley Hospital	SCL Health Centura Health Adventist HealthONE HealthONE Centura Health CHI Centura Health CHI SCL Health Centura Health CHI SCL Health HealthONE HealthONE UCHealth UCHealth UCHealth	2 - Colorado Springs 3 - Denver 3 - Denver 5 - Grand Junction 5 - Grand Junction 3 - Denver 4 - Ft, Collins 2 - Colorado Springs 4 - Ft, Collins	522 98 368 680 402 284 237 100 400 400 408 346 408 346 174 553 255 699	Urban Urban Urban Urban Urban Urban Urban Urban Urban Urban Urban Urban	\$1,68,221,159 \$119,048,902 \$667,056,335 \$84,871,000 \$910,636,000 \$14,12,628,000 \$369,875,770 \$1,156,741,202 \$331,005,932 \$616,110,931 \$2,029,725,000 \$13,49,363,000 \$880,836,043 \$1,479,981,558 \$877,743,138 \$3,278,754,96 \$10,161	\$564,419,171 \$89,304,130 \$205,940,842 \$1,032,771,000 \$316,633,000 \$370,526,273 \$225,908,243 \$414,635,292 \$184,724,835 \$280,996,749 \$339,215,000 \$1784,333,000 \$1784,333,000 \$1784,333,000 \$1784,333,000 \$1794,338,977 \$1,084,186,214 \$292,671,917 \$1,841,490,064	\$896,091,343 \$122,827,296 \$467,291,977 \$1,375,350,000 \$1535,625,000 \$1,535,625,000 \$1532,625,000 \$132,373,002 \$260,389,929 \$1,414,380,000 \$766,179,000 \$766,179,000 \$766,67,600 \$574,413,897 \$3,113,556,203 \$76,659,677	\$19,492,284 \$39,298,235 \$160,322,000 \$141,592,000 \$89,368,000 \$61,241,905 \$43,450,265 \$119,199,392 \$12,276,186 \$37,715,347 \$151,596,000 \$199,674,000 \$35,620,297 \$99,288,924 \$35,159,082 \$202,833,691 \$3,658,910	\$23,261,094 \$25,977,618 \$127,179,000 \$202,208,000 \$32,808,388 \$15,261,136 \$18,287,791 \$19,394,418 \$124,914,115 \$230,076,000 \$120,995,000 \$66,009,331 \$423,510,466 \$57,762,054 \$522,829,149
(91 or	Parkview Medical Center Penrose-St. Francis Health Services Platte Valley Medical Center Porter Adventist Hospital Presbyteina/St. Luké's Medical Center Rose Medical Center Sky Ridge Medical Center St. Anthony Hospital St. Anthony North Health Campus St. Joseph Hospital St. Mary-Corwin Medical Center St. Mary-Corwin Medical Center St. Mary's Hospital & Medical Center The Medical Center The Medical Center of the Rockies UCHealth Medical Lottral UCHealth Memorial Hospital Central UCHealth University of Colorado Hospital	SCL Health Centura Health Adventist HealthONE HealthONE Centura Health CHI Centura Health CHI Centura Health CHI SCL Health Centura Health CHI SCL Health HealthONE UCHealth UCHealth UCHealth	2 - Colorado Springs 3 - Denver 3 - Denver 5 - Grand Junction 3 - Denver 4 - Ft. Collins 2 - Colorado Springs 4 - Ft. Collins 3 - Denver	522 98 368 680 402 284 237 100 400 400 408 346 346 174 553 255 699	Urban Urban Urban Urban Urban Urban Urban Urban Urban Urban Urban Urban Urban	\$1,68,232,159 \$119,048,902 \$667,056,535 \$854,871,000 \$1612,628,000 \$309,875,770 \$1,156,741,202 \$3616,110,931 \$2,029,725,000 \$1,349,363,000 \$850,836,043 \$1,479,981,558 \$3,278,754,696	\$564,419,171 \$89,304,130 \$205,940,842 \$1,032,771,000 \$316,633,000 \$370,526,273 \$225,908,243 \$414,635,292 \$184,724,835 \$280,996,749 \$339,215,000 \$1784,333,000 \$1784,333,000 \$1784,333,000 \$1784,333,000 \$1794,338,977 \$1,084,186,214 \$292,671,917 \$1,841,490,064	\$896,091,343 \$122,827,296 \$467,291,977 \$1,375,350,000 \$850,716,000 \$1,335,625,000 \$132,355,625,000 \$132,373,002 \$200,389,929 \$1,414,380,000 \$766,179,000 \$786,179,000 \$786,179,000 \$784,113,556,203	\$19,492,284 \$39,298,235 \$160,322,000 \$141,592,000 \$89,368,000 \$61,241,905 \$43,450,265 \$119,199,392 \$12,276,186 \$37,715,347 \$151,596,000 \$199,674,000 \$35,620,297 \$99,288,924 \$35,159,082 \$202,833,691	\$23,261,094 \$25,977,618 \$127,179,000 \$202,208,000 \$202,208,000 \$32,808,358 \$15,261,136 \$18,827,791 \$19,394,418 \$124,914,115 \$230,076,000 \$120,995,000 \$160,9331 \$423,510,466 \$57,762,054 \$522,829,149

## Uncompensated Care Charges by Payer Type 2019

Size	Hospital	System	DOI	Beds		Medicare	Medicaid	Commercial	Self Pay	CICP/Other
	Animas Surgical Hospital		9 - West	12	Rural	\$50,511	\$60,311	\$517,790	\$570,636	\$7,17
	Aspen Valley Hospital		9 - West	25	CAH	\$182,609	\$23,607	\$1,937,114	\$2,174,417	\$1,485,41
	Banner Fort Collins Medical Center	Banner Health	4 - Ft. Collins	23	Urban	\$192,441	\$36,725	\$1,724,584	\$2,237,954	\$109,45
	Colorado Canyons Hospital and Medical Center	Pappor Health	5 - Grand Junction	25	CAH CAH	\$610,992	\$16,308	\$451,804	\$736,173	\$157,18
less)	East Morgan County Hospital Estes Park Health	Banner Health	8 - East 4 - Ft. Collins	25 25	CAH	\$195,230 \$79,118	\$73,929 \$11,303	\$760,729 \$821,112	\$1,011,297 \$1,132,827	\$84,74 \$109,83
e S	Grand River Hospital District		9 - West	25	CAH	\$42,086	-\$891	\$498,357	\$6,146,507	\$681,77
	Gunnison Valley Health		9 - West	24	CAH	\$40,634	\$20,317	\$1,929,825	\$1,015,842	
P	Haxtun Hospital District		8 - East	25	CAH					
beds	Heart of the Rockies Regional Medical Center		8 - East	25	CAH	\$244,824	\$69,466	\$840,364	\$1,635,980	\$42,15
ĕ	Keefe Memorial Health Service District		8 - East	25	CAH*	\$67,518		\$67,518	\$315,083	
<u> </u>	Kit Carson County Health Service District		8 - East	19	CAH*			6727 420	C4 220 475	647( 27
(25	Lincoln Community Hospital Melissa Memorial Hospital		8 - East 8 - East	15 15	CAH* CAH			\$727,120	\$1,328,175 \$1,033,935	\$176,27
9	Memorial Regional Health		9 - West	25	CAH*				\$1,033,933	
Small	Middle Park Medical Center - Kremmling		9 - West	23	CAH					
Ĕ	Mt. San Rafael Hospital		8 - East	25	CAH*	\$795,408	\$367,111	\$1,315,482	\$1,476,230	
S	Pagosa Springs Medical Center		9 - West	11	CAH					\$4,217,39
÷	Prowers Medical Center		8 - East	25	CAH	\$91,055	\$5,839	\$183,712	\$502,002	\$245,46
ō	Rangely District Hospital		9 - West	25	CAH*					
Ę	Rio Grande Hospital	C 1 1 1 1 1	8 - East	17	CAH	\$8,311	£442 242	\$401,450	\$1,641,496	\$644,75
ü	San Luis Valley Health Conejos County Hospital	San Luis Valley	8 - East	17 15	CAH	\$285,329	\$162,313	\$70,621	\$27,338	\$23,91
÷	Sedgwick County Health Center Southeast Colorado Hospital District		8 - East 8 - East	23	CAH* CAH*	\$107,827 -\$10,806	\$37,723 \$126,194	\$290,661 \$7,352	\$588,614 \$72,491	
Classification:	Southwest Health System, Inc.		9 - West	25	CAH	\$10,000	\$120,194	٢,٠٠	\$72,491	
la	Spanish Peaks Regional Health Center		8 - East	20	CAH*	\$239,050	\$84,570	\$105,104	\$114,659	\$369,76
0	St. Thomas More Hospital	Centura Health CHI	8 - East	25	CAH	\$539,877	\$195,731	\$1,606,751	\$899,788	\$1,715,67
az	St. Vincent General Hospital District		9 - West	25	CAH	\$466,187	\$414,389	\$725,180	\$120,863	
Size	Sterling Regional MedCenter	Banner Health	8 - East	25	Rural	\$630,231	\$27,700	\$993,742	\$2,009,719	\$66,62
	UCHealth Grandview Hospital	UCHealth	2 - Colorado Springs	22	Urban	\$3,982		\$2,301,626	\$4,371,788	\$685,50
	UCHealth Pikes Peak Regional Hospital	UCHealth	2 - Colorado Springs		CAH	\$223,048		\$126,624	\$398,490	\$1,321,79
	Weisbrod Memorial County Hospital Wray Community District Hospital		8 - East 8 - East	25 16	CAH* CAH*	\$196,439	\$65,881	\$792	\$43,882 \$1,164,961	\$26,91 \$24
	Yuma District Hospital		8 - East	15	CAH*	\$170,437	\$05,001	2772	\$1,104,901	ŞZ4
	Subtotal		U Last	727	CAIT	\$5,281,900	\$1,798,525	\$18,405,413	\$32,771,148	\$12,172,07
	Arkansas Valley Regional Medical Center		8 - East	55	CAH	\$126,205	\$36,078	\$2,829,612	\$785,872	\$626,47
	Castle Rock Adventist Hospital	Centura Health Adventist		55	Urban	\$159,458	-\$93,382	\$3,625,325	\$3,562,841	\$2,267,58
ŝ	Colorado Plains Medical Center		8 - East	50	Rural	\$1,455,076	\$951,991	\$1,060,348	\$189,624	\$1,536,94
beds)	Community Hospital		5 - Grand Junction	44	Urban	\$2,820,116	\$97,650	\$7,119,750	\$3,541,811	
ě	Delta County Memorial Hospital		9 - West	49	Rural	\$1,513,741	\$504,580	\$672,774	\$84,097	\$28,03
5	Mercy Regional Medical Center	Centura Health CHI	9 - West	82	Rural	\$642,125	-\$466,233	\$4,700,714	\$1,922,936	\$3,970,51
6	Montrose Memorial Hospital		9 - West	75	Rural	\$552,820	\$138,738	\$791,024	\$2,778,861	\$5,934,95
(26-90	National Jewish Health OrthoColorado Hospital	Centura Health CHI	3 - Denver 3 - Denver	46 48	Urban Urban	\$762,522 \$572,298	\$18,526 -\$4,689	\$1,732,876 \$169,678	\$169,048 -\$198,062	\$39,37 \$59,33
5	Pioneers Medical Center	Centura neatur Chi	9 - West	40	CAH*	\$372,298	\$22,714	\$311,487	\$430,809	\$197,03
	San Luis Valley Health Regional Medical Center	San Luis Valley	8 - East	49	Rural	\$3,149,641	\$2,232,270	\$1,475,439	\$290,501	\$496,91
5	St. Anthony Summit Medical Center	Centura Health CHI	9 - West	35	Rural	\$92,108	\$116,488	\$5,724,016	\$5,233,353	\$5,736,60
Medium	UCHealth Broomfield Hospital	UCHealth	3 - Denver	40	Urban	\$1,293		\$3,721,975	\$5,776,155	\$460,98
e	UCHealth Longs Peak Hospital	UCHealth	6 - Greeley	51	Urban	\$727,505	-\$21,727	\$1,362,804	\$4,797,713	\$4,789,55
2	UCHealth Yampa Valley Medical Center	UCHealth	9 - West	39	Rural	\$426,596	\$179,769	\$1,233,317	\$2,665,918	\$1,482,15
	Vail Health Hospital		9 - West	58	Rural	\$149,130	\$81,339	\$3,156,993	\$13,751,227	\$19,94
	Valley View Hospital		9 - West	78	Rural	\$734,084	\$676,342	\$990,607	\$5,344,071	\$10,077,41
	Subtotal	Centura Health Adventist	1 Poulder	1031 114	Urban	\$13,885,572 \$727,937	\$4,470,454 -\$100,928	\$40,678,738 \$2,799,545	\$51,126,775 \$3,031,870	\$37,947,764 \$7,041,52
	Avista Adventist Hospital Boulder Community Health	Centura Health Adventist	1 - Boulder	167	Urban	\$12,696,094	\$2,660,733	\$9,893,944	\$269,739	\$667,80
	Children's Hospital Colorado	Children's Hospital CO	3 - Denver	465	Urban	\$12,070,074	\$2,000,755	\$7,075,744	\$47,054,179	<i>2007,00</i>
	Denver Health Medical Center		3 - Denver	555	Urban	\$6,889,127	\$1,269,034	\$17,731,541	\$198,328,474	\$67,778,73
	Good Samaritan Medical Center	SCL Health	1 - Boulder	234	Urban	\$946,378	\$305,415	\$3,242,621	\$5,657,107	\$1,194,06
	Littleton Adventist Hospital	Centura Health Adventist		231	Urban	\$914,284	-\$415,869	\$5,824,300	\$11,150,419	\$5,699,06
	Longmont United Hospital	Centura Health CHI	1 - Boulder	186		\$271,385	-\$154,059	\$4,989,127	\$4,859,997	\$9,907,85
-	Lutheran Medical Center	SCL Health	3 - Denver	362	Urban	\$418,283	\$284,247	\$4,760,376	\$22,309,152	\$1,083,83
beds)	McKee Medical Center	Banner Health	4 - Ft. Collins	115	Urban	\$883,531	\$256,494	\$3,065,935	\$7,987,272	\$158,71
ě.	North Colorado Medical Center	Banner Health	6 - Greeley	378	Urban	\$2,956,131	\$954,498	\$11,881,942	\$30,330,965	\$311,54
	North Suburban Medical Center Parker Adventist Hospital	HealthONE Centura Health Adventist	3 - Denver	157 170	Urban Urban	\$1,908,000	\$5,453,000	\$10,023,000 \$7,790,204	\$41,004,000 \$8,782,888	\$397,00
ore	Parker Adventist Hospital Parkview Medical Center	centura neattri Auventist	3 - Denver 7 - Pueblo	350	Urban Urban	\$796,561 \$1,117,534	-\$39,586 \$109,921	\$7,199,848	\$8,782,888 \$9,398,275	\$4,693,58 \$9,390,17
2	Penrose-St. Francis Health Services	Centura Health CHI	2 - Colorado Springs		Urban	\$6,979,020	\$2,021,057	\$11,055,783	\$17,712,686	\$31,760,83
E	Platte Valley Medical Center	SCL Health	3 - Denver	98	Urban	\$285,198	\$135,402	\$6,068,751	\$9,429,542	\$2,584,72
Ъ	Porter Adventist Hospital	Centura Health Adventist			Urban	\$2,696,913	-\$646,453	\$4,007,338	\$4,830,849	\$8,036,55
	Presbyterian/St. Luke's Medical Center	HealthONE	3 - Denver	680	Urban	\$2,209,000	\$8,706,000	\$7,423,000	\$14,926,000	\$564,00
(91	Rose Medical Center	HealthONE	3 - Denver	402	Urban				\$26,133,000	
0	Sky Ridge Medical Center	HealthONE	3 - Denver	284	Urban	\$1,106,000	\$2,727,000	\$10,354,000	\$12,780,000	\$492,00
Large	St. Anthony Hospital	Centura Health CHI	3 - Denver	237	Urban	\$2,908,375	-\$3,654,421	\$10,837,830	\$12,859,866	\$19,633,10
a	St. Anthony North Health Campus	Centura Health CHI SCL Health	3 - Denver 3 - Denver	100 400	Urban Urban	\$1,220,537	-\$339,282 \$2,015,959	\$6,488,157 \$5,671,482	\$10,238,460 \$74,486,506	\$9,321,22 \$473,36
_	St. Joseph Hospital St. Mary-Corwin Medical Center	Centura Health CHI	3 - Denver 7 - Pueblo	400	Urban Urban	\$1,147,263 \$1,485,733	-\$33,858	\$5,671,482 \$2,285,518	\$74,486,506 \$1,163,706	\$473,36 \$6,422,97
	St. Mary's Hospital & Medical Center, Inc.	SCL Health	5 - Grand Junction		Urban	\$1,904,408	\$1,454,793	\$8,208,621	\$24,821,021	\$4,157,78
	Swedish Medical Center	HealthONE	3 - Denver	408		\$4,239,000	\$7,640,000	\$18,655,000	\$52,289,000	\$571,00
	The Medical Center of Aurora	HealthONE	3 - Denver		Urban	\$4,291,000	\$7,447,000	\$20,229,000	\$54,625,000	\$565,00
	UCHealth Medical Center of the Rockies	UCHealth	4 - Ft. Collins	174	Urban	\$1,118,560	\$836,786	\$7,781,269	\$22,734,319	\$11,524,06
	UCHealth Memorial Hospital Central	UCHealth	2 - Colorado Springs	553	Urban	\$4,103,072	\$3,422,975	\$13,144,611	\$36,763,596	\$44,188,44
	UCHealth Poudre Valley Hospital	UCHealth	4 - Ft. Collins	255	Urban	\$1,871,121	\$1,029,999	\$6,067,887	\$20,944,128	\$9,399,51
	UCHealth University of Colorado Hospital	UCHealth	3 - Denver	699	Urban	\$10,170,646	\$5,946,150	\$20,422,588	\$64,860,902	\$63,179,69
	Children's Hospital Colorado Springs Subtotal	Children's Hospital CO	2 - Colorado Springs	99 9863	Urban	\$78,261,090	\$49,292,009	\$247,903,218	\$6,016,293	\$321,198,17
	Juniordi			7003					\$857,779,211	
_	Total			11621		\$97,428,563	\$55,560,988	\$306,987,369	\$941,677,134	\$371,318,00

pera	ting Expense Mix Fields					Patient Service	Patient Other	General/ Admin	Building & Major	Other	Unallocated
Size	Hospital	System	DOI	Beds		Expense	Expense	Expense	Equipment	Expense	Expense
	Animas Surgical Hospital		9 - West	12		\$16,700,704	\$1,295,343	\$6,473,595	\$6,415,269	\$882,464	\$
	Aspen Valley Hospital Banner Fort Collins Medical Center	Banner Health	9 - West 4 - Ft. Collins	25 23	CAH Urban	\$20,595,814	\$194,290	\$9,188,578	\$19,003,646 \$10,201,929	\$2,207,826 \$3,481,546	\$86,073,16 \$3,450,87
	Colorado Canyons Hospital and Medical Center		5 - Grand Junction	25	CAH				\$5,285,606		\$41,067,68
(SS	East Morgan County Hospital Estes Park Health	Banner Health	8 - East 4 - Ft. Collins	25 25	CAH CAH	\$17,540,216	\$169,925 \$328,455	\$7,879,493 \$191,069	\$3,082,014 \$5,640,898	\$3,466,406 \$3,422,820	\$43,104,79
or less)	Grand River Hospital District		9 - West	25	CAH	\$18,734,863	\$202,063	\$26,399,600	\$5,418,473	\$2,921,822	\$5,389,43
Ъ	Gunnison Valley Health		9 - West	24	CAH				\$4,084,907	\$545,004	\$40,716,66
<u>s</u>	Haxtun Hospital District Heart of the Rockies Regional Medical Center		8 - East 8 - East	25 25	CAH CAH	\$41,132,850	\$2,478,067	\$22,139,249	\$7,923,711	\$2,143,887	
beds	Keefe Memorial Health Service District		8 - East	25	CAH*				\$826,866		\$3,246,44
5	Kit Carson County Health Service District Lincoln Community Hospital		8 - East 8 - East	19 15	CAH* CAH*	\$10,633,211		\$7,244,995	\$750,756	\$355,214	
(25	Melissa Memorial Hospital		8 - East	15	CAH	\$10,055,211		<i>\$1,211,775</i>	\$1,947,887	\$581,576	\$15,699,92
=	Memorial Regional Health Middle Park Medical Center - Kremmling		9 - West 9 - West	25 23	CAH* CAH						
Small	Mt. San Rafael Hospital		8 - East	25	CAH*	\$3,872,139	\$7,468,031	\$1,137,089	\$1,248,893		\$20,221,76
	Pagosa Springs Medical Center		9 - West	11	CAH		62.040.075	62 022 202	\$3,387,279	\$1,389,717	\$30,793,90
Size Classification:	Prowers Medical Center Rangely District Hospital		8 - East 9 - West	25 25	CAH CAH*	\$17,239,790 \$10,717,462	\$3,860,975 \$1,142,379	\$3,037,707 \$2,241,581	\$2,479,975 \$2,462,580	\$5,890,755	
÷	Rio Grande Hospital		8 - East	17	CAH	\$14,832,732	\$6,780,678	\$913,569	\$3,801,179	\$47,200	\$
Ca	San Luis Valley Health Conejos County Hospital Sedgwick County Health Center	San Luis Valley	8 - East 8 - East	17 15	CAH CAH*	\$6,212,738	\$1,118,992	\$3,865,132	\$970,668 \$802,667	\$859,052	\$8,480,20
Ξ.	Southeast Colorado Hospital District		8 - East	23	CAH*	\$0,212,750	\$1,110,772	\$5,005,152	\$1,518,837	\$17,937,932	
ass	Southwest Health System, Inc.		9 - West	25	CAH			\$5,349,347	\$885,183		
ວັ	Spanish Peaks Regional Health Center St. Thomas More Hospital	Centura Health CHI	8 - East 8 - East	20 25	CAH* CAH	\$47,130,399	\$11,184,525	\$3,124,997	\$1,764,500 \$5,285,346	\$2,376,004	\$12,972,36
e,	St. Vincent General Hospital District		9 - West	25	CAH	\$5,367,540	\$287,220	\$4,273,480	\$952,970	\$341,139	
-Si	Sterling Regional MedCenter	Banner Health	8 - East	25		\$25,043,567	\$962,939	\$12,803,883	\$5,376,014 \$6,502,651	\$6,432,851	Ş
	UCHealth Grandview Hospital UCHealth Pikes Peak Regional Hospital	UCHealth UCHealth	2 - Colorado Springs 2 - Colorado Springs		Urban CAH	\$22,558,923 \$14,540,853	\$5,769,860 \$2,062,556	\$4,310,840 \$3,637,392	\$2,865,376		\$
	Weisbrod Memorial County Hospital		8 - East	25	CAH*				\$472,590	\$8,206,336	
	Wray Community District Hospital Yuma District Hospital		8 - East 8 - East	16 15					\$1,057,261	\$22,901,411	
	Subtotal		<u>o Eust</u>	727	Crar	\$292,853,800	\$45,306,297	\$124,211,597	\$112,415,932	\$86,390,962	\$311,217,22
	Arkansas Valley Regional Medical Center		8 - East	55	CAH	\$3,660,324	\$7,275,766	\$1,704,049	\$5,089,882		\$20,814,19
<u>.</u>	Castle Rock Adventist Hospital Colorado Plains Medical Center	Centura Health Adventist	3 - Denver 8 - East	55 50	Urban Rural	\$83,861,617 \$12,979,826	\$13,746,841 \$9,516,033	\$4,222,403 \$9,855,338	\$14,307,724 \$1,906,461	\$1,284,845	
beds)	Community Hospital		5 - Grand Junction	44	Urban				\$17,616,331	\$8,585,265	\$141,793,39
å	Delta County Memorial Hospital Mercy Regional Medical Center	Centura Health CHI	9 - West 9 - West	49 82	Rural Rural	\$161,855,516	\$25,048,238	\$82,649,919 \$7,678,809	\$6,439,656 \$16,494,831		
8	Montrose Memorial Hospital	centara neatar em	9 - West	75	Rural	\$54,842,059	\$16,231,580	\$41,964,351	\$5,173,752		\$
(26-90	National Jewish Health	Conturn Health CHI	3 - Denver 3 - Denver	46 48	Urban	\$120,248,830	\$2,799,070	\$52,308,855	\$13,853,897	\$93,633,742	\$
5	OrthoColorado Hospital Pioneers Medical Center	Centura Health CHI	9 - West	48	Urban CAH*	\$47,645,900	\$6,579,812	\$8,232,667	\$3,392,728 \$4,572,035	\$21,050,809	\$4,001,71
ε	San Luis Valley Health Regional Medical Center		8 - East	49	Rural				\$7,562,757	\$7,010,226	\$74,194,00
Medium	St. Anthony Summit Medical Center UCHealth Broomfield Hospital	Centura Health CHI UCHealth	9 - West 3 - Denver	35 40	Rural Urban	\$54,933,840 \$24,334,547	\$14,269,144 \$5,143,376	\$3,957,548 \$5,489,238	\$9,772,452 \$10,885,723		Ş
e	UCHealth Longs Peak Hospital	UCHealth	6 - Greeley	51	Urban	\$74,663,749	\$19,085,042	\$12,838,898	\$16,763,591		
2	UCHealth Yampa Valley Medical Center Vail Health Hospital	UCHealth	9 - West 9 - West	39 58	Rural Rural	\$68,643,446	\$7,751,988	\$14,620,066	\$11,807,849	\$911	\$
	Valley View Hospital		9 - West	78		\$73,856,839	\$25,919,890	\$37,982,163	\$35,789,553 \$26,423,915	\$163,558,405	\$72,808,01
	Subtotal			1031		\$803,335,700	\$157,488,163	\$290,015,033	\$210,660,911	\$295,124,203	\$313,611,32
	Avista Adventist Hospital Boulder Community Health	Centura Health Adventist	1 - Boulder 1 - Boulder	114 167		\$107,156,365 \$183,077,927	\$17,268,811 \$39,682,180	\$5,935,323 \$29,785,475	\$11,079,431 \$45,739,510	\$71,067,211	
	Children's Hospital Colorado	Children's Hospital CO	3 - Denver	465	Urban	\$741,054,262	\$90,727,787	\$148,086,971	\$122,116,226	\$58,756,725	\$
	Denver Health Medical Center Good Samaritan Medical Center	SCL Health	3 - Denver	555 234		\$523,402,500 \$159,885,475	\$12,653,651	\$331,926,142 \$35,028,165	\$91,542,040 \$13,634,032	\$114,409,996	s
	Littleton Adventist Hospital	Centura Health Adventist	1 - Boulder 3 - Denver		Urban Urban	\$193,802,299	\$64,322,633 \$35,728,021	\$13,770,685	\$31,485,348		¢
	Longmont United Hospital	Centura Health CHI	1 - Boulder	186	Urban	\$103,458,240	\$23,677,372	\$10,289,363	\$18,435,178		
(s	Lutheran Medical Center McKee Medical Center	SCL Health Banner Health	3 - Denver 4 - Ft. Collins	362 115	Urban Urban	\$207,112,687 \$61,003,997	\$69,250,862 \$1,133,277	\$53,602,000 \$27,882,313	\$19,706,820 \$12,759,393	\$19,504,523	\$
beds)	North Colorado Medical Center	Banner Health	6 - Greeley	378	Urban	\$176,487,787	\$4,153,028	\$70,958,145	\$48,521,512	\$51,050,762	
٩	North Suburban Medical Center Parker Adventist Hospital	HealthONE Centura Health Adventist	3 - Denver	157 170	Urban Urban	\$84,574,000 \$188,471,346	\$4,688,000 \$31,971,592	\$41,896,000 \$10,998,637	\$17,253,000 \$32,415,798	\$29,061,000	
ore	Parkview Medical Center	Centura meator Adventisc	7 - Pueblo	350	Urban	\$186,565,663	\$22,629,270	\$129,542,263	\$16,980,000	\$43,012,555	Ş
Ĕ	Penrose-St. Francis Health Services	Centura Health CHI	2 - Colorado Springs		Urban	\$471,475,243	\$111,624,424	\$32,471,560	\$53,403,616		
P	Platte Valley Medical Center Porter Adventist Hospital	SCL Health Centura Health Adventist	3 - Denver 3 - Denver	98 368	Urban Urban	\$65,725,114 \$239,147,563	\$37,875,837 \$35,867,540	\$17,266,830 \$15,352,862	\$9,020,033 \$28,248,812		Ş
	Presbyterian/St. Luke's Medical Center	HealthONE	3 - Denver	680	Urban	\$247,566,000	\$22,334,000	\$98,691,000	\$51,566,000	\$55,411,000	
(91	Rose Medical Center Sky Ridge Medical Center	HealthONE HealthONE	3 - Denver 3 - Denver		Urban Urban	\$136,541,000 \$188,515,000	\$7,428,000 \$9,693,000	\$65,464,000 \$85,748,000	\$33,887,000 \$38,446,000	\$37,810,000 \$48,608,000	
٩,	St. Anthony Hospital	Centura Health CHI	3 - Denver		Urban	\$270,757,217	\$64,920,819	\$14,375,493	\$41,128,119	\$48,008,000	
Large	St. Anthony North Health Campus	Centura Health CHI	3 - Denver	100	Urban	\$125,760,332	\$30,501,811	\$10,638,366	\$22,669,952		
Ľ	St. Joseph Hospital St. Mary-Corwin Medical Center	SCL Health Centura Health CHI	3 - Denver 7 - Pueblo		Urban Urban	\$309,160,805 \$99,442,425	\$104,799,098 \$19,891,526	\$75,999,397 \$5,540,925	\$38,057,403 \$13,495,764		
	St. Mary's Hospital & Medical Center, Inc.	SCL Health	5 - Grand Junction	346	Urban	\$216,852,698	\$102,648,201	\$49,017,117	\$27,949,376		
	Swedish Medical Center	HealthONE	3 - Denver		Urban	\$262,278,000	\$16,783,000	\$104,214,000	\$53,021,000	\$68,950,000	
	The Medical Center of Aurora UCHealth Medical Center of the Rockies	HealthONE UCHealth	3 - Denver 4 - Ft. Collins		Urban Urban	\$182,184,000 \$332,055,496	\$13,721,000 \$42,623,716	\$79,241,000 \$50,234,590	\$36,862,000 \$30,071,851	\$55,861,000	
	UCHealth Memorial Hospital Central	UCHealth	2 - Colorado Springs	553	Urban	\$595,272,582	\$99,679,651	\$90,150,006	\$62,562,986		:
	UCHealth Poudre Valley Hospital UCHealth University of Colorado Hospital	UCHealth UCHealth	4 - Ft. Collins 3 - Denver	255	Urban Urban	\$399,517,854 \$1,290,513,759	\$54,567,361 \$234,115,267	\$46,520,988 \$165,069,099	\$39,084,827 \$120,379,646	\$2,079,089	
	Children's Hospital Colorado Springs		2 - Colorado Springs	99		\$61,309,953	\$2,709,280	\$21,208,219	\$7,766,646		4
	Subtotal			9863		\$8,410,127,588	\$1,429,670,018	\$1,936,904,935	\$1,189,289,319	\$655,581,862	( )
	Total			11621			\$1,632,464,478 ospitals have a Fro	\$2,351,131,565	\$1,512,366,161	\$1,037,097,027	\$624,828,

## Bad Debt Costs by Payer Type 2019

DOI	Hospital	System	Size	Beds	Medicare	Medicaid	Commercial	Self Pay	CICP/Other
	Avista Adventist Hospital	Centura Health Adventist	Large	114	\$164,164	-\$22,761	\$631,351	\$683,745	\$5,271
	Boulder Community Health	CCL Uselah	Large	167	\$1,305,896	\$273,678	\$1,017,672	\$27,745	\$68,689
1 - Boulder 1 - Boulder	Good Samaritan Medical Center Longmont United Hospital	SCL Health Centura Health CHI	Large Large	234 186	\$83,039 \$65,336	\$28,836 -\$37,090	\$402,872 \$1,201,139	\$231,387 \$1,170,051	\$182,530 -\$35,323
Total	zongmont omted nospital	dentara ricatar orn	20150	701	\$1,618,434	\$242,663	\$3,253,034	\$2,112,927	\$221,166
	Children's Hospital Colorado Springs	Children's Hospital CO	Large	99	45		¢(2,000	\$1,567,550	
	UCHealth Grandview Hospital UCHealth Pikes Peak Regional Hospital	UCHealth UCHealth	Small Small	22 15	\$5 \$328		\$62,980 \$12,870	\$79,430 \$159,064	\$514 \$0
	Penrose-St. Francis Health Services	Centura Health CHI	Large	522	\$1,339,119	\$387,796	\$2,121,360		\$492,320
	UCHealth Memorial Hospital Central	UCHealth	Large	553	\$686,206	\$456,413	\$1,819,311	\$5,683,902	\$340,054
Total 3 - Denver	UCHealth Broomfield Hospital	UCHealth	Medium	<u>1112</u> 40	\$2,025,659 \$12	\$844,209	\$4,016,520		\$832,888 \$1,155
	Castle Rock Adventist Hospital	Centura Health Adventist	Medium	55	\$36,816	-\$21,560	\$147,592 \$837,019	\$822,593	\$22,637
	National Jewish Health		Medium	46	\$505,985	\$12,302	\$1,134,866	\$112,257	\$21,529
	OrthoColorado Hospital	Centura Health CHI	Medium	48	\$101,157	-\$829	\$29,992	-\$35,009	\$297
	Children's Hospital Colorado Denver Health Medical Center	Children's Hospital CO	Large	465 555	\$2,473,370	\$455,615	\$6,366,069	\$6,519,234 \$23,245,099	\$2,929,837
3 - Denver 3 - Denver	Littleton Adventist Hospital	Centura Health Adventist	Large Large	231	\$167,874	-\$76,359	\$1,069,415		-\$19,515
	Lutheran Medical Center	SCL Health	Large	362	\$3,249	\$52,324	\$564,949	\$1,115,756	\$181,470
	North Suburban Medical Center	HealthONE	Large	157	\$176,469	\$2,444	\$776,952	\$1,230,492	\$36,858
	Parker Adventist Hospital	Centura Health Adventist SCL Health	Large	170 98	\$161,374	-\$8,020	\$1,578,209	\$1,779,316	-\$71,704
	Platte Valley Medical Center Porter Adventist Hospital	Centura Health Adventist	Large Large	368	\$80,701 \$608,500	\$42,904 -\$145,858	\$1,885,941 \$904,170	\$918,465 \$1,089,977	\$694,979 -\$37,008
	Presbyterian/St. Luke's Medical Center	HealthONE	Large	680	\$245,409	\$6,560	\$817,361	\$695,929	\$42,977
	Rose Medical Center	HealthONE	Large	402				\$1,593,874	
	Sky Ridge Medical Center	HealthONE	Large	284	\$95,074	6744 704	\$588,510		\$41,169
	St. Anthony Hospital St. Anthony North Health Campus	Centura Health CHI Centura Health CHI	Large Large	237 100	\$566,476 \$243,122	-\$711,786 -\$67,583	\$2,110,927 \$1,292,395	\$2,504,767 \$2,039,429	\$92,788 -\$60,052
	St. Joseph Hospital	SCL Health	Large	400	\$117,832	\$59,087	\$714,327	\$450,082	\$68,106
3 - Denver	Swedish Medical Center	HealthONE	Large	408	\$427,808	\$8,162	\$1,354,548	\$1,531,565	\$51,091
3 - Denver 3 - Denver	The Medical Center of Aurora	HealthONE	Large	346	\$438,728	\$5,476	\$1,779,326		\$62,170 \$220,402
3 - Denver Total	UCHealth University of Colorado Hospital	UCHealth	Large	699 6238	\$1,038,025 \$7,487,982	\$415,825 \$28,705	\$2,819,966 \$26,772,535		\$220,402 \$4,279,186
	Banner Fort Collins Medical Center	Banner Health	Small	23	\$82,246	\$15,878	\$719,827	\$266,613	\$45,943
4 - Ft. Collins	Estes Park Health		Small	25	\$45,348	\$6,478	\$323,914	\$226,740	\$45,348
	McKee Medical Center	Banner Health	Large	115	\$252,816	\$75,404	\$854,881	\$350,340	\$40,624
	UCHealth Medical Center of the Rockies UCHealth Poudre Valley Hospital	UCHealth UCHealth	Large Large	174 255	\$249,499 \$396,871	\$179,844 \$258,334	\$1,659,421 \$1,279,791	\$2,979,905 \$3,141,997	\$54,038 \$63,651
Total	ocheatth Poddre Valley Hospital	ocheatth	Laige	592	\$1,026,781	\$535,938	\$4,837,834	\$6,965,595	\$249,604
5 - Grand Junction	Colorado Canyons Hospital and Medical Center		Small	25	\$253,353	\$7,038	\$147,789	\$295,578	1
	Community Hospital		Medium	44	\$872,763		\$1,454,604	\$905,087	
5 - Grand Junction Total	St. Mary's Hospital & Medical Center, Inc.	SCL Health	Large	346 415	\$308,547 \$1,434,662	\$122,360 \$129,397	\$1,443,963 \$3,046,357	\$2,022,584 \$3,223,250	\$579,080 \$579,080
	UCHealth Longs Peak Hospital	UCHealth	Medium	51	5/28/2499	\$127,377	\$215,379	\$1,007,009	\$079,080
	North Colorado Medical Center	Banner Health	Large	378	\$797,611	\$285,200	\$3,358,950	\$1,199,981	\$92,060
Total				479	\$1,016,542	\$285,200	\$3,574,328	\$2,206,989	\$92,060
	Parkview Medical Center	Centura Health CHI	Large	350 408	\$189,950 \$300,575	\$18,684 -\$6,850	\$1,223,776 \$462,378		\$84,076 -\$1,753
Total	St. Mary-Corwin Medical Center		Large	758	\$490,525	\$11,834	\$462,376	\$1,832,875	\$82,323
	Arkansas Valley Regional Medical Center		Medium	55	\$58,021	\$16,586	\$1,300,876		\$47,435
	East Morgan County Hospital	Banner Health	Small	25	\$89,498	\$40,593	\$393,411	\$36,043	\$41,876
	Haxtun Hospital District Heart of the Rockies Regional Medical Center		Small Small	25 25	\$50,548	\$5,347	\$331,661	\$636,706	\$16,332
	Keefe Memorial Health Service District		Small	25	\$34,068	,,,,,,,,,,,,,,,,,,,,,,,,,,,,,,,,,,,,,,	\$34,068		210,332
	Kit Carson County Health Service District		Small	19				,	
	Lincoln Community Hospital		Small	15			\$467,185		\$113,257
	Melissa Memorial Hospital		Small	15 25	\$324,039	\$149,556	\$535,910	\$673,254 \$236,797	
	Mt. San Rafael Hospital Prowers Medical Center		Small Small	25	\$59,699	\$3,829	\$120,449		\$540
	Rio Grande Hospital		Small	17	\$5,167	<i>+-,</i>	\$249,578		\$41,208
8 - East	San Luis Valley Health Conejos County Hospital	San Luis Valley	Small	17	\$90,497	\$51,480	\$22,399	\$8,671	\$7,586
	Sedgwick County Health Center Southeast Colorado Hospital District		Small Small	15 23	\$59,974	\$21,809	\$158,113	\$305,322	
	Spanish Peaks Regional Health Center		Small	23	-\$8,743 \$15,727	\$102,100 \$2,018	\$5,948 \$35,275	\$43,680 \$65,517	\$6,792
8 - East	St. Thomas More Hospital	Centura Health CHI	Small	25	\$153,372	\$55,605	\$456,456		\$42,283
	Sterling Regional MedCenter	Banner Health	Small	25	\$232,452	\$67,225	\$378,719		\$25,464
	Weisbrod Memorial County Hospital		Small	25	6427.240	CAD 707	6540	\$729.240	\$27,816
	Wray Community District Hospital Yuma District Hospital		Small Small	16 15	\$127,340	\$42,707	\$513	\$738,269	\$161
8 - East	Colorado Plains Medical Center		Medium	50	\$389,941	\$255,121	\$284,159	\$50,817	\$58,076
8 - East	San Luis Valley Health Regional Medical Center	San Luis Valley	Medium	49	\$872,983	\$618,716	\$408,946	\$80,518	\$137,728
				551	\$2,554,581	\$1,432,691	\$5,183,665		\$566,554
Total	Animos Surgios Hennits'		Cmc <sup>11</sup>						\$1,903
9 - West	Animas Surgical Hospital Aspen Valley Hospital		Small Small	12 25	\$12,613 \$96.874	\$15,777 \$10,049	\$136,953 \$1,250,753		\$47 581
9 - West 9 - West	Animas Surgical Hospital Aspen Valley Hospital Grand River Hospital District		Small Small Small	12 25 25	\$12,613 \$96,874 \$13,435	\$15,777 \$10,049 \$22,563	\$136,953 \$1,250,753 \$54,042	\$1,425,630	\$47,581 \$6,582
9 - West 9 - West 9 - West 9 - West	Aspen Valley Hospital Grand River Hospital District Gunnison Valley Health		Small Small Small	25 25 24	\$96,874	\$10,049	\$1,250,753	\$1,425,630 \$2,478,288	
9 - West 9 - West 9 - West 9 - West 9 - West	Aspen Valley Hospital Grand River Hospital District Gunnison Valley Health Memorial Regional Health		Small Small Small Small	25 25 24 25	\$96,874 \$13,435	\$10,049 \$22,563	\$1,250,753 \$54,042	\$1,425,630 \$2,478,288	
9 - West 9 - West 9 - West 9 - West 9 - West 9 - West	Aspen Valley Hospital Grand River Hospital District Gunnison Valley Health Memorial Regional Health Middle Park Medical Center - Kremmling		Small Small Small Small Small	25 25 24 25 23	\$96,874 \$13,435	\$10,049 \$22,563	\$1,250,753 \$54,042	\$1,425,630 \$2,478,288	\$6,582
9 - West 9 - West 9 - West 9 - West 9 - West 9 - West 9 - West	Aspen Valley Hospital Grand River Hospital District Gunnison Valley Health Memorial Regional Health		Small Small Small Small	25 25 24 25 23 11	\$96,874 \$13,435	\$10,049 \$22,563	\$1,250,753 \$54,042	\$1,425,630 \$2,478,288 \$470,297	
9 - West 9 - West	Aspen Valley Hospital Grand River Hospital District Gunnison Valley Health Memorial Regional Health Middle Park Medical Center - Kremmling Pagosa Springs Medical Center		Small Small Small Small Small Small	25 25 24 25 23 11 40 25	\$96,874 \$13,435 \$18,812	\$10,049 \$22,563 \$9,406	\$1,250,753 \$54,042 \$442,079	\$1,425,630 \$2,478,288 \$470,297	\$6,582 \$1,835,277
9 - West 9 - West	Aspen Valley Hospital Grand River Hospital District Gunnison Valley Health Memorial Regional Health Middle Park Medical Center - Kremmling Pagosa Springs Medical Center Pioneers Medical Center Rangely District Hospital Southwest Health System, Inc.		Small Small Small Small Small Medium Small Small	25 25 24 25 23 11 40 25 25	\$96,874 \$13,435 \$18,812 \$724	\$10,049 \$22,563 \$9,406 \$19,232	\$1,250,753 \$54,042 \$442,079 \$263,726	\$1,425,630 \$2,478,288 \$470,297 \$296,510	\$6,582 \$1,835,277
9 - West 9 - West	Aspen Valley Hospital Grand River Hospital District Gunnison Valley Health Memorial Regional Health Middle Park Medical Center - Kremmling Pagosa Springs Medical Center Pioneers Medical Center Rangely District Hospital Southwest Health System, Inc. St. Vincent General Hospital District		Small Small Small Small Small Medium Small Small Small	25 25 24 25 23 11 40 25 25 25 25	\$96,874 \$13,435 \$18,812 \$724 \$335,746	\$10,049 \$22,563 \$9,406 \$19,232 \$298,441	\$1,250,753 \$54,042 \$442,079 \$263,726 \$522,272	\$1,425,630 \$2,478,288 \$470,297 \$296,510 \$87,045	\$6,582 \$1,835,277 \$166,823
9 - West 9 - West	Aspen Valley Hospital Grand River Hospital District Gunnison Valley Health Memorial Regional Health Middle Park Medical Center - Kremmling Pagosa Springs Medical Center Pioneers Medical Center Rangely District Hospital Southwest Health System, Inc. St. Vincent General Hospital District Delta County Memorial Hospital	Centura Health CHI	Small Small Small Small Small Medium Small Small Small Medium	25 25 24 25 23 11 40 25 25 25 25 49	\$96,874 \$13,435 \$18,812 \$724 \$335,746 \$515,329	\$10,049 \$22,563 \$9,406 \$19,232 \$298,441 \$171,776	\$1,250,753 \$54,042 \$442,079 \$263,726 \$522,272 \$229,035	\$1,425,630 \$2,478,288 \$470,297 \$296,510 \$87,045 \$28,629	\$6,582 \$1,835,277 \$166,823 \$9,543
9 - West 9 - West	Aspen Valley Hospital Grand River Hospital District Gunnison Valley Health Memorial Regional Health Middle Park Medical Center - Kremmling Pagosa Springs Medical Center Pioneers Medical Center Rangely District Hospital Southwest Health System, Inc. St. Vincent General Hospital District	Centura Health CHI	Small Small Small Small Small Medium Small Small Small	25 25 24 25 23 11 40 25 25 25 25	\$96,874 \$13,435 \$18,812 \$724 \$335,746	\$10,049 \$22,563 \$9,406 \$19,232 \$298,441	\$1,250,753 \$54,042 \$442,079 \$263,726 \$522,272	\$1,425,630 \$2,478,288 \$470,297 \$296,510 \$87,045 \$28,629 \$549,406	\$6,582 \$1,835,277 \$166,823
9 - West 9 - West	Aspen Valley Hospital Grand River Hospital District Gunnison Valley Health Memorial Regional Health Middle Park Medical Center - Kremmling Pagosa Springs Medical Center Rangely District Hospital Southwest Health System, Inc. St. Vincent General Hospital District Delta County Memorial Hospital Mercy Regional Medical Center Montrose Memorial Hospital St. Anthony Summit Medical Center	Centura Health CHI	Small Small Small Small Small Medium Small Small Medium Medium Medium	25 25 24 25 23 11 40 25 25 25 25 25 49 82 75 35	\$96,874 \$13,435 \$18,812 \$724 \$335,746 \$515,329 \$183,463 \$194,220 \$25,729	\$10,049 \$22,563 \$9,406 \$19,232 \$298,441 \$171,776 -\$133,208	\$1,250,753 \$54,042 \$442,079 \$263,726 \$522,272 \$229,035 \$1,343,050 \$277,907 \$1,598,917	\$1,425,630 \$2,478,288 \$470,297 \$296,510 \$87,045 \$28,629 \$549,406 \$976,286 \$1,461,858	\$6,582 \$1,835,277 \$166,823 \$9,543 \$34,451 \$79,155 \$58,478
9 - West 9 - West	Aspen Valley Hospital Grand River Hospital District Gunnison Valley Health Memorial Regional Health Middle Park Medical Center - Kremmling Pagosa Springs Medical Center Pioneers Medical Center Rangely District Hospital Southwest Health System, Inc. St. Vincent General Hospital District Delta County Memorial Hospital Mercy Regional Medical Center Montrose Memorial Hospital St. Anthony Summit Medical Center		Small Small Small Small Small Medium Small Small Small Medium Medium Medium	25 25 24 25 23 11 40 25 25 25 25 25 25 25 25 25 35 35 39	\$96,874 \$13,435 \$18,812 \$724 \$335,746 \$515,329 \$183,463 \$194,220 \$25,729 \$213,218	\$10,049 \$22,563 \$9,406 \$19,232 \$298,441 \$171,776 \$133,208 \$48,742 \$32,539	\$1,250,753 \$54,042 \$442,079 \$263,726 \$522,272 \$229,035 \$1,343,050 \$277,907 \$1,598,917 \$408,581	\$1,425,630 \$2,478,288 \$470,297 \$296,510 \$87,045 \$28,629 \$549,406 \$976,286 \$1,461,858 \$705,655	\$6,582 \$1,835,277 \$166,823 \$9,543 \$34,451 \$79,155 \$58,478 \$46,814
9 - West 9 - West	Aspen Valley Hospital Grand River Hospital District Gunnison Valley Health Memorial Regional Health Middle Park Medical Center - Kremmling Pagosa Springs Medical Center Rangely District Hospital Southwest Health System, Inc. St. Vincent General Hospital District Delta County Memorial Hospital Mercy Regional Medical Center Montrose Memorial Hospital St. Anthony Summit Medical Center	Centura Health CHI	Small Small Small Small Small Medium Small Small Medium Medium Medium	25 25 24 25 23 11 40 25 25 25 25 25 49 82 75 35	\$96,874 \$13,435 \$18,812 \$724 \$335,746 \$515,329 \$183,463 \$194,220 \$25,729	\$10,049 \$22,563 \$9,406 \$19,232 \$298,441 \$171,776 -\$133,208 \$48,742	\$1,250,753 \$54,042 \$442,079 \$263,726 \$522,272 \$229,035 \$1,343,050 \$277,907 \$1,598,917	\$1,425,630 \$2,478,288 \$470,297 \$296,510 \$87,045 \$28,629 \$549,406 \$976,286 \$1,461,858	\$6,582 \$1,835,277 \$166,823 \$9,543 \$34,451 \$79,155 \$58,478

## Bad Debt Charges by Payer Type 2019

DOI	Hospital	System	Size	Beds	Medicare	Medicaid	Commercial	Self Pay	CICP/Other
	Avista Adventist Hospital	Centura Health Adventist	Large	114	\$727,937	-\$100,928	\$2,799,545	\$3,031,870	\$23,372
	Boulder Community Health	CCL Uselth	Large	167	\$6,042,779	\$1,266,391	\$4,709,080		\$317,844
	Good Samaritan Medical Center Longmont United Hospital	SCL Health Centura Health CHI	Large Large	234 186	\$451,544 \$271,385	\$156,806 -\$154,059	\$2,190,725 \$4,989,127	\$1,258,228 \$4,859,997	\$992,556 -\$146,721
Total				701	\$7,493,644	\$1,168,210	\$14,688,477	\$9,278,479	\$1,187,051
	Children's Hospital Colorado Springs UCHealth Grandview Hospital	Children's Hospital CO UCHealth	Large Small	99 22	1/21/1900		\$242,983	\$4,672,918 \$306,452	\$1,984
	UCHealth Pikes Peak Regional Hospital	UCHealth	Small	15	\$707		\$27,721	\$342,624	-\$1
	Penrose-St. Francis Health Services	Centura Health CHI	Large	522	\$6,979,020	\$2,021,057	\$11,055,783		\$2,565,800
2 - Colorado Springs Total	UCHealth Memorial Hospital Central	UCHealth	Large	553 1112	\$3,311,169 \$10,290,917	\$2,202,345 \$4,223,402	\$8,778,775 \$20,105,262		\$1,640,873 \$4,208,656
	UCHealth Broomfield Hospital	UCHealth	Medium	40	1/23/1900	<i>Q</i> -1,223,-102	\$284,440		\$2,226
	Castle Rock Adventist Hospital	Centura Health Adventist	Medium	55	\$159,458	-\$93,382	\$3,625,325		\$98,047
	National Jewish Health OrthoColorado Hospital	Centura Health CHI	Medium Medium	46 48	\$761,967 \$572,298	\$18,526 -\$4,689	\$1,709,004 \$169,678		\$32,420 \$1,678
3 - Denver	Children's Hospital Colorado	Children's Hospital CO	Large	465				\$17,654,929	
	Denver Health Medical Center	Conturo Health Advantiat	Large	555	\$6,889,127	\$1,269,034	\$17,731,541		\$8,160,535 -\$106,284
	Littleton Adventist Hospital Lutheran Medical Center	Centura Health Adventist SCL Health	Large Large	231 362	\$914,284 \$16,864	-\$415,869 \$271,608	\$5,824,300 \$2,932,595		\$941,994
3 - Denver	North Suburban Medical Center	HealthONE	Large	157	\$1,805,000	\$25,000	\$7,947,000	\$12,586,000	\$377,000
	Parker Adventist Hospital Platte Valley Medical Center	Centura Health Adventist SCL Health	Large Large	170 98	\$796,561 \$234,733	-\$39,586 \$124,795	\$7,790,204 \$5,485,594		-\$353,938 \$2,021,471
	Porter Adventist Hospital	Centura Health Adventist	Large	368	\$2,696,913	-\$646,453	\$4,007,338		-\$164,023
	Presbyterian/St. Luke's Medical Center	HealthONE	Large	680	\$1,833,000	\$49,000	\$6,105,000		\$321,000
	Rose Medical Center Sky Ridge Medical Center	HealthONE HealthONE	Large Large	402 284	\$963,000		\$5,961,000	\$13,618,000 \$2,743,000	\$417,000
3 - Denver	St. Anthony Hospital	Centura Health CHI	Large	237	\$2,908,375	-\$3,654,421	\$10,837,830	\$12,859,866	\$476,388
	St. Anthony North Health Campus	Centura Health CHI	Large	100	\$1,220,537	-\$339,282	\$6,488,157		-\$301,476
	St. Joseph Hospital Swedish Medical Center	SCL Health HealthONE	Large Large	400 408	\$608,504 \$4,036,000	\$305,137 \$77,000	\$3,688,902 \$12,779,000		\$351,710 \$482,000
3 - Denver	The Medical Center of Aurora	HealthONE	Large	346	\$3,846,000	\$48,000	\$15,598,000	\$19,141,000	\$545,000
	UCHealth University of Colorado Hospital	UCHealth	Large	699	\$5,138,214	\$2,058,328	\$13,958,799		\$1,090,990
Total 4 - Ft. Collins	Banner Fort Collins Medical Center	Banner Health	Small	6238 23	\$35,400,857 11/2/2420	-\$947,254 \$36,725	\$132,923,707 \$1,664,944		\$14,393,737 \$106,265
4 - Ft. Collins	Estes Park Health		Small	25	\$79,118	\$11,303	\$565,126	\$395,588	\$79,118
	McKee Medical Center UCHealth Medical Center of the Rockies	Banner Health UCHealth	Large Large	115 174	\$834,235 \$899,067	\$248,817 \$648,067	\$2,820,910 \$5,979,707		\$134,050 \$194,724
	UCHealth Poudre Valley Hospital	UCHealth	Large	255	\$1,357,753	\$883,796	\$4,378,345		\$174,724
Total				592	\$3,360,407	\$1,828,708	\$15,409,032		\$731,916
	Colorado Canyons Hospital and Medical Center Community Hospital		Small Medium	25 44	\$587,072 \$2,787,566	\$16,308	\$342,459 \$4,645,944		
	St. Mary's Hospital & Medical Center, Inc.	SCL Health	Large	346	\$1,035,843	\$410,782	\$4,847,628		\$1,944,068
Total	UCU as the Learner Deads Linear its I	UCUsett	Ma diama	415	\$4,410,481	\$427,090	\$9,836,030		\$1,944,068
	UCHealth Longs Peak Hospital North Colorado Medical Center	UCHealth Banner Health	Medium Large	51 378	3/7/3779 \$2,669,418	\$954,498	\$675,222 \$11,241,616		\$1 \$308,103
Total				479	\$3,355,776	\$954,498	\$11,916,838	\$7,173,072	\$308,104
	Parkview Medical Center St. Mary-Corwin Medical Center	Centura Health CHI	Large Large	350 408	\$1,117,534 \$1,485,733	\$109,921 -\$33,858	\$7,199,848 \$2,285,518		\$494,646 -\$8,664
Total	st. mary commination conten	centura neaten en	Luige	758	\$2,603,266	\$76,064	\$9,485,366		\$485,982
	Arkansas Valley Regional Medical Center	Devery live lak	Medium	55	\$126,205	\$36,078	\$2,829,612		\$103,179
	East Morgan County Hospital Haxtun Hospital District	Banner Health	Small Small	25 25	\$162,996	\$73,929	\$716,491	\$65,643	\$76,266
8 - East	Heart of the Rockies Regional Medical Center		Small	25	\$110,002	\$11,636	\$721,763		\$35,541
	Keefe Memorial Health Service District Kit Carson County Health Service District		Small Small	25 19	\$62,239		\$62,239	\$290,450	
	Lincoln Community Hospital		Small	15			\$727,120	\$1,300,002	\$176,272
8 - East	Melissa Memorial Hospital		Small	15				\$957,240	
	Mt. San Rafael Hospital Prowers Medical Center		Small Small	25 25	\$795,408 \$91,055	\$367,111 \$5,839	\$1,315,482 \$183,712		\$823
	Rio Grande Hospital		Small	17	\$8,311	\$5,057	\$401,450		\$66,284
	San Luis Valley Health Conejos County Hospital	San Luis Valley	Small	17	\$151,297	\$86,067	\$37,447		\$12,682
	Sedgwick County Health Center Southeast Colorado Hospital District		Small Small	15 23	\$94,750 -\$10,806	\$34,455 \$126,194	\$249,796 \$7,352		
8 - East	Spanish Peaks Regional Health Center		Small	20	\$27,523	\$3,531	\$61,733	\$114,659	\$11,886
	St. Thomas More Hospital	Centura Health CHI Bapper Health	Small	25	\$539,877	\$195,731	\$1,606,751	\$899,788	\$148,839 \$60,784
	Sterling Regional MedCenter Weisbrod Memorial County Hospital	Banner Health	Small Small	25 25	\$554,882	\$160,473	\$904,034	\$392,086	\$60,784 \$26,912
8 - East	Wray Community District Hospital		Small	16	\$196,439	\$65,881	\$792	\$1,138,882	\$249
	Yuma District Hospital Colorado Plains Medical Center		Small Medium	15 50	\$1,455,076	\$951,991	\$1,060,348	\$189,624	\$212,844
	San Luis Valley Health Regional Medical Center	San Luis Valley	Medium	49	\$2,056,593	\$1,457,585	\$963,404		\$324,463
Total				551	\$6,421,847	\$3,576,502	\$11,849,526	\$10,370,313	\$1,257,024
	Animas Surgical Hospital Aspen Valley Hospital		Small Small	12 25	\$47,581 \$128,993	\$59,515 \$13,381	\$516,622 \$1,665,440		\$7,179 \$63,356
9 - West	Grand River Hospital District		Small	25	\$26,667	\$44,785	\$107,266	\$4,919,091	\$13,064
	Gunnison Valley Health		Small	24	\$40,634	\$20,317	\$954,891	\$1,015,842	
				25					
9 - West	Memorial Regional Health Middle Park Medical Center - Kremmling		Small Small	23					
9 - West	Memorial Regional Health Middle Park Medical Center - Kremmling Pagosa Springs Medical Center		Small Small	11					\$3,470,959
9 - West 9 - West	Memorial Regional Health Middle Park Medical Center - Kremmling Pagosa Springs Medical Center Pioneers Medical Center		Small Small Medium	11 40	\$855	\$22,714	\$311,487	\$350,208	\$3,470,959 \$197,035
9 - West 9 - West 9 - West	Memorial Regional Health Middle Park Medical Center - Kremmling Pagosa Springs Medical Center		Small Small	11	\$855	\$22,714	\$311,487	\$350,208	
9 - West 9 - West 9 - West 9 - West 9 - West	Memorial Regional Health Middle Park Medical Center - Kremmling Pagosa Springs Medical Center Pioneers Medical Center Rangely District Hospital Southwest Health System, Inc. St. Vincent General Hospital District		Small Small Medium Small Small Small	11 40 25 25 25	\$418,547	\$372,042	\$651,073	\$108,512	\$197,035
9 - West 9 - West 9 - West 9 - West 9 - West 9 - West	Memorial Regional Health Middle Park Medical Center - Kremmling Pagosa Springs Medical Center Pioneers Medical Center Rangely District Hospital Southwest Health System, Inc. St. Vincent General Hospital District Delta County Memorial Hospital	Contura Health Chi	Small Small Medium Small Small Small Medium	11 40 25 25 25 49	\$418,547 \$1,199,913	\$372,042 \$399,971	\$651,073 \$533,295	\$108,512 \$66,662	\$197,035 \$22,221
9 - West 9 - West 9 - West 9 - West 9 - West 9 - West 9 - West	Memorial Regional Health Middle Park Medical Center - Kremmling Pagosa Springs Medical Center Pioneers Medical Center Rangely District Hospital Southwest Health System, Inc. St. Vincent General Hospital District	Centura Health CHI	Small Small Medium Small Small Small	11 40 25 25 25	\$418,547	\$372,042	\$651,073	\$108,512 \$66,662 \$1,922,936	\$197,035
9 - West 9 - West	Memorial Regional Health Middle Park Medical Center - Kremmling Pagosa Springs Medical Center Pioneers Medical Center Rangely District Hospital Southwest Health System, Inc. St. Vincent General Hospital District Delta County Memorial Hospital Mercy Regional Medical Center Montrose Memorial Hospital St. Anthony Summit Medical Center	Centura Health CHI	Small Small Medium Small Small Medium Medium Medium	11 40 25 25 25 49 82 75 35	\$418,547 \$1,199,913 \$642,125 \$552,820 \$92,108	\$372,042 \$399,971 -\$466,233	\$651,073 \$533,295 \$4,700,714 \$791,024 \$5,724,016	\$108,512 \$66,662 \$1,922,936 \$2,778,861 \$5,233,353	\$197,035 \$22,221 \$120,580 \$225,302 \$209,347
9 - West 9 - West	Memorial Regional Health Middle Park Medical Center - Kremmling Pagosa Springs Medical Center Pioneers Medical Center Rangely District Hospital Southwest Health System, Inc. St. Vincent General Hospital District Delta County Memorial Hospital Mercy Regional Medical Center Montrose Memorial Hospital St. Anthony Summit Medical Center UCHealth Yampa Valley Medical Center		Small Small Medium Small Small Medium Medium Medium Medium	11 40 25 25 25 49 82 75 35 39	\$418,547 \$1,199,913 \$642,125 \$552,820 \$92,108 \$345,573	\$372,042 \$399,971 -\$466,233 \$138,738 \$116,488	\$651,073 \$533,295 \$4,700,714 \$791,024 \$5,724,016 \$662,206	\$108,512 \$66,662 \$1,922,936 \$2,778,861 \$5,233,353 \$1,143,689	\$197,035 \$22,221 \$120,580 \$225,302 \$209,347 \$75,873
9 - West 9 - West	Memorial Regional Health Middle Park Medical Center - Kremmling Pagosa Springs Medical Center Pioneers Medical Center Rangely District Hospital Southwest Health System, Inc. St. Vincent General Hospital District Delta County Memorial Hospital Mercy Regional Medical Center Montrose Memorial Hospital St. Anthony Summit Medical Center	Centura Health CHI	Small Small Medium Small Small Medium Medium Medium	11 40 25 25 25 49 82 75 35	\$418,547 \$1,199,913 \$642,125 \$552,820 \$92,108	\$372,042 \$399,971 -\$466,233 \$138,738	\$651,073 \$533,295 \$4,700,714 \$791,024 \$5,724,016	\$108,512 \$66,662 \$1,922,936 \$2,778,861 \$5,233,353 \$1,143,689	\$197,035 \$22,221 \$120,580 \$225,302 \$209,347

DOI	Hospital	System			Medicare	Medicaid	Commercial	Self Pay	
	Avista Adventist Hospital Boulder Community Health	Centura Health Adventist	Large Large	114 167	\$1,437,838	\$301,329	\$1,120,493	\$30,548	\$1,582,727 \$75,629
	Good Samaritan Medical Center	SCL Health	Large	234	\$91,000	\$27,329	\$1,120,443	\$808,950	\$37,057
	Longmont United Hospital	Centura Health CHI	Large	186	<u> </u>	6220.450	<u> </u>	<u> </u>	\$2,420,653
Total 2 - Colorado Springs	Children's Hospital Colorado Springs	Children's Hospital CO	Large	701 99	\$1,528,837	\$328,658	\$1,313,936	\$839,498 \$450,641	\$4,116,065
2 - Colorado Springs	UCHealth Grandview Hospital	UCHealth	Small	22	\$1,027		\$533,587	\$1,053,709	\$177,164
2 - Colorado Springs 2 - Colorado Springs	UCHealth Pikes Peak Regional Hospital Penrose-St. Francis Health Services	UCHealth Centura Health CHI	Small Large	15 522	\$103,223		\$45,916	\$25,936	\$613,649 \$5,601,880
	UCHealth Memorial Hospital Central	UCHealth	Large	553	\$164,114	\$252,963	\$904,775	\$1,934,975	\$8,817,547
Total	UCUse lab. Descent field Usersited	UCULAN	M = diam	1112	\$268,363	\$252,963	\$1,484,278	\$3,465,261	\$15,210,240
3 - Denver 3 - Denver	UCHealth Broomfield Hospital Castle Rock Adventist Hospital	UCHealth Centura Health Adventist	Medium Medium	40 55	\$659		\$1,783,695	\$2,786,853	\$238,044 \$500,906
3 - Denver	National Jewish Health		Medium	46	\$369		\$15,852		\$4,615
	OrthoColorado Hospital Children's Hospital Colorado	Centura Health CHI Children's Hospital CO	Medium Large	48 465				\$10,855,925	\$10,191
	Denver Health Medical Center	enterens nospital co	Large	555				\$47,959,809	\$21,404,434
	Littleton Adventist Hospital	Centura Health Adventist		231	CTT 224	ća 435	¢252,442	¢2 404 000	\$1,065,937
3 - Denver	Lutheran Medical Center North Suburban Medical Center	SCL Health HealthONE	Large Large	362 157	\$77,331 \$10,070	\$2,435 \$530,678	\$352,113 \$202,964	\$3,181,988 \$2,778,334	\$27,325 \$1,955
3 - Denver	Parker Adventist Hospital	Centura Health Adventist	Large	170					\$1,022,572
	Platte Valley Medical Center Porter Adventist Hospital	SCL Health Centura Health Adventist	Large Large	98 368	\$17,350	\$3,647	\$200,489	\$2,323,401	\$193,644 \$1,850,283
	Presbyterian/St. Luke's Medical Center	HealthONE	Large	680	\$50,340	\$1,159,033	\$176,459	\$1,302,423	\$32,534
	Rose Medical Center	HealthONE HealthONE	Large	402	614 119	6260 228	£422 707	\$1,464,777 \$990,920	\$7.40E
	Sky Ridge Medical Center St. Anthony Hospital	Centura Health CHI	Large Large	284 237	\$14,118	\$269,228	\$433,707	\$990,920	\$7,405 \$3,731,229
3 - Denver	St. Anthony North Health Campus	Centura Health CHI	Large	100				A	\$1,916,774
	St. Joseph Hospital Swedish Medical Center	SCL Health HealthONE	Large Large	400 408	\$104,326 \$21,518	\$331,287 \$801,663	\$383,911 \$622,844	\$13,973,637 \$4,010,963	\$23,558 \$9,434
3 - Denver	The Medical Center of Aurora	HealthONE	Large	346	\$50,763	\$844,033	\$528,276	\$4,047,800	\$2,281
	UCHealth University of Colorado Hospital	UCHealth	Large	699	\$1,016,655	\$785,420	\$1,305,819	\$1,778,404	\$12,543,201
Total 4 - Ft, Collins	Banner Fort Collins Medical Center	Banner Health	Small	6238 23	\$1,363,499 \$954	\$4,727,423	\$6,006,128 \$25,785	\$97,455,237 \$700,952	\$46,227,327 \$1,377
4 - Ft. Collins	Estes Park Health		Small	25			\$146,724	\$422,564	\$17,607
	McKee Medical Center UCHealth Medical Center of the Rockies	Banner Health UCHealth	Large Large	115 174	\$14,939 \$60,911	\$2,327 \$52,371	\$74,255 \$499,949	\$2,070,213 \$3,329,069	\$7,475
4 - Ft. Collins	UCHealth Poudre Valley Hospital	UCHealth	Large	255	\$150,057	\$42,735	\$493,853	\$2,979,973	\$3,143,990 \$2,683,829
Total				592	\$226,862	\$97,433	\$1,240,566		\$5,854,278
	Colorado Canyons Hospital and Medical Center Community Hospital		Small Medium	25 44	\$10,322 \$10,191	\$30,573	\$47,188 \$774,527	\$22,120 \$203,823	\$67,833
	St. Mary's Hospital & Medical Center, Inc.	SCL Health	Large	346	\$258,720	\$310,980	\$1,001,139		\$659,399
Total 6 - Greeley	UCHeelth Longe Deelt Hespitel	UCHealth	Madium	415	\$279,233	\$341,553	\$1,822,855 \$219,321		\$727,233
	UCHealth Longs Peak Hospital North Colorado Medical Center	Banner Health	Medium Large	51 378	\$13,125 \$85,669	-\$6,930	\$191,327	\$523,340 \$7,862,790	\$1,527,745 \$1,028
Total				479	\$98,794	-\$6,930	\$410,648	\$8,386,130	\$1,528,773
	Parkview Medical Center St. Mary-Corwin Medical Center	Centura Health CHI	Large Large	350 408					\$1,511,995 \$1,301,168
Total	St. Mary-corwin medical center	Centura neatti chi	Laige	758					\$2,813,163
	Arkansas Valley Regional Medical Center	Deve en la state	Medium	55	¢17.(00		<u> </u>	ČE40 240	\$240,578
	East Morgan County Hospital Haxtun Hospital District	Banner Health	Small Small	25 25	\$17,699		\$24,290	\$519,240	\$4,653
8 - East	Heart of the Rockies Regional Medical Center		Small	25	\$61,953	\$26,574	\$54,499		\$3,039
	Keefe Memorial Health Service District Kit Carson County Health Service District		Small Small	25 19	\$2,889		\$2,889	\$13,484	
	Lincoln Community Hospital		Small	15				\$18,101	
	Melissa Memorial Hospital		Small	15				\$53,942	
	Mt. San Rafael Hospital Prowers Medical Center		Small Small	25 25				\$364,599	\$160,397
8 - East	Rio Grande Hospital		Small	17				\$382,236	\$359,632
	San Luis Valley Health Conejos County Hospital Sedgwick County Health Center	San Luis Valley	Small Small	17 15	\$80,170 \$8,277	\$45,606 \$2,069	\$19,843 \$25,866	\$7,681 \$67,252	\$6,720
8 - East	Southeast Colorado Hospital District		Small	23				\$14,970	
	Spanish Peaks Regional Health Center	Conturn Hardet City	Small	20	\$120,868	\$46,306	\$24,782		\$204,496
	St. Thomas More Hospital Sterling Regional MedCenter	Centura Health CHI Banner Health	Small Small	25 25	\$31,565	-\$55,621	\$37,581	\$677,660	\$445,117 \$2,448
8 - East	Weisbrod Memorial County Hospital		Small	25	<i>+,-00</i>		÷,501	\$45,355	<i>t</i> =, 110
	Wray Community District Hospital Yuma District Hospital		Small Small	16 15				\$16,905	
	Colorado Plains Medical Center		Medium	50					\$354,841
8 - East	San Luis Valley Health Regional Medical Center	San Luis Valley	Medium	49	\$463,977	\$328,838		\$42,794	\$73,201
Total 9 - West	Animas Surgical Hospital		Small	551 12	\$787,399 \$777	\$393,771 \$211	\$407,099	\$2,339,270 \$27,442	\$1,855,122
9 - West	Aspen Valley Hospital		Small	25	\$40,266	\$7,680	\$204,028	\$207,367	\$1,067,970
	Grand River Hospital District		Small	25	\$7,768	-\$23,012		\$618,385	\$336,904
	Gunnison Valley Health Memorial Regional Health		Small Small	24 25			\$451,359		
9 - West	Middle Park Medical Center - Kremmling		Small	23					<b></b>
	Pagosa Springs Medical Center Pioneers Medical Center		Small Medium	11 40				\$68,242	\$394,680
9 - West	Rangely District Hospital		Small	25				200,24Z	
9 - West	Southwest Health System, Inc.		Small	25	600 D : :	A22.015	Aro	£0.000	
	St. Vincent General Hospital District Delta County Memorial Hospital		Small Medium	25 49	\$38,216 \$134,780	\$33,969 \$44,927			\$2,496
9 - West	Mercy Regional Medical Center	Centura Health CHI	Medium	82	<i></i> ,,,,,,,,,,,,,,,,,,,,,,,,,,,,,,,,,,	¥11,727	437,70Z	÷,,,,00	\$1,099,971
	Montrose Memorial Hospital	Conturn Hoalth CUI	Medium	75					\$2,005,947
	St. Anthony Summit Medical Center	Centura Health CHI	Medium	35 39	\$49,991	\$110,917	\$352,375	\$939,214	\$1,543,956 \$867,672
	UCHealth Yampa Valley Medical Center	UCHealth	Medium	57				2727,214	2007,072
9 - West 9 - West	UCHealth Yampa Valley Medical Center Vail Health Hospital Valley View Hospital	UCHealth	Medium Medium	58 78	\$333,509	\$307,276		\$1,673,100	\$4,578,378

## Charity Care Costs by Payertype 2019

## Charity Care Charges by Payertype 2019

DOI	Hospital	System	Size	Beds	Medicare	Medicaid	Commercial	Self Pay	CICP/Other
	Avista Adventist Hospital	Centura Health Adventist		114					\$7,018,149
1 - Boulder 1 - Boulder	Boulder Community Health Good Samaritan Medical Center	SCL Health	Large	167	\$6,653,315	\$1,394,342	\$5,184,864	\$141,355	\$349,958
1 - Boulder	Longmont United Hospital	Centura Health CHI	Large Large	234 186	\$494,834	\$148,609	\$1,051,896	\$4,398,879	\$201,505 \$10,054,576
Total				701	\$7,148,149	\$1,542,951	\$6,236,760	\$4,540,234	\$17,624,189
2 - Colorado Springs 2 - Colorado Springs	Children's Hospital Colorado Springs UCHealth Grandview Hospital	Children's Hospital CO UCHealth	Large Small	99 22	\$3,961		\$2,058,643	\$1,343,375 \$4,065,336	\$683,518
2 - Colorado Springs	UCHealth Pikes Peak Regional Hospital	UCHealth	Small	15	\$222,341		\$98,903	\$55,866	\$1,321,797
2 - Colorado Springs	Penrose-St. Francis Health Services	Centura Health CHI	Large	522					\$29,195,033
2 - Colorado Springs Total	UCHealth Memorial Hospital Central	UCHealth	Large	553 1112	\$791,903 \$1,018,205	\$1,220,630 \$1,220,630	\$4,365,836 \$6,523,382	\$9,336,894 \$14,801,471	\$42,547,572 \$73,747,921
	UCHealth Broomfield Hospital	UCHealth	Medium	40	\$1,018,203	\$1,220,030	\$3,437,535	\$5,370,820	\$458,758
3 - Denver	Castle Rock Adventist Hospital	Centura Health Adventist	Medium	55					\$2,169,540
3 - Denver 3 - Denver	National Jewish Health OrthoColorado Hospital	Centura Health CHI	Medium Medium	46 48	\$555		\$23,872		\$6,950
3 - Denver	Children's Hospital Colorado	Children's Hospital CO	Large	465				\$29,399,250	\$57,657
3 - Denver	Denver Health Medical Center		Large	555				\$133,583,429	\$59,618,203
3 - Denver 3 - Denver	Littleton Adventist Hospital Lutheran Medical Center	Centura Health Adventist	Large	231	\$401 410	¢12 (20	\$1,827,781	C14 E17 37E	\$5,805,354 \$141,843
3 - Denver	North Suburban Medical Center	SCL Health HealthONE	Large Large	362 157	\$401,419 \$103,000	\$12,639 \$5,428,000	\$2,076,000	\$16,517,375 \$28,418,000	\$20,000
3 - Denver	Parker Adventist Hospital	Centura Health Adventist		170					\$5,047,522
3 - Denver	Platte Valley Medical Center	SCL Health	Large	98	\$50,465	\$10,607	\$583,157	\$6,758,025	\$563,249
3 - Denver 3 - Denver	Porter Adventist Hospital Presbyterian/St. Luke's Medical Center	Centura Health Adventist HealthONE	Large Large	368 680	\$376,000	\$8,657,000	\$1,318,000	\$9,728,000	\$8,200,573 \$243,000
	Rose Medical Center	HealthONE	Large	402	\$570,000	\$6,657,666	\$1,510,000	\$12,515,000	\$2.15,000
	Sky Ridge Medical Center	HealthONE	Large	284	\$143,000	\$2,727,000	\$4,393,000	\$10,037,000	\$75,000
	St. Anthony Hospital St. Anthony North Health Campus	Centura Health CHI Centura Health CHI	Large Large	237 100					\$19,156,716 \$9,622,699
	St. Joseph Hospital	SCL Health	Large	400	\$538,759	\$1,710,822	\$1,982,580	\$72,162,205	\$9,622,699 \$121,657
3 - Denver	Swedish Medical Center	HealthONE	Large	408	\$203,000	\$7,563,000	\$5,876,000	\$37,840,000	\$89,000
3 - Denver	The Medical Center of Aurora	HealthONE	Large	346	\$445,000	\$7,399,000	\$4,631,000	\$35,484,000	\$20,000
3 - Denver Total	UCHealth University of Colorado Hospital	UCHealth	Large	699 6238	\$5,032,432 \$7,294,900	\$3,887,822 \$37,395,890	\$6,463,789 \$32,612,714	\$8,803,083 \$406,616,187	\$62,088,708 \$173,730,387
	Banner Fort Collins Medical Center	Banner Health	Small	23	\$2,207	<i></i> ,,,	\$59,640	\$1,621,285	\$3,185
4 - Ft. Collins	Estes Park Health	<b>5</b> U W	Small	25	£ 10 001	A	\$255,986	\$737,239	\$30,718
4 - Ft. Collins 4 - Ft. Collins	McKee Medical Center UCHealth Medical Center of the Rockies	Banner Health UCHealth	Large Large	115 174	\$49,296 \$219,493	\$7,677 \$188,719	\$245,025 \$1,801,562	\$6,831,229 \$11,996,263	\$24,667 \$11,329,336
4 - Ft. Collins	UCHealth Poudre Valley Hospital	UCHealth	Large	255	\$513,368	\$146,203	\$1,689,542	\$10,194,910	\$9,181,759
Total				592	\$784,364	\$342,599	\$4,051,755	\$31,380,926	\$20,569,666
5 - Grand Junction 5 - Grand Junction	Colorado Canyons Hospital and Medical Center Community Hospital		Small Medium	25 44	\$23,919 \$32,550	\$97,650	\$109,346 \$2,473,807	\$51,256 \$651,002	\$157,184
	St. Mary's Hospital & Medical Center, Inc.	SCL Health	Large	346	\$868,565	\$1,044,011	\$3,360,993	\$18,030,865	\$2,213,715
Total				415	\$925,034	\$1,141,661	\$5,944,145	\$18,733,123	\$2,370,899
6 - Greeley 6 - Greeley	UCHealth Longs Peak Hospital North Colorado Medical Center	UCHealth Banner Health	Medium	51 378	\$41,147 \$286,713	-\$21,727	\$687,582 \$640,326	\$1,640,695 \$26,314,911	\$4,789,552 \$3,439
Total	North Colorado medical center	bannet neattri	Large	479	\$327,860	-\$21,727	\$1,327,908	\$27,955,606	\$4,792,991
7 - Pueblo	Parkview Medical Center		Large	350					\$8,895,528
7 - Pueblo Total	St. Mary-Corwin Medical Center	Centura Health CHI	Large	408 758	_	_	_	_	\$6,431,635 \$15,327,163
	Arkansas Valley Regional Medical Center		Medium	55					\$523,295
	East Morgan County Hospital	Banner Health	Small	25	\$32,234		\$44,238	\$945,654	\$8,475
8 - East 8 - East	Haxtun Hospital District Heart of the Rockies Regional Medical Center		Small Small	25 25	\$134,822	\$57,830	\$118,601	\$250,373	\$6,614
	Keefe Memorial Health Service District		Small	25	\$134,822 \$5,279	\$37,830	\$118,601	\$250,373	\$0,014
8 - East	Kit Carson County Health Service District		Small	19					
	Lincoln Community Hospital		Small	15				\$28,172	
	Melissa Memorial Hospital Mt. San Rafael Hospital		Small Small	15 25				\$76,695 \$894,971	
	Prowers Medical Center		Small	25				<i>\$67 1,771</i>	\$244,642
8 - East	Rio Grande Hospital		Small	17			····	\$614,834	\$578,475
	San Luis Valley Health Conejos County Hospital Sedgwick County Health Center	San Luis Valley	Small Small	17 15	\$134,032 \$13,077	\$76,246 \$3,268	\$33,174 \$40,865	\$12,842 \$106,248	\$11,235
	Southeast Colorado Hospital District		Small	23	213,077	23,200	2 <del>0</del> ,0 <del>0</del> 5	\$106,248	
8 - East	Spanish Peaks Regional Health Center		Small	20	6244 527		\$43,371		\$357,881
					\$211,527	\$81,039	+ -= ,=		
8 - Fact	St. Thomas More Hospital	Centura Health CHI Bapper Health	Small	25				\$1 417 433	\$1,566,836
8 - East 8 - East		Centura Health CHI Banner Health			\$211,527 \$75,349	\$81,039 -\$132,773	\$89,708	\$1,617,633 \$43,882	\$1,566,836 \$5,843
8 - East 8 - East	St. Thomas More Hospital Sterling Regional MedCenter Weisbrod Memorial County Hospital Wray Community District Hospital		Small Small Small Small	25 25 25 16					
8 - East 8 - East 8 - East	St. Thomas More Hospital Sterling Regional MedCenter Weisbrod Memorial County Hospital Wray Community District Hospital Yuma District Hospital		Small Small Small Small Small	25 25 25 16 15				\$43,882	\$5,843
8 - East 8 - East 8 - East 8 - East 8 - East	St. Thomas More Hospital Sterling Regional MedCenter Weisbrod Memorial County Hospital Wray Community District Hospital Yuma District Hospital Colorado Plains Medical Center	Banner Health	Small Small Small Small Small Medium	25 25 25 16 15 50	\$75,349	-\$132,773	\$89,708	\$43,882 \$26,079	\$5,843 \$1,324,099
8 - East 8 - East 8 - East 8 - East 8 - East Total	St. Thomas More Hospital Sterling Regional MedCenter Weisbrod Memorial County Hospital Wray Community District Hospital Yuma District Hospital Colorado Plains Medical Center San Luis Valley Health Regional Medical Center		Small Small Small Small Small	25 25 25 16 15 50 49 551	\$75,349 \$1,093,048 \$1,699,368	-\$132,773 \$774,685 \$860,295	\$89,708 \$512,035 \$887,271	\$43,882 \$26,079 \$100,815 \$4,761,334	\$5,843
8 - East 8 - East 8 - East 8 - East 8 - East <b>Total</b> 9 - West	St. Thomas More Hospital Sterling Regional MedCenter Weisbrod Memorial County Hospital Wray Community District Hospital Yuma District Hospital Colorado Plains Medical Center San Luis Valley Health Regional Medical Center Animas Surgical Hospital	Banner Health	Small Small Small Small Medium Medium	25 25 16 15 50 49 551 12	\$75,349 \$1,093,048 \$1,699,368 \$2,930	-\$132,773 \$774,685 \$860,295 \$796	\$89,708 \$512,035 \$887,271 \$1,167	\$43,882 \$26,079 \$100,815 \$4,761,334 \$103,518	\$5,843 \$1,324,099 \$172,448 \$4,799,842
8 - East 8 - East 8 - East 8 - East 8 - East <b>Total</b> 9 - West 9 - West	St. Thomas More Hospital Sterling Regional MedCenter Weisbrod Memorial County Hospital Wray Community District Hospital Yuma District Hospital Colorado Plains Medical Center San Luis Valley Health Regional Medical Center Animas Surgical Hospital Aspen Valley Hospital	Banner Health	Small Small Small Small Medium Medium Small Small	25 25 16 15 50 49 551 12 25	\$75,349 \$1,093,048 \$1,699,368 \$2,930 \$53,616	-\$132,773 \$774,685 \$860,295 \$796 \$10,226	\$89,708 \$512,035 \$887,271 \$1,167 \$271,674	\$43,882 \$26,079 \$100,815 \$4,761,334 \$103,518 \$276,119	\$5,843 \$1,324,099 \$172,448 \$4,799,842 \$1,422,056
8 - East 8 - East 8 - East 8 - East 8 - East 9 - West 9 - West 9 - West	St. Thomas More Hospital Sterling Regional MedCenter Weisbrod Memorial County Hospital Wray Community District Hospital Yuma District Hospital Colorado Plains Medical Center San Luis Valley Health Regional Medical Center Animas Surgical Hospital	Banner Health	Small Small Small Small Medium Medium	25 25 16 15 50 49 551 12	\$75,349 \$1,093,048 \$1,699,368 \$2,930	-\$132,773 \$774,685 \$860,295 \$796	\$89,708 \$512,035 \$887,271 \$1,167	\$43,882 \$26,079 \$100,815 \$4,761,334 \$103,518	\$5,843 \$1,324,099 \$172,448 \$4,799,842
8 - East 8 - East 8 - East 8 - East 7 tal 9 - West 9 - West 9 - West 9 - West 9 - West 9 - West 9 - West	St. Thomas More Hospital Sterling Regional MedCenter Weisbrod Memorial County Hospital Wray Community District Hospital Yuma District Hospital Colorado Plains Medical Center San Luis Valley Health Regional Medical Center Animas Surgical Hospital Aspen Valley Hospital Grand River Hospital District Gunnison Valley Health Memorial Regional Health	Banner Health	Small Small Small Small Medium Medium Medium Small Small Small Small Small Small	25 25 25 16 15 50 49 551 12 25 25 25 24 25	\$75,349 \$1,093,048 \$1,699,368 \$2,930 \$53,616	-\$132,773 \$774,685 \$860,295 \$796 \$10,226	\$89,708 \$512,035 \$887,271 \$1,167 \$271,674 \$391,090	\$43,882 \$26,079 \$100,815 \$4,761,334 \$103,518 \$276,119	\$5,843 \$1,324,099 \$172,448 \$4,799,842 \$1,422,056
8 - East 8 - East 8 - East 8 - East 7 - East 9 - West 9 - West 9 - West 9 - West 9 - West 9 - West 9 - West	St. Thomas More Hospital Sterling Regional MedCenter Weisbrod Memorial County Hospital Wray Community District Hospital Yuma District Hospital Colorado Plains Medical Center San Luis Valley Health Regional Medical Center Animas Surgical Hospital Aspen Valley Hospital Grand River Hospital District Gunnison Valley Health Memorial Regional Health Middle Park Medical Center - Kremmling	Banner Health	Small Small Small Small Medium Medium Medium Small Small Small Small Small Small	25 25 25 16 15 50 49 551 12 25 25 25 24 24 25 23	\$75,349 \$1,093,048 \$1,699,368 \$2,930 \$53,616	-\$132,773 \$774,685 \$860,295 \$796 \$10,226	\$89,708 \$512,035 \$887,271 \$1,167 \$271,674 \$391,090	\$43,882 \$26,079 \$100,815 \$4,761,334 \$103,518 \$276,119	\$5,843 \$1,324,099 \$172,448 \$4,799,842 \$1,422,056 \$668,711
8 - East 8 - East 8 - East 8 - East <b>7 tal</b> 9 - West 9 - West	St. Thomas More Hospital Sterling Regional MedCenter Weisbrod Memorial County Hospital Wray Community District Hospital Yuma District Hospital Colorado Plains Medical Center San Luis Valley Health Regional Medical Center Animas Surgical Hospital Aspen Valley Hospital Grand River Hospital District Gunnison Valley Health Memorial Regional Health	Banner Health	Small Small Small Small Medium Medium Medium Small Small Small Small Small Small	25 25 25 16 15 50 49 551 12 25 25 25 24 25	\$75,349 \$1,093,048 \$1,699,368 \$2,930 \$53,616	-\$132,773 \$774,685 \$860,295 \$796 \$10,226	\$89,708 \$512,035 \$887,271 \$1,167 \$271,674 \$391,090	\$43,882 \$26,079 \$100,815 \$4,761,334 \$103,518 \$276,119	\$5,843 \$1,324,099 \$172,448 \$4,799,842 \$1,422,056
8 - East 8 - East 8 - East 8 - East 7 - East 9 - West 9 - West	St. Thomas More Hospital Sterling Regional MedCenter Weisbrod Memorial County Hospital Wray Community District Hospital Colorado Plains Medical Center San Luis Valley Health Regional Medical Center Animas Surgical Hospital Aspen Valley Hospital Grand River Hospital District Gunnison Valley Health Memorial Regional Health Middle Park Medical Center - Kremmling Pagosa Springs Medical Center Pioneers Medical Center Pioneers Medical Center Pioneers Medical Center	Banner Health	Small Small Small Small Medium Medium Small Small Small Small Small Small Small Small Small Small	25 25 25 16 15 50 49 551 25 25 25 24 24 25 23 11 11 40 25	\$75,349 \$1,093,048 \$1,699,368 \$2,930 \$53,616	-\$132,773 \$774,685 \$860,295 \$796 \$10,226	\$89,708 \$512,035 \$887,271 \$1,167 \$271,674 \$391,090	\$43,882 \$26,079 \$100,815 \$4,761,334 \$103,518 \$276,119 \$1,227,416	\$5,843 \$1,324,099 \$172,448 \$4,799,842 \$1,422,056 \$668,711
8 - East 8 - East 8 - East 8 - East 7 - West 9 - West	St. Thomas More Hospital Sterling Regional MedCenter Weisbrod Memorial County Hospital Wray Community District Hospital Yuma District Hospital Colorado Plains Medical Center San Luis Valley Health Regional Medical Center Animas Surgical Hospital Grand River Hospital District Gunnison Valley Health Memorial Regional Health Middle Park Medical Center Pioneers Medical Center Rangely District Hospital Southwest Health System, Inc.	Banner Health	Small Small Small Small Medium Medium Small Small Small Small Small Medium Small Small Small	25 25 25 16 50 49 551 25 25 25 24 25 23 11 40 25 25 25	\$75,349 \$1,093,048 \$1,699,368 \$2,930 \$53,616 \$15,419	-\$132,773 \$774,685 \$860,295 \$796 \$10,226 -\$45,677	\$89,708 \$512,035 \$887,271 \$1,167 \$271,674 \$391,090 \$974,934	\$43,882 \$26,079 \$100,815 \$4,761,334 \$103,518 \$276,119 \$1,227,416 \$80,601	\$5,843 \$1,324,099 \$172,448 \$4,799,842 \$1,422,056 \$668,711
8 - East 8 - East 8 - East 8 - East 7 - Total 9 - West 9 - West	St. Thomas More Hospital Sterling Regional MedCenter Weisbrod Memorial County Hospital Wray Community District Hospital Yuma District Hospital Colorado Plains Medical Center San Luis Valley Health Regional Medical Center Animas Surgical Hospital Aspen Valley Hospital Grand River Hospital District Gunnison Valley Health Memorial Regional Health Middle Park Medical Center - Kremmling Pagosa Springs Medical Center Pioneers Medical Center Pioneers Medical Center Rangely District Hospital Southwest Health System, Inc. St. Vincent General Hospital District	Banner Health	Small Small Small Small Medium Medium Small Small Small Small Small Small Small Small Small Small Small Small	25 25 25 16 15 50 49 <b>551</b> 12 25 25 24 25 23 111 40 25 25 25 25	\$75,349 \$1,093,048 \$1,699,368 \$2,930 \$53,616 \$15,419 \$47,640	-\$132,773 \$774,685 \$860,295 \$796 \$10,226 -\$45,677 \$42,347	\$89,708 \$512,035 \$887,271 \$1,167 \$271,674 \$391,090 \$974,934 \$74,107	\$43,882 \$26,079 \$100,815 \$4,761,334 \$103,518 \$276,119 \$1,227,416 \$80,601 \$12,351	\$5,843 \$1,324,099 \$172,448 \$4,799,842 \$1,422,056 \$668,711 \$746,437
8 - East 8 - East 8 - East 8 - East 7 - East 9 - West 9 - West	St. Thomas More Hospital Sterling Regional MedCenter Weisbrod Memorial County Hospital Wray Community District Hospital Yuma District Hospital Colorado Plains Medical Center San Luis Valley Health Regional Medical Center Animas Surgical Hospital Grand River Hospital District Gunnison Valley Health Memorial Regional Health Middle Park Medical Center Pioneers Medical Center Rangely District Hospital Southwest Health System, Inc.	Banner Health	Small Small Small Small Medium Medium Small Small Small Small Small Medium Small Small Small	25 25 25 16 50 49 551 25 25 25 24 25 23 11 40 25 25 25	\$75,349 \$1,093,048 \$1,699,368 \$2,930 \$53,616 \$15,419	-\$132,773 \$774,685 \$860,295 \$796 \$10,226 -\$45,677	\$89,708 \$512,035 \$887,271 \$1,167 \$271,674 \$391,090 \$974,934	\$43,882 \$26,079 \$100,815 \$4,761,334 \$103,518 \$276,119 \$1,227,416 \$80,601	\$5,843 \$1,324,099 \$172,448 \$4,799,842 \$1,422,056 \$668,711 \$746,437 \$746,437
8 - East 8 - East 8 - East 8 - East 7 total 9 - West 9 - West	St. Thomas More Hospital Sterling Regional MedCenter Weisbrod Memorial County Hospital Wray Community District Hospital Yuma District Hospital Colorado Plains Medical Center San Luis Valley Health Regional Medical Center Animas Surgical Hospital Grand River Hospital District Gunnison Valley Health Memorial Regional Health Middle Park Medical Center - Kremmling Pagosa Springs Medical Center Pioneers Medical Center Pioneers Medical Center Rangely District Hospital Southwest Health System, Inc. St. Vincent General Hospital District Delta County Memorial Hospital Mercy Regional Medical Center Montrose Memorial Hospital	Banner Health San Luis Valley Centura Health CHI	Small Small Small Small Medium Medium Small Small Small Small Small Small Small Small Small Small Small Small Small Medium Medium	25 25 25 50 49 551 25 25 25 25 25 25 25 25 25 25 25 25 25	\$75,349 \$1,093,048 \$1,699,368 \$2,930 \$53,616 \$15,419 \$47,640	-\$132,773 \$774,685 \$860,295 \$796 \$10,226 -\$45,677 \$42,347	\$89,708 \$512,035 \$887,271 \$1,167 \$271,674 \$391,090 \$974,934 \$74,107	\$43,882 \$26,079 \$100,815 \$4,761,334 \$103,518 \$276,119 \$1,227,416 \$80,601 \$12,351	\$5,843 \$1,324,099 \$172,448 \$4,799,842 \$1,422,056 \$668,711 \$746,437 \$746,437 \$5,812 \$3,849,930 \$5,709,649
8 - East 8 - East 8 - East 8 - East 7 - East 9 - West 9 - West	St. Thomas More Hospital Sterling Regional MedCenter Weisbrod Memorial County Hospital Wray Community District Hospital Colorado Plains Medical Center San Luis Valley Health Regional Medical Center Animas Surgical Hospital Grand River Hospital District Gunnison Valley Health Memorial Regional Health Middle Park Medical Center - Kremmling Pagosa Springs Medical Center Rangely District Hospital Southwest Health System, Inc. St. Vincent General Hospital Southwest Health System, Inc. St. Vincent General Hospital Merory Regional Hedical Center Montrose Memorial Hospital St. Anthony Summit Medical Center	Banner Health San Luis Valley Centura Health CHI Centura Health CHI	Small Small Small Small Medium Medium Small Small Small Small Small Small Small Small Medium Medium Medium	25 25 25 50 49 <b>551</b> 25 25 25 23 11 40 25 25 25 25 25 25 25 25 25 25 25 25 25	\$75,349 \$1,093,048 \$1,699,368 \$2,930 \$53,616 \$15,419 \$45,640 \$313,828	-\$132,773 \$774,685 \$860,295 \$796 \$10,226 -\$45,677 \$42,347 \$104,609	\$89,708 \$512,035 \$887,271 \$1,167 \$271,674 \$391,090 \$974,934 \$74,107 \$139,479	\$43,882 \$26,079 \$100,815 \$4,761,334 \$103,518 \$276,119 \$1,227,416 \$80,601 \$12,351 \$17,435	\$5,843 \$1,324,099 \$172,448 \$4,799,842 \$1,422,056 \$668,711 \$746,437 \$746,437 \$5,812 \$3,849,930 \$5,709,649 \$5,527,260
8 - East 8 - East 8 - East 8 - East 7 total 9 - West 9 - West	St. Thomas More Hospital Sterling Regional MedCenter Weisbrod Memorial County Hospital Wray Community District Hospital Yuma District Hospital Colorado Plains Medical Center San Luis Valley Health Regional Medical Center Animas Surgical Hospital Grand River Hospital District Gunnison Valley Health Memorial Regional Health Middle Park Medical Center - Kremmling Pagosa Springs Medical Center Pioneers Medical Center Pioneers Medical Center Rangely District Hospital Southwest Health System, Inc. St. Vincent General Hospital District Delta County Memorial Hospital Mercy Regional Medical Center Montrose Memorial Hospital	Banner Health San Luis Valley Centura Health CHI	Small Small Small Small Medium Medium Small Small Small Small Small Small Small Small Small Small Small Small Small Medium Medium	25 25 25 50 49 551 25 25 25 25 25 25 25 25 25 25 25 25 25	\$75,349 \$1,093,048 \$1,699,368 \$2,930 \$53,616 \$15,419 \$47,640	-\$132,773 \$774,685 \$860,295 \$796 \$10,226 -\$45,677 \$42,347	\$89,708 \$512,035 \$887,271 \$1,167 \$271,674 \$391,090 \$974,934 \$74,107	\$43,882 \$26,079 \$100,815 \$4,761,334 \$103,518 \$276,119 \$1,227,416 \$80,601 \$12,351	\$5,843 \$1,324,099 \$172,448 \$4,799,842 \$1,422,056 \$668,711 \$746,437 \$746,437
8 - East 8 - East 8 - East 8 - East 7 - East 9 - West 9 - West	St. Thomas More Hospital Sterling Regional MedCenter Weisbrod Memorial County Hospital Wray Community District Hospital Colorado Plains Medical Center San Luis Valley Health Regional Medical Center Animas Surgical Hospital Grand River Hospital District Gunnison Valley Health Memorial Regional Health Middle Park Medical Center Pioneers Medical Center Rangely District Hospital Southwest Health System, Inc. St. Vincent General Hospital Mercy Regional Medical Center Mince General Hospital Mercy Regional Medical Center Montrose Memorial Hospital Mercy Regional Medical Center Montrose Memorial Hospital St. Anthony Summit Medical Center UCHealth Yampa Valley Medical Center	Banner Health San Luis Valley Centura Health CHI Centura Health CHI	Small Small Small Small Medium Medium Small Small Small Small Small Small Small Small Small Small Medium Medium Medium	25 25 25 50 49 551 12 25 25 24 25 25 23 111 40 25 25 25 25 25 25 25 35 33	\$75,349 \$1,093,048 \$1,699,368 \$2,930 \$53,616 \$15,419 \$45,640 \$313,828	-\$132,773 \$774,685 \$860,295 \$796 \$10,226 -\$45,677 \$42,347 \$104,609	\$89,708 \$512,035 \$887,271 \$1,167 \$271,674 \$391,090 \$974,934 \$74,107 \$139,479	\$43,882 \$26,079 \$100,815 \$4,761,334 \$103,518 \$276,119 \$1,227,416 \$80,601 \$12,351 \$17,435 \$1,522,229	\$5,843 \$1,324,099 \$172,448 \$4,799,842 \$1,422,056 \$668,711 \$746,437 \$746,437 \$5,812 \$3,849,930 \$5,709,649 \$5,527,260

## Contractual Allowances by Payertype 2019

DOI	Hospital	System	Size	Beds	Medicare	Medicaid	Commercial	Self Pay	CICP/Other
1 - Boulder	Avista Adventist Hospital	Centura Health Adventist	Large	114	\$178,418,450	\$82,579,662	\$168,182,404	\$17,459,178	\$5,951,368
1 - Boulder	Boulder Community Health	CCL Us alth	Large	167	\$614,248,994	\$118,359,162	\$497,647,068		\$55,344,254
1 - Boulder 1 - Boulder	Good Samaritan Medical Center Longmont United Hospital	SCL Health Centura Health CHI	Large Large	234 186	\$615,794,462 \$243,698,694	\$116,565,594 \$116,225,403	\$397,006,924 \$97,663,839		\$32,831,771 \$6,213,046
Total				701	\$1,652,160,600	\$433,729,821	\$1,160,500,235	\$73,219,042	\$100,340,439
2 - Colorado Springs 2 - Colorado Springs	Children's Hospital Colorado Springs UCHealth Grandview Hospital	Children's Hospital CO UCHealth	Large Small	99 22	\$85,059 \$37,728,300	\$117,865,580	\$33,309,651 \$22,898,057	\$1,475,780	\$39,712,633 \$9,303,609
2 - Colorado Springs 2 - Colorado Springs	UCHealth Pikes Peak Regional Hospital	UCHealth	Small	15	\$13,681,561	\$34,612,856 \$8,633,256	\$22,898,057 \$3,794,731	\$3,286,411 \$315,969	\$1,922,832
2 - Colorado Springs	Penrose-St. Francis Health Services	Centura Health CHI	Large	522	\$1,428,341,020	\$487,700,788	\$530,264,202		\$201,372,430
2 - Colorado Springs Total	UCHealth Memorial Hospital Central	UCHealth	Large	553	\$1,237,031,839	\$929,380,966	\$524,367,925		\$318,211,675
3 - Denver	UCHealth Broomfield Hospital	UCHealth	Medium	<u>1112</u> 40	\$2,716,867,779 \$12,909,760	\$1,578,193,446 \$19,226,568	\$1,114,634,567 \$17,080,433	\$85,952,106 \$3,497,239	\$570,523,179 \$2,594,323
3 - Denver	Castle Rock Adventist Hospital	Centura Health Adventist	Medium	55	\$143,457,360	\$64,423,226	\$133,542,303		\$13,341,155
3 - Denver	National Jewish Health	Conture Health Chil	Medium	46	\$87,392,250	\$23,488,817	\$32,635,957	\$533,780	\$5,286,326
3 - Denver 3 - Denver	OrthoColorado Hospital Children's Hospital Colorado	Centura Health CHI Children's Hospital CO	Medium Large	48 465	\$163,302,044 \$7,437,077	-\$134,201 \$1,100,541,077	\$108,942,186 \$608,179,932		\$4,132,969 \$99,355,906
3 - Denver	Denver Health Medical Center		Large	555	\$407,701,279	\$901,335,525	\$170,456,427		\$18,767,513
3 - Denver	Littleton Adventist Hospital	Centura Health Adventist	Large	231	\$610,096,825	\$141,935,118	\$364,900,703		\$17,080,844
3 - Denver 3 - Denver	Lutheran Medical Center North Suburban Medical Center	SCL Health HealthONE	Large Large	362 157	\$781,932,020 \$507,774,000	\$288,440,023 \$626,355,000	\$310,414,128 \$274,271,000		\$31,471,599 \$57,750,000
3 - Denver	Parker Adventist Hospital	Centura Health Adventist	Large	170	\$415,528,252	\$148,556,605	\$343,628,993		\$32,512,049
3 - Denver	Platte Valley Medical Center	SCL Health	Large	98	\$94,530,586	\$59,456,512	\$44,866,095		\$14,128,583
3 - Denver 3 - Denver	Porter Adventist Hospital Presbyterian/St. Luke's Medical Center	Centura Health Adventist HealthONE	Large Large	368 680	\$562,151,011 \$766,000,000	\$185,313,967 \$920,364,000	\$295,705,370 \$948,582,000		\$20,647,667 \$97,879,000
3 - Denver	Rose Medical Center	HealthONE	Large	402	\$827,160,000	\$343,875,000		\$128,637,000	\$92,928,000
3 - Denver	Sky Ridge Medical Center	HealthONE	Large	284	\$1,479,746,000	\$275,085,000	\$1,178,321,000		\$174,528,000
3 - Denver 3 - Denver	St. Anthony Hospital St. Anthony North Health Campus	Centura Health CHI Centura Health CHI	Large Large	237 100	\$791,401,728 \$309,265,320	\$332,374,433 \$203,076,583	\$352,014,853 \$170,621,570		\$23,964,085 \$11,863,815
	St. Joseph Hospital	SCL Health	Large	400	\$965,145,334	\$368,506,777	\$683,838,878		\$14,444,971
3 - Denver	Swedish Medical Center	HealthONE	Large	408	\$1,841,743,000	\$832,369,000	\$1,031,156,000	\$116,449,000	\$194,217,000
3 - Denver 3 - Denver	The Medical Center of Aurora	HealthONE	Large	346 699	\$1,214,156,000	\$689,594,000 \$1,551,471,290	\$549,226,000		\$103,086,000
Total	UCHealth University of Colorado Hospital	UCHealth	Large	6238	\$2,694,247,993 \$14,684,247,196	\$9,075,849,035	\$1,894,630,424 \$10,140,821,773		\$390,784,674 \$1,420,764,478
4 - Ft. Collins	Banner Fort Collins Medical Center	Banner Health	Small	23	\$27,173,584	\$13,470,609	\$13,694,895		\$3,174,686
4 - Ft. Collins	Estes Park Health	<b>5</b> 11 14	Small	25	\$25,390,255	\$7,638,146	\$3,458,934		\$3,888,122
4 - Ft. Collins 4 - Ft. Collins	McKee Medical Center UCHealth Medical Center of the Rockies	Banner Health UCHealth	Large Large	115 174	\$149,752,329 \$705,627,476	\$51,970,572 \$145,111,094	\$40,427,080 \$119,969,598	\$10,082 \$7,211,812	\$8,680,790 \$43,439,826
4 - Ft. Collins	UCHealth Poudre Valley Hospital	UCHealth	Large	255	\$688,202,062	\$222,786,125	\$163,131,726		\$35,228,538
Total				592	\$1,596,145,706	\$440,976,546	\$340,682,233		\$94,411,962
5 - Grand Junction 5 - Grand Junction	Colorado Canyons Hospital and Medical Center Community Hospital		Small Medium	25 44	\$24,166,786 \$181,695,896	\$4,906,004 \$60,746,033	\$14,522,562 \$44,230,250	\$318,335 \$6,008,394	\$3,275,923 \$49,364,023
5 - Grand Junction	St. Mary's Hospital & Medical Center, Inc.	SCL Health	Large	346	\$476,445,464	\$234,917,331	\$68,963,561	\$8,495,829	\$85,478,564
Total				415	\$682,308,146	\$300,569,368	\$127,716,373	\$14,822,558	\$138,118,510
6 - Greeley 6 - Greeley	UCHealth Longs Peak Hospital North Colorado Medical Center	UCHealth Banner Health	Medium Large	51 378	\$127,993,827 \$409,886,625	\$62,986,133 \$193,667,820	\$75,820,873 \$99,672,152	\$6,438,224 \$1,048,759	\$8,927,783 \$37,861,696
Total	North Colorado medical center	banner neattr	Laige	479	\$537,880,452	\$256,653,953	\$175,493,025		\$46,789,479
7 - Pueblo	Parkview Medical Center		Large	350	\$1,041,293,940	\$537,643,217	\$281,077,515		\$30,465,227
7 - Pueblo Total	St. Mary-Corwin Medical Center	Centura Health CHI	Large	408 758	\$281,785,047 \$1,323,078,987	\$161,018,451 \$698,661,668	\$80,327,887 \$361,405,402	\$4,632,433 \$22,541,561	\$15,574,640 \$46,039,867
8 - East	Arkansas Valley Regional Medical Center		Medium	55	\$18,931,083	\$12,475,363	\$6,033,055	\$2,177,572	\$3,913,058
8 - East	East Morgan County Hospital	Banner Health	Small	25	\$11,381,961	\$4,396,838	\$3,753,597	\$6,154	\$2,022,637
8 - East 8 - East	Haxtun Hospital District Heart of the Rockies Regional Medical Center		Small Small	25 25	\$53,870,555	\$10,210,349	\$10,066,200	\$1,409,672	\$3,184,527
8 - East	Keefe Memorial Health Service District		Small	25	\$33,070,333	\$10,210,547	\$10,000,200	\$1,407,072	\$5,10 <del>4</del> ,527
8 - East	Kit Carson County Health Service District		Small	19					
8 - East 8 - East	Lincoln Community Hospital Melissa Memorial Hospital		Small Small	15 15	\$5,218,107 \$4,327,419	\$1,244,693 \$1,356,333	\$3,444,133 \$1,333,259		\$941,958
8 - East	Mt. San Rafael Hospital		Small	25	\$19,811,015	\$15,622,550	\$9,516,955	\$134,000	\$941,950
8 - East	Prowers Medical Center		Small	25	\$7,035,732	\$8,534,364	-\$31,909	\$76,108	\$179,186
8 - East	Rio Grande Hospital	Com Lude Mellow	Small	17	\$10,077,218	\$2,304,584	\$2,594,201	\$134,470	\$564,740
8 - East 8 - East	San Luis Valley Health Conejos County Hospital Sedgwick County Health Center	San Luis Valley	Small Small	17 15	\$3,364,646 \$3,526,780	\$1,701,754 -\$480,067	\$467,446 \$1,410,368	\$344,556 \$113,295	\$285,965 \$222,894
8 - East	Southeast Colorado Hospital District		Small	23	\$4,660,408	\$636,992	\$617,111	\$275,170	\$548,667
8 - East	Spanish Peaks Regional Health Center	Contrast United City	Small	20	\$4,933,442	\$3,886,444	\$428,960		\$1,122,831
8 - East 8 - East	St. Thomas More Hospital Sterling Regional MedCenter	Centura Health CHI Banner Health	Small Small	25 25	\$72,881,420 \$36,429,399	\$45,204,923 \$11,529,598	\$32,117,766 \$4,887,140		\$4,274,279 \$5,177,317
8 - East	Weisbrod Memorial County Hospital		Small	25	-\$292,884	\$373,526	\$389,077		\$35,417
8 - East	Wray Community District Hospital		Small	16	\$6,471,060	\$3,050,273	\$3,742,888		\$118,305
8 - East 8 - East	Yuma District Hospital Colorado Plains Medical Center		Small Medium	15 50	\$39,899,758	\$23,705,891	\$11,375,357	\$2,926,343	\$7,134,756
8 - East 8 - East	San Luis Valley Health Regional Medical Center	San Luis Valley	Medium	49	\$54,547,246	\$23,705,891 \$33,682,562	\$13,138,013		\$7,134,756
Total				551	\$357,074,366	\$179,436,970	\$105,283,618	\$15,273,137	\$33,625,709
9 - West 9 - West	Animas Surgical Hospital Aspen Valley Hospital		Small Small	12 25	\$46,457,212 \$19,518,995	\$8,730,173 \$4,808,820	\$19,813,171 \$14,227,268	\$5,272,841 \$1,245,718	\$4,072,980 \$2,137,643
9 - West	Grand River Hospital District		Small	25	\$19,518,995	\$10,706,691	\$14,227,200	\$1,245,718	\$9,134,245
9 - West	Gunnison Valley Health		Small	24	\$17,933,988	\$10,070,789	\$12,331,528		
9 - West	Memorial Regional Health		Small	25					
9 - West 9 - West	Middle Park Medical Center - Kremmling Pagosa Springs Medical Center		Small Small	23 11	\$12,556,447	\$4,322,441	\$10,098,555	\$72,029	\$1,118,197
9 - West	Pioneers Medical Center		Medium	40	\$4,470,436	\$2,385,785	\$3,308,565		,,.,,
9 - West	Rangely District Hospital		Small	25					
9 - West 9 - West	Southwest Health System, Inc. St. Vincent General Hospital District		Small Small	25 25	\$909,416	\$2,940,372	\$694,001	\$42,723	
9 - West	Delta County Memorial Hospital		Medium	49	\$57,064,235	\$22,789,270	\$4,775,546		\$35,256,237
9 - West	Mercy Regional Medical Center	Centura Health CHI	Medium	82	\$262,949,718	\$106,280,212	\$91,946,768	\$7,200,994	\$12,984,568
9 - West 9 - West	Montrose Memorial Hospital St. Anthony Summit Medical Center	Centura Health CHI	Medium	75	\$124,050,804	\$42,096,826	\$15,033,278		\$12,458,608 \$5,243,896
9 - West 9 - West	UCHealth Yampa Valley Medical Center	UCHealth	Medium Medium	35 39	\$49,177,495 \$35,963,286	\$37,029,365 \$8,829,277	\$52,747,759 \$5,760,718		\$5,243,896 \$3,884,239
9 - West	Vail Health Hospital		Medium	58	\$73,439,329	\$16,800,969	\$26,174,674	\$1,009,125	\$6,404,825
9 - West	Valley View Hospital		Medium	78	\$144,970,626	\$45,423,374 \$323,214,364	\$44,125,353		\$7,694,154
Total				676	\$871,109,677		\$312,069,406	\$39,167,971	\$100,389,591

#### Net Patient Revenue by Payertype 2019

DOI	Hospital	System	Size	Beds	Medicare	Medicaid	Commercial	Self Pay	CICP/Other
1 - Boulder	Avista Adventist Hospital	Centura Health Adventist	Large	114	\$35,083,864	\$11,341,167	\$108,025,129	\$8,896,289	-\$4,421,990
1 - Boulder	Boulder Community Health	CCL Usedate	Large	167	\$111,247,046	\$31,537,968	\$182,833,157	\$750,016	\$20,177,406
1 - Boulder 1 - Boulder	Good Samaritan Medical Center Longmont United Hospital	SCL Health Centura Health CHI	Large Large	234 186	\$100,614,466 \$41,459,966	\$12,939,125 \$20,954,321	\$164,627,668 \$80,277,086	\$1,396,866 \$8,036,569	\$8,576,934 -\$6,428,536
Total				701	\$288,405,342	\$76,772,581	\$535,763,040	\$19,079,740	\$17,903,814
2 - Colorado Springs	Children's Hospital Colorado Springs	Children's Hospital CO	Large	99 22	\$16,102	\$22,255,358	\$43,350,026		\$16,210,590
2 - Colorado Springs 2 - Colorado Springs	UCHealth Grandview Hospital UCHealth Pikes Peak Regional Hospital	UCHealth UCHealth	Small Small	15	\$10,542,452 \$8,826,552	\$3,964,958 \$1,741,577	\$18,454,572 \$7,248,344	-\$1,676,163 \$954,334	\$4,431,320 \$408,475
2 - Colorado Springs	Penrose-St. Francis Health Services	Centura Health CHI	Large	522	\$252,912,119	\$74,697,327	\$354,771,358	\$18,126,604	\$15,283,745
2 - Colorado Springs	UCHealth Memorial Hospital Central	UCHealth	Large	553	\$238,846,647	\$151,382,273	\$455,155,064		\$61,110,346
Total 3 - Denver	UCHealth Broomfield Hospital	UCHealth	Medium	<u>1112</u> 40	\$511,143,872 \$4,632,310	\$254,041,493 \$5,030,343	\$878,979,363 \$15,144,790	\$25,481,901 -\$3,301,833	\$97,444,476 \$1,383,498
3 - Denver	Castle Rock Adventist Hospital	Centura Health Adventist	Medium	55	\$24,107,334	\$8,308,352	\$84,912,774	\$3,614,992	\$746,112
3 - Denver 3 - Denver	National Jewish Health	Conture Health CHI	Medium	46	\$32,747,070	\$16,335,679	\$50,460,742 \$60,919,709	\$172,565	\$2,948,230
3 - Denver	OrthoColorado Hospital Children's Hospital Colorado	Centura Health CHI Children's Hospital CO	Medium Large	48 465	\$31,967,918 \$1,312,864	\$52,114 \$368,422,254	\$749,517,617		\$443,676 \$45,825,956
3 - Denver	Denver Health Medical Center		Large	555	\$136,066,994	\$328,282,961	\$255,004,026	\$21,426,425	\$48,468,136
3 - Denver 3 - Denver	Littleton Adventist Hospital Lutheran Medical Center	Centura Health Adventist	Large	231 362	\$90,830,764	\$12,435,909	\$204,419,478 \$173,931,014		-\$2,205,372 \$10,109,734
3 - Denver	North Suburban Medical Center	SCL Health HealthONE	Large Large	157	\$118,963,855 \$44,216,000	\$37,131,729 \$46,821,000	\$97,584,000		\$7,198,000
3 - Denver	Parker Adventist Hospital	Centura Health Adventist	Large	170	\$68,369,765	\$17,129,827	\$219,312,919	\$5,750,344	\$1,664,932
3 - Denver 3 - Denver	Platte Valley Medical Center	SCL Health	Large	98	\$24,233,118	\$29,712,216	\$71,892,450		\$6,547,791
3 - Denver	Porter Adventist Hospital Presbyterian/St. Luke's Medical Center	Centura Health Adventist HealthONE	Large Large	368 680	\$102,208,611 \$86,662,000	\$21,273,327 \$103,721,000	\$167,579,269 \$419,345,000		-\$2,706,600 \$28,736,000
3 - Denver	Rose Medical Center	HealthONE	Large	402	\$83,476,000	\$44,806,000	\$225,590,000	-\$13,178,000	\$15,615,000
3 - Denver 3 - Denver	Sky Ridge Medical Center St. Anthony Hospital	HealthONE Centura Health CHI	Large	284 237	\$131,776,000	\$38,821,000	\$346,950,000		\$27,188,000
3 - Denver	St. Anthony Hospital St. Anthony North Health Campus	Centura Health CHI	Large Large	100	\$127,489,757 \$59,389,913	\$41,806,261 \$23,170,942	\$249,839,589 \$114,681,360		-\$10,788,831 -\$5,923,901
3 - Denver	St. Joseph Hospital	SCL Health	Large	400	\$190,448,605	\$44,112,556	\$323,359,480	\$5,165,498	\$3,369,453
3 - Denver 3 - Denver	Swedish Medical Center The Medical Center of Aurora	HealthONE HealthONE	Large	408 346	\$183,743,000	\$99,206,000	\$364,569,000 \$196,724,000		\$35,288,000
3 - Denver	UCHealth University of Colorado Hospital	UCHealth	Large Large	699	\$130,916,000 \$574,336,057	\$87,352,000 \$284,072,624	\$1,198,503,191	\$7,343,018	\$17,344,000 \$68,864,777
Total				6238	\$2,248,069,673	\$1,658,305,237	\$5,589,724,147	\$1,043,038	\$300,074,438
4 - Ft. Collins 4 - Ft. Collins	Banner Fort Collins Medical Center	Banner Health	Small	23 25	\$9,824,206	\$10,246,464	\$25,485,248	\$88,409 \$1,874,213	\$1,268,825
4 - Ft. Collins	Estes Park Health McKee Medical Center	Banner Health	Small Large	115	\$23,493,004 \$38,146,534	\$5,950,664 \$21,615,281	\$16,934,325 \$74,267,004		\$84,865 \$2,465,858
4 - Ft. Collins	UCHealth Medical Center of the Rockies	UCHealth	Large	174	\$144,090,007	\$51,430,917	\$355,361,697	\$5,674,166	\$11,045,445
4 - Ft. Collins	UCHealth Poudre Valley Hospital	UCHealth	Large	255 592	\$187,669,955 \$403,223,706	\$68,855,793 \$158,099,119	\$405,214,284 \$877,262,558	\$6,160,121 \$16,013,986	\$13,133,998 \$27,998,990
Total 5 - Grand Junction	Colorado Canyons Hospital and Medical Center		Small	25	\$21,198,907	\$2,525,243	\$26,246,854		\$6,039,043
5 - Grand Junction	Community Hospital		Medium	44	\$45,010,898	\$14,236,019	\$81,778,056	\$902,244	\$37,903,568
5 - Grand Junction Total	St. Mary's Hospital & Medical Center, Inc.	SCL Health	Large	346 415	\$137,761,059	\$44,624,625 \$61,385,887	\$183,217,747 \$291,242,656	\$4,398,497 \$6,505,398	\$35,277,768
6 - Greeley	UCHealth Longs Peak Hospital	UCHealth	Medium	51	\$203,970,864 \$20,194,237	\$14,238,247	\$55,315,368		\$79,220,379 -\$448,406
6 - Greeley	North Colorado Medical Center	Banner Health	Large	378	\$103,119,485	\$71,391,246	\$173,170,960	\$12,864,145	\$9,815,092
Total 7 - Pueblo	Parkview Medical Center		Large	479 350	\$123,313,722 \$153,490,649	\$85,629,493 \$43,466,028	\$228,486,328 \$140,858,174		\$9,366,686 -\$1,514,084
7 - Pueblo	St. Mary-Corwin Medical Center	Centura Health CHI	Large	408	\$47,735,152	\$23,740,242	\$49,759,597	\$6,480,047	-\$2,603,193
Total				758	\$201,225,801	\$67,206,270	\$190,617,771	\$11,225,269	-\$4,117,277
8 - East 8 - East	Arkansas Valley Regional Medical Center East Morgan County Hospital	Banner Health	Medium Small	55 25	\$15,075,517 \$13,939,796	\$13,274,061 \$7,569,083	\$5,423,288 \$11,575,702	\$1,190,105 \$989,149	\$643,485 \$537,072
8 - East	Haxtun Hospital District	banner neuten	Small	25	\$15,757,770	\$7,507,005	\$11,575,702	\$707,147	\$557,072
8 - East	Heart of the Rockies Regional Medical Center		Small	25	\$34,860,802	\$12,783,011	\$30,561,900		\$1,037,545
8 - East 8 - East	Keefe Memorial Health Service District Kit Carson County Health Service District		Small Small	25 19	\$3,525,964	\$1,393,674	\$1,875,870	-\$27,840	\$201,841
8 - East	Lincoln Community Hospital		Small	15	\$6,925,943	\$3,899,950	\$767,894	\$252,738	\$4,657,776
8 - East	Melissa Memorial Hospital		Small	15	\$8,563,824	\$1,263,097	\$4,073,882	-\$703,338	\$3,200,966
8 - East 8 - East	Mt. San Rafael Hospital Prowers Medical Center		Small Small	25 25	\$10,387,710 \$12,687,095	\$4,104,625 \$6,662,517	\$17,700,091 \$10,561,246	\$563,038 \$1,951,119	\$719,896
8 - East	Rio Grande Hospital		Small	17	\$8,759,354	\$5,417,153	\$9,267,837	-\$38,979	\$599,943
8 - East	San Luis Valley Health Conejos County Hospital	San Luis Valley	Small	17	\$5,053,371	\$2,923,270	\$1,494,309	\$456,786	\$429,325
8 - East 8 - East	Sedgwick County Health Center Southeast Colorado Hospital District		Small Small	15 23	\$4,667,789 \$6,583,278	\$4,681,989 \$6,074,887	\$2,087,494 \$3,275,220		-\$73,519 -\$544,341
8 - East	Spanish Peaks Regional Health Center		Small	20	\$6,859,429	\$1,919,283	\$3,275,220	-\$144,693	-\$264,801
8 - East	St. Thomas More Hospital	Centura Health CHI	Small	25	\$22,251,267	\$13,973,718	\$33,482,091	\$2,262,318	\$515,941
8 - East 8 - East	Sterling Regional MedCenter Weisbrod Memorial County Hospital	Banner Health	Small Small	25 25	\$19,628,966 \$3,052,202	\$13,184,935 \$1,534,768	\$22,067,896 \$1,244,430		\$2,898,542 -\$2,085
8 - East	Wray Community District Hospital		Small	16	\$6,333,110	\$3,046,558	\$5,697,746		\$6,720,023
8 - East	Yuma District Hospital		Small	15	An 10				
8 - East 8 - East	Colorado Plains Medical Center San Luis Valley Health Regional Medical Center	San Luis Valley	Medium Medium	50 49	\$8,421,830 \$25,173,480	\$7,884,847 \$24,470,178	\$23,568,507 \$27,804,470	\$2,361,820 \$3,178,950	-\$94,667 \$7,731,477
Total			meanan	551	\$222,750,727	\$136,061,603	\$214,867,723		\$28,914,419
9 - West	Animas Surgical Hospital		Small	12	\$8,545,509	\$2,041,466	\$18,294,300		\$2,426,580
9 - West 9 - West	Aspen Valley Hospital Grand River Hospital District		Small Small	25 25	\$25,428,139 \$17,245,011	\$5,127,242 \$13,431,593	\$55,459,389 \$30,086,413		\$3,372,711 -\$7,771,995
9 - West	Gunnison Valley Health		Small	24	\$15,154,952	\$3,318,165	\$30,932,777		<i></i>
9 - West	Memorial Regional Health		Small	25					
9 - West 9 - West	Middle Park Medical Center - Kremmling Pagosa Springs Medical Center		Small Small	23 11	\$10,329,847	\$6,353,788	\$12,499,623	\$2,737,901	-\$2,536,967
9 - West	Pioneers Medical Center		Medium	40	\$9,571,804	\$937,235	\$8,883,727		-\$197,035
9 - West	Rangely District Hospital		Small	25					
9 - West 9 - West	Southwest Health System, Inc. St. Vincent General Hospital District		Small Small	25 25	\$2,006,594	-\$196,779	\$5,189,141	\$677,883	
9 - West	Delta County Memorial Hospital		Medium	49	\$54,234,604	\$13,109,975	\$43,884,301	\$5,102,976	-\$32,368,044
9 - West	Mercy Regional Medical Center	Centura Health CHI	Medium	82	\$72,706,738	\$22,828,403	\$138,371,119		\$316,161
9 - West 9 - West	Montrose Memorial Hospital St. Anthony Summit Medical Center	Centura Health CHI	Medium Medium	75 35	\$40,014,989 \$7,964,986	\$14,140,851 \$5,964,098	\$58,510,072 \$106,036,406		\$6,006,793 -\$3,652,449
9 - West	UCHealth Yampa Valley Medical Center	UCHealth	Medium	39	\$22,405,534	\$11,515,039	\$67,050,522		\$1,519,748
9 - West	Vail Health Hospital		Medium	58	\$38,567,979	\$5,875,969	\$143,613,906	-\$833,583	\$912,787
9 - West Total	Valley View Hospital	_	Medium	78 676	\$48,514,045 \$372,690,731	\$31,426,858 \$135,873,902	\$151,256,178 \$870,067,874		\$11,809,495 -\$20,162,215
Total	* These Critics	l Access Hospitals have a F							-320,102,215

## Total Charges by Payertype 2019

DOI	Hospital	System	Size	Beds	Medicare	Medicaid	Commercial	Self Pay	CICP/Other
1 - Boulder	Avista Adventist Hospital	Centura Health Adventist	Large	114	\$214,230,250	\$93,819,902	\$279,007,078	\$29,387,337	\$8,570,900
1 - Boulder	Boulder Community Health		Large	167	\$738,192,134	\$152,557,863	\$690,374,169		\$76,189,462
1 - Boulder 1 - Boulder	Good Samaritan Medical Center Longmont United Hospital	SCL Health Centura Health CHI	Large Large	234 186	\$717,355,306 \$285,430,045	\$129,810,134 \$137,025,665	\$564,877,213 \$182,930,051	\$20,224,063 \$25,860,300	\$42,602,766 \$9,692,364
Total		centara ricatari erri	Lurge	701	\$1,955,207,735	\$513,213,564	\$1,717,188,512		\$137,055,493
2 - Colorado Springs	Children's Hospital Colorado Springs	Children's Hospital CO	Large	99	\$101,161	\$140,120,939	\$76,659,677	\$3,658,910	\$55,923,223
2 - Colorado Springs 2 - Colorado Springs	UCHealth Grandview Hospital UCHealth Pikes Peak Regional Hospital	UCHealth UCHealth	Small Small	22 15	\$48,274,734 \$22,731,161	\$38,577,814 \$10,374,833	\$43,654,255 \$11,169,699	\$5,982,036 \$1,668,793	\$14,420,431 \$3,653,103
2 - Colorado Springs	Penrose-St. Francis Health Services	Centura Health CHI	Large	522	\$1,688,232,159	\$564,419,171	\$896,091,343		\$248,417,008
2 - Colorado Springs	UCHealth Memorial Hospital Central	UCHealth	Large	553	\$1,479,981,558	\$1,084,186,214	\$992,667,600		\$423,510,466
Total 3 - Denver	UCHealth Broomfield Hospital	UCHealth	Medium	<u>1112</u> 40	\$3,239,320,773 \$17,543,363	\$1,837,678,971 \$24,256,911	\$2,020,242,573 \$35,947,198		\$745,924,232 \$4,438,805
3 - Denver	Castle Rock Adventist Hospital	Centura Health Adventist	Medium	55	\$167,724,152	\$72,638,196	\$222,080,402		\$16,354,854
3 - Denver	National Jewish Health		Medium	46	\$120,901,842	\$39,843,022	\$84,829,575	\$875,393	\$8,273,926
3 - Denver	OrthoColorado Hospital	Centura Health CHI	Medium	48	\$195,842,260	-\$86,776	\$170,031,573		\$4,635,980
3 - Denver 3 - Denver	Children's Hospital Colorado Denver Health Medical Center	Children's Hospital CO	Large Large	465 555	\$8,749,941 \$550,657,400	\$1,468,963,331 \$1,230,887,520	\$1,357,697,549 \$443,191,994		\$145,181,861 \$135,014,387
3 - Denver	Littleton Adventist Hospital	Centura Health Adventist	Large	231	\$701,841,873	\$153,955,159	\$575,144,481	\$41,260,173	\$20,574,542
3 - Denver	Lutheran Medical Center	SCL Health	Large	362	\$901,314,158	\$325,855,999	\$489,105,518		\$42,665,170
3 - Denver 3 - Denver	North Suburban Medical Center Parker Adventist Hospital	HealthONE Centura Health Adventist	Large Large	157 170	\$553,898,000 \$484,694,577	\$678,629,000 \$165,646,847	\$381,878,000 \$570,732,116		\$65,345,000 \$38,870,566
3 - Denver	Platte Valley Medical Center	SCL Health	Large	98	\$119,048,902	\$89,304,130	\$122,827,296		\$23,261,094
3 - Denver	Porter Adventist Hospital	Centura Health Adventist	Large	368	\$667,056,535	\$205,940,842	\$467,291,977		\$25,977,618
3 - Denver 3 - Denver	Presbyterian/St. Luke's Medical Center Rose Medical Center	HealthONE HealthONE	Large Large	680 402	\$854,871,000 \$910,636,000	\$1,032,791,000 \$388,681,000	\$1,375,350,000 \$850,716,000		\$127,179,000 \$108,543,000
3 - Denver	Sky Ridge Medical Center	HealthONE	Large	284	\$1,612,628,000	\$316,633,000	\$1,535,625,000		\$202,208,000
3 - Denver	St. Anthony Hospital	Centura Health CHI	Large	237	\$921,799,860	\$370,526,273	\$612,692,271	\$61,241,905	\$32,808,358
3 - Denver	St. Anthony North Health Campus	Centura Health CHI	Large	100	\$369,875,770	\$225,908,243	\$291,791,088		\$15,261,136
3 - Denver 3 - Denver	St. Joseph Hospital Swedish Medical Center	SCL Health HealthONE	Large Large	400 408	\$1,156,741,202 \$2,029,725,000	\$414,635,292 \$939,215,000	\$1,012,869,840 \$1,414,380,000		\$18,287,791 \$230,076,000
3 - Denver	The Medical Center of Aurora	HealthONE	Large	346	\$1,349,363,000	\$784,393,000	\$766,179,000		\$120,995,000
3 - Denver	UCHealth University of Colorado Hospital	UCHealth	Large	699	\$3,278,754,696	\$1,841,490,064	\$3,113,556,203	\$202,833,691	\$522,829,149
Total 4 - Ft. Collins	Banner Fort Collins Medical Center	Banner Health	Small	6238 23	\$16,975,012,626 \$37,190,231	\$10,770,602,908 \$23,753,798	\$15,896,082,341 \$40,904,727	############ \$2,326,363	\$1,908,963,039 \$4,552,961
4 - Ft. Collins	Estes Park Health	buillet fielden	Small	25	\$48,962,377	\$13,600,113	\$21,214,371	\$3,335,856	\$4,082,823
4 - Ft. Collins	McKee Medical Center	Banner Health	Large	115	\$188,782,394	\$73,842,347	\$117,760,019	\$10,214,430	\$11,305,365
4 - Ft. Collins	UCHealth Medical Center of the Rockies	UCHealth UCHealth	Large	174 255	\$850,836,043	\$197,378,797 \$292,671,917	\$483,112,564		\$66,009,331
4 - Ft. Collins Total	UCHealth Poudre Valley Hospital	UCHealth	Large	592	\$877,743,138 \$2,003,514,183	\$601,246,972	\$574,413,897 \$1,237,405,578	\$35,159,082 \$86,656,028	\$57,762,054 \$143,712,534
5 - Grand Junction	Colorado Canyons Hospital and Medical Center		Small	25	\$45,976,685	\$7,447,555	\$41,221,220		\$9,472,150
5 - Grand Junction	Community Hospital	CCL Use http://www.ccl.uke	Medium	44	\$229,526,910	\$75,079,702	\$133,128,056		\$87,267,591
5 - Grand Junction Total	St. Mary's Hospital & Medical Center, Inc.	SCL Health	Large	346 415	\$616,110,931 \$891,614,526	\$280,996,749 \$363,524,006	\$260,389,929 \$434,739,205	\$37,715,347 \$50,426,961	\$124,914,115 \$221,653,856
6 - Greeley	UCHealth Longs Peak Hospital	UCHealth	Medium	51	\$148,915,569	\$77,202,653	\$132,499,045		\$13,268,929
6 - Greeley	North Colorado Medical Center	Banner Health	Large	378	\$515,962,241	\$266,013,564	\$284,725,054		\$47,988,330
Total 7 - Pueblo	Parkview Medical Center		Large	479 350	\$664,877,810 \$1,195,902,122	\$343,216,217 \$581,219,166	\$417,224,099 \$429,135,537	\$57,579,231 \$32,052,625	\$61,257,259 \$38,341,317
7 - Pueblo	St. Mary-Corwin Medical Center	Centura Health CHI	Large	408	\$331,005,932	\$184,724,835	\$132,373,002	\$12,276,186	\$19,394,418
Total				758	\$1,526,908,054	\$765,944,001	\$561,508,539	\$44,328,811	\$57,735,735
8 - East 8 - East	Arkansas Valley Regional Medical Center East Morgan County Hospital	Banner Health	Medium Small	55 25	\$34,132,805 \$25,516,987	\$25,785,502 \$12,039,850	\$14,285,955 \$16,090,028	\$4,153,549 \$2,006,600	\$5,183,017 \$2,644,450
8 - East	Haxtun Hospital District	bannet neaten	Small	25	\$25,510,707	\$12,037,030	\$10,070,020	\$2,000,000	\$2,044,450
8 - East	Heart of the Rockies Regional Medical Center		Small	25	\$88,976,181	\$23,062,826	\$41,468,464	\$5,301,489	\$4,264,227
8 - East	Keefe Memorial Health Service District		Small	25	\$3,593,482	\$1,393,674	\$1,943,387	\$287,243	\$201,841
8 - East 8 - East	Kit Carson County Health Service District Lincoln Community Hospital		Small Small	19 15	\$12,144,050	\$5,144,643	\$4,939,147	\$1,580,912	\$4,834,048
8 - East	Melissa Memorial Hospital		Small	15	\$12,891,243	\$2,619,430	\$5,407,142		\$4,142,923
8 - East	Mt. San Rafael Hospital		Small	25	\$30,994,133	\$20,094,286	\$28,532,528	\$2,039,268	
8 - East 8 - East	Prowers Medical Center Rio Grande Hospital		Small Small	25 17	\$19,813,882 \$18,844,884	\$15,202,720 \$7,721,737	\$10,713,049 \$12,263,488	\$2,529,229 \$1,736,987	\$1,144,547 \$1,809,441
8 - East	San Luis Valley Health Conejos County Hospital	San Luis Valley	Small	17	\$8,703,346	\$4,787,337	\$2,032,376		\$739,207
8 - East	Sedgwick County Health Center		Small	15	\$8,302,396	\$4,239,645	\$3,788,523	\$2,322,202	\$149,375
8 - East 8 - East	Southeast Colorado Hospital District Spanish Peaks Regional Health Center		Small Small	23 20	\$11,232,880 \$12,031,921	\$6,838,073 \$5,890,297	\$3,899,683 \$2,871,914		\$4,326 \$1,227,797
8 - East 8 - East	St. Thomas More Hospital	Centura Health CHI	Small	20	\$95,672,565	\$5,890,297 \$59,374,372	\$2,871,914 \$67,206,608		\$6,505,895
8 - East	Sterling Regional MedCenter	Banner Health	Small	25	\$56,688,596	\$24,742,233	\$27,948,778	\$2,737,289	\$8,142,486
8 - East	Weisbrod Memorial County Hospital		Small	25	\$2,759,318	\$1,908,294	\$1,633,507		\$60,244
8 - East 8 - East	Wray Community District Hospital Yuma District Hospital		Small Small	16 15	\$13,000,609	\$6,162,712	\$9,441,426	\$744,452	\$6,838,577
8 - East	Colorado Plains Medical Center		Medium	50	\$49,776,664	\$32,542,729	\$36,004,212	\$5,477,787	\$8,577,032
8 - East	San Luis Valley Health Regional Medical Center	San Luis Valley	Medium	49	\$82,870,367	\$60,385,010	\$42,417,922		\$12,127,561
Total 9 - West	Animas Surgical Hospital		Small	551 12	\$587,946,309 \$55,053,232	\$319,935,370 \$10,831,950	\$332,888,137 \$38,625,261	\$48,935,097 \$8,749,507	\$68,596,994 \$6,506,740
9 - West	Aspen Valley Hospital		Small	25	\$45,129,743	\$9,959,669	\$71,623,771	\$5,701,530	\$6,995,766
9 - West	Grand River Hospital District		Small	25	\$38,934,787	\$24,137,392	\$41,616,990	\$7,374,908	\$2,044,025
9 - West	Gunnison Valley Health		Small	24	\$33,129,573	\$13,409,271	\$45,194,130	\$5,468,256	
9 - West 9 - West	Memorial Regional Health Middle Park Medical Center - Kremmling		Small Small	25 23					
9 - West	Pagosa Springs Medical Center		Small	11	\$22,886,294	\$10,676,229	\$22,598,178		\$2,798,626
9 - West	Pioneers Medical Center		Medium	40	\$14,043,095	\$3,345,734	\$12,503,779	\$587,291	
9 - West 9 - West	Rangely District Hospital Southwest Health System, Inc.		Small Small	25 25					
9 - West 9 - West	St. Vincent General Hospital District		Small	25	\$3,382,197	\$3,157,981	\$6,608,322	\$841,469	
9 - West	Delta County Memorial Hospital		Medium	49	\$112,812,580	\$36,403,825	\$49,332,621	\$5,187,073	\$2,916,225
9 - West	Mercy Regional Medical Center	Centura Health CHI	Medium	82	\$336,298,581	\$128,642,382	\$235,018,601		\$17,271,239
9 - West 9 - West	Montrose Memorial Hospital St. Anthony Summit Medical Center	Centura Health CHI	Medium Medium	75 35	\$164,618,614 \$57,234,588	\$56,376,415 \$43,109,951	\$74,334,373 \$164,508,181	\$8,030,745 \$21,642,055	\$24,400,352 \$7,328,054
9 - West	UCHealth Yampa Valley Medical Center	UCHealth	Medium	39	\$58,795,416	\$20,524,085	\$74,044,557		\$6,886,137
9 - West	Vail Health Hospital		Medium	58	\$112,156,438	\$22,758,277	\$172,945,573	\$13,926,769	\$7,337,561
9 - West	Valley View Hospital	_	Medium	78 676	\$194,218,755	\$77,526,574	\$196,372,138		\$29,581,064
Total				0/0	\$1,248,693,893	\$460,859,735	\$1,205,326,475	\$114,338,643	\$114,065,789

## Uncompensated Care Costs by Payertype 2019

DOI	Hospital	System	Size	Beds	Medicare	Medicaid	Commercial	Self Pay	CICP/Other
1 - Boulder	Avista Adventist Hospital	Centura Health Adventist	Large	114	\$164,164	-\$22,761	\$631,351	\$683,745	\$1,587,998
1 - Boulder	Boulder Community Health	CCL Health	Large	167	\$2,743,734	\$575,007	\$2,138,165		\$144,318
1 - Boulder 1 - Boulder	Good Samaritan Medical Center Longmont United Hospital	SCL Health Centura Health CHI	Large Large	234 186	\$174,038 \$65,336	\$56,166 -\$37,090	\$596,315 \$1,201,139	\$1,040,337 \$1,170,051	\$219,587 \$2,385,329
Total				701	\$3,147,272	\$571,321	\$4,566,970	\$2,952,425	\$4,337,232
2 - Colorado Springs 2 - Colorado Springs	Children's Hospital Colorado Springs	Children's Hospital CO	Large	99	Ć4 033		ČEQ. 5.7	\$2,018,191	6477 (70
2 - Colorado Springs 2 - Colorado Springs	UCHealth Grandview Hospital UCHealth Pikes Peak Regional Hospital	UCHealth UCHealth	Small Small	22 15	\$1,032 \$103,551		\$596,567 \$58,786	\$1,133,140 \$185,000	\$177,678 \$613,649
2 - Colorado Springs	Penrose-St. Francis Health Services	Centura Health CHI	Large	522	\$1,339,119	\$387,796	\$2,121,360		\$6,094,200
2 - Colorado Springs	UCHealth Memorial Hospital Central	UCHealth	Large	553	\$850,319	\$709,376	\$2,724,085	\$7,618,877	\$9,157,601
Total 3 - Denver	UCHealth Broomfield Hospital	UCHealth	Medium	<u>1112</u> 40	\$2,294,022 \$671	\$1,097,172	\$5,500,798 \$1,931,288	\$14,353,881 \$2,997,177	\$16,043,128 \$239,199
3 - Denver	Castle Rock Adventist Hospital	Centura Health Adventist	Medium	55	\$36,816	-\$21,560	\$837,019	\$822,593	\$523,543
3 - Denver	National Jewish Health		Medium	46	\$506,354	\$12,302	\$1,150,719	\$112,257	\$26,144
3 - Denver 3 - Denver	OrthoColorado Hospital Children's Hospital Colorado	Centura Health CHI Children's Hospital CO	Medium Large	48 465	\$101,157	-\$829	\$29,992	-\$35,009 \$17,375,159	\$10,488
3 - Denver	Denver Health Medical Center	cinterens nospitat co	Large	555	\$2,473,370	\$455,615	\$6,366,069		\$24,334,271
3 - Denver	Littleton Adventist Hospital	Centura Health Adventist	Large	231	\$167,874	-\$76,359	\$1,069,415		\$1,046,421
3 - Denver 3 - Denver	Lutheran Medical Center North Suburban Medical Center	SCL Health HealthONE	Large Large	362 157	\$80,580 \$186,539	\$54,759 \$533,122	\$917,062 \$979,916	\$4,297,744 \$4,008,826	\$208,796 \$38,813
3 - Denver	Parker Adventist Hospital	Centura Health Adventist	Large	170	\$161,374	-\$8,020	\$1,578,209		\$950,868
3 - Denver	Platte Valley Medical Center	SCL Health	Large	98	\$98,051	\$46,551	\$2,086,430	\$3,241,866	\$888,624
3 - Denver	Porter Adventist Hospital	Centura Health Adventist	Large	368	\$608,500	-\$145,858	\$904,170		\$1,813,274
3 - Denver 3 - Denver	Presbyterian/St. Luke's Medical Center Rose Medical Center	HealthONE HealthONE	Large Large	680 402	\$295,750	\$1,165,593	\$993,820	\$1,998,351 \$3,058,651	\$75,511
3 - Denver	Sky Ridge Medical Center	HealthONE	Large	284	\$109,192	\$269,228	\$1,022,217	\$1,261,728	\$48,574
3 - Denver	St. Anthony Hospital	Centura Health CHI	Large	237	\$566,476	-\$711,786	\$2,110,927	\$2,504,767	\$3,824,017
3 - Denver 3 - Denver	St. Anthony North Health Campus St. Joseph Hospital	Centura Health CHI SCL Health	Large Large	100 400	\$243,122 \$222,158	-\$67,583 \$390,374	\$1,292,395 \$1,098,237		\$1,856,722 \$91,664
3 - Denver	Swedish Medical Center	HealthONE	Large	408	\$449,325	\$809,824	\$1,977,392		\$60,525
3 - Denver	The Medical Center of Aurora	HealthONE	Large	346	\$489,491	\$849,509	\$2,307,602	\$6,231,290	\$64,452
3 - Denver Total	UCHealth University of Colorado Hospital	UCHealth	Large	699 6238	\$2,054,680	\$1,201,245 \$4,756,129	\$4,125,784	\$13,103,241 \$159,105,877	\$12,763,603 \$50,506,513
4 - Ft, Collins	Banner Fort Collins Medical Center	Banner Health	Small	23	\$8,851,481 \$83,201	\$15,878	\$32,778,663 \$745,612	\$967,565	\$10,300,313
4 - Ft. Collins	Estes Park Health		Small	25	\$45,348	\$6,478	\$470,637	\$649,304	\$62,955
4 - Ft. Collins	McKee Medical Center UCHealth Medical Center of the Rockies	Banner Health	Large	115	\$267,755	\$77,731	\$929,136		\$48,099
4 - Ft. Collins 4 - Ft. Collins	UCHealth Poudre Valley Hospital	UCHealth UCHealth	Large Large	174 255	\$310,410 \$546,929	\$232,215 \$301,069	\$2,159,371 \$1,773,644	\$6,308,974 \$6,121,970	\$3,198,028 \$2,747,480
Total				592	\$1,253,643	\$633,371	\$6,078,400		\$6,103,882
5 - Grand Junction	Colorado Canyons Hospital and Medical Center		Small	25	\$263,675	\$7,038	\$194,978		\$67,833
5 - Grand Junction 5 - Grand Junction	Community Hospital St. Mary's Hospital & Medical Center, Inc.	SCL Health	Medium Large	44 346	\$882,954 \$567,266	\$30,573 \$433,339	\$2,229,132 \$2,445,102	\$1,108,910 \$7,393,439	\$1,238,479
Total	st. mary's hospital a medical center, inc.	JCE Heatth	Laige	415	\$1,713,895	\$470,950	\$4,869,212	\$8,820,047	\$1,306,312
6 - Greeley	UCHealth Longs Peak Hospital	UCHealth	Medium	51	\$232,056	-\$6,930	\$434,700		\$1,527,746
6 - Greeley	North Colorado Medical Center	Banner Health	Large	378	\$883,280	\$285,200	\$3,550,276		\$93,087
Total 7 - Pueblo	Parkview Medical Center		Large	479 350	\$1,115,336 \$189,950	\$278,270 \$18,684	\$3,984,976 \$1,223,776		\$1,620,833 \$1,596,071
7 - Pueblo	St. Mary-Corwin Medical Center	Centura Health CHI	Large	408	\$300,575	-\$6,850	\$462,378		\$1,299,415
Total	tale and Melley Deviced Hedical Contern		Marillana	758	\$490,525	\$11,834	\$1,686,154	\$1,832,875	\$2,895,487
8 - East 8 - East	Arkansas Valley Regional Medical Center East Morgan County Hospital	Banner Health	Medium Small	55 25	\$58,021 \$107,197	\$16,586 \$40,593	\$1,300,876 \$417,701	\$361,294 \$555,283	\$288,013 \$46,530
8 - East	Haxtun Hospital District		Small	25	<i>,</i>	••••••	•••••	<i></i>	<i></i> ,
8 - East	Heart of the Rockies Regional Medical Center		Small	25	\$112,500	\$31,921	\$386,160		\$19,371
8 - East 8 - East	Keefe Memorial Health Service District Kit Carson County Health Service District		Small Small	25 19	\$36,957		\$36,957	\$172,467	
8 - East	Lincoln Community Hospital		Small	15			\$467,185	\$853,371	\$113,257
8 - East	Melissa Memorial Hospital		Small	15				\$727,196	
8 - East 8 - East	Mt. San Rafael Hospital Prowers Medical Center		Small Small	25 25	\$324,039	\$149,556 \$3,829	\$535,910 \$120,449		\$160,937
8 - East	Rio Grande Hospital		Small	17	\$59,699 \$5,167	\$3,627	\$120,449		\$400,840
8 - East	San Luis Valley Health Conejos County Hospital	San Luis Valley	Small	17	\$170,667	\$97,086	\$42,241	\$16,352	\$14,306
8 - East	Sedgwick County Health Center		Small	15	\$68,251	\$23,877	\$183,979	\$372,574	
8 - East 8 - East	Southeast Colorado Hospital District Spanish Peaks Regional Health Center		Small Small	23 20	-\$8,743 \$136,595	\$102,100 \$48,324	\$5,948 \$60,057	\$58,650 \$65,517	\$211,287
8 - East	St. Thomas More Hospital	Centura Health CHI	Small	25	\$153,372	\$55,605	\$456,456		\$487,400
8 - East	Sterling Regional MedCenter	Banner Health	Small	25	\$264,017	\$11,604	\$416,299		\$27,911
8 - East 8 - East	Weisbrod Memorial County Hospital Wray Community District Hospital		Small Small	25 16	\$127,340	\$42,707	\$513	\$45,355 \$755,175	\$27,816 \$161
8 - East	Yuma District Hospital		Small	15	\$127,540	J42,707	210	\$755,175	2101
8 - East	Colorado Plains Medical Center		Medium	50	\$389,941	\$255,121	\$284,159		
8 - East	San Luis Valley Health Regional Medical Center	San Luis Valley	Medium	49	\$1,336,960	\$947,554	\$626,294		
Total 9 - West	Animas Surgical Hospital		Small	551 12	\$3,341,980 \$13,390	\$1,826,462 \$15,988	\$5,590,764 \$137,263	\$151,272	
9 - West	Aspen Valley Hospital		Small	25	\$137,140	\$17,729	\$1,454,781	\$1,632,997	\$1,115,551
9 - West	Grand River Hospital District		Small	25	\$21,203	-\$449	\$251,077		\$343,485
9 - West 9 - West	Gunnison Valley Health Memorial Regional Health		Small Small	24 25	\$18,812	\$9,406	\$893,438	\$470,297	
9 - West	Middle Park Medical Center - Kremmling		Small	25					
9 - West	Pagosa Springs Medical Center		Small	11					\$2,229,957
9 - West	Pioneers Medical Center		Medium	40	\$724	\$19,232	\$263,726	\$364,752	\$166,823
9 - West 9 - West	Rangely District Hospital Southwest Health System, Inc.		Small Small	25 25					
9 - West	St. Vincent General Hospital District		Small	25	\$373,962	\$332,410	\$581,718	\$96,953	
9 - West	Delta County Memorial Hospital		Medium	49	\$650,110	\$216,703	\$288,938	\$36,117	\$12,039
9 - West	Mercy Regional Medical Center	Centura Health CHI	Medium	82	\$183,463	-\$133,208	\$1,343,050		\$1,134,422
9 - West 9 - West	Montrose Memorial Hospital St. Anthony Summit Medical Center	Centura Health CHI	Medium Medium	75 35	\$194,220 \$25,729	\$48,742 \$32,539	\$277,907 \$1,598,917		\$2,085,101 \$1,602,434
9 - West	UCHealth Yampa Valley Medical Center	UCHealth	Medium	39	\$263,209	\$110,917	\$760,956		\$914,486
9 - West	Vail Health Hospital		Medium	58	\$83,375	\$45,475	\$1,765,001	\$7,687,990	
9 - West	Valley View Hospital		Medium	78	\$333,509	\$307,276	\$450,053		\$4,578,378
Total		l Access Hospitals have a Fi		676	\$2,298,847	\$1,022,760	\$10,066,824		\$14,195,732

#### Uncompensated Care Charges by Payertype 2019

DOI	Hospital	System	Size	Beds	Medicare	Medicaid	Commercial	Self Pay	CICP/Other
1 - Boulder	Avista Adventist Hospital	Centura Health Adventist	Large	114	\$727,937	-\$100,928	\$2,799,545	\$3,031,870	\$7,041,521
1 - Boulder	Boulder Community Health	CCL Use bb	Large	167	\$12,696,094	\$2,660,733	\$9,893,944	\$269,739	\$667,802
1 - Boulder 1 - Boulder	Good Samaritan Medical Center Longmont United Hospital	SCL Health Centura Health CHI	Large Large	234 186	\$946,378 \$271,385	\$305,415 -\$154,059	\$3,242,621 \$4,989,127	\$5,657,107 \$4,859,997	\$1,194,061 \$9,907,855
Total	zongmont onted hospital		Laige	701	\$14,641,793	\$2,711,161	\$20,925,237	\$13,818,713	\$18,811,239
2 - Colorado Springs	Children's Hospital Colorado Springs	Children's Hospital CO	Large	99	ća 002		¢2,204,424	\$6,016,293	Ć(05 503
2 - Colorado Springs 2 - Colorado Springs	UCHealth Grandview Hospital UCHealth Pikes Peak Regional Hospital	UCHealth UCHealth	Small Small	22 15	\$3,982 \$223,048		\$2,301,626 \$126,624	\$4,371,788 \$398,490	\$685,503 \$1,321,797
2 - Colorado Springs	Penrose-St. Francis Health Services	Centura Health CHI	Large	522	\$6,979,020	\$2,021,057	\$11,055,783	\$17,712,686	\$31,760,833
	UCHealth Memorial Hospital Central	UCHealth	Large	553	\$4,103,072	\$3,422,975	\$13,144,611	\$36,763,596	\$44,188,445
Total 3 - Denver	UCHealth Broomfield Hospital	UCHealth	Medium	<u>1112</u> 40	\$11,309,122 \$1,293	\$5,444,032	\$26,628,644 \$3,721,975	\$65,262,853 \$5,776,155	\$77,956,578 \$460,984
3 - Denver	Castle Rock Adventist Hospital	Centura Health Adventist	Medium	55	\$159,458	-\$93,382	\$3,625,325	\$3,562,841	\$2,267,587
3 - Denver	National Jewish Health	Cartana Haalah Cili	Medium	46	\$762,522	\$18,526	\$1,732,876	\$169,048	\$39,370
3 - Denver 3 - Denver	OrthoColorado Hospital Children's Hospital Colorado	Centura Health CHI Children's Hospital CO	Medium Large	48 465	\$572,298	-\$4,689	\$169,678	-\$198,062 \$47,054,179	\$59,335
3 - Denver	Denver Health Medical Center	enterens nospitat ee	Large	555	\$6,889,127	\$1,269,034	\$17,731,541		\$67,778,738
3 - Denver	Littleton Adventist Hospital	Centura Health Adventist	Large	231	\$914,284	-\$415,869	\$5,824,300	\$11,150,419	\$5,699,069
3 - Denver 3 - Denver	Lutheran Medical Center North Suburban Medical Center	SCL Health HealthONE	Large Large	362 157	\$418,283 \$1,908,000	\$284,247 \$5,453,000	\$4,760,376 \$10,023,000	\$22,309,152 \$41,004,000	\$1,083,837 \$397,000
3 - Denver	Parker Adventist Hospital	Centura Health Adventist	Large	170	\$796,561	-\$39,586	\$7,790,204	\$8,782,888	\$4,693,584
3 - Denver	Platte Valley Medical Center	SCL Health	Large	98	\$285,198	\$135,402	\$6,068,751	\$9,429,542	\$2,584,720
3 - Denver 3 - Denver	Porter Adventist Hospital Presbyterian/St. Luke's Medical Center	Centura Health Adventist HealthONE	Large Large	368 680	\$2,696,913 \$2,209,000	-\$646,453 \$8,706,000	\$4,007,338 \$7,423,000	\$4,830,849 \$14,926,000	\$8,036,550 \$564,000
3 - Denver	Rose Medical Center	HealthONE	Large	402	\$2,209,000	\$8,700,000	\$7,423,000	\$26,133,000	\$304,000
3 - Denver	Sky Ridge Medical Center	HealthONE	Large	284	\$1,106,000	\$2,727,000	\$10,354,000	\$12,780,000	\$492,000
3 - Denver	St. Anthony Hospital St. Anthony North Health Campus	Centura Health CHI	Large	237	\$2,908,375	-\$3,654,421	\$10,837,830	\$12,859,866	\$19,633,104
3 - Denver 3 - Denver	St. Anthony North Health Campus St. Joseph Hospital	Centura Health CHI SCL Health	Large Large	100 400	\$1,220,537 \$1,147,263	-\$339,282 \$2,015,959	\$6,488,157 \$5,671,482	\$10,238,460 \$74,486,506	\$9,321,223 \$473,367
3 - Denver	Swedish Medical Center	HealthONE	Large	408	\$4,239,000	\$7,640,000	\$18,655,000	\$52,289,000	\$571,000
3 - Denver	The Medical Center of Aurora	HealthONE	Large	346	\$4,291,000	\$7,447,000	\$20,229,000	\$54,625,000	\$565,000
3 - Denver Total	UCHealth University of Colorado Hospital	UCHealth	Large	699 6238	\$10,170,646 \$42,695,757	\$5,946,150 \$36,448,636	\$20,422,588 \$165,536,421	\$64,860,902 \$675,398,219	\$63,179,698 \$188,124,123
4 - Ft. Collins	Banner Fort Collins Medical Center	Banner Health	Small	23	\$192,441	\$36,725	\$1,724,584	\$2,237,954	\$108,124,123
4 - Ft. Collins	Estes Park Health		Small	25	\$79,118	\$11,303	\$821,112	\$1,132,827	\$109,836
4 - Ft. Collins 4 - Ft. Collins	McKee Medical Center UCHealth Medical Center of the Rockies	Banner Health UCHealth	Large	115 174	\$883,531 \$1,118,560	\$256,494 \$836,786	\$3,065,935 \$7,781,269	\$7,987,272 \$22,734,319	\$158,717 \$11,524,060
4 - Ft, Collins	UCHealth Poudre Valley Hospital	UCHealth	Large Large	255	\$1,871,121	\$1,029,999	\$6,067,887	\$20,944,128	\$9,399,518
Total				592	\$4,144,771	\$2,171,307	\$19,460,787	\$55,036,500	\$21,301,581
5 - Grand Junction	Colorado Canyons Hospital and Medical Center		Small	25	\$610,992	\$16,308	\$451,804	\$736,173	\$157,184
5 - Grand Junction 5 - Grand Junction	Community Hospital St. Mary's Hospital & Medical Center, Inc.	SCL Health	Medium Large	44 346	\$2,820,116 \$1,904,408	\$97,650 \$1,454,793	\$7,119,750 \$8,208,621	\$3,541,811 \$24,821,021	\$4,157,783
Total	set mary strospicat a medicat denter, mer	502 fielder	Laige	415	\$5,335,516	\$1,568,751	\$15,780,176	\$29,099,005	\$4,314,967
6 - Greeley	UCHealth Longs Peak Hospital	UCHealth	Medium	51	\$727,505	-\$21,727	\$1,362,804	\$4,797,713	\$4,789,552
6 - Greeley Total	North Colorado Medical Center	Banner Health	Large	378 479	\$2,956,131 \$3,683,636	\$954,498 \$932,771	\$11,881,942 \$13,244,746	\$30,330,965 \$35,128,678	\$311,542 \$5,101,094
7 - Pueblo	Parkview Medical Center		Large	350	\$1,117,534	\$109,921	\$7,199,848	\$9,398,275	\$9,390,174
7 - Pueblo	St. Mary-Corwin Medical Center	Centura Health CHI	Large	408	\$1,485,733	-\$33,858	\$2,285,518	\$1,163,706	\$6,422,971
Total 8 - East	Arkansas Valley Regional Medical Center		Medium	758 55	\$2,603,266 \$126,205	\$76,064 \$36,078	\$9,485,366 \$2,829,612	\$10,561,981 \$785,872	\$15,813,145 \$626,474
8 - East	East Morgan County Hospital	Banner Health	Small	25	\$195,230	\$73,929	\$760,729	\$1,011,297	\$84,741
8 - East	Haxtun Hospital District		Small	25					
8 - East 8 - East	Heart of the Rockies Regional Medical Center Keefe Memorial Health Service District		Small Small	25 25	\$244,824 \$67,518	\$69,466	\$840,364 \$67,518	\$1,635,980 \$315,083	\$42,155
8 - East	Kit Carson County Health Service District		Small	19	207,510		207,510	2313,003	
8 - East	Lincoln Community Hospital		Small	15			\$727,120	\$1,328,175	\$176,272
8 - East	Melissa Memorial Hospital		Small	15	6705 400	62/7 444	Č4 245 402	\$1,033,935	
8 - East 8 - East	Mt. San Rafael Hospital Prowers Medical Center		Small Small	25 25	\$795,408 \$91,055	\$367,111 \$5,839	\$1,315,482 \$183,712	\$1,476,230 \$502,002	\$245,465
8 - East	Rio Grande Hospital		Small	17	\$8,311	\$5,657	\$401,450	\$1,641,496	\$644,759
8 - East	San Luis Valley Health Conejos County Hospital	San Luis Valley	Small	17	\$285,329	\$162,313	\$70,621	\$27,338	\$23,917
8 - East 8 - East	Sedgwick County Health Center Southeast Colorado Hospital District		Small Small	15 23	\$107,827 -\$10,806	\$37,723 \$126,194	\$290,661 \$7,352	\$588,614 \$72,491	
8 - East	Spanish Peaks Regional Health Center		Small	20	\$239,050	\$84,570	\$105,104	\$114,659	\$369,767
8 - East	St. Thomas More Hospital	Centura Health CHI	Small	25	\$539,877	\$195,731	\$1,606,751	\$899,788	\$1,715,675
8 - East 8 - East	Sterling Regional MedCenter Weisbrod Memorial County Hospital	Banner Health	Small Small	25 25	\$630,231	\$27,700	\$993,742	\$2,009,719 \$43,882	\$66,627 \$26,912
8 - East			Small	16	\$196,439	\$65,881	\$792	\$43,882	\$26,912
	Wray Community District Hospital		Sinall			JUJ,001			
8 - East	Yuma District Hospital		Small	15					
8 - East	Yuma District Hospital Colorado Plains Medical Center	Son Luis Valley	Small Medium	15 50	\$1,455,076	\$951,991	\$1,060,348	\$189,624	\$1,536,943
	Yuma District Hospital	San Luis Valley	Small	15 50 49	\$1,455,076 \$3,149,641		\$1,060,348 \$1,475,439 \$12,736,796	\$189,624 \$290,501 \$15,131,648	\$496,911
8 - East 8 - East Total 9 - West	Yuma District Hospital Colorado Plains Medical Center San Luis Valley Health Regional Medical Center Animas Surgical Hospital	San Luis Valley	Small Medium Medium Small	15 50 49 551 12	\$1,455,076 \$3,149,641 \$8,121,215 \$50,511	\$951,991 \$2,232,270 \$4,436,797 \$60,311	\$1,475,439 \$12,736,796 \$517,790	\$290,501 \$15,131,648 \$570,636	\$496,911 \$6,056,866 \$7,179
8 - East 8 - East Total 9 - West 9 - West	Yuma District Hospital Colorado Plains Medical Center San Luis Valley Health Regional Medical Center Animas Surgical Hospital Aspen Valley Hospital	San Luis Valley	Small Medium Medium Small Small	15 50 49 551 12 25	\$1,455,076 \$3,149,641 \$8,121,215 \$50,511 \$182,609	\$951,991 \$2,232,270 \$4,436,797 \$60,311 \$23,607	\$1,475,439 \$12,736,796 \$517,790 \$1,937,114	\$290,501 \$15,131,648 \$570,636 \$2,174,417	\$496,911 \$6,056,866 \$7,179 \$1,485,412
8 - East 8 - East Total 9 - West 9 - West 9 - West	Yuma District Hospital Colorado Plains Medical Center San Luis Valley Health Regional Medical Center Animas Surgical Hospital Aspen Valley Hospital Grand River Hospital District	San Luis Valley	Small Medium Medium Small Small Small	15 50 49 551 12 25 25	\$1,455,076 \$3,149,641 \$8,121,215 \$50,511 \$182,609 \$42,086	\$951,991 \$2,232,270 \$4,436,797 \$60,311 \$23,607 -\$891	\$1,475,439 \$12,736,796 \$517,790 \$1,937,114 \$498,357	\$290,501 \$15,131,648 \$570,636 \$2,174,417 \$6,146,507	\$496,911 \$6,056,866 \$7,179
8 - East 8 - East Total 9 - West 9 - West	Yuma District Hospital Colorado Plains Medical Center San Luis Valley Health Regional Medical Center Animas Surgical Hospital Aspen Valley Hospital Grand River Hospital District Gunnison Valley Health Memorial Regional Health	San Luis Valley	Small Medium Medium Small Small	15 50 49 551 12 25 25 24 25	\$1,455,076 \$3,149,641 \$8,121,215 \$50,511 \$182,609	\$951,991 \$2,232,270 \$4,436,797 \$60,311 \$23,607	\$1,475,439 \$12,736,796 \$517,790 \$1,937,114	\$290,501 \$15,131,648 \$570,636 \$2,174,417	\$496,911 \$6,056,866 \$7,179 \$1,485,412
8 - East 8 - East Total 9 - West 9 - West 9 - West 9 - West 9 - West 9 - West	Yuma District Hospital Colorado Plains Medical Center San Luis Valley Health Regional Medical Center Animas Surgical Hospital Aspen Valley Hospital Grand River Hospital District Gunnison Valley Health Memorial Regional Health Middle Park Medical Center - Kremmling	San Luis Valley	Small Medium Medium Small Small Small Small Small Small	15 50 49 551 12 25 25 24 25 23	\$1,455,076 \$3,149,641 \$8,121,215 \$50,511 \$182,609 \$42,086	\$951,991 \$2,232,270 \$4,436,797 \$60,311 \$23,607 -\$891	\$1,475,439 \$12,736,796 \$517,790 \$1,937,114 \$498,357	\$290,501 \$15,131,648 \$570,636 \$2,174,417 \$6,146,507	\$496,911 \$6,056,866 \$7,179 \$1,485,412 \$681,775
8 - East 8 - East <b>Total</b> 9 - West 9 - West	Yuma District Hospital Colorado Plains Medical Center San Luis Valley Health Regional Medical Center Animas Surgical Hospital Aspen Valley Hospital Grand River Hospital District Gunnison Valley Health Memorial Regional Health Middle Park Medical Center - Kremmling Pagosa Springs Medical Center	San Luis Valley	Small Medium Medium Small Small Small Small Small Small Small	15 50 49 551 25 25 24 25 23 11	\$1,455,076 \$3,149,641 \$8,121,215 \$50,511 \$182,609 \$42,086 \$40,634	\$951,991 \$2,232,270 \$4,436,797 \$60,311 \$23,607 -\$891 \$20,317	\$1,475,439 \$12,736,796 \$517,790 \$1,937,114 \$498,357 \$1,929,825	\$290,501 \$15,131,648 \$570,636 \$2,174,417 \$6,146,507 \$1,015,842	\$496,911 \$6,056,866 \$7,179 \$1,485,412 \$681,775 \$4,217,396
8 - East 8 - East Total 9 - West 9 - West 9 - West 9 - West 9 - West 9 - West	Yuma District Hospital Colorado Plains Medical Center San Luis Valley Health Regional Medical Center Animas Surgical Hospital Grand River Hospital District Gunnison Valley Health Memorial Regional Health Middle Park Medical Center - Kremmling Pagosa Springs Medical Center Pioneers Medical Center	San Luis Valley	Small Medium Medium Small Small Small Small Small Small	15 50 49 551 25 25 24 25 23 11 40	\$1,455,076 \$3,149,641 \$8,121,215 \$50,511 \$182,609 \$42,086	\$951,991 \$2,232,270 \$4,436,797 \$60,311 \$23,607 -\$891	\$1,475,439 \$12,736,796 \$517,790 \$1,937,114 \$498,357	\$290,501 \$15,131,648 \$570,636 \$2,174,417 \$6,146,507	\$496,911 \$6,056,866 \$7,179 \$1,485,412 \$681,775 \$4,217,396
8 - East 7 - East 7 - Total 9 - West 9 - West	Yuma District Hospital Colorado Plains Medical Center San Luis Valley Health Regional Medical Center Animas Surgical Hospital Aspen Valley Hospital Grand River Hospital District Gunnison Valley Health Memorial Regional Health Middle Park Medical Center - Kremmling Pagosa Springs Medical Center Pioneers Medical Center Rangely District Hospital Southwest Health System, Inc.	San Luis Valley	Small Medium Medium Small Small Small Small Small Small Small Small Small Small	15 50 49 551 25 25 24 23 11 40 25 25 25	\$1,455,076 \$3,149,641 \$8,121,215 \$50,511 \$182,609 \$42,086 \$40,634 \$855	\$951,991 \$2,232,270 \$4,436,797 \$60,311 \$23,607 -\$891 \$20,317 \$22,714	\$1,475,439 \$12,736,796 \$517,790 \$1,937,114 \$498,357 \$1,929,825 \$311,487	\$290,501 \$15,131,648 \$570,636 \$2,174,417 \$6,146,507 \$1,015,842 \$430,809	\$496,911 \$6,056,866 \$7,179 \$1,485,412 \$681,775 \$4,217,396
8 - East 7 - East 7 - Total 9 - West 9 - West	Yuma District Hospital Colorado Plains Medical Center San Luis Valley Health Regional Medical Center Animas Surgical Hospital Grand River Hospital District Gunnison Valley Health Middle Park Medical Center - Kremmling Pagosa Springs Medical Center Pioneers Medical Center Rangely District Hospital Southwest Health System, Inc. St. Vincent General Hospital District	San Luis Valley	Small Medium Medium Small Small Small Small Small Medium Small Small Small Small	15 50 49 551 12 25 25 24 25 23 11 40 5 25 25 25	\$1,455,076 \$3,149,641 \$8,121,215 \$50,511 \$182,609 \$42,086 \$40,634 \$855 \$855 \$466,187	\$951,991 \$2,232,270 \$4,436,797 \$60,311 \$23,607 -\$891 \$20,317 \$22,714 \$414,389	\$1,475,439 \$12,736,796 \$517,790 \$1,937,114 \$498,337 \$1,929,825 \$311,487 \$725,180	\$290,501 \$15,131,648 \$570,636 \$2,174,417 \$6,146,507 \$1,015,842 \$430,809 \$120,863	\$496,911 \$6,056,866 \$7,179 \$1,485,412 \$681,775 \$4,217,396 \$197,035
8 - East 8 - East <b>7 total</b> 9 - West 9 - West	Yuma District Hospital Colorado Plains Medical Center San Luis Valley Health Regional Medical Center Animas Surgical Hospital Aspen Valley Hospital Grand River Hospital District Gunnison Valley Health Middle Park Medical Center - Kremmling Pagosa Springs Medical Center Pioneers Medical Center Rangely District Hospital Southwest Health System, Inc. St. Vincent General Hospital District Delta County Memorial Hospital		Small Medium Wedium Small Small Small Small Small Small Small Small Small Small Small Small Small	15 50 49 551 25 25 23 11 40 25 23 11 40 25 25 25 49	\$1,455,076 \$3,149,641 \$8,121,215 \$50,511 \$182,609 \$42,086 \$40,634 \$855 \$466,187 \$1,513,741	\$951,991 \$2,232,270 \$4,436,797 \$60,311 \$23,607 -\$891 \$20,317 \$22,714 \$22,714 \$414,389 \$504,580	\$1,475,439 \$12,736,796 \$517,790 \$1,937,114 \$498,357 \$1,929,825 \$311,487 \$311,487 \$725,180 \$672,774	\$290,501 \$15,131,648 \$570,636 \$2,174,417 \$6,146,507 \$1,015,842 \$430,809 \$120,863 \$84,097	\$496,911 \$6,056,866 \$7,179 \$1,485,412 \$681,775 \$4,217,396 \$197,035 \$28,032
8 - East 7 - East 7 - Total 9 - West 9 - West	Yuma District Hospital Colorado Plains Medical Center San Luis Valley Health Regional Medical Center Animas Surgical Hospital Grand River Hospital District Gunnison Valley Health Middle Park Medical Center - Kremmling Pagosa Springs Medical Center Pioneers Medical Center Rangely District Hospital Southwest Health System, Inc. St. Vincent General Hospital District	San Luis Valley	Small Medium Medium Small Small Small Small Small Medium Small Small Small Small	15 50 49 551 12 25 25 24 25 23 11 40 5 25 25 25	\$1,455,076 \$3,149,641 \$8,121,215 \$50,511 \$182,609 \$42,086 \$40,634 \$855 \$855 \$466,187	\$951,991 \$2,232,270 \$4,436,797 \$60,311 \$23,607 -\$891 \$20,317 \$22,714 \$414,389	\$1,475,439 \$12,736,796 \$517,790 \$1,937,114 \$498,337 \$1,929,825 \$311,487 \$725,180	\$290,501 \$15,131,648 \$570,636 \$2,174,417 \$6,146,507 \$1,015,842 \$430,809 \$120,863	\$496,911 \$6,056,866 \$7,179 \$1,485,412 \$681,775 \$4,217,396 \$197,035
8 - East 8 - East <b>Total</b> 9 - West 9 - Wes	Yuma District Hospital Colorado Plains Medical Center San Luis Valley Health Regional Medical Center Animas Surgical Hospital Aspen Valley Hospital Grand River Hospital District Gunnison Valley Health Middle Park Medical Center - Kremmling Pagosa Springs Medical Center Pioneers Medical Center Rangely District Hospital Southwest Health System, Inc. St. Vincent General Hospital District Delta County Memorial Hospital Mercy Regional Hospital St. Anthony Summit Medical Center	Centura Health CHI Centura Health CHI	Small Medium Medium Small Small Small Small Medium Medium Medium Medium Medium	15 50 49 551 12 25 25 24 25 23 111 40 25 25 25 25 49 82 75 35	\$1,455,076 \$3,149,641 \$8,121,215 \$50,511 \$182,609 \$42,086 \$40,634 \$855 \$466,187 \$1,513,741 \$642,125 \$552,820 \$92,108	\$951,991 \$2,232,270 \$4,436,797 \$60,311 \$23,607 -\$891 \$20,317 \$22,714 \$22,714 \$414,389 \$504,580 -\$466,233 \$138,738 \$116,488	\$1,475,439 \$12,736,796 \$517,790 \$1,937,114 \$498,357 \$1,929,825 \$311,487 \$311,487 \$311,487 \$4,700,714 \$4,700,714 \$5,724,016	\$290,501 \$15,131,648 \$570,638 \$2,174,417 \$6,146,507 \$1,015,842 \$430,809 \$120,863 \$84,097 \$1,922,936 \$2,778,861 \$5,233,353	\$496,911 \$6,056,866 \$7,179 \$1,485,412 \$681,775 \$4,217,396 \$197,035 \$28,032 \$3,970,511 \$5,934,951 \$5,736,607
8 - East 8 - East <b>Total</b> 9 - West 9 - Wes	Yuma District Hospital Colorado Plains Medical Center San Luis Valley Health Regional Medical Center Animas Surgical Hospital Aspen Valley Hospital Grand River Hospital District Gunnison Valley Health Middle Park Medical Center - Kremmling Pagosa Springs Medical Center Pioneers Medical Center Rangely District Hospital Southwest Health System, Inc. St. Vincent General Hospital Delta County Memorial Hospital Mercy Regional Medical Center Montrose Memorial Hospital St. Anthony Summit Medical Center	Centura Health CHI	Small Medium Medium Small Small Small Small Small Small Small Small Small Medium Medium Medium Medium	15 50 49 551 12 25 24 25 23 111 40 25 25 25 25 25 25 25 25 25 25 25 25 39	\$1,455,076 \$3,149,641 \$8,121,215 \$50,511 \$182,609 \$42,086 \$40,634 \$40,634 \$555 \$466,187 \$1,513,741 \$642,125 \$552,820 \$92,108 \$426,596	\$951,991 \$2,232,270 \$4,436,797 \$60,311 \$23,607 \$20,317 \$22,714 \$22,714 \$414,389 \$504,580 -\$466,233 \$138,738 \$116,488 \$179,769	\$1,475,439 \$12,736,796 \$1517,790 \$1,937,114 \$498,357 \$1,929,825 \$311,487 \$725,180 \$672,774 \$4,700,714 \$5,724,016 \$1,233,317	\$290,501 \$15,131,648 \$570,636 \$2,174,417 \$6,146,507 \$1,015,842 \$430,809 \$120,863 \$84,097 \$1,922,936 \$2,778,861 \$5,233,353 \$2,665,918	\$496,911 \$6,056,866 \$7,179 \$1,485,412 \$681,775 \$4,217,396 \$197,035 \$28,032 \$3,970,511 \$5,736,607 \$1,482,150
8 - East 8 - East <b>Total</b> 9 - West 9 - Wes	Yuma District Hospital Colorado Plains Medical Center San Luis Valley Health Regional Medical Center Animas Surgical Hospital Aspen Valley Hospital Grand River Hospital District Gunnison Valley Health Middle Park Medical Center - Kremmling Pagosa Springs Medical Center Pioneers Medical Center Rangely District Hospital Southwest Health System, Inc. St. Vincent General Hospital District Delta County Memorial Hospital Mercy Regional Hospital St. Anthony Summit Medical Center	Centura Health CHI Centura Health CHI	Small Medium Medium Small Small Small Small Medium Medium Medium Medium Medium	15 50 49 551 12 25 25 24 25 23 111 40 25 25 25 25 49 82 75 35	\$1,455,076 \$3,149,641 \$8,121,215 \$50,511 \$182,609 \$42,086 \$40,634 \$855 \$466,187 \$1,513,741 \$642,125 \$552,820 \$92,108	\$951,991 \$2,232,270 \$4,436,797 \$60,311 \$23,607 -\$891 \$20,317 \$22,714 \$22,714 \$414,389 \$504,580 -\$466,233 \$138,738 \$116,488	\$1,475,439 \$12,736,796 \$517,790 \$1,937,114 \$498,357 \$1,929,825 \$311,487 \$311,487 \$311,487 \$4,700,714 \$4,700,714 \$5,724,016	\$290,501 \$15,131,648 \$570,638 \$2,174,417 \$6,146,507 \$1,015,842 \$430,809 \$120,863 \$84,097 \$1,922,936 \$2,778,861 \$5,233,353	\$496,911 \$6,056,866 \$7,179 \$1,485,412 \$681,775 \$4,217,396 \$197,035 \$28,032 \$3,970,511 \$5,934,951 \$5,736,607

Operating Ex	pense Mix				Patient			Building &	Oth an	Unallesse
		Sustam	6:	Pode	Service	Other	Admin	Major	Other	Unallocated
DOI 1 - Boulder	Hospital Avista Adventist Hospital	System Centura Health Adventist		114 Beas	Expense \$107,156,365	\$17,268,811	\$5,935,323	Equipment \$11,079,431	Expense	Expense
I - Boulder	Boulder Community Health		Large	167	\$183,077,927	\$39,682,180	\$29,785,475	\$45,739,510	\$71,067,211	
1 - Boulder 1 - Boulder	Good Samaritan Medical Center Longmont United Hospital	SCL Health Centura Health CHI	Large Large	234 186	\$159,885,475 \$103,458,240	\$64,322,633 \$23,677,372	\$35,028,165 \$10,289,363	\$13,634,032 \$18,435,178		\$1
Total				701	\$553,578,007	\$144,950,997	\$81,038,326	\$88,888,151	\$71,067,211	Ş
2 - Colorado Springs 2 - Colorado Springs	Children's Hospital Colorado Springs UCHealth Grandview Hospital	Children's Hospital CO UCHealth	Large Small	99 22	\$61,309,953 \$22,558,923	\$2,709,280 \$5,769,860	\$21,208,219 \$4,310,840	\$7,766,646 \$6,502,651		\$( \$(
2 - Colorado Springs	UCHealth Pikes Peak Regional Hospital	UCHealth	Small	15	\$14,540,853	\$2,062,556	\$3,637,392	\$2,865,376		
2 - Colorado Springs 2 - Colorado Springs	Penrose-St. Francis Health Services UCHealth Memorial Hospital Central	Centura Health CHI UCHealth	Large Large	522 553	\$471,475,243 \$595,272,582	\$111,624,424 \$99,679,651	\$32,471,560 \$90,150,006	\$53,403,616 \$62,562,986		\$0
Total				1112	\$1,165,157,554	\$221,845,770	\$151,778,017	\$133,101,275		\$0
3 - Denver 3 - Denver	UCHealth Broomfield Hospital Castle Rock Adventist Hospital	UCHealth Centura Health Adventist	Medium Medium	40 55	\$24,334,547 \$83,861,617	\$5,143,376 \$13,746,841	\$5,489,238 \$4,222,403	\$10,885,723 \$14,307,724		\$0
3 - Denver	National Jewish Health		Medium	46	\$120,248,830	\$2,799,070	\$52,308,855	\$13,853,897	\$93,633,742	ŞI
3 - Denver 3 - Denver	OrthoColorado Hospital Children's Hospital Colorado	Centura Health CHI Children's Hospital CO	Medium Large	48 465	\$47,645,900 \$741,054,262	\$6,579,812 \$90,727,787	\$8,232,667 \$148,086,971	\$3,392,728 \$122,116,226	\$58,756,725	ŞI
3 - Denver	Denver Health Medical Center		Large	555	\$523,402,500	\$12,653,651	\$331,926,142	\$91,542,040		
8 - Denver 8 - Denver	Littleton Adventist Hospital Lutheran Medical Center	Centura Health Adventist SCL Health	Large Large	231 362	\$193,802,299 \$207,112,687	\$35,728,021 \$69,250,862	\$13,770,685 \$53,602,000	\$31,485,348 \$19,706,820		ŞI
3 - Denver	North Suburban Medical Center	HealthONE	Large	157	\$84,574,000	\$4,688,000	\$41,896,000	\$17,253,000	\$29,061,000	<i>.</i>
8 - Denver 8 - Denver	Parker Adventist Hospital Platte Valley Medical Center	Centura Health Adventist SCL Health	Large Large	170 98	\$188,471,346 \$65,725,114	\$31,971,592 \$37,875,837	\$10,998,637 \$17,266,830	\$32,415,798 \$9,020,033		ŞI
3 - Denver	Porter Adventist Hospital	Centura Health Adventist	Large	368	\$239,147,563	\$35,867,540	\$15,352,862	\$28,248,812		÷.
3 - Denver 3 - Denver	Presbyterian/St. Luke's Medical Center Rose Medical Center	HealthONE HealthONE	Large Large	680 402	\$247,566,000 \$136,541,000	\$22,334,000 \$7,428,000	\$98,691,000 \$65,464,000	\$51,566,000 \$33,887,000	\$55,411,000 \$37,810,000	
3 - Denver	Sky Ridge Medical Center	HealthONE	Large	284	\$188,515,000	\$9,693,000	\$85,748,000	\$38,446,000	\$48,608,000	
3 - Denver 3 - Denver	St. Anthony Hospital	Centura Health CHI	Large	237 100	\$270,757,217	\$64,920,819	\$14,375,493	\$41,128,119		
3 - Denver 3 - Denver	St. Anthony North Health Campus St. Joseph Hospital	Centura Health CHI SCL Health	Large Large	400	\$125,760,332 \$309,160,805	\$30,501,811 \$104,799,098	\$10,638,366 \$75,999,397	\$22,669,952 \$38,057,403		Şi
3 - Denver	Swedish Medical Center	HealthONE	Large	408	\$262,278,000	\$16,783,000	\$104,214,000	\$53,021,000	\$68,950,000	
8 - Denver 8 - Denver	The Medical Center of Aurora UCHealth University of Colorado Hospital	HealthONE UCHealth	Large Large	346 699	\$182,184,000 \$1,290,513,759	\$13,721,000 \$234,115,267	\$79,241,000 \$165,069,099	\$36,862,000 \$120,379,646	\$55,861,000 \$2,079,089	SI
Fotal				6238	\$5,554,465,985		\$1,409,104,374	\$833,053,042	\$564,580,553	\$I
4 - Ft. Collins 4 - Ft. Collins	Banner Fort Collins Medical Center Estes Park Health	Banner Health	Small Small	23 25	\$20,595,814	\$194,290 \$328,455	\$9,188,578 \$191,069	\$10,201,929 \$5,640,898	\$3,481,546 \$3,422,820	\$3,450,87 \$43,104,79
4 - Ft. Collins	McKee Medical Center	Banner Health	Large	115	\$61,003,997	\$1,133,277	\$27,882,313	\$12,759,393	\$19,504,523	, . , .
4 - Ft. Collins 4 - Ft. Collins	UCHealth Medical Center of the Rockies UCHealth Poudre Valley Hospital	UCHealth UCHealth	Large Large	174 255	\$332,055,496 \$399,517,854	\$42,623,716 \$54,567,361	\$50,234,590 \$46,520,988	\$30,071,851 \$39,084,827		
Fotal		Serieuti		592	\$813,173,161	\$98,847,099	\$134,017,539	\$97,758,897	\$26,408,889	\$46,555,66
5 - Grand Junction 5 - Grand Junction	Colorado Canyons Hospital and Medical Center Community Hospital		Small Medium	25 44				\$5,285,606 \$17,616,331	\$8,585,265	\$41,067,68 \$141,793,393
5 - Grand Junction	St. Mary's Hospital & Medical Center, Inc.	SCL Health	Large	346	\$216,852,698	\$102,648,201	\$49,017,117	\$27,949,376	\$0,505,205	;( (۱۹۱
Fotal 6 - Greeley	UCHealth Longs Peak Hospital	UCHealth	Medium	415 51	\$216,852,698 \$74,663,749	\$102,648,201 \$19,085,042	\$49,017,117 \$12,838,898	\$50,851,313	\$8,585,265	\$182,861,075
6 - Greeley	North Colorado Medical Center	Banner Health	Large	378	\$176,487,787	\$4,153,028	\$70,958,145	\$16,763,591 \$48,521,512	\$51,050,762	
Total 7 - Pueblo	Parkview Medical Center		Large	479 350	\$251,151,536 \$186,565,663	\$23,238,070 \$22,629,270	\$83,797,043 \$129,542,263	\$65,285,103 \$16,980,000	\$51,050,762 \$43,012,555	\$(
7 - Pueblo	St. Mary-Corwin Medical Center	Centura Health CHI	Large	408	\$99,442,425	\$19,891,526	\$5,540,925	\$13,495,764	\$43,012,333	Ş
Fotal	Antenno Valley Degingel Medical Conter		Madium	758	\$286,008,088	\$42,520,796	\$135,083,188	\$30,475,764	\$43,012,555	\$1
8 - East 8 - East	Arkansas Valley Regional Medical Center East Morgan County Hospital	Banner Health	Medium Small	55 25	\$3,660,324 \$17,540,216	\$7,275,766 \$169,925	\$1,704,049 \$7,879,493	\$5,089,882 \$3,082,014	\$3,466,406	\$20,814,193
3 - East	Haxtun Hospital District		Small	25	A 100 050	40. 170.017	100 (D0 0 (0		40.440.007	
8 - East 3 - East	Heart of the Rockies Regional Medical Center Keefe Memorial Health Service District		Small Small	25 25	\$41,132,850	\$2,478,067	\$22,139,249	\$7,923,711 \$826,866	\$2,143,887	\$3,246,442
3 - East	Kit Carson County Health Service District		Small	19						+-,,
8 - East 8 - East	Lincoln Community Hospital Melissa Memorial Hospital		Small Small	15 15	\$10,633,211		\$7,244,995	\$750,756 \$1,947,887	\$355,214 \$581,576	\$15,699,920
8 - East	Mt. San Rafael Hospital		Small	25	\$3,872,139	\$7,468,031	\$1,137,089	\$1,248,893		\$20,221,76
8 - East 8 - East	Prowers Medical Center Rio Grande Hospital		Small Small	25 17	\$17,239,790 \$14,832,732	\$3,860,975 \$6,780,678	\$3,037,707 \$913,569	\$2,479,975 \$3,801,179	\$5,890,755 \$47,200	SI
3 - East	San Luis Valley Health Conejos County Hospital	San Luis Valley	Small	17		\$0,700,070	\$715,507	\$970,668	\$859,052	\$8,480,20
8 - East 3 - East	Sedgwick County Health Center Southeast Colorado Hospital District		Small Small	15 23	\$6,212,738	\$1,118,992	\$3,865,132	\$802,667 \$1,518,837	\$17,937,932	
B - East	Spanish Peaks Regional Health Center		Small	20				\$1,764,500	\$2,376,004	\$12,972,36
B - East	St. Thomas More Hospital	Centura Health CHI	Small	25	\$47,130,399	\$11,184,525	\$3,124,997	\$5,285,346	¢( 433 854	
8 - East 8 - East	Sterling Regional MedCenter Weisbrod Memorial County Hospital	Banner Health	Small Small	25 25	\$25,043,567	\$962,939	\$12,803,883	\$5,376,014 \$472,590	\$6,432,851 \$8,206,336	
B - East	Wray Community District Hospital		Small	16				\$1,057,261	\$22,901,411	
8 - East 3 - East	Yuma District Hospital Colorado Plains Medical Center		Small Medium	15 50	\$12,979,826	\$9,516,033	\$9,855,338	\$1,906,461	\$1,284,845	
3 - East	San Luis Valley Health Regional Medical Center	San Luis Valley	Medium	49				\$7,562,757	\$7,010,226	\$74,194,00
Fotal 9 - West	Animas Surgical Hospital		Small	551 12	\$200,277,791 \$16,700,704	\$50,815,930 \$1,295,343	\$73,705,501 \$6,473,595	\$53,868,265 \$6,415,269	\$79,493,695 \$882,464	\$155,628,89
- West	Aspen Valley Hospital		Small	25				\$19,003,646	\$2,207,826	\$86,073,16
9 - West 9 - West	Grand River Hospital District Gunnison Valley Health		Small Small	25 24	\$18,734,863	\$202,063	\$26,399,600	\$5,418,473 \$4,084,907	\$2,921,822 \$545,004	\$5,389,43 \$40,716,66
- West	Memorial Regional Health		Small	25				\$4,004,707	\$545,004	\$40,710,00
) - West ) - West	Middle Park Medical Center - Kremmling Pagosa Springs Medical Center		Small Small	23 11				\$3,387,279	\$1,389,717	\$30,793,90
- West	Pioneers Medical Center		Medium	40				\$4,572,035	\$1,389,717	\$4,001,71
- West	Rangely District Hospital		Small	25	\$10,717,462	\$1,142,379	\$2,241,581	\$2,462,580		
9 - West 9 - West	Southwest Health System, Inc. St. Vincent General Hospital District		Small Small	25 25	\$5,367,540	\$287,220	\$5,349,347 \$4,273,480	\$885,183 \$952,970	\$341,139	
- West	Delta County Memorial Hospital		Medium	49			\$82,649,919	\$6,439,656		
) - West ) - West	Mercy Regional Medical Center Montrose Memorial Hospital	Centura Health CHI	Medium Medium	82 75	\$161,855,516 \$54,842,059	\$25,048,238 \$16,231,580	\$7,678,809 \$41,964,351	\$16,494,831 \$5,173,752		Şi
- West	St. Anthony Summit Medical Center	Centura Health CHI	Medium	35	\$54,933,840	\$14,269,144	\$3,957,548	\$9,772,452		
9 - West 9 - West	UCHealth Yampa Valley Medical Center	UCHealth	Medium	39	\$68,643,446	\$7,751,988		\$11,807,849	\$911	Şi
	Vail Health Hospital		Medium	58	672 054 020	625 040 000	637 002 4/2	\$35,789,553	\$163,558,405	CT2 909 044
9 - West	Valley View Hospital		Medium	78	\$73,856,839	\$25,919,890	\$37,982,163	\$26,423,915		\$72,808,016

#### Bad Debt Charges Total

ize	Hospital	System	DOI	Beds		2014	2015	2016	2017	2018	2019
	Animas Surgical Hospital		9 - West	12	Rural						\$1,098,01
	Aspen Valley Hospital Banner Fort Collins Medical Center		9 - West 4 - Ft. Collins	25	CAH	Opened 4/3/2015		\$3,048,842	\$1,472,707	\$1,838,129	\$3,769,46 \$2,614,83
	Colorado Canyons Hospital and Medical Center		5 - Grand Junction	25	CAH	opened 4/3/2013		\$1,366,187	\$1,241,459	\$1,362,304	\$1,630,75
5	East Morgan County Hospital	Banner Health	8 - East	25	CAH	\$1,289,995	\$944,649	\$586,558	\$959,651	\$1,009,200	\$1,095,32
less)	Estes Park Health		4 - Ft. Collins	25	CAH	\$2,348,697	\$2,842,492	\$3,643,810	\$4,222,087	\$330,712	\$1,130,25
	Grand River Hospital District		9 - West	25 24	CAH CAH	\$5,890,625	\$5,847,318	\$7,856,539	\$5,241,351	\$7,772,273	\$5,110,8
P	Gunnison Valley Health Haxtun Hospital District		9 - West 8 - East	24	CAH	\$1,451,353	\$1,176,909 \$200,509	\$1,926,600 \$317,628	\$2,325,772 \$208,450	\$3,648,063 \$188,672	\$2,031,68
	Heart of the Rockies Regional Medical Center		8 - East	25	CAH	\$3,352,073	\$3,790,225	\$4,174,079	\$2,910,055	\$2,715,687	\$2,264,54
beds	Keefe Memorial Health Service District		8 - East	25	CAH*						\$414,92
<u>م</u>	Kit Carson County Health Service District Lincoln Community Hospital		8 - East 8 - East	19 15	CAH* CAH*						\$2,203,39
(25	Melissa Memorial Hospital		8 - East	15	CAH	-\$236,868	\$102,000	\$440,850		\$639,277	\$2,203,39 \$957,24
	Memorial Regional Health		9 - West	25	CAH*	\$250,000	\$102,000	\$110,000		\$057,277	<i>Ş,</i> ,,,,,,,,,,,,,,,,,,,,,,,,,,,,,,,,,,,
Small	Middle Park Medical Center - Kremmling		9 - West	23	CAH						
Ę.	Mt. San Rafael Hospital		8 - East	25	CAH*	\$3,709,955	\$2,719,370	\$2,874,342	\$2,865,918	\$3,639,798	\$3,059,26
	Pagosa Springs Medical Center Prowers Medical Center		9 - West 8 - East	11 25	CAH CAH						\$783,43
Classification:	Rangely District Hospital		9 - West	25	CAH*	\$986,020	\$355,375	\$504,186	\$713,694	\$293,197	<i>\$765</i> , 1
ĭ	Rio Grande Hospital		8 - East	17	CAH	\$1,763,056	\$785,185	\$1,501,411	\$1,333,329	\$1,288,267	\$1,502,70
g	San Luis Valley Health Conejos County Hospital		8 - East	17	CAH	\$776,882	\$1,208,031	\$794,338	\$331,400	\$678,575	£9(4.3)
Ē	Sedgwick County Health Center Southeast Colorado Hospital District		8 - East 8 - East	15 23	CAH* CAH*	\$751,492 \$653,432	\$661,257 \$396,564	\$589,606 \$836,407	\$637,287 -\$55,384	\$710,295 -\$127,012	\$861,30 \$176,72
SS	Southwest Health System, Inc.		9 - West	25	CAH	2033, <del>4</del> 32	\$570,504	\$050,407	\$55,504	\$127,012	\$170,71
a l	Spanish Peaks Regional Health Center		8 - East	20	CAH*					\$204,988	\$219,33
	St. Thomas More Hospital		8 - East	25	CAH	\$1,047,533	\$1,205,848	\$1,011,012	\$6,830,533	\$1,866,636	\$3,390,98
Size	St. Vincent General Hospital District Sterling Regional MedCenter		9 - West 8 - East	25 25	CAH Rural	\$1,538,882 \$1,669,709	\$717,021 \$1,161,015	\$822,242 \$1,248,860	\$877,810 \$1,097,042	\$1,023,710 \$1,339,343	\$1,550,1 \$2,072,2
S	UCHealth Grandview Hospital		2 - Colorado Springs			Opened 1/1/2017	\$1,101,013	÷1,240,000	\$1,077,04Z	\$4,410,275	\$2,072,2
	UCHealth Pikes Peak Regional Hospital		2 - Colorado Springs		CAH					\$270,959	\$371,0
	Weisbrod Memorial County Hospital		8 - East	25	CAH*	\$156,289	\$328,293	\$217,944	\$334,365	\$242,882	\$26,9
	Wray Community District Hospital Yuma District Hospital		8 - East 8 - East	16 15	CAH* CAH*	\$713,682	\$850,348	\$796,544	\$1,178,410	\$1,202,458	\$1,402,24
	Subtotal: Same-Store			337	SAIT	\$27,113,655	\$24,634,525	\$28,880,292	\$31,089,627	\$27,340,888	\$25,675,32
	Subtotal			727		\$27,862,807	\$25,292,409	\$34,557,985	\$34,725,937	\$36,548,689	\$40,289,21
	Arkansas Valley Regional Medical Center		8 - East	55	CAH	\$3,673,955	\$1,406,446	\$1,811,389	\$2,113,072	\$5,000,431	\$3,880,94
_	Castle Rock Adventist Hospital		3 - Denver 8 - East	55 50	Urban Rural	\$5,999,346 \$5,440,522	\$5,238,100 \$3,372,687	\$3,102,843 \$3,825,000	\$8,392,740	\$4,937,808	\$7,352,28
eds)	Colorado Plains Medical Center Community Hospital		5 - Grand Junction	44	Urban	\$5,440,522	\$3,372,007	\$3,823,000	\$3,989,000	\$3,909,000	\$3,869,88 \$10,324,31
ĕ	Delta County Memorial Hospital		9 - West	49	Rural	\$1,978,653	\$1,282,629	\$1,290,220	\$1,759,929	\$2,123,520	\$2,222,06
Å Å	Mercy Regional Medical Center		9 - West	82	Rural	\$6,113,294	\$4,048,482	\$4,148,146	\$13,054,557	\$5,327,530	\$6,920,12
(26-90	Montrose Memorial Hospital		9 - West	75	Rural	C2 285 000	¢2 702 000	64 047 000	¢4.052.002	C4 842 004	\$4,486,74
ۍ ک	National Jewish Health OrthoColorado Hospital		3 - Denver 3 - Denver	46 48	Urban Urban	\$2,285,000 \$476,123	\$2,702,999 \$262,655	\$1,917,000 \$507,225	\$1,952,003 \$1,355,535	\$1,843,001 \$399,763	\$2,690,96 \$540,90
2	Pioneers Medical Center		9 - West	40	CAH*	\$469,688	\$602,321	\$601,902	\$857,642	\$1,131,745	\$882,29
E	San Luis Valley Health Regional Medical Center	San Luis Valley	8 - East	49	Rural	\$4,330,879	\$2,744,031	\$4,493,650	\$2,467,841	\$6,443,269	
Medium	St. Anthony Summit Medical Center		9 - West	35	Rural	\$5,237,804	\$4,417,725	\$2,977,406	\$8,269,184	\$6,727,562	\$11,375,31
ġ	UCHealth Broomfield Hospital UCHealth Longs Peak Hospital		3 - Denver 6 - Greelev	40 51		Opened 9/1/2016 Opened 8/31/2017				\$8,392,365 \$4,906,901	\$692,02 \$4,518,59
ž	UCHealth Yampa Valley Medical Center		9 - West	39	Rural	opened 0/ 51/2017				\$2,243,709	\$2,227,34
	Vail Health Hospital		9 - West	58	Rural	\$14,513,545	\$8,262,623	\$10,356,865	\$9,071,156	\$10,607,863	\$14,166,02
	Valley View Hospital		9 - West	78	Rural	\$5,565,302	\$5,179,772	\$6,908,357	\$6,442,727	\$5,284,061	\$5,050,39
	Subtotal: Same-Store Subtotal			645 1031		\$56,084,111 \$56,084,111	\$39,520,470 \$39,520,470	\$41,940,002 \$41,940,002	\$59,725,387 \$59,725,387	\$53,735,554 \$69,278,529	\$58,951,20 \$81,200,22
	Avista Adventist Hospital	Centura Health Adventist	1 - Boulder		Urban	\$3,819,562	\$1,805,943	\$2,860,840	\$5,831,713	\$4,545,846	\$6,481,79
	Boulder Community Health		1 - Boulder		Urban	\$15,288,320	\$17,202,933	\$13,048,545	\$16,062,569	\$21,162,349	\$12,464,47
	Children's Hospital Colorado		3 - Denver	465	Urban	\$15,470,538	\$10,327,681	\$8,312,410	\$10,218,281	\$4,254,897	\$17,654,92
	Denver Health Medical Center Good Samaritan Medical Center	SCL Health	3 - Denver 1 - Boulder	555 234	Urban Urban	\$113,991,625	\$100,473,430 \$9,185,006	\$97,030,645	\$79,285,674 \$9,087,660	\$81,351,597 \$6,312,819	\$98,795,28 \$5,049,85
	Littleton Adventist Hospital	Centura Health Adventist		234	Urban	\$7,997,884 \$14,131,307	\$9,897,821	\$8,373,573 \$7,745,796	\$9,087,660 \$17,648,996	\$6,312,819 \$10,979,605	\$5,049,85 \$17,366,85
	Longmont United Hospital		1 - Boulder	186	Urban	÷.,.51,507	÷,,0,7,021	\$15,055,775	\$6,958,656	\$8,987,993	\$9,819,72
-	Lutheran Medical Center	SCL Health	3 - Denver	362	Urban	\$14,379,624	\$15,201,223	\$12,540,297	\$10,370,497	\$16,746,115	\$9,954,83
beds)	McKee Medical Center		4 - Ft. Collins	115	Urban	\$5,049,953	\$4,478,719	\$3,156,747	\$3,782,970	\$4,413,291	\$5,194,0
é	North Colorado Medical Center North Suburban Medical Center		6 - Greeley 3 - Denver	378 157	Urban	\$21,511,824 Charges by system	\$14,053,331 until 2019	\$11,857,058	\$12,964,749	\$15,459,923	\$19,189,6 \$22,740,0
e e	Parker Adventist Hospital	Centura Health Adventist			Urban	\$13,728,933	\$9,443,230	\$9,555,792	\$18,649,678	\$11,852,932	\$16,976,12
۳.	Parkview Medical Center		7 - Pueblo	350	Urban	\$42,302,051	\$18,979,801	\$21,761,800	\$23,747,913	\$30,904,800	\$18,320,23
Ĕ	Penrose-St. Francis Health Services		2 - Colorado Springs		Urban	\$18,441,306	\$11,235,880	\$9,038,936	\$41,246,679	\$16,520,321	
	Platte Valley Medical Center Porter Adventist Hospital	SCL Health Centura Health Adventist	3 - Denver		Urban Urban	\$5,043,416 \$11,353,236	\$4,559,778 \$5,006,913	\$5,914,501 \$4,665,056	\$4,038,409 \$17,518,930	\$9,514,809 \$7,500,153	\$10,538,1 \$10,724,62
P	Presbyterian/St. Luke's Medical Center		3 - Denver 3 - Denver			Charges by system		24,000,000	J17, J10, 75U	\$7,500,153	\$10,724,6
(91	Rose Medical Center	HealthONE	3 - Denver	402	Urban	Charges by system	until 2019				\$13,618,00
<u> </u>	Sky Ridge Medical Center		3 - Denver			Charges by system					\$10,084,0
8	St. Anthony Hospital		3 - Denver		Urban	\$24,979,302	\$18,381,002	\$17,521,361	\$30,361,347	\$25,796,021	\$23,428,0
Large	St. Anthony North Health Campus St. Joseph Hospital		3 - Denver 3 - Denver		Urban Urban	\$18,295,865 \$9,069,495	\$7,473,939 \$15,237,298	\$8,251,981 \$9,891,567	\$12,315,484 \$8,744,513	\$13,138,428 \$13,341,012	\$17,306,39
	St. Mary-Corwin Medical Center		7 - Pueblo		Urban	\$2,418,192	\$2,785,538	\$2,300,631	\$12,605,241	\$3,365,315	\$4,892,43
_	St. Mary's Hospital & Medical Center, Inc.	SCL Health	5 - Grand Junction	346	Urban	\$15,294,528	\$13,255,428	\$8,604,696	\$6,017,433	\$8,130,860	\$15,028,47
		HealthONE	3 - Denver			Charges by system					\$31,823,0
	Swedish Medical Center	Usedah ONE	3 - Denver		Urban Urban	Charges by system \$21,805,047	until 2019 \$17,701,455	\$15,811,702	\$16,856,683	\$21,239,003	\$39,178,0 \$18,459,6
_	Swedish Medical Center The Medical Center of Aurora		4 - Ft. Collins		J. Juil	\$60,856,899	\$29,213,600	\$34,839,565	\$40,424,635		\$43,359,8
_	Swedish Medical Center The Medical Center of Aurora UCHealth Medical Center of the Rockies	UCHealth	4 - Ft. Collins 2 - Colorado Springs		Urban				240,424.033	\$52,170.863	
	Swedish Medical Center The Medical Center of Aurora UCHealth Medical Center of the Rockies UCHealth Memorial Hospital Central UCHealth Poudre Valley Hospital	UCHealth UCHealth	4 - Ft. Collins 2 - Colorado Springs 4 - Ft. Collins	553	Urban Urban	\$26,278,967	\$21,361,586	\$18,138,471	\$18,171,497	\$52,170,863 \$22,561,634	\$17,586,8
_	Swedish Medical Center The Medical Center of Aurora UCHealth Medical Center of the Rockies UCHealth Memorial Hospital Central UCHealth Poudre Valley Hospital UCHealth University of Colorado Hospital	UCHealth UCHealth UCHealth UCHealth UCHealth	2 - Colorado Springs 4 - Ft. Collins 3 - Denver	553 255 699	Urban Urban	\$26,278,967 \$69,503,953					\$78,304,1
_	Swedish Medical Center The Medical Center of Aurora UCHealth Medical Center of the Rockies UCHealth Memorial Hospital Central UCHealth Dniversity of Colorado Hospital UCHealth University of Colorado Springs	UCHealth UCHealth UCHealth UCHealth Children's Hospital CO	2 - Colorado Springs 4 - Ft. Collins	553 255 699 99	Urban Urban	\$26,278,967 \$69,503,953 Opened 5/28/2019	\$21,361,586 \$59,432,284	\$18,138,471 \$55,594,478	\$18,171,497 \$68,710,367	\$22,561,634 \$85,585,128	\$78,304,15 \$4,672,9
	Swedish Medical Center The Medical Center of Aurora UCHealth Medical Center of the Rockies UCHealth Memorial Hospital Central UCHealth Puodre Valley Hospital UCHealth Duriversity of Colorado Hospital Children's Hospital Colorado Springs HealthONE System (Charges by system until 2019	UCHealth UCHealth UCHealth UCHealth Children's Hospital CO	2 - Colorado Springs 4 - Ft. Collins 3 - Denver	553 255 699 99 2277	Urban Urban	\$26,278,967 \$69,503,953 Opened 5/28/2019 \$50,440,000	\$21,361,586 \$59,432,284 \$130,110,001	\$18,138,471 \$55,594,478 \$90,094,000	\$18,171,497 \$68,710,367 \$75,872,000	\$22,561,634 \$85,585,128 \$86,900,000	\$78,304,15 \$4,672,97 \$130,949,00
	Swedish Medical Center The Medical Center of Aurora UCHealth Medical Center of the Rockies UCHealth Memorial Hospital Central UCHealth Dniversity of Colorado Hospital UCHealth University of Colorado Springs	UCHealth UCHealth UCHealth UCHealth Children's Hospital CO	2 - Colorado Springs 4 - Ft. Collins 3 - Denver	553 255 699 99	Urban Urban	\$26,278,967 \$69,503,953 Opened 5/28/2019	\$21,361,586 \$59,432,284	\$18,138,471 \$55,594,478	\$18,171,497 \$68,710,367	\$22,561,634 \$85,585,128	\$78,304,15 \$4,672,9 \$130,949,00 \$645,638,6
	Swedish Medical Center The Medical Center of Aurora UCHealth Medical Center of the Rockies UCHealth Memorial Hospital Central UCHealth Poure Valley Hospital UCHealth University of Colorado Hospital Children's Hospital Colorado Springs HealthONE System (Charges by system until 2019 Subtotal: Same-Store	UCHealth UCHealth UCHealth UCHealth Children's Hospital CO	2 - Colorado Springs 4 - Ft. Collins 3 - Denver	553 255 699 99 2277 9578	Urban Urban	\$26,278,967 \$69,503,953 Opened 5/28/2019 \$50,440,000 \$601,451,826	\$21,361,586 \$59,432,284 \$130,110,001 \$546,803,820	\$18,138,471 \$55,594,478 \$90,094,000 \$476,910,449	\$18,171,497 \$68,710,367 \$75,872,000 \$560,533,920	\$22,561,634 \$85,585,128 \$86,900,000 \$573,747,720	\$78,304,15 \$4,672,91 \$130,949,00 \$645,638,61 \$791,080,26

#### Charity Care Charges Total

ize	Hospital	System	DOI	Beds License	Hospital	2014	2015	2016	2017	2018	2019
rity Care	e Marketed Name	Current Network	DOI Combined	d Beds	Locatio	2014	2015	2016	2017	2018	201
	Animas Surgical Hospital		9 - West	12 25	Rural						\$108,41
	Aspen Valley Hospital Banner Fort Collins Medical Center	Banner Health	9 - West 4 - Ft. Collins	23	CAH Urban	Opened 4/3/2015		\$1,303,000	\$1,473,989	\$1,913,773	\$2,033,69 \$1,686,31
	Colorado Canyons Hospital and Medical Center		5 - Grand Junction	25	CAH			\$130,670	\$108,192	\$179,914	\$341,70
ŝ	East Morgan County Hospital	Banner Health	8 - East	25	CAH	\$719,066	\$504,105	\$901,310	\$1,074,977	\$1,219,673	\$1,030,60
or less)	Estes Park Health		4 - Ft. Collins 9 - West	25	CAH CAH	\$942,680	\$386,610	-\$1,423,054	\$210,849	\$1,292,179	\$1,023,94
Ť	Grand River Hospital District Gunnison Valley Health		9 - West 9 - West	25 24	CAH	\$2,191,500 \$1,200,635	\$1,878,534 \$534,531	\$1,264,130 \$926,623	\$1,245,403 \$753,447	\$1,360,885 \$767,471	\$2,256,96 \$974,93
2	Haxtun Hospital District		8 - East	25	CAH	\$1,200,035	233 <del>7</del> ,331	\$720,025	Ş755,41	\$707,471	<i>,,,</i> ,,,,,,,,,,,,,,,,,,,,,,,,,,,,,,,,,
ŝ	Heart of the Rockies Regional Medical Center		8 - East	25	CAH	\$130,199	-\$605,362	\$62,944	\$214,070	\$480,755	\$568,24
ĕ	Keefe Memorial Health Service District		8 - East	25	CAH*						\$35,1
(25 beds	Kit Carson County Health Service District Lincoln Community Hospital		8 - East 8 - East	19 15	CAH* CAH*						\$28,1
52	Melissa Memorial Hospital		8 - East	15	CAH	-\$222,708	-\$78,852	\$65,007		\$70,368	\$76,6
$\leq$	Memorial Regional Health		9 - West	25	CAH*	<b>4</b> ,- •••	<i></i> ,	,,			,-
a	Middle Park Medical Center - Kremmling		9 - West	23	CAH						
E	Mt. San Rafael Hospital		8 - East	25	CAH*	-\$218,468	\$2,329,629	\$499,738	\$654,279	\$843,404	\$894,9
	Pagosa Springs Medical Center Prowers Medical Center		9 - West 8 - East	11 25	CAH CAH						\$244,6
Ë	Rangely District Hospital		9 - West	25	CAH*	\$916	\$3,198	\$116	\$286	\$115	Ş244,0
Ξ.	Rio Grande Hospital		8 - East	17	CAH	\$499,964	\$613,103	\$416,854	\$347,638	\$364,447	\$1,193,3
ğ	San Luis Valley Health Conejos County Hospital	San Luis Valley	8 - East	17	CAH	\$520,165	\$82,521	-\$556,163	-\$623,011	-\$276,043	
Size Classification: Small	Sedgwick County Health Center		8 - East	15	CAH*	\$111,670	\$53,608	\$35,929	\$42,183	\$127,142	\$163,4
ŝŝi	Southeast Colorado Hospital District Southwest Health System, Inc.		8 - East 9 - West	23 25	CAH* CAH	-\$183,113	\$65,640	\$177,911	\$73,560	\$71,350	\$18,5
a	Spanish Peaks Regional Health Center		8 - East	20	CAH*				\$154,330,109	\$479,049	\$693,8
U U	St. Thomas More Hospital	Centura Health CHI	8 - East	25	CAH	\$6,539,433	\$2,044,428	\$2,001,132	\$4,348,895	\$1,158,565	\$1,566,8
Ze	St. Vincent General Hospital District		9 - West	25	CAH	\$51,919			\$8,899	\$121,383	\$176,4
ŝ	Sterling Regional MedCenter	Banner Health	8 - East	25	Rural	\$938,454	\$1,319,560	\$1,983,095	\$2,223,515	\$2,349,481	\$1,655,70
••	UCHealth Grandview Hospital UCHealth Pikes Peak Regional Hospital	UCHealth UCHealth	2 - Colorado Springs 2 - Colorado Springs	22 15	CAH	Opened 1/1/2017				\$333,745 \$36,429	\$6,811,4 \$1,698,9
	Weisbrod Memorial County Hospital		8 - East	25	CAH*			\$9,820	\$10,365	\$100,288	\$43,8
	Wray Community District Hospital		8 - East	16	CAH*			<i></i>	,	\$43,201	\$26,0
	Yuma District Hospital		8 - East	15	CAH*						
	Subtotal: Same-Store			337		\$13,444,103	\$9,206,907	\$6,300,269	\$10,585,069	\$10,024,181	\$11,593,9
	Subtotal Arkansas Valley Regional Medical Center		8 - East	727	CAH	\$13,222,312 \$2,497,170	\$9,131,252 \$575,999	\$7,799,061 \$579,386	\$166,497,645 \$362,706	\$13,037,573 \$494,437	\$25,352,9 \$523,2
	Castle Rock Adventist Hospital	Centura Health Adventist	3 - Denver	55	Urban	\$3,708,231	\$3,163,663	\$2,630,918	\$4,673,901	\$2,432,457	\$2,169,5
<b></b>	Colorado Plains Medical Center		8 - East	50	Rural	\$375,021	\$677,536	\$1,074,000	\$1,295,000	\$1,662,000	\$1,324,0
ő	Community Hospital		5 - Grand Junction	44	Urban						\$3,255,0
e	Delta County Memorial Hospital		9 - West	49	Rural	\$421,556	\$72,807	\$242,208	\$325,948	-\$191,681	\$581,1
-	Mercy Regional Medical Center	Centura Health CHI	9 - West	82	Rural	\$10,097,764	\$5,505,621	\$5,281,105	\$8,004,174	\$3,308,680	\$3,849,9
õ	Montrose Memorial Hospital National Jewish Health		9 - West 3 - Denver	75 46	Rural Urban	\$274,155	\$91,818	\$165,207	\$79,322	\$71,949	\$5,709,6 \$31,3
<u>ن</u>	OrthoColorado Hospital	Centura Health CHI	3 - Denver	48	Urban	\$2,499	\$881	\$100,663	\$45,699	\$52,370	\$57,6
2	Pioneers Medical Center	century neutron	9 - West	40	CAH*	\$28,887	\$131,261	\$95,836	\$79,558	\$89,956	\$80,60
E	San Luis Valley Health Regional Medical Center	San Luis Valley	8 - East	49	Rural	\$1,830,651	-\$116,912	\$458,812	\$376,121	\$300,196	
Ξ.	St. Anthony Summit Medical Center	Centura Health CHI	9 - West	35	Rural	\$4,509,766	\$3,285,277	\$3,471,180	\$5,739,940	\$2,788,468	\$5,527,2
Medium (26-90 beds)	UCHealth Broomfield Hospital UCHealth Longs Peak Hospital	UCHealth UCHealth	3 - Denver 6 - Greeley	40 51		Opened 9/1/2016 Opened 8/31/2017				\$402,444 \$1,444,571	\$9,268,3 \$7,137,2
ž	UCHealth Yampa Valley Medical Center	UCHealth	9 - West	39	Rural	opened 8/31/2017				\$1,146,445	\$3,760,40
	Vail Health Hospital		9 - West	58	Rural	\$1,716,175	\$521,381	\$1,574,998	\$2,246,794	\$972,377	\$2,992,6
	Valley View Hospital		9 - West	78	Rural	\$9,759,011	\$10,979,783	\$9,827,947	\$10,251,692	\$12,348,104	\$12,772,12
	Subtotal: Same-Store			645		\$35,220,886	\$24,889,115	\$25,502,261	\$33,480,854	\$24,329,312	\$29,909,6
	Subtotal Avista Adventist Hospital	Centura Health Adventist	1 Poulder	1031	Urban	\$35,220,886 \$6,515,836	\$24,889,115 \$5,525,590	\$25,502,261 \$6,925,496	\$33,480,854 \$9,034,290	\$27,322,773 \$7,366,115	\$59,264,3 \$7,018,1
	Boulder Community Health	Centura neattii Auventist	1 - Boulder		Urban	\$11,439,445	\$11,025,227	\$12,370,173	\$14,273,358	\$14,044,844	\$13,723,8
	Children's Hospital Colorado	Children's Hospital CO	3 - Denver	465	Urban	\$12,134,354	\$8,225,189	\$19,260,351	\$17,583,767	\$17,116,772	\$29,399,2
	Denver Health Medical Center		3 - Denver	555	Urban	\$132,410,925	\$134,144,031	\$148,318,654	\$165,431,461	\$164,701,868	\$193,201,6
	Good Samaritan Medical Center	SCL Health	1 - Boulder	234	Urban	\$3,999,126	\$3,966,589	\$5,477,178	\$6,828,987	\$8,492,271	\$6,295,7
	Littleton Adventist Hospital	Centura Health Adventist Centura Health CHI		231 186	Urban Urban	\$19,487,548	\$12,006,839	\$10,498,602	\$13,918,294	\$6,670,798	\$5,805,3
	Longmont United Hospital Lutheran Medical Center	SCL Health	1 - Boulder 3 - Denver	362	Urban Urban	\$22,872,408	\$8,575,093	\$4,421,261 \$12,985,156	\$5,761,739 \$15,749,095	\$12,639,297 \$15,905,111	\$10,054,5 \$18,901,0
ŝ	McKee Medical Center	Banner Health	4 - Ft. Collins	115	Urban	\$3,807,305	\$1,041,564	\$3,777,782	\$5,729,449	\$6,181,322	\$7,157,8
beds)	North Colorado Medical Center	Banner Health	6 - Greeley	378	Urban	\$29,161,254	\$17,616,258	\$23,814,046	\$26,586,467	\$34,290,776	\$27,245,3
ā	Manth Colomban Madical Canton	Uselskour				Charges by system i	until 2019				\$36,045,0
	North Suburban Medical Center	HealthONE	3 - Denver	157							\$5.047.5
e ص	Parker Adventist Hospital	Centura Health Adventist	3 - Denver	170	Urban	\$13,178,954	\$8,922,313	\$8,042,744	\$12,729,828	\$4,341,338	
υ	Parker Adventist Hospital Parkview Medical Center	Centura Health Adventist	3 - Denver 7 - Pueblo	170 350	Urban Urban	\$13,178,954 \$25,466,231	\$8,922,313 \$15,370,099	\$14,689,283	-\$4,388,840	-\$149,934	\$8,895,5
more	Parker Adventist Hospital Parkview Medical Center Penrose-St. Francis Health Services	Centura Health Adventist Centura Health CHI	3 - Denver 7 - Pueblo 2 - Colorado Springs	170 350 522	Urban Urban Urban	\$13,178,954 \$25,466,231 \$77,324,890	\$8,922,313 \$15,370,099 \$35,888,779	\$14,689,283 \$30,780,412	-\$4,388,840 \$47,702,651	-\$149,934 \$25,469,266	\$8,895,5 \$29,195,0
more	Parker Adventist Hospital Parkview Medical Center	Centura Health Adventist	3 - Denver 7 - Pueblo 2 - Colorado Springs 3 - Denver	170 350	Urban Urban	\$13,178,954 \$25,466,231	\$8,922,313 \$15,370,099	\$14,689,283	-\$4,388,840	-\$149,934	\$8,895,5 \$29,195,0 \$7,965,5
or more	Parker Adventist Hospital Parkview Medical Center Penrose-St. Francis Health Services Platte Valley Medical Center Porter Adventist Hospital Presbyterian/St. Luke's Medical Center	Centura Health Adventist Centura Health CHI SCL Health Centura Health Adventist HealthONE	<ul> <li>3 - Denver</li> <li>7 - Pueblo</li> <li>2 - Colorado Springs</li> <li>3 - Denver</li> <li>3 - Denver</li> <li>3 - Denver</li> </ul>	170 350 522 98 368 680	Urban Urban Urban Urban Urban Urban	\$13,178,954 \$25,466,231 \$77,324,890 \$8,518,411 \$24,268,474 Charges by system to	\$8,922,313 \$15,370,099 \$35,888,779 \$4,173,419 \$13,780,289 until 2019	\$14,689,283 \$30,780,412 \$8,274,759	-\$4,388,840 \$47,702,651 \$11,473,546	-\$149,934 \$25,469,266 \$7,011,567	\$8,895,5 \$29,195,0 \$7,965,5 \$8,200,5 \$20,322,0
or more	Parker Adventist Hospital Parkview Medical Center Penrose-St. Francis Health Services Platte Valley Medical Center Porter Adventist Hospital Presbyterian/St. Luke's Medical Center Rose Medical Center	Centura Health Adventist Centura Health CHI SCL Health Centura Health Adventist HealthONE HealthONE	<ul> <li>3 - Denver</li> <li>7 - Pueblo</li> <li>2 - Colorado Springs</li> <li>3 - Denver</li> <li>3 - Denver</li> <li>3 - Denver</li> <li>3 - Denver</li> </ul>	170 350 522 98 368 680 402	Urban Urban Urban Urban Urban Urban	\$13,178,954 \$25,466,231 \$77,324,890 \$8,518,411 \$24,268,474 Charges by system Charges by system	\$8,922,313 \$15,370,099 \$35,888,779 \$4,173,419 \$13,780,289 until 2019 until 2019	\$14,689,283 \$30,780,412 \$8,274,759	-\$4,388,840 \$47,702,651 \$11,473,546	-\$149,934 \$25,469,266 \$7,011,567	\$8,895,5 \$29,195,0 \$7,965,5 \$8,200,5 \$20,322,0 \$12,515,0
(91 or more	Parker Adventist Hospital Parkview Medical Center Penrose-St. Francis Health Services Platte Valley Medical Center Porter Adventist Hospital Presbyterian/St. Luke's Medical Center Rose Medical Center Sky Ridge Medical Center	Centura Health Adventist Centura Health CHI SCL Health Centura Health Adventist HealthONE HealthONE HealthONE	<ul> <li>3 - Denver</li> <li>7 - Pueblo</li> <li>2 - Colorado Springs</li> <li>3 - Denver</li> </ul>	170 350 522 98 368 680 402 284	Urban Urban Urban Urban Urban Urban Urban	\$13,178,954 \$25,466,231 \$77,324,890 \$8,518,411 \$24,268,474 Charges by system of Charges by system of Charges by system of	\$8,922,313 \$15,370,099 \$35,888,779 \$4,173,419 \$13,780,289 until 2019 until 2019 until 2019	\$14,689,283 \$30,780,412 \$8,274,759 \$9,944,901	-\$4,388,840 \$47,702,651 \$11,473,546 \$15,764,283	\$149,934 \$25,469,266 \$7,011,567 \$6,929,597	\$8,895,5 \$29,195,0 \$7,965,5 \$8,200,5 \$20,322,0 \$12,515,0 \$17,375,0
(91 or more	Parker Adventist Hospital Parkview Medical Center Penrose-St. Francis Health Services Platte Valley Medical Center Porter Adventist Hospital Presbyterian/St. Luke's Medical Center Rose Medical Center Sky Ridge Medical Center St. Anthony Hospital	Centura Health Adventist Centura Health CHI SCL Health Centura Health Adventist HealthONE HealthONE HealthONE Centura Health CHI	<ul> <li>3 - Denver</li> <li>7 - Pueblo</li> <li>2 - Colorado Springs</li> <li>3 - Denver</li> </ul>	170 350 522 98 368 680 402 284	Urban Urban Urban Urban Urban Urban Urban Urban	\$13,178,954 \$25,466,231 \$77,324,890 \$8,518,411 \$24,268,474 Charges by system of Charges by system of Charges by system of \$54,355,811	\$8,922,313 \$15,370,099 \$35,888,779 \$4,173,419 \$13,780,289 until 2019 until 2019 until 2019 \$34,072,525	\$14,689,283 \$30,780,412 \$8,274,759 \$9,944,901 \$28,893,310	-\$4,388,840 \$47,702,651 \$11,473,546 \$15,764,283 \$42,305,838	\$149,934 \$25,469,266 \$7,011,567 \$6,929,597 \$15,408,904	\$8,895,5 \$29,195,0 \$7,965,5 \$8,200,5 \$20,322,0 \$12,515,0 \$17,375,0 \$19,156,7
(91 or more	Parker Adventist Hospital Parkview Medical Center Penrose-St. Francis Health Services Platte Valley Medical Center Porter Adventist Hospital Presbyterian/St. Luke's Medical Center Rose Medical Center Sky Ridge Medical Center	Centura Health Adventist Centura Health CHI SCL Health Centura Health Adventist HealthONE HealthONE HealthONE	<ul> <li>3 - Denver</li> <li>7 - Pueblo</li> <li>2 - Colorado Springs</li> <li>3 - Denver</li> </ul>	170 350 522 98 368 680 402 284 237	Urban Urban Urban Urban Urban Urban Urban	\$13,178,954 \$25,466,231 \$77,324,890 \$8,518,411 \$24,268,474 Charges by system of Charges by system of Charges by system of	\$8,922,313 \$15,370,099 \$35,888,779 \$4,173,419 \$13,780,289 until 2019 until 2019 until 2019	\$14,689,283 \$30,780,412 \$8,274,759 \$9,944,901	-\$4,388,840 \$47,702,651 \$11,473,546 \$15,764,283	\$149,934 \$25,469,266 \$7,011,567 \$6,929,597	\$8,895,5 \$29,195,0 \$7,965,5 \$8,200,5 \$20,322,0 \$12,515,0 \$17,375,0 \$19,156,7 \$9,622,6
(91 or more	Parker Adventist Hospital Parkview Medical Center Penrose-St. Francis Health Services Platte Valley Medical Center Porter Adventist Hospital Presbyterian/St. Luke's Medical Center Rose Medical Center Sky Ridge Medical Center St. Anthony Hospital St. Anthony North Health Campus St. Joseph Hospital St. Mary-Corwin Medical Center	Centura Health Adventist Centura Health CHI SCL Health Centura Health Adventist HealthONE HealthONE Centura Health CHI Centura Health CHI SCL Health Centura Health CHI	3 - Denver 7 - Pueblo 2 - Colorado Springs 3 - Denver 3 - Denver 7 - Pueblo	170 350 522 98 368 680 402 284 237 100 400 408	Urban Urban Urban Urban Urban Urban Urban Urban Urban Urban	\$13,178,954 \$25,466,231 \$77,324,890 \$8,518,411 \$24,268,474 Charges by system i Charges by system i \$54,355,811 \$33,653,062 \$64,473,573 \$35,953,100	\$8,922,313 \$15,370,099 \$35,888,779 \$4,173,419 \$13,780,289 until 2019 until 2019 until 2019 until 2019 \$34,072,525 \$23,393,018 \$71,495,333 \$9,973,352	\$14,689,283 \$30,780,412 \$8,274,759 \$9,944,901 \$28,893,310 \$15,426,676 \$63,585,248 \$13,176,919	-\$4,388,840 \$47,702,651 \$11,473,546 \$15,764,283 \$42,305,838 \$22,192,938 \$60,630,560 \$16,725,198	\$149,934 \$25,469,266 \$7,011,567 \$6,929,597 \$15,408,904 \$7,107,695 \$60,150,439 \$6,797,069	\$8,895,5 \$29,195,0 \$7,965,5 \$8,200,5 \$20,322,0 \$12,515,0 \$19,156,7 \$9,622,6 \$76,516,0 \$6,431,6
(91 or more	Parker Adventist Hospital Parkview Medical Center Penrose-St. Francis Health Services Platte Valley Medical Center Porter Adventist Hospital Presbyterian/St. Luke's Medical Center Rose Medical Center St. Anthony Hospital St. Antony North Health Campus St. Joseph Hospital St. Mary-Corwin Medical Center St. Antop Spital & Medical Center, Inc.	Centura Health Adventist Centura Health CHI SCL Health Centura Health Adventist HealthONE HealthONE Centura Health CHI SCL Health Centura Health CHI SCL Health	<ol> <li>3 - Denver</li> <li>7 - Pueblo</li> <li>2 - Colorado Springs</li> <li>3 - Denver</li> <li>5 - Denver</li> <li>5 - Grand Junction</li> </ol>	170 350 522 98 368 680 402 284 237 100 400 408 346	Urban Urban Urban Urban Urban Urban Urban Urban Urban Urban Urban	\$13,178,954 \$25,466,231 \$77,324,890 \$8,518,411 \$24,268,474 Charges by system ( Charges by system) \$54,355,811 \$33,653,062 \$64,473,573 \$35,953,100 \$17,701,181	\$8,922,313 \$15,370,099 \$35,888,779 \$4,173,419 \$13,780,289 until 2019 until 2019 \$34,072,525 \$23,393,018 \$71,495,333 \$9,973,352 \$20,075,729	\$14,689,283 \$30,780,412 \$8,274,759 \$9,944,901 \$28,893,310 \$15,426,676 \$63,585,248	-\$4,388,840 \$47,702,651 \$11,473,546 \$15,764,283 \$42,305,838 \$22,192,938 \$60,630,560	-\$149,934 \$25,469,266 \$7,011,567 \$6,929,597 \$15,408,904 \$7,107,695 \$60,150,439	\$8,895,5 \$29,195,0 \$7,965,5 \$8,200,5 \$20,322,0 \$12,515,0 \$19,156,7 \$9,622,6 \$76,516,0 \$6,431,6 \$25,518,1
(91 or more	Parker Adventist Hospital Parkview Medical Center Penrose-St. Francis Health Services Platte Valley Medical Center Porter Adventist Hospital Presbyterian/St. Luke's Medical Center Rose Medical Center St. Anthony Hospital St. Anthony North Health Campus St. Joseph Hospital St. Jary-Corwin Medical Center St. Mary-Sorvin Medical Center St. Mary's Hospital & Medical Center, Inc. Swedish Medical Center	Centura Health Adventist Centura Health CHI SCL Health Centura Health Adventist HealthONE HealthONE Centura Health CHI Centura Health CHI SCL Health SCL Health HealthONE	3 - Denver 7 - Pueblo 2 - Colorado Springs 3 - Denver 3 - Denver 3 - Denver 3 - Denver 3 - Denver 3 - Denver 3 - Denver 7 - Pueblo 5 - Grand Junction 3 - Denver	170 350 522 98 368 680 402 284 237 100 400 400 408 346 408	Urban Urban Urban Urban Urban Urban Urban Urban Urban Urban Urban	\$13,178,954 \$25,466,231 \$77,324,890 \$8,518,411 \$24,268,474 Charges by system i Charges by system i Charges by system i \$54,355,811 \$33,653,062 \$64,473,573 \$35,953,100 \$17,701,181 Charges by system i	\$8,922,313 \$15,370,099 \$35,888,779 \$4,173,419 \$13,780,289 until 2019 until 2019 \$34,072,525 \$23,939,018 \$71,495,333 \$9,973,352 \$20,075,729 until 2019 until 2019	\$14,689,283 \$30,780,412 \$8,274,759 \$9,944,901 \$28,893,310 \$15,426,676 \$63,585,248 \$13,176,919	-\$4,388,840 \$47,702,651 \$11,473,546 \$15,764,283 \$42,305,838 \$22,192,938 \$60,630,560 \$16,725,198	\$149,934 \$25,469,266 \$7,011,567 \$6,929,597 \$15,408,904 \$7,107,695 \$60,150,439 \$6,797,069	\$8,895,5 \$29,195,0 \$7,965,5 \$20,322,0 \$12,515,0 \$19,156,7 \$9,622,6 \$76,516,0 \$6,431,6 \$25,518,1 \$51,571,0
(91 or more	Parker Adventist Hospital Parkview Medical Center Penrose-St. Francis Health Services Platte Valley Medical Center Porter Adventist Hospital Presbyterian/St. Luke's Medical Center Rose Medical Center Sky Ridge Medical Center St. Anthony Hospital St. Antony North Health Campus St. Joseph Hospital St. Mary's Mospital & Medical Center, Inc. Swedish Medical Center funca	Centura Health Adventist Centura Health CHI SCL Health Centura Health Adventist HealthONE HealthONE Centura Health CHI SCL Health SCL Health HealthONE HealthONE HealthONE	3 - Denver 7 - Pueblo 2 - Colorado Springs 3 - Denver 3 - Denver 7 - Pueblo 5 - Grand Junction 3 - Denver 3 - Denver	170 350 522 98 368 680 402 284 237 100 400 400 400 408 346	Urban Urban Urban Urban Urban Urban Urban Urban Urban Urban Urban	\$13,178,954 \$25,466,231 \$77,324,890 \$8,518,411 \$24,268,474 Charges by system i Charges by system i \$54,355,811 \$33,653,062 \$64,473,573 \$35,953,100 \$17,701,181 Charges by system i Charges by system i	\$8,922,313 \$15,370,099 \$35,888,779 \$4,173,419 \$13,780,289 until 2019 until 2019 until 2019 \$34,072,525 \$23,939,018 \$71,495,333 \$9,973,352 \$20,075,729 until 2019 until 2019	\$14,689,283 \$30,780,412 \$8,274,759 \$9,944,901 \$28,893,310 \$15,426,676 \$63,585,248 \$13,176,919 \$18,709,143	\$4,388,840 \$47,702,651 \$11,473,546 \$15,764,283 \$42,305,838 \$22,192,938 \$60,630,560 \$16,725,198 \$18,696,598	-\$149,934 \$25,469,266 \$7,011,567 \$6,929,597 \$15,408,904 \$7,107,695 \$60,150,439 \$6,797,069 \$21,232,023	\$8,895; \$29,195,0 \$7,965; \$8,200; \$20,322,0 \$12,515,0 \$17,375,0 \$19,156,7 \$9,622,0 \$76,516,0 \$6,431,0 \$25,518,7 \$51,571,0 \$47,979,0
(91 or more	Parker Adventist Hospital Parkview Medical Center Penrose-St. Francis Health Services Platte Valley Medical Center Porter Adventist Hospital Presbyterian/St. Luke's Medical Center Rose Medical Center St. Anthony Hospital St. Anthony Hospital St. Joseph Hospital St. Joseph Hospital St. Mary-Corwin Medical Center St. Anthop Spital & Medical Center The Medical Center of Aurora UCHealth Medical Center of the Rockies	Centura Health Adventist Centura Health CHI SCL Health Centura Health Adventist HealthONE HealthONE Centura Health CHI SCL Health Centura Health CHI SCL Health HealthONE HealthONE HealthONE HealthONE UCHealth	3 - Denver 7 - Pueblo 2 - Colorado Springs 3 - Denver 3 - Denver 5 - Grand Junction 3 - Denver 4 - FL Collins	170 350 522 98 368 680 402 284 237 100 400 400 408 346 346 346 174	Urban Urban Urban Urban Urban Urban Urban Urban Urban Urban Urban Urban	\$13,178,954 \$25,466,231 \$77,324,890 \$8,518,411 \$24,268,474 Charges by system i Charges by system i \$54,355,811 \$33,653,062 \$64,473,573 \$35,953,100 \$17,701,181 Charges by system i Charges by system i S40,827,640	\$8,922,313 \$15,370,099 \$35,888,779 \$4,173,419 \$13,780,289 until 2019 until 2019 until 2019 \$34,072,525 \$23,939,018 \$71,495,333 \$9,973,352 \$20,075,729 until 2019 until 2019 \$16,566,132	\$14,689,283 \$30,780,412 \$8,274,759 \$9,944,901 \$28,893,310 \$15,426,676 \$63,585,248 \$13,176,919 \$18,709,143	-54,388,840 547,702,651 511,473,546 515,764,283 542,305,838 522,192,938 560,630,560 516,725,198 518,696,598 513,779,699	-\$149,934 \$25,469,266 \$7,011,567 \$6,929,597 \$15,408,904 \$7,107,695 \$60,150,439 \$60,150,439 \$61,707,699 \$21,232,023 \$17,868,753	\$8,895,5 \$29,195,0 \$7,965,5 \$8,200,5 \$20,322,0 \$12,515,0 \$17,375,0 \$19,156,7 \$9,622,6 \$76,516,0 \$6,431,6 \$25,518,1 \$51,571,0 \$47,979,0 \$25,535,3
(91 or more	Parker Adventist Hospital Parkview Medical Center Penrose-St. Francis Health Services Platte Valley Medical Center Porter Adventist Hospital Presbyterian/St. Luke's Medical Center Rose Medical Center Sky Ridge Medical Center St. Anthony Hospital St. Antony North Health Campus St. Joseph Hospital St. Mary's Mospital & Medical Center, Inc. Swedish Medical Center funca	Centura Health Adventist Centura Health CHI SCL Health Centura Health Adventist HealthONE HealthONE Centura Health CHI SCL Health SCL Health HealthONE HealthONE HealthONE	3 - Denver 7 - Pueblo 2 - Colorado Springs 3 - Denver 3 - Denver 7 - Pueblo 5 - Grand Junction 3 - Denver 3 - Denver	170 350 522 98 368 680 402 284 237 100 400 400 408 346 346 346 174	Urban Urban Urban Urban Urban Urban Urban Urban Urban Urban Urban Urban Urban Urban	\$13,178,954 \$25,466,231 \$77,324,890 \$8,518,411 \$24,268,474 Charges by system i Charges by system i \$54,355,811 \$33,653,062 \$64,473,573 \$35,953,100 \$17,701,181 Charges by system i Charges by system i	\$8,922,313 \$15,370,099 \$35,888,779 \$4,173,419 \$13,780,289 until 2019 until 2019 until 2019 until 2019 \$223,393,018 \$71,495,333 \$9,973,352 \$20,075,729 until 2019 until 2019 until 2019 \$16,558,132 \$19,770,907	\$14,689,283 \$30,780,412 \$8,274,759 \$9,944,901 \$28,893,310 \$15,426,676 \$63,585,248 \$13,176,919 \$18,709,143	\$4,388,840 \$47,702,651 \$11,473,546 \$15,764,283 \$42,305,838 \$22,192,938 \$60,630,560 \$16,725,198 \$18,696,598	-\$149,934 \$25,469,266 \$7,011,567 \$6,929,597 \$15,408,904 \$7,107,695 \$60,150,439 \$6,797,069 \$21,232,023	\$8,895,5 \$29,195,0 \$7,965,5 \$8,200,5 \$20,322,0 \$12,515,0 \$19,156,7 \$9,622,6 \$76,516,0 \$76,516,0 \$76,516,0 \$25,518,1 \$51,571,0 \$47,979,0 \$25,535,3 \$58,262,8
(91 or more	Parker Adventist Hospital Parkview Medical Center Penrose-St. Francis Health Services Platte Valley Medical Center Porter Adventist Hospital Presbyterian /St. Luke's Medical Center Rose Medical Center St. Mathony Hospital St. Anthony Hospital St. Anthony North Health Campus St. Joseph Hospital St. Mary-Corwin Medical Center St. Mary's Hospital & Medical Center The Medical Center The Medical Center of the Rockies UCHealth Memorial Hospital Central UCHealth Memorial Hospital UCHealth Memorial Hospital UCHealth Medical Center UCHealth Memorial Hospital UCHealth Memorial Hospital	Centura Health Adventist Centura Health CHI SCL Health Centura Health Adventist HealthONE HealthONE Centura Health CHI SCL Health SCL Health SCL Health HealthONE HealthONE UCHealth UCHealth UCHealth	3 - Denver 7 - Pueblo 2 - Colorado Springs 3 - Denver 3 - Denver 5 - Grand Junction 3 - Denver 4 - Ft. Collins 2 - Colorado Springs 4 - Ft. Collins 3 - Denver	170 350 522 98 368 680 402 284 237 100 400 408 346 408 346 174 555 555 699	Urban Urban Urban Urban Urban Urban Urban Urban Urban Urban Urban Urban Urban Urban Urban Urban	\$13,178,954 \$25,466,231 \$77,324,890 \$8,518,411 \$24,268,474 Charges by system i Charges by system i Charges by system i \$54,355,811 \$33,653,062 \$64,473,573 \$35,953,100 \$17,701,181 Charges by system i Charges by system i \$40,827,640 \$70,704,129 \$43,924,876 \$174,200,426	\$8,922,313 \$15,370,099 \$35,888,779 \$4,173,419 \$13,780,289 until 2019 until 2019 until 2019 until 2019 \$34,072,525 \$23,393,018 \$71,495,333 \$9,973,352 \$20,075,729 until 2019 until 2019 s16,568,132 \$19,770,907	\$14,689,283 \$30,780,412 \$8,274,759 \$9,944,901 \$15,228,893,310 \$15,426,676 \$63,585,248 \$13,176,919 \$18,709,143 \$17,452,911 \$24,003,151	-54,388,840 547,702,651 511,473,546 515,764,283 542,305,838 522,192,938 560,630,560 516,725,198 518,696,598 513,779,699 513,779,699 524,746,161	-\$149,934 \$25,469,266 \$7,011,567 \$6,929,597 \$15,408,904 \$7,107,695 \$60,150,439 \$6,797,069 \$21,232,023 \$17,868,753 \$32,891,874	\$8,895,5 \$29,195,0 \$7,965,5 \$8,200,5 \$10,322,0 \$12,515,0 \$17,375,0 \$19,156,7 \$5,621,6 \$76,516,0 \$6,431,6 \$25,518,1 \$51,571,0 \$25,535,3 \$58,242,8 \$21,725,7 \$58,275,8
or more	Parker Adventist Hospital Parkview Medical Center Penrose-St. Francis Health Services Platte Valley Medical Center Porter Adventist Hospital Presbyterian/St. Luke's Medical Center Rose Medical Center St. Anthony Hospital St. Antony North Health Campus St. Joseph Hospital St. Mary-Corwin Medical Center St. Mary-Sthospital St. Mary-Stary Hospital St. Mary-Stary Hospital St. Mary-Stary Hospital Center of Aurora UCHealth Medical Center of the Rockies UCHealth Medical Center of the Rockies UCHealth Medical Center Josephal UCHealth Medical Center of the Rockies UCHealth Medical Center of the Rockies	Centura Health Adventist Centura Health CHI SCL Health Centura Health Adventist HealthONE HealthONE Centura Health CHI SCL Health Centura Health CHI SCL Health HealthONE HealthONE UCHealth UCHealth UCHealth UCHealth UCHealth UCHealth UCHealth	3 - Denver 7 - Pueblo 2 - Colorado Springs 3 - Denver 3 - Denver 5 - Grand Junction 3 - Denver 4 - FL Collins 4 - FL Collins	170 350 522 98 368 680 402 284 284 284 400 400 400 400 400 408 346 174 553 255 699 99	Urban Urban Urban Urban Urban Urban Urban Urban Urban Urban Urban Urban Urban Urban Urban Urban	\$13,178,954 \$25,466,231 \$77,324,890 \$8,518,411 \$24,268,474 Charges by system i Charges by system i Charges by system i \$54,355,811 \$33,653,062 \$64,473,573 \$35,953,100 \$17,701,181 Charges by system i Charges by system i Charges by system i S40,827,640 \$70,704,129 \$43,924,876 \$174,200,426	\$8,922,313 \$15,370,099 \$35,868,779 \$4,173,419 \$13,780,289 until 2019 until 2019 \$34,072,525 \$23,393,018 \$71,495,333 \$9,973,352 \$20,075,729 until 2019 until 2019 \$16,568,132 \$19,770,907 \$15,123,689 \$51,408,723	\$14,689,283 \$30,780,412 \$8,274,759 \$9,944,901 \$15,426,676 \$63,585,248 \$13,176,919 \$18,709,143 \$17,452,911 \$24,003,151 \$14,276,310 \$50,555,385	-54,388,840 547,702,651 511,473,546 515,764,283 542,305,838 522,192,938 560,630,560 516,725,198 518,696,598 513,779,699 524,746,161 514,739,520 562,396,705	-\$149,934 \$25,469,266 \$7,011,567 \$6,929,597 \$15,408,904 \$7,107,695 \$60,150,439 \$6,797,069 \$21,232,023 \$17,868,753 \$32,891,874 \$14,311,480 \$61,287,297	\$8,895,5 \$29,195,0 \$7,965,5 \$8,200,5 \$8,200,5 \$20,322,0 \$17,375,0 \$17,375,0 \$17,375,0 \$17,375,0 \$17,375,0 \$17,375,0 \$17,375,0 \$17,375,0 \$17,375,0 \$17,375,0 \$17,375,0 \$17,375,0 \$1,343,3 \$25,518,1 \$51,571,0 \$47,979,0 \$25,535,3 \$58,262,8 \$21,725,7 \$86,275,8 \$1,343,3 \$1,345,355,3 \$1,345,355,355,355,355,355,355,355,355,355
(91 or more	Parker Adventist Hospital Parkview Medical Center Penrose-St. Francis Health Services Platte Valley Medical Center Porter Adventist Hospital Presbyterian/St. Luke's Medical Center Rose Medical Center St. Anthony Hospital St. Anthony Noth Health Campus St. Joseph Hospital St. Mary-Corwin Medical Center St. Anthop Spital & Medical Center The Medical Center of the Rockies UCHealth Medical Colorado Hospital UCHealth Medical Colorado Springs HealthONE System (Charges by system until 2015	Centura Health Adventist Centura Health CHI SCL Health Centura Health Adventist HealthONE HealthONE Centura Health CHI SCL Health Centura Health CHI SCL Health HealthONE HealthONE UCHealth UCHealth UCHealth UCHealth UCHealth UCHealth UCHealth	3 - Denver 7 - Pueblo 2 - Colorado Springs 3 - Denver 3 - Denver 5 - Grand Junction 3 - Denver 4 - Ft. Collins 2 - Colorado Springs 4 - Ft. Collins 3 - Denver	170 350 522 98 368 680 402 284 237 100 400 408 346 408 346 174 553 255 699 99 92277	Urban Urban Urban Urban Urban Urban Urban Urban Urban Urban Urban Urban Urban Urban Urban Urban	\$13,178,954 \$25,466,231 \$77,324,890 \$8,518,411 \$24,268,474 Charges by system i Charges by system i S54,355,811 \$33,653,062 \$64,473,573 \$35,953,100 \$17,701,181 Charges by system i \$40,827,640 \$70,704,129 \$43,924,876 \$174,200,426 Opened 5/28/2019 \$54,291,000	\$8,922,313 \$15,370,099 \$35,888,779 \$4,173,419 \$13,780,289 until 2019 until 2019 until 2019 \$34,072,525 \$23,393,018 \$71,495,333 \$9,973,352 \$20,075,729 until 2019 until 2019 \$16,568,132 \$16,568,132 \$15,123,689 \$51,408,723	\$14,689,283 \$30,780,412 \$8,274,759 \$9,944,901 \$15,426,676 \$63,585,248 \$13,176,919 \$18,709,143 \$17,452,911 \$24,003,151 \$14,276,310 \$50,555,385 \$54,644,000	-54,388,840 547,702,651 511,473,546 515,764,283 542,305,838 522,192,938 560,630,560 516,725,198 518,696,598 518,696,598 513,779,699 524,746,161 514,739,520 562,396,705 578,137,000	-\$149,934 \$25,469,266 \$5,011,567 \$6,929,597 \$15,408,904 \$7,107,695 \$60,150,439 \$6,797,069 \$21,232,023 \$17,868,753 \$32,891,874 \$14,310,480 \$61,287,297 \$147,923,000	\$8,895,5 \$29,195,0 \$7,965,5 \$8,200,5 \$12,515,0 \$12,515,0 \$17,375,0 \$5,64,31,6 \$25,518,1 \$51,571,0 \$47,979,0 \$25,553,3 \$51,571,0 \$47,979,0 \$25,553,3 \$51,571,0 \$47,979,0 \$25,535,3 \$51,521,0 \$47,979,0 \$25,535,3 \$51,521,0 \$47,979,0 \$25,535,3 \$51,521,0 \$47,979,0 \$25,535,3 \$51,521,0 \$47,979,0 \$25,535,3 \$51,521,0 \$47,979,0 \$25,535,3 \$51,521,0 \$47,979,0 \$51,521,0 \$47,979,0 \$51,521,0 \$47,979,0 \$51,521,00\$\$51,521,00\$\$51,521,00\$\$51,521,00\$\$51,521,00\$\$51,521,00\$\$51,521,00\$\$51,521,00\$\$51,521,00\$\$51,521,00\$\$51,521,00\$\$51,521,00\$\$51,521,00\$\$51,521,00\$\$51,521,00\$\$51,521,00\$\$51,521,521,521,521,521,521,521,521,521,5
(91 or more	Parker Adventist Hospital Parkview Medical Center Penrose-St. Francis Health Services Platte Valley Medical Center Porter Adventist Hospital Presbyterian/St. Luke's Medical Center Rose Medical Center St. Anthony Hospital St. Anthony North Health Campus St. Joseph Hospital St. Mary-Corwin Medical Center St. Mary-Stat & Medical Center St. Mary's Hospital & Medical Center The Medical Center The Medical Center The Medical Center The Medical Center Otchealth Medical Center UCHealth Medical Center UCHealth Memorial Hospital UCHealth Murersity of Colorado Hospital Children's Hospital Colorado Springs HealthONE System (Charges by system until 2015 Subtotal: Same-Store	Centura Health Adventist Centura Health CHI SCL Health Centura Health Adventist HealthONE HealthONE Centura Health CHI SCL Health Centura Health CHI SCL Health HealthONE HealthONE UCHealth UCHealth UCHealth UCHealth UCHealth UCHealth UCHealth	3 - Denver 7 - Pueblo 2 - Colorado Springs 3 - Denver 3 - Denver 5 - Grand Junction 3 - Denver 4 - Ft. Collins 2 - Colorado Springs 4 - Ft. Collins 3 - Denver	170 350 522 98 368 680 402 284 402 284 400 400 400 400 400 408 346 174 553 255 699 99 99 99 92277 9578	Urban Urban Urban Urban Urban Urban Urban Urban Urban Urban Urban Urban Urban Urban Urban Urban	\$13,178,954 \$25,466,231 \$77,324,890 \$8,518,411 \$24,268,474 Charges by system 1 Charges by system 1 Charges by system 1 \$54,355,811 \$33,653,062 \$64,473,573 \$35,953,100 \$17,701,181 Charges by system 1 Charges by system 1 Charges by system 1 450,827,640 \$70,704,129 \$43,924,876 \$174,200,426 Opened 5/28/2019 \$54,291,000 \$\$80,669,958	\$8,922,313 \$15,370,099 \$35,888,779 \$4,173,419 \$13,780,289 until 2019 until 2019 until 2019 until 2019 \$34,072,525 \$23,093,018 \$71,495,333 \$9,973,352 \$20,075,729 until 2019 \$16,556,132 \$19,770,907 \$15,123,688 \$31,689,000 \$573,231,688	\$14,689,283 \$30,780,412 \$8,274,759 \$9,944,901 \$15,826,893,310 \$15,826,876 \$63,585,248 \$13,176,919 \$18,709,143 \$17,452,911 \$24,003,151 \$14,276,310 \$50,555,385 \$54,644,000 \$615,882,589	-54,388,840 547,702,651 511,473,546 515,764,283 542,305,838 522,192,938 560,630,560 516,725,198 518,696,598 513,779,699 524,746,161 514,739,520 562,396,705 5712,766,853	-\$149,934 \$25,469,266 \$7,011,567 \$6,929,597 \$15,408,904 \$7,107,695 \$60,150,439 \$6,797,069 \$21,232,023 \$17,868,753 \$32,891,874 \$14,310,480 \$61,287,297 \$147,923,000 \$703,349,245	\$8,895,5 \$29,195,0 \$7,965,5 \$8,200,5 \$20,322,0 \$12,515,0 \$12,515,0 \$12,515,0 \$12,515,0 \$14,515,57,0 \$5,622,6 \$76,516,0 \$47,979,0 \$25,518,1 \$51,571,0 \$47,979,0 \$25,553,5 \$58,262,8 \$21,725,7 \$58,275,8 \$1,343,3 \$185,807,0 \$382,904,4
(91 or more	Parker Adventist Hospital Parkview Medical Center Penrose-St. Francis Health Services Platte Valley Medical Center Porter Adventist Hospital Presbyterian/St. Luke's Medical Center Rose Medical Center St. Anthony Hospital St. Anthony Noth Health Campus St. Joseph Hospital St. Mary-Corwin Medical Center St. Anthop Spital & Medical Center The Medical Center of the Rockies UCHealth Medical Colorado Hospital UCHealth Medical Colorado Springs HealthONE System (Charges by system until 2015	Centura Health Adventist Centura Health CHI SCL Health Centura Health Adventist HealthONE HealthONE Centura Health CHI SCL Health Centura Health CHI SCL Health HealthONE HealthONE UCHealth UCHealth UCHealth UCHealth UCHealth UCHealth UCHealth	3 - Denver 7 - Pueblo 2 - Colorado Springs 3 - Denver 3 - Denver 5 - Grand Junction 3 - Denver 4 - Ft. Collins 2 - Colorado Springs 4 - Ft. Collins 3 - Denver	170 350 522 98 368 680 402 284 237 100 400 408 346 408 346 174 553 255 699 99 92277	Urban Urban Urban Urban Urban Urban Urban Urban Urban Urban Urban Urban Urban Urban Urban Urban	\$13,178,954 \$25,466,231 \$77,324,890 \$8,518,411 \$24,268,474 Charges by system i Charges by system i S54,355,811 \$33,653,062 \$64,473,573 \$35,953,100 \$17,701,181 Charges by system i \$40,827,640 \$70,704,129 \$43,924,876 \$174,200,426 Opened 5/28/2019 \$54,291,000	\$8,922,313 \$15,370,099 \$35,888,779 \$4,173,419 \$13,780,289 until 2019 until 2019 until 2019 \$34,072,525 \$23,393,018 \$71,495,333 \$9,973,352 \$20,075,729 until 2019 until 2019 \$16,568,132 \$16,568,132 \$15,123,689 \$51,408,723	\$14,689,283 \$30,780,412 \$8,274,759 \$9,944,901 \$15,426,676 \$63,585,248 \$13,176,919 \$18,709,143 \$17,452,911 \$24,003,151 \$14,276,310 \$50,555,385 \$54,644,000	-54,388,840 547,702,651 511,473,546 515,764,283 542,305,838 522,192,938 560,630,560 516,725,198 518,696,598 518,696,598 513,779,699 524,746,161 514,739,520 562,396,705 578,137,000	-\$149,934 \$25,469,266 \$5,011,567 \$6,929,597 \$15,408,904 \$7,107,695 \$60,150,439 \$6,797,069 \$21,232,023 \$17,868,753 \$32,891,874 \$14,310,480 \$61,287,297 \$147,923,000	\$8, 895, 5 \$29, 195,0 \$7, 965,5 \$20,322,0 \$12,515,0 \$12,515,0 \$17,375,0 \$19,156,7 \$19,156,7 \$19,156,7 \$19,156,7 \$19,156,7 \$10,515,10 \$15,1571,0 \$47,979,0 \$25,535,3 \$58,262,8 \$21,725,7 \$86,6275,8 \$1,343,3 \$185,807,0 \$882,904,4

#### Contractual Allowances Total

Size	Hospital	System	DOI	Beds		2014	2015	2016	2017	2018	2019
0.20	Animas Surgical Hospital	0,000	9 - West	12				20.0			\$84,346,377
	Aspen Valley Hospital		9 - West	25	CAH						\$41,938,44
	Banner Fort Collins Medical Center	Banner Health	4 - Ft. Collins	23		Opened 4/3/2015	¢20,904,646	\$34,381,131	\$46,732,422	\$51,704,940	\$57,513,77
<b>a</b>	Colorado Canyons Hospital and Medical Center East Morgan County Hospital	Banner Health	5 - Grand Junction 8 - East	25 25	CAH CAH	\$16,942,571	\$29,891,646 \$16,765,326	\$31,880,252 \$18,211,908	\$35,702,969 \$22,812,573	\$40,717,430 \$22,873,084	\$47,189,61 \$21,561,18
or less)	Estes Park Health	banner neuten	4 - Ft. Collins	25	CAH	\$21,232,628	\$24,456,154	\$29,548,173	\$32,477,604	\$39,928,983	\$40,704,272
e	Grand River Hospital District		9 - West	25	CAH	\$28,580,545	\$30,007,038	\$36,571,902	\$49,926,952	\$47,027,922	\$53,941,678
Ъ	Gunnison Valley Health		9 - West 8 - East	24 25	CAH CAH	\$15,915,225	\$19,716,334	\$24,169,799	\$28,915,658	\$33,721,453 \$2,187,337	\$40,837,106
	Haxtun Hospital District Heart of the Rockies Regional Medical Center		8 - East	25	CAH	\$36,317,436	-\$188,204 \$42,629,861	-\$859,577 \$47,912,220	\$669,020 \$63,127,981	\$71,398,701	\$78,741,303
(25 beds	Keefe Memorial Health Service District		8 - East	25	CAH*	<i>tee,e,</i> ,	<i>•••••••••••••••••••••••••••••••••••••</i>	•••••	<i>,</i> ,		,.
ڡ	Kit Carson County Health Service District		8 - East	19	CAH*	\$7,671,047	\$7,810,452	\$6,451,509	\$7,028,908	\$8,239,361	
25	Lincoln Community Hospital Melissa Memorial Hospital		8 - East 8 - East	15 15	CAH* CAH	\$1,695,380	\$2,832,756	\$3,970,049		\$9,617,214	\$9,906,933 \$8,093,624
	Memorial Regional Health		9 - West	25	CAH*	\$1,075,500	\$2,032,730	\$5,770,047		\$7,017,214	\$0,075,02*
Small	Middle Park Medical Center - Kremmling		9 - West	23	CAH						
E	Mt. San Rafael Hospital		8 - East	25	CAH*	\$34,924,993	\$31,203,074	\$35,141,321	\$42,011,202	\$42,868,987	\$44,950,520
	Pagosa Springs Medical Center Prowers Medical Center		9 - West 8 - East	11 25	CAH CAH						\$28,167,669 \$15,793,481
5	Rangely District Hospital		9 - West	25	CAH*	\$1,456,300	\$1,422,647	\$2,016,252	\$1,882,952	\$1,311,489	\$15,775,10
Ĕ	Rio Grande Hospital		8 - East	17	CAH	\$8,479,498	\$10,070,722	\$11,739,720	\$12,414,689	\$14,818,672	\$15,675,213
g	San Luis Valley Health Conejos County Hospital	San Luis Valley	8 - East 8 - East	17 15	CAH CAH*	\$2,263,005 \$4,270,532	\$3,493,655 \$3,818,272	\$4,198,054 \$5,011,213	\$4,899,997	\$4,022,308 \$5,204,415	\$6,164,367 \$4,793,270
÷	Sedgwick County Health Center Southeast Colorado Hospital District		8 - East	23	CAH*	\$6,607,211	\$6,387,841	\$6,290,942	\$5,707,265 \$6,702,270	\$6,433,862	\$6,738,348
S	Southwest Health System, Inc.		9 - West	25	CAH	,,		,	.,,,,	,,	
Classification:	Spanish Peaks Regional Health Center	Contrary Unable City	8 - East	20	CAH*	(00 010 0 ···	6400 (54 (5)	6494 997 755	\$9,558,179	\$9,859,732	\$10,973,982
0	St. Thomas More Hospital St. Vincent General Hospital District	Centura Health CHI	8 - East 9 - West	25 25	CAH CAH	\$80,819,218 \$4,347,983	\$109,654,684 \$3,247,935	\$121,237,780 \$3,564,380	\$130,141,922 \$4,919,843	\$145,513,039 \$4,710,714	\$157,094,475 \$4,586,512
Size	Sterling Regional MedCenter	Banner Health	8 - East	25	Rural	\$40,488,986	\$42,457,213	\$48,294,147	\$54,815,943	\$56,269,908	\$58,020,072
S	UCHealth Grandview Hospital	UCHealth	2 - Colorado Springs	22	Urban	Opened 1/1/2017				\$103,239,184	\$107,829,233
	UCHealth Pikes Peak Regional Hospital Weisbrod Memorial County Hospital	UCHealth	2 - Colorado Springs		CAH*	\$400 EF0	¢242.074	COED 770	C 444 024	\$6,376,071	\$28,348,349
	Weisbrod Memorial County Hospital Wray Community District Hospital		8 - East 8 - East	25 16	CAH* CAH*	\$682,550 \$4,382,585	\$313,971 \$3,861,254	\$853,779 \$5,724,106	\$416,931 \$7,912,110	\$601,285 \$9,852,849	\$505,137 \$13,382,526
	Yuma District Hospital		8 - East	15	CAH*						
	Subtotal: Same-Store			337		\$306,254,966	\$348,083,335	\$398,469,444	\$467,202,940	\$505,246,181	\$547,695,986
	Subtotal Arkansas Valley Regional Medical Center		8 - East	727	CAH	\$317,077,693 \$40,525,616	\$389,852,632 \$47,743,768	\$476,309,060 \$55,228,011	\$568,777,390 \$56,693,613	\$738,498,939 \$55,861,314	\$987,797,463 \$43,530,131
	Castle Rock Adventist Hospital	Centura Health Adventist	3 - Denver	55	Urban	\$140,183,347	\$192,778,278	\$214,772,854	\$273,420,626	\$335,834,688	\$370,201,909
s)	Colorado Plains Medical Center		8 - East	50	Rural	\$69,974,749	\$73,252,293	\$81,663,000	\$89,123,000	\$87,221,000	\$85,042,105
beds)	Community Hospital		5 - Grand Junction	44	Urban						\$342,044,596
ڡ	Delta County Memorial Hospital Mercy Regional Medical Center	Centura Health CHI	9 - West 9 - West	49 82	Rural Rural	\$71,220,155 \$199,388,223	\$80,891,260 \$256,626,859	\$90,163,617 \$289,736,571	\$100,114,075 \$352,412,063	\$108,625,128 \$437,194,771	\$119,885,288 \$481,362,260
0	Montrose Memorial Hospital	Centura Heatth Chi	9 - West	75	Rural	\$177,300,223	\$250,020,059	\$207,730,371	\$332,412,003	2437,174,771	\$199,192,595
(26-90	National Jewish Health		3 - Denver	46	Urban	\$75,295,926	\$85,669,655	\$118,714,526	\$131,215,859	\$138,137,515	\$149,337,130
26	OrthoColorado Hospital	Centura Health CHI	3 - Denver	48	Urban	\$152,836,008	\$175,199,094	\$232,870,540	\$237,952,938	\$265,501,636	\$277,935,891
č	Pioneers Medical Center San Luis Valley Health Regional Medical Center	San Luis Valley	9 - West 8 - East	40 49	CAH* Rural	\$3,378,762 \$68,090,581	\$3,565,699 \$87,526,137	\$5,471,515 \$88,550,876	\$4,061,055 \$101,012,426	\$2,013,947 \$103,527,438	\$10,185,794 \$109,727,125
5	St. Anthony Summit Medical Center	Centura Health CHI	9 - West	35	Rural	\$59,976,905	\$71,394,297	\$85,978,730	\$99,269,619	\$142,265,465	\$155,105,405
÷Ē	UCHealth Broomfield Hospital	UCHealth	3 - Denver	40		Opened 9/1/2016		, .,		\$107,155,765	\$55,308,323
Medium	UCHealth Longs Peak Hospital	UCHealth	6 - Greeley	51		Opened 8/31/2017				\$151,047,318	\$282,166,840
<	UCHealth Yampa Valley Medical Center Vail Health Hospital	UCHealth	9 - West 9 - West	39 58	Rural Rural	\$79,511,757	\$87,358,065	\$84,572,063	\$85,592,396	\$37,756,029 \$95,531,320	\$55,244,704 \$123,828,922
	Valley View Hospital		9 - West	78	Rural	\$121,898,662	\$156,265,833	\$207,773,684	\$212,759,412	\$211,220,992	\$247,328,253
	Subtotal: Same-Store			645		\$1,082,280,692	\$1,318,271,237	\$1,555,495,987	\$1,743,627,083	\$1,982,935,215	\$2,173,470,213
	Subtotal	Contura Health Adventist	1 Pouldor	1031	Urban	\$1,082,280,692	\$1,318,271,237	\$1,555,495,987	\$1,743,627,083	\$2,278,894,326	\$3,111,472,865
	Avista Adventist Hospital Boulder Community Health	Centura Health Adventist	1 - Boulder	114 167	Urban Urban	\$220,679,605 \$831,275,106	\$239,392,560 \$934,932,666	\$268,315,454 \$1,065,141,381	\$283,880,412 \$1,187,024,658	\$351,016,075 \$1,237,455,478	\$452,591,063 \$1,315,225,518
	Children's Hospital Colorado	Children's Hospital CO	3 - Denver	465	Urban	\$1,285,569,771	\$1,300,462,321	\$1,349,859,497	\$1,517,938,892	\$1,702,784,573	\$1,828,329,974
	Denver Health Medical Center		3 - Denver	555	Urban	\$1,035,264,777	\$1,148,303,671	\$1,161,983,251	\$1,274,766,243	\$1,396,091,995	\$1,587,365,786
	Good Samaritan Medical Center Littleton Adventist Hospital	SCL Health Centura Health Adventist	1 - Boulder 3 - Denver	234 231	Urban Urban	\$909,443,370 \$796,932,698	\$957,996,456 \$869,263,996	\$1,026,040,442 \$929,187,685	\$1,123,331,133 \$975,104,870	\$1,152,869,572 \$1,072,415,603	\$1,175,368,841 \$1,159,408,721
	Longmont United Hospital	Centura Health CHI	1 - Boulder	186	Urban	\$770,752,090	2007,203,790	\$387,381,798	\$448,832,089	\$468,452,892	\$476,764,715
~	Lutheran Medical Center	SCL Health	3 - Denver	362	Urban	\$961,176,374	\$1,008,488,837	\$1,175,952,568	\$1,316,699,663	\$1,360,016,548	\$1,439,208,603
beds)	McKee Medical Center	Banner Health	4 - Ft. Collins	115	Urban	\$199,344,575	\$219,456,845	\$213,925,099	\$227,759,503	\$234,777,637	\$250,840,854
e e	North Colorado Medical Center North Suburban Medical Center	Banner Health HealthONE	6 - Greeley 3 - Denver	378 157	Urban Urban	\$562,295,973 Charges by system	\$634,516,208 until 2019	\$663,944,966	\$706,020,267	\$701,938,477	\$742,137,052 \$1,583,805,000
	Parker Adventist Hospital	Centura Health Adventist		170	Urban	\$565,092,433	\$683,943,403	\$787,229,192	\$824,886,629	\$921,146,381	\$964,892,688
more	Parkview Medical Center		7 - Pueblo	350	Urban	\$1,027,112,174	\$1,139,493,350	\$1,326,681,512	\$1,505,105,760	\$1,672,958,465	\$1,908,389,026
É	Penrose-St. Francis Health Services Platte Valley Medical Center	Centura Health CHI SCL Health	2 - Colorado Springs 3 - Denver	522 98	Urban Urban	\$1,458,559,546 \$151,549,178	\$1,714,576,581 \$141,905,366	\$1,875,371,066 \$176,335,940	\$2,048,168,798 \$200,909,604	\$2,388,485,278 \$210,212,918	\$2,677,937,348 \$221,458,235
Ъ	Porter Adventist Hospital	Centura Health Adventist		368	Urban	\$849,612,196	\$1,007,160,264	\$1,036,291,643	\$1,057,494,443	\$1,091,998,049	\$1,086,513,479
-	Presbyterian/St. Luke's Medical Center	HealthONE	3 - Denver	680	Urban	Charges by system	until 2019				\$2,937,100,000
6	Rose Medical Center	HealthONE	3 - Denver			Charges by system					\$2,048,219,000
Large (91	Sky Ridge Medical Center St. Anthony Hospital	HealthONE Centura Health CHI	3 - Denver 3 - Denver	284	Urban Urban	Charges by system \$1,133,808,414	until 2019 \$1,299,655,696	\$1,379,372,656	\$1,397,385,573	\$1,427,540,359	\$3,211,149,000 \$1,531,132,728
50	St. Anthony North Health Campus	Centura Health CHI	3 - Denver		Urban	\$430,808,371	\$445,681,324	\$475,389,488	\$486,402,217	\$588,308,693	\$717,675,314
Ľ	St. Joseph Hospital	SCL Health	3 - Denver	400	Urban	\$1,363,020,090	\$1,490,567,342	\$1,628,624,709	\$1,838,896,354	\$1,870,428,726	\$2,071,483,348
	St. Mary-Corwin Medical Center	Centura Health CHI	7 - Pueblo		Urban	\$507,684,568	\$575,608,364	\$635,004,576	\$670,967,252	\$682,507,079	\$543,338,458
	St. Mary's Hospital & Medical Center, Inc. Swedish Medical Center	SCL Health HealthONE	5 - Grand Junction 3 - Denver	346 408		\$595,425,054 Charges by system	\$614,942,058 until 2019	\$668,821,714	\$752,499,129	\$809,793,302	\$874,300,749 \$4,077,613,000
	The Medical Center of Aurora	HealthONE	3 - Denver	346	Urban	Charges by system	until 2019				\$2,771,492,000
	UCHealth Medical Center of the Rockies	UCHealth	4 - Ft. Collins		Urban	\$464,105,086	\$559,514,110	\$636,110,240	\$749,723,906	\$863,810,704	\$1,021,359,806
	UCHealth Memorial Hospital Central UCHealth Poudre Valley Hospital	UCHealth UCHealth	2 - Colorado Springs 4 - Ft. Collins		Urban	\$1,365,608,946 \$542,114,522	\$1,526,786,498	\$1,854,514,630	\$2,205,375,543 \$951,149,520	\$2,680,103,168 \$1,037,311,074	\$3,059,607,443
	UCHealth Poudre Valley Hospital UCHealth University of Colorado Hospital	UCHealth	4 - Ft. Collins 3 - Denver	255 699	Urban Urban	\$542,114,522 \$3,115,780,884	\$657,011,800 \$3,695,467,761	\$748,659,439 \$4,247,971,180		\$1,037,311,074 \$5,813,819,459	\$1,117,403,284 \$6,661,764,152
	Children's Hospital Colorado Springs	Children's Hospital CO	2 - Colorado Springs	99		Opened 5/28/2019					\$192,448,703
	HealthONE System (Charges by system until 2019	) HealthONE		2277					\$14,509,083,000		\$16,629,378,000
	Subtotal: Same-Store Subtotal			9578 9863		\$30,081,446,712	\$33,857,415,476 \$33,857,415,476		\$42,666,422,542 \$43,115,254,631		\$51,037,110,469
	Total: Same-Store			10560					\$43,115,254,631 \$44,877,252,565		\$53,758,276,669
				11621			\$35,565,539,346				\$55,805,594,215
	Total										

## Discharges Total

Size	Hospital	System	DOI	Beds		2014	2015	2016	2017	2018	2019
0.20	Animas Surgical Hospital		9 - West	12	Rural			_0.0		_0.0	24101
	Aspen Valley Hospital		9 - West	25	CAH						744
	Banner Fort Collins Medical Center	Banner Health	4 - Ft. Collins	23		ened 4/3/2015		818	1080	1209	1327
	Colorado Canyons Hospital and Medical Center East Morgan County Hospital	Banner Health	5 - Grand Junction 8 - East	25 25	CAH CAH	469	412	535 409	480 376	454 464	574 499
less)	Estes Park Health		4 - Ft. Collins	25	CAH	415	397	371	403	994	994
ē	Grand River Hospital District		9 - West	25	CAH	503	506	514	587	599	599
P	Gunnison Valley Health		9 - West	24	CAH	576	554	564	527	510	600
	Haxtun Hospital District Heart of the Rockies Regional Medical Center		8 - East 8 - East	25 25	CAH CAH	1081	92 1088	107 1058	78 1090	110 1073	1089
(25 beds	Keefe Memorial Health Service District		8 - East	25	CAH*	1001	1000	1050	1070	1075	72
ڡ	Kit Carson County Health Service District		8 - East	19	CAH*	14175	14424	14708	13748	13892	
LCI	Lincoln Community Hospital		8 - East	15	CAH*		0.10				250
	Melissa Memorial Hospital Memorial Regional Health		8 - East 9 - West	15 25	CAH CAH*	181	240	122		239	231
E	Middle Park Medical Center - Kremmling		9 - West	23	CAH						
Ĕ	Mt. San Rafael Hospital		8 - East	25	CAH*	776	672	636	679	600	543
S	Pagosa Springs Medical Center		9 - West	11	CAH						375
Ë	Prowers Medical Center Rangely District Hospital		8 - East 9 - West	25 25	CAH CAH*	76	59	55	70	58	1524
.e	Rio Grande Hospital		8 - East	17	CAH	479	476	487	561	590	648
at	San Luis Valley Health Conejos County Hospital		8 - East	17	CAH	134	130	138	123	156	161
ij	Sedgwick County Health Center		8 - East	15	CAH*	158	175	152	137	185	232
si	Southeast Colorado Hospital District		8 - East	23	CAH*	258	262	265	272	312	271
Classification: Small	Southwest Health System, Inc. Spanish Peaks Regional Health Center		9 - West 8 - East	25 20	CAH CAH*				203	240	277
	St. Thomas More Hospital	Centura Health CHI	8 - East	20	CAH	1731	1839	1767	1821	1854	1774
2e	St. Vincent General Hospital District		9 - West	25	CAH	69	6	2	54	165	130
Size	Sterling Regional MedCenter		8 - East	25	Rural	1115	1228	1086	1034	1106	1016
	UCHealth Grandview Hospital UCHealth Pikes Peak Regional Hospital	UCHealth UCHealth	2 - Colorado Springs 2 - Colorado Springs		Urban Op CAH	ened 1/1/2017			147	304 385	915 350
	Weisbrod Memorial County Hospital	Schedell	8 - East	25	CAH*	82	67	48	45	52	350 84
	Wray Community District Hospital		8 - East	16	CAH*	343	342	347	384	398	526
	Yuma District Hospital		8 - East	15	CAH*						
	Subtotal: Same-Store			337		8189	8154	7844	8093	9058	9166
	Subtotal Arkansas Valley Regional Medical Center		8 - East	727	CAH	22621 1798	22969 1999	24189 1533	23899 1589	25949 1310	39906 1103
	Castle Rock Adventist Hospital	Centura Health Adventist	3 - Denver	55	Urban	1727	2542	2606	2899	3364	3577
S (	Colorado Plains Medical Center		8 - East	50	Rural	1668	1595	1393	1283	1106	1058
<mark>beds)</mark>	Community Hospital		5 - Grand Junction	44	Urban	1000					3136
Å	Delta County Memorial Hospital Mercy Regional Medical Center		9 - West 9 - West	49 82	Rural Rural	1820 4180	1763 4281	1561 4365	1649 4274	1590	1436 4290
0	Montrose Memorial Hospital		9 - West 9 - West	75	Rural	4160	4201	4300	4274	4194	3040
9-90	National Jewish Health		3 - Denver	46	Urban	71	61	37	37	49	50
(26	OrthoColorado Hospital	Centura Health CHI	3 - Denver	48	Urban	2189	2313	2774	2942	3062	2881
	Pioneers Medical Center	Com Luio Velleu	9 - West	40	CAH*	199	216	300	267	473 2388	509
Ę	San Luis Valley Health Regional Medical Center St. Anthony Summit Medical Center	Centura Health CHI	8 - East 9 - West	49 35	Rural Rural	2421 1176	2378 1251	2402 1200	2323 1313	1436	2384 1294
edium	UCHealth Broomfield Hospital		3 - Denver	40		ened 9/1/2016	1251	2	126	126	292
ē	UCHealth Longs Peak Hospital	UCHealth	6 - Greeley	51		ened 8/31/2017				2012	2736
Ž	UCHealth Yampa Valley Medical Center	UCHealth	9 - West	39	Rural			1447	1421	1020	1273
	Vail Health Hospital Valley View Hospital		9 - West 9 - West	58 78	Rural Rural	1905 2796	1811 2941	1847 3011	2075 2907	2144 2903	1965 2931
	Subtotal: Same-Store		7 West	645	Rurac	21950	23151	23029	23558	24019	23478
	Subtotal			1031		21950	23151	24478	25105	27177	34011
	Avista Adventist Hospital	Centura Health Adventist		114	Urban	4118	4151	4225	4271	4616	4659
	Boulder Community Health		1 - Boulder	167	Urban	8034	8470	8309	7985	7792	7819
	Children's Hospital Colorado Denver Health Medical Center		3 - Denver 3 - Denver	465 555	Urban Urban	19123 20626	17547 20880	15062 21205	15415 20943	15214 20963	15060 19373
	Good Samaritan Medical Center	SCL Health	1 - Boulder	234	Urban	12414	12445	13282	12880	12413	19373
	Littleton Adventist Hospital	Centura Health Adventist	3 - Denver	231	Urban	9192	9544	9265	9202	9900	10061
	Longmont United Hospital	Centura Health CHI	1 - Boulder	186	Urban			6942	6616	5014	4423
	Lutheran Medical Center McKee Medical Center	SCL Health Banner Health	3 - Denver 4 - Ft. Collins	362 115	Urban Urban	15157 4352	15361 3949	15983 3400	15749 3323	15115 3067	14805 2802
beds)	North Colorado Medical Center		6 - Greeley	378	Urban Urban	4352	10822	10283	10726	10399	9686
þe	North Suburban Medical Center	HealthONE	3 - Denver	157	Urban	6704	7098	7717	7691	7708	7849
e.	Parker Adventist Hospital	Centura Health Adventist		170	Urban	6890	7392	7823	7634	8218	8231
5	Parkview Medical Center	C	7 - Pueblo		Urban	14459	15673	15774	15630	15382	16954
o E	Penrose-St. Francis Health Services Platte Valley Medical Center	Centura Health CHI SCL Health	2 - Colorado Springs 3 - Denver	522 98	Urban Urban	22735 3085	23009 2984	23102 3301	24343 3439	24801 3176	25430 3111
P	Porter Adventist Hospital	Centura Health Adventist		368	Urban	9608	9967	10026	9929	9924	8846
	Presbyterian/St. Luke's Medical Center	HealthONE	3 - Denver	680	Urban	11048	10661	11157	10919	11280	12087
(91	Rose Medical Center		3 - Denver	402	Urban	12155	11631	11024	11323	11462	11083
Û	Sky Ridge Medical Center St. Anthony Hospital	HealthONE Centura Health CHI	3 - Denver 3 - Denver	284 237	Urban Urban	13522 10708	14971 11781	16029 11757	17020 11749	16373 11875	16163 12205
Large	St. Anthony North Health Campus	Centura Health CHI	3 - Denver	100	Urban	5792	5329	5770	5584	5525	5996
La	St. Joseph Hospital	SCL Health	3 - Denver	400	Urban	17839	18600	19547	19909	19332	19226
	St. Mary-Corwin Medical Center		7 - Pueblo	408	Urban	5895	6081	6060	6381	5219	2028
	St. Mary's Hospital & Medical Center, Inc.		5 - Grand Junction	346	Urban	12600 20401	12731 19829	13103	12909	12767	12597 20033
	Swedish Medical Center The Medical Center of Aurora	HealthONE HealthONE	3 - Denver 3 - Denver	408 346	Urban Urban	14953	19829	19476 15327	19242 16456	20146 16842	16344
	UCHealth Medical Center of the Rockies	UCHealth	4 - Ft. Collins	174	Urban	9513	10589	10869	11989	11934	12089
	UCHealth Memorial Hospital Central	UCHealth	2 - Colorado Springs	553	Urban	19261	24619	26480	27497	28195	27110
	UCHealth Poudre Valley Hospital	UCHealth	4 - Ft. Collins	255	Urban	14575	15348	14840	15744	15669	15235
	UCHealth University of Colorado Hospital Children's Hospital Colorado Springs		3 - Denver 2 - Colorado Springs	699 99	Urban Urban On	28620 ened 5/28/2019	30381	31458	31599	31842	32320 1869
	HealthONE System (Charges by system until 2019		2 - colorado springs	2277		78783	79130	80730	82651	83811	83559
	Subtotal: Same-Store			9578		365342	376783	381654	387481	387149	380998
	Subtotal			9863		444125	455913	469326	476748	475974	387290
	Total: Same-Store			105/0		395481	408088	412527	419132	(2022)	413642
	Total			10560 11621		488696	502033	517993	525752	420226 529100	461207

#### Inpatient Charges Commercial

ze	Hospital	System	DOI	Beds		2014	2015	2016	2017	2018	2019
	Animas Surgical Hospital		9 - West	12							\$10,000
	Aspen Valley Hospital		9 - West	25	CAH						\$12,895
	Banner Fort Collins Medical Center Colorado Canyons Hospital and Medical Center		4 - Ft. Collins 5 - Grand Junction	23 25	Urban ( CAH	Opened 4/3/2015		\$9,162,228	\$9,073,671 \$3,575,978	\$11,691,126 \$3,362,652	\$12,628 \$1,626
	East Morgan County Hospital		8 - East	25	CAH	\$1,407,115	\$1,148,290	\$4,577,735 \$1,846,215	\$1,443,972	\$1,551,112	\$1,626
5	Estes Park Health		4 - Ft. Collins	25	CAH	\$2,189,500	\$2,400,413	\$2,266,301	\$2,284,706	\$3,018,515	\$1,810
2	Grand River Hospital District		9 - West	25	CAH	\$3,581,291	\$2,803,879	\$2,905,640	\$3,686,897	\$4,990,937	\$4,973
5	Gunnison Valley Health Haxtun Hospital District		9 - West 8 - East	24 25	CAH CAH	\$4,694,178	\$3,682,198 \$239,658	\$3,963,817 \$67,427	\$4,255,785 \$302,964	\$4,301,781 \$14,292	\$4,430
	Heart of the Rockies Regional Medical Center		8 - East	25	CAH	\$5,890,801	\$6,783,564	\$7,090,566	\$5,174,633	\$4,764,384	\$5,408
	Keefe Memorial Health Service District		8 - East	25	CAH*						\$114
נ	Kit Carson County Health Service District		8 - East	19	CAH*	\$384,004	\$128,997	\$292,347	\$98,345	\$104,028	
3	Lincoln Community Hospital Melissa Memorial Hospital		8 - East 8 - East	15 15	CAH* CAH	\$456,338	\$322,188	\$188,015		\$955,151	\$110 \$369
	Memorial Regional Health		9 - West	25	CAH*	\$490,330	\$322,100	\$100,015		\$955,151	دەدد
	Middle Park Medical Center - Kremmling		9 - West	23	CAH						
	Mt. San Rafael Hospital		8 - East	25	CAH*	\$1,372,633	\$1,403,526	\$1,663,129	\$1,301,393	\$2,486,417	\$3,053
	Pagosa Springs Medical Center		9 - West 8 - East	11 25	CAH CAH						\$2,251 \$1,472
	Prowers Medical Center Rangely District Hospital		9 - West	25	CAH*	\$105,341	\$111,537	\$154,834	\$43,386	\$70,862	\$1,472
2	Rio Grande Hospital		8 - East	17	CAH	\$410,255	\$657,974	\$684,212	\$439,087	\$570,887	\$603
ş	San Luis Valley Health Conejos County Hospital		8 - East	17	CAH	\$21,095	\$53,186	\$112,490	\$64,629	\$12,594	\$52
É	Sedgwick County Health Center		8 - East	15	CAH*	\$166,663	\$394,927	\$368,109	\$320,279	\$374,470	\$304
5	Southeast Colorado Hospital District Southwest Health System, Inc.		8 - East 9 - West	23 25	CAH* CAH	\$179,141	\$316,189	\$137,042	\$248,120	-\$122,682	\$357
	Spanish Peaks Regional Health Center		8 - East	20	CAH*				\$222,409	\$206,173	\$133
)	St. Thomas More Hospital	Centura Health CHI	8 - East	25	CAH	\$10,449,043	\$12,670,199	\$9,697,893	\$12,477,879	\$12,906,273	\$10,845
240	St. Vincent General Hospital District		9 - West	25	CAH	\$233,880	\$8,067	64 (OF 15)	\$262,059	\$169,974	\$319
5	Sterling Regional MedCenter UCHealth Grandview Hospital		8 - East 2 - Colorado Spring	25 s 22	Rural	\$3,435,679 Opened 1/1/2017	\$6,981,140	\$4,685,421	\$4,866,745	\$5,159,663 \$1,408,342	\$4,613 \$13,374
	UCHealth Pikes Peak Regional Hospital		2 - Colorado Spring		CAH	opened 1/1/2017				\$342,166	\$13,374
	Weisbrod Memorial County Hospital		8 - East	25	CAH*	\$86,988	\$154,743	\$11,257		\$4,858	\$28
	Wray Community District Hospital		8 - East	16	CAH*	\$1,136,675	\$1,665,862	\$1,470,669	\$1,739,560	\$2,595,473	\$2,506
	Yuma District Hospital Subtotal: Same-Store		8 - East	15 337	CAH*	\$35,254,937	\$41,124,157	\$36,902,761	\$38,565,744	\$42,784,656	\$41,092
	Subtotal: Same-Store			727		\$36,200,620	\$41,926,537	\$51,345,347	\$51,882,498	\$60,939,449	\$96,975
	Arkansas Valley Regional Medical Center		8 - East	55	CAH	\$4,146,632	\$2,419,738	\$4,062,705	\$3,920,610	\$2,054,769	\$1,92
	Castle Rock Adventist Hospital	Centura Health Adventist	3 - Denver	55	Urban	\$32,522,744	\$52,408,833	\$53,756,620	\$56,389,984	\$63,351,778	\$59,66
	Colorado Plains Medical Center		8 - East	50	Rural	\$12,322,817	\$9,744,258	\$10,237,800	\$10,463,503	\$9,720,267	\$8,37
;	Community Hospital Delta County Memorial Hospital		5 - Grand Junction 9 - West	44 49	Urban Rural	\$5,968,214	\$5,678,365	\$5,588,862	\$5,143,811	\$5,814,198	\$32,22 \$5,70
נ	Mercy Regional Medical Center		9 - West	82	Rural	\$52,185,612	\$66,485,838	\$74,639,755	\$75,062,630	\$73,918,505	\$71,09
	Montrose Memorial Hospital		9 - West	75	Rural				,,		\$13,31
,	National Jewish Health		3 - Denver	46	Urban	\$227,614	\$95,882	\$79,327	\$102,018	\$438,037	\$33
í,	OrthoColorado Hospital		3 - Denver	48	Urban	\$85,393,746	\$97,235,893	\$118,382,104	\$115,246,646	\$122,433,333	\$110,28
-	Pioneers Medical Center San Luis Valley Health Regional Medical Center		9 - West 8 - East	40 49	CAH* Rural	\$1,639,565 \$6,492,705	\$1,050,482 \$7,076,919	\$1,731,624 \$7,668,413	\$1,403,411 \$8,110,711	\$3,298,076 \$8,455,977	\$4,73 \$8,59
5	St. Anthony Summit Medical Center		9 - West	35	Rural	\$31,355,170	\$32,642,584	\$32,741,994	\$30,544,752	\$34,794,593	\$25,73
	UCHealth Broomfield Hospital	UCHealth	3 - Denver	40	Urban (	Opened 9/1/2016				\$908,363	\$3,73
2	UCHealth Longs Peak Hospital		6 - Greeley	51		Opened 8/31/2017				\$25,395,042	\$40,05
5	UCHealth Yampa Valley Medical Center Vail Health Hospital		9 - West 9 - West	39 58	Rural Rural	\$52,925,538	\$46,498,083	\$50,925,665	\$53,851,017	\$13,307,147 \$52,997,848	\$17,91 \$56,10
	Valley View Hospital		9 - West	78	Rural	\$38,672,841	\$42,790,855	\$49,719,282	\$45,961,488	\$45,980,745	\$3,15
	Subtotal: Same-Store			645		\$323,853,197	\$364,127,730	\$409,534,150	\$406,200,581	\$423,258,125	\$355,70
	Subtotal			1031		\$323,853,197	\$364,127,730	\$409,534,150	\$406,200,581	\$462,868,677	\$463,72
	Avista Adventist Hospital Boulder Community Health	Centura Health Adventist	1 - Boulder 1 - Boulder	114 167	Urban Urban	\$57,935,018 \$151,360,073	\$69,088,177 \$145,987,810	\$74,898,519 \$180,857,935	\$64,992,298 \$172,697,992	\$74,902,142 \$175,187,931	\$84,37
	Children's Hospital Colorado		3 - Denver	465	Urban	\$495,002,464	\$530,136,157	\$541,339,633	\$551,374,378	\$658,196,927	\$186,33 \$668,72
	Denver Health Medical Center		3 - Denver	555	Urban	\$190,508,638	\$201,994,854	\$194,767,731	\$198,910,828	\$225,225,435	\$176,81
	Good Samaritan Medical Center	SCL Health	1 - Boulder	234	Urban	\$253,092,595	\$253,479,941	\$255,516,469	\$272,287,816	\$245,618,156	\$244,87
	Littleton Adventist Hospital	Centura Health Adventist		231	Urban	\$191,235,656	\$242,038,540	\$235,830,943	\$211,291,803	\$210,579,218	\$222,70
	Longmont United Hospital Lutheran Medical Center		1 - Boulder 3 - Denver	186 362	Urban Urban	\$176,429,139	\$167,426,798	\$294,401,719 \$192,902,908	\$136,740,798 \$197,103,607	\$65,058,218 \$191,661,206	\$61,73 \$157,62
	McKee Medical Center		4 - Ft. Collins	115		\$32,194,180	\$32,515,820	\$30,455,664	\$28,690,129	\$29,097,384	\$24,82
	North Colorado Medical Center	Banner Health	6 - Greeley	378	Urban	\$110,103,193	\$112,445,324	\$107,478,336	\$106,262,664	\$105,494,340	\$111,5
	North Suburban Medical Center		3 - Denver	157	Urban (			69.49		6000	\$127,50
	Parker Adventist Hospital Parkview Medical Center	Centura Health Adventist	3 - Denver 7 - Pueblo	170 350	Urban Urban	\$188,177,300 \$245,321,336	\$236,859,923 \$259,470,696	\$248,648,365 \$289,649,276	\$211,995,206 \$309,859,461	\$209,869,722 \$355,222,234	\$203,98 \$157,56
	Penrose-St. Francis Health Services		2 - Colorado Spring		Urban	\$328,305,567	\$434,974,720	\$443,385,043	\$443,214,363	\$415,678,646	\$157,50
	Platte Valley Medical Center	SCL Health	3 - Denver	98		\$25,194,077	\$24,045,333	\$30,257,841	\$31,986,391	\$30,363,273	\$30,00
	Porter Adventist Hospital	Centura Health Adventist	3 - Denver	368	Urban	\$232,844,379	\$274,501,866	\$259,879,617	\$236,858,622	\$240,725,810	\$195,98
	Presbyterian/St. Luke's Medical Center	HealthONE	3 - Denver			Charges by system i					\$945,00
-	Rose Medical Center Sky Ridge Medical Center		3 - Denver 3 - Denver			Charges by system ( Charges by system (					\$388,1 \$712,12
	St. Anthony Hospital		3 - Denver	204		\$291,570,206	\$374,854,245	\$366,589,883	\$307,643,729	\$308,402,588	\$291,60
n	St. Anthony North Health Campus	Centura Health CHI	3 - Denver	100	Urban	\$50,489,587	\$84,105,425	\$74,788,959	\$57,812,815	\$72,032,646	\$87,27
	St. Joseph Hospital		3 - Denver		Urban	\$464,434,973	\$488,926,668	\$512,076,375	\$569,846,970	\$564,296,913	\$573,64
	St. Mary-Corwin Medical Center St. Mary's Hospital & Medical Center, Inc.		7 - Pueblo		Urban	\$45,143,234	\$64,301,749	\$64,098,453	\$70,708,183	\$52,892,529	\$21,39
	St. Mary's Hospital & Medical Center, Inc. Swedish Medical Center		5 - Grand Junction 3 - Denver	346 408		\$135,253,837 Charges by system (	\$121,312,188 Intil 2019	\$135,261,153	\$123,645,027	\$122,603,450	\$121,58 \$717,88
	The Medical Center of Aurora		3 - Denver	346		Charges by system (					\$345,38
	UCHealth Medical Center of the Rockies	UCHealth	4 - Ft. Collins	174	Urban	\$136,804,162	\$159,864,808	\$166,175,703	\$169,483,555	\$195,957,323	\$201,2
	UCHealth Memorial Hospital Central		2 - Colorado Spring		Urban	\$174,814,008	\$196,873,095	\$240,476,345	\$283,873,086	\$321,598,647	\$351,18
	UCHealth Poudre Valley Hospital		4 - Ft. Collins		Urban	\$150,207,414	\$151,005,676	\$147,435,233	\$151,035,060	\$152,118,205	\$162,6
	UCHealth University of Colorado Hospital Children's Hospital Colorado Springs		<ol> <li>Denver</li> <li>Colorado Spring</li> </ol>	699 s 99		\$724,454,958 Opened 5/28/2019	\$833,949,667	\$893,911,249	\$1,009,687,296	\$1,132,049,190	\$1,236,7 \$43,7
	HealthONE System (Charges by system until 2019		<ul> <li>cotor ado oprinig:</li> </ul>	2277	S. Sur V	\$2,359,911,000	\$2,471,439,000	\$2,789,718,000	\$3,090,528,000	\$3,309,665,000	\$3,236,02
	Subtotal: Same-Store			9578		\$7,210,786,994	\$7,931,598,479	\$8,476,399,633	\$8,871,789,279	\$9,399,438,916	\$9,094,61
	Subtotal			9863		\$7,210,786,994	\$7,931,598,479	\$8,770,801,352	\$9,008,530,077	\$9,464,497,134	\$9,200,10
_	Total: Same-Store			10560		\$7,569,895,128	\$8,336,850,367	\$8,922,836,545	\$9,316,555,604	\$9,865,481,697	\$9,491,41

#### Inpatient Charges Medicaid

Size	Hospital	Sustem	DOI	Beds		2014	2015	2016	2017	2018	2019
Size	Animas Surgical Hospital	System	9 - West	12 12		2014	2015	2010	2017	2010	2019 \$1,191,13
	Aspen Valley Hospital		9 - West	25	CAH						\$2,631,39
	Banner Fort Collins Medical Center Colorado Canyons Hospital and Medical Center	Banner Health	4 - Ft. Collins 5 - Grand Junction	23 25	Urban CAH	Opened 4/3/2015		\$6,580,909 \$544,743	\$9,455,684 \$360,645	\$8,407,964 \$474,195	\$8,897,62 \$424,14
<b>a</b>	East Morgan County Hospital	Banner Health	8 - East	25	CAH	\$1,856,250	\$878,375	\$1,722,962	\$2,100,450	\$2,361,419	\$1,465,38
less)	Estes Park Health		4 - Ft. Collins	25	CAH	\$806,609	\$2,241,874	\$1,423,349	\$1,756,525	\$2,120,970	\$2,434,18
<u>.</u>	Grand River Hospital District Gunnison Valley Health		9 - West 9 - West	25 24	CAH CAH	\$2,007,455 \$1,478,311	\$3,385,160 \$1,716,219	\$2,747,330 \$1,936,009	\$2,906,862 \$1,986,130	\$4,018,722 \$2,077,480	\$4,003,95 \$1,860,99
P	Haxtun Hospital District		8 - East	25	CAH	\$1,470,511	\$679,092	\$603,206	\$781,701	\$717,790	\$1,000,77
beds	Heart of the Rockies Regional Medical Center		8 - East	25	CAH	\$3,946,038	\$3,594,221	\$3,547,271	\$3,272,768	\$3,521,364	\$4,403,02
pe -	Keefe Memorial Health Service District Kit Carson County Health Service District		8 - East 8 - East	25 19	CAH* CAH*	\$175,643	\$33,129	\$408,855	\$33,312	\$34,244	\$32,18
2	Lincoln Community Hospital		8 - East	15	CAH*				,,		\$190,87
(25	Melissa Memorial Hospital		8 - East 9 - West	15 25	CAH CAH*	\$128,681	\$190,872	\$253,057		\$482,579	\$301,09
Small	Memorial Regional Health Middle Park Medical Center - Kremmling		9 - West	23	CAH						
Ĕ	Mt. San Rafael Hospital		8 - East	25	CAH*	\$2,097,534	\$2,461,595	\$2,892,447	\$2,616,798	\$1,903,072	\$1,639,71
	Pagosa Springs Medical Center Prowers Medical Center		9 - West 8 - East	11 25	CAH CAH						\$816,92 \$2,679,49
5	Rangely District Hospital		9 - West	25	CAH*	\$34,571	\$107,769	\$100,140	\$15,685	\$35,667	<i>\$2,077,47</i>
Ĕ	Rio Grande Hospital		8 - East	17	CAH	\$494,314	\$652,642	\$486,363	\$763,711	\$656,016	\$455,90
<u>S</u>	San Luis Valley Health Conejos County Hospital Sedgwick County Health Center	San Luis Valley	8 - East 8 - East	17 15	CAH CAH*	\$104,966 \$1,600,862	\$174,213 \$1,537,250	\$300,403 \$1,374,787	\$130,726 \$1,526,827	\$187,006 \$1,832,859	\$175,07 \$313,82
sifi	Southeast Colorado Hospital District		8 - East	23	CAH*	\$3,095,954	\$3,720,335	\$3,504,765	\$3,476,010	\$3,574,852	\$221,14
as	Southwest Health System, Inc.		9 - West	25	CAH				£2/8.020	¢ 400 407	¢040.00
Classification:	Spanish Peaks Regional Health Center St. Thomas More Hospital	Centura Health CHI	8 - East 8 - East	20 25	CAH* CAH	\$11,576,565	\$15,360,427	\$14,867,115	\$368,929 \$16,466,865	\$400,427 \$15,487,532	\$813,82 \$16,605,50
Size	St. Vincent General Hospital District		9 - West	25	CAH	\$386,320	\$21,184	\$45,102	\$111,941	\$201,519	\$206,96
Si	Sterling Regional MedCenter UCHealth Grandview Hospital	Banner Health UCHealth	8 - East 2 - Colorado Springs	25 22		\$4,366,347 Opened 1/1/2017	\$4,391,400	\$5,022,309	\$5,128,536	\$5,576,085 \$1,948,782	\$5,692,90 \$7,232,08
	UCHealth Pikes Peak Regional Hospital	UCHealth	2 - Colorado Springs 2 - Colorado Springs	15	CAH	opened 17 172017				\$1,948,782 \$189,983	\$7,232,08
	Weisbrod Memorial County Hospital		8 - East	25	CAH*	\$922,398	\$999,556	\$1,125,634	\$1,012,881	\$913,461	\$7,20
	Wray Community District Hospital Yuma District Hospital		8 - East 8 - East	16 15	CAH* CAH*	\$920,553	\$1,117,529	\$1,390,831	\$1,598,772	\$1,430,890	\$2,427,60
	Subtotal: Same-Store			337		\$35,660,477	\$42,251,980	\$42,386,677	\$44,855,802	\$45,863,248	\$41,913,39
	Subtotal		0 Fast	727	CALL	\$35,999,372	\$43,262,842	\$50,877,587	\$55,871,758	\$58,554,879	\$68,167,93
	Arkansas Valley Regional Medical Center Castle Rock Adventist Hospital	Centura Health Adventist	8 - East 3 - Denver	55 55	CAH Urban	\$4,359,825 \$6,030,873	\$3,098,461 \$10,891,317	\$4,300,822 \$16,685,443	\$4,439,560 \$17,326,367	\$4,487,568 \$24,926,970	\$5,163,28 \$25,059,88
s)	Colorado Plains Medical Center		8 - East	50	Rural	\$8,696,576	\$10,204,971	\$8,599,602	\$9,512,624	\$9,317,924	\$8,989,66
beds)	Community Hospital Delta County Memorial Hospital		5 - Grand Junction 9 - West	44 49	Urban Rural	\$5,252,491	\$6,292,197	\$5,527,600	\$7,009,089	\$6,183,377	\$23,252,98 \$5,875,86
	Mercy Regional Medical Center	Centura Health CHI	9 - West	82	Rural	\$19,571,029	\$29,137,202	\$31,242,490	\$38,900,153	\$42,513,255	\$44,103,76
(26-90	Montrose Memorial Hospital		9 - West	75	Rural						\$11,649,67
-9	National Jewish Health OrthoColorado Hospital	Centura Health CHI	3 - Denver 3 - Denver	46 48	Urban Urban	\$263,333	\$283,477	\$137,959 \$186	\$199,559 \$96,337	\$188,494 \$20,244	\$214,38 -\$116,58
5	Pioneers Medical Center	centura ricateri erri	9 - West	40	CAH*	\$915,633	\$238,746	\$247,375	\$623,738	\$363,533	\$910,39
ε	San Luis Valley Health Regional Medical Center	San Luis Valley	8 - East	49	Rural	\$10,704,422	\$13,506,153	\$13,450,934	\$13,109,585	\$16,523,522	\$13,742,24
edium	St. Anthony Summit Medical Center UCHealth Broomfield Hospital	Centura Health CHI UCHealth	9 - West 3 - Denver	35 40	Rural Urban	\$6,036,534 Opened 9/1/2016	\$7,824,312	\$8,414,091	\$7,735,260	\$8,551,505 \$716,449	\$9,861,26 \$5,671,05
e	UCHealth Longs Peak Hospital	UCHealth	6 - Greeley	51	Urban	Opened 8/31/2017	,			\$16,534,050	\$27,348,81
≤	UCHealth Yampa Valley Medical Center Vail Health Hospital	UCHealth	9 - West 9 - West	39 58	Rural Rural	¢7 222 204	\$8,276,757	\$9,027,243	\$8,294,600	\$4,295,269 \$7,634,671	\$6,690,33 \$8,264,41
	Valley View Hospital		9 - West	78	Rural	\$7,222,306 \$22,871,691	\$26,897,287	\$36,074,791	\$29,328,253	\$29,470,764	\$31,402,00
	Subtotal: Same-Store			645		\$91,924,712	\$116,650,880	\$133,708,536	\$136,575,123	\$150,181,828	\$153,470,58
	Subtotal Avista Adventist Hospital	Centura Health Adventist	1 - Boulder	1031 114	Urban	\$91,924,712 \$27,176,009	\$116,650,880 \$31,032,458	\$133,708,536 \$32,699,201	\$136,575,123 \$32,430,207	\$171,727,596 \$39,787,521	\$228,229,68 \$42,709,00
	Boulder Community Health		1 - Boulder	167	Urban	\$55,132,516	\$69,285,205	\$61,582,891	\$63,927,545	\$71,049,557	\$55,356,57
	Children's Hospital Colorado	Children's Hospital CO	3 - Denver	465	Urban	\$722,858,138	\$697,378,052	\$687,531,079	\$734,977,674	\$823,997,181	\$783,645,22
	Denver Health Medical Center Good Samaritan Medical Center	SCL Health	3 - Denver 1 - Boulder	555 234	Urban Urban	\$493,579,453 \$41,379,844	\$532,587,821 \$54,105,066	\$497,746,522 \$61,618,513	\$475,173,028 \$66,417,211	\$494,114,825 \$70,571,261	\$497,472,44 \$60,827,81
	Littleton Adventist Hospital	Centura Health Adventist	3 - Denver	231	Urban	\$57,031,934	\$61,952,852	\$65,914,078	\$71,847,714	\$74,498,094	\$69,399,55
	Longmont United Hospital Lutheran Medical Center	Centura Health CHI SCL Health	1 - Boulder 3 - Denver	186 362		\$109,465,256	\$128,980,084	\$140,767,758	\$41,638,636 \$155,759,312	\$57,291,140 \$163,212,357	\$57,396,22 \$128,680,53
(s	McKee Medical Center	Banner Health	4 - Ft. Collins	115		\$19,065,221	\$128,980,084 \$20,448,864	\$23,580,823	\$155,759,312 \$21,536,475	\$163,212,357 \$21,194,784	\$128,680,53
beds)	North Colorado Medical Center	Banner Health	6 - Greeley	378	Urban	\$83,504,624	\$102,837,074	\$117,625,970	\$132,438,930	\$130,798,005	\$126,059,05
e b	North Suburban Medical Center Parker Adventist Hospital	HealthONE Centura Health Adventist	3 - Denver 3 - Denver	157 170	Urban Urban	Charges by system \$36,131,010	until 2019 \$48,134,922	\$61,759,147	\$59,255,783	\$60,879,157	\$248,358,00 \$72,827,28
ore	Parkview Medical Center		7 - Pueblo	350	Urban	\$120,331,363	\$158,481,810	\$186,224,471	\$214,592,118	\$232,682,293	\$261,701,08
Ĕ	Penrose-St. Francis Health Services	Centura Health CHI	2 - Colorado Springs		Urban	\$107,411,493	\$142,287,316	\$156,067,529	\$179,679,895	\$218,712,038	\$250,677,21
or	Platte Valley Medical Center Porter Adventist Hospital	SCL Health Centura Health Adventist	3 - Denver 3 - Denver		Urban Urban	\$22,668,056 \$74,059,680	\$20,684,355 \$107,789,573	\$24,500,882 \$91,047,808	\$31,831,587 \$103,331,901	\$28,762,958 \$114,008,587	\$28,595,82 \$105,134,65
	Presbyterian/St. Luke's Medical Center	HealthONE	3 - Denver	680	Urban	Charges by system	until 2019				\$753,935,00
(91	Rose Medical Center Sky Ridge Medical Center	HealthONE HealthONE	3 - Denver 3 - Denver	402 284		Charges by system Charges by system					\$182,577,00 \$175,274,00
<b>U</b>	St. Anthony Hospital	Centura Health CHI	3 - Denver 3 - Denver	284		\$117,614,766	\$159,663,584	\$193,790,165	\$197,775,126	\$199,296,075	\$175,274,00
Large	St. Anthony North Health Campus	Centura Health CHI	3 - Denver	100	Urban	\$53,179,280	\$54,813,024	\$67,008,862	\$56,056,435	\$51,570,753	\$64,253,17
Ľ	St. Joseph Hospital St. Mary-Corwin Medical Center	SCL Health Centura Health CHI	3 - Denver 7 - Pueblo	400 408		\$115,893,182 \$50,366,204	\$181,036,591 \$58,987,477	\$205,987,924 \$67,644,708	\$245,359,729 \$77,036,728	\$239,118,714 \$66,445,541	\$258,108,72 \$26,135,38
	St. Mary's Hospital & Medical Center, Inc.	SCL Health	5 - Grand Junction	346	Urban	\$137,279,612	\$136,773,861	\$141,923,752	\$142,761,882	\$140,285,549	\$156,707,60
	Swedish Medical Center	HealthONE	3 - Denver	408	Urban	Charges by system	until 2019				\$545,455,00
	The Medical Center of Aurora UCHealth Medical Center of the Rockies	HealthONE UCHealth	3 - Denver 4 - Ft. Collins	346 174		Charges by system \$47,234,567	until 2019 \$68,586,275	\$70,515,047	\$74,211,688	\$86,659,914	\$372,678,00 \$86,192,50
	UCHealth Memorial Hospital Central	UCHealth	2 - Colorado Springs	553	Urban	\$146,397,180	\$215,288,551	\$339,110,630	\$406,630,422	\$481,484,080	\$514,127,67
	UCHealth Poudre Valley Hospital	UCHealth UCHealth	4 - Ft. Collins	255		\$63,891,013	\$82,196,619	\$87,120,773	\$100,611,897	\$109,403,706	\$106,548,15 \$960,966,43
	UCHealth University of Colorado Hospital Children's Hospital Colorado Springs	UCHealth Children's Hospital CO	3 - Denver 2 - Colorado Springs	699 99		\$522,963,469 Opened 5/28/2019	\$617,995,089	\$731,486,577	\$812,930,291	\$930,034,562	\$88,141,19
	HealthONE System (Charges by system until 2019			2277		\$1,138,972,000	\$1,401,287,000	\$1,644,728,000	\$1,844,845,000	\$2,104,810,000	\$2,278,277,00
	Cubbabal, Cama Chana			9578		\$4,363,585,870	\$5,152,613,523	\$5,757,983,109	\$6,301,418,579	\$6,953,377,512	\$7,144,670,05
	Subtotal: Same-Store					\$4 363 585 870	\$5 152 613 522	\$5 757 983 109	\$6 343 057 215	\$7 010 668 652	\$7 290 207 47
	Subtotal Subtotal Total: Same-Store			9863 10560		\$4,363,585,870 \$4,491,171,058	\$5,152,613,523 \$5,311,516,383	\$5,757,983,109 \$5,934,078,322	\$6,343,057,215 \$6,482,849,505	\$7,010,668,653 \$7,149,422,588	\$7,290,207,47

#### Inpatient Charges Medicare

ze	Hospital	System	DOI	Beds		2014	2015	2016	2017	2018	2019
	Animas Surgical Hospital		9 - West	12	Rural						\$20,473,7
	Aspen Valley Hospital	<b>D</b>	9 - West	25	CAH			60.00/ 750	644 <b>3</b> 44 353	64 4 997 995	\$6,789,9
	Banner Fort Collins Medical Center Colorado Canyons Hospital and Medical Center	Banner Health	4 - Ft. Collins 5 - Grand Junction	23 25	CAH	Opened 4/3/2015		\$8,386,752 \$5,287,474	\$11,744,352 \$5,885,167	\$14,887,905 \$4,356,707	\$20,322,6 \$3,045,2
3	East Morgan County Hospital	Banner Health	8 - East	25	CAH	\$6,781,485	\$7,177,275	\$4,733,088	\$4,718,096	\$4,004,461	\$2,282,8
or less)	Estes Park Health		4 - Ft. Collins	25	CAH	\$6,461,857	\$5,730,205	\$6,371,254	\$7,211,359	\$7,456,555	\$7,474,1
<u> </u>	Grand River Hospital District Gunnison Valley Health		9 - West 9 - West	25 24	CAH CAH	\$6,387,406 \$4,197,318	\$7,419,589 \$4,751,821	\$7,519,594 \$6,562,738	\$10,952,350 \$6,924,537	\$10,806,667 \$12,273,949	\$10,881,8 \$7,149,5
ō	Haxtun Hospital District		8 - East	25	CAH	\$1,177,510	\$2,048,714	\$1,067,975	\$1,413,614	\$1,619,566	\$7,117,5
peds	Heart of the Rockies Regional Medical Center		8 - East	25	CAH	\$10,131,975	\$11,289,772	\$11,953,326	\$13,845,825	\$16,725,727	\$15,136,2
e S	Keefe Memorial Health Service District Kit Carson County Health Service District		8 - East 8 - East	25 19	CAH* CAH*	\$552,760	\$246,872	\$981,444	\$225,988	\$238,355	\$357,1
0	Lincoln Community Hospital		8 - East	15	CAH*	\$552,700	\$240,072	<i>\$701,444</i>	\$225,700	\$250,555	\$2,116,9
C7)	Melissa Memorial Hospital		8 - East	15	CAH	\$1,675,420	\$1,584,072	\$1,492,713		\$5,758,878	\$3,331,9
Ξ	Memorial Regional Health Middle Park Medical Center - Kremmling		9 - West 9 - West	25 23	CAH* CAH						
Small	Mt. San Rafael Hospital		8 - East	25	CAH*	\$8,504,385	\$8,147,868	\$7,198,611	\$7,289,915	\$7,192,697	\$5,409,5
⊼	Pagosa Springs Medical Center		9 - West	11	CAH						\$2,992,1
Llassification:	Prowers Medical Center Rangely District Hospital		8 - East 9 - West	25 25	CAH CAH*	\$460,170	\$439,117	\$351,420	\$556,814	\$291,560	\$3,965,2
2	Rio Grande Hospital		8 - East	17	CAH	\$4,333,675	\$4,105,195	\$5,383,703	\$4,607,308	\$5,328,255	\$2,808,5
le la	San Luis Valley Health Conejos County Hospital	San Luis Valley	8 - East	17	CAH	\$1,340,130	\$1,320,251	\$1,996,119	\$1,896,225	\$1,898,002	\$1,207,3
Ĕ	Sedgwick County Health Center Southeast Colorado Hospital District		8 - East 8 - East	15 23	CAH* CAH*	\$1,013,736 \$3,096,779	\$997,460 \$3,985,951	\$650,159 \$4,784,273	\$620,459 \$3,732,859	\$1,557,293 \$5,017,208	\$1,736,2 \$1,292,5
S	Southwest Health System, Inc.		9 - West	25	CAH	\$5,070,777	\$5,705,751	Ş4,704,275	\$5,752,057	\$5,017,200	<i>¥1,272,</i>
, la	Spanish Peaks Regional Health Center		8 - East	20	CAH*				\$1,366,507	\$1,355,557	\$1,576,5
	St. Thomas More Hospital St. Vincent General Hospital District	Centura Health CHI	8 - East 9 - West	25 25	CAH CAH	\$24,619,301 \$360,591	\$25,988,999 \$13,775	\$30,254,509	\$29,496,923	\$31,866,830 \$313,680	\$30,532,4 \$414,6
SIZE	Sterling Regional MedCenter	Banner Health	8 - East	25	Rural	\$13,280,430	\$12,557,720	\$12,931,386	\$313,133 \$14,038,286	\$14,839,947	\$13,964,6
^	UCHealth Grandview Hospital	UCHealth	2 - Colorado Springs	22	Urban (	Opened 1/1/2017			. ,,	\$3,034,947	\$26,807,
	UCHealth Pikes Peak Regional Hospital Weisbrod Memorial County Hospital	UCHealth	2 - Colorado Springs 8 - East	15 25	CAH CAH*	\$850,713	\$761,717	\$607,769	\$1,121,300	\$1,079,828 \$533,934	\$4,688, \$147,
	Wray Community District Hospital		8 - East	16	CAH*	\$850,713	\$1,691,347	\$1,160,422	\$2,823,032	\$3,887,520	\$147, \$4,269,
	Yuma District Hospital		8 - East	15	CAH*						
	Subtotal: Same-Store			337 727		\$93,766,144	\$95,938,945 \$100,257,720	\$102,106,952	\$109,591,608	\$123,702,725	\$104,708, \$201,176,
	Subtotal Arkansas Valley Regional Medical Center		8 - East	55	CAH	\$96,454,495 \$14,572,354	\$10,257,720	\$119,674,730 \$12,249,406	\$130,784,049 \$13,098,239	\$156,326,028 \$13,561,439	\$10,601,
	Castle Rock Adventist Hospital	Centura Health Adventist	3 - Denver	55	Urban	\$34,429,744	\$51,075,421	\$50,875,151	\$68,702,201	\$77,027,963	\$82,316,
S S	Colorado Plains Medical Center		8 - East	50	Rural	\$23,910,542	\$26,506,448	\$26,748,514	\$27,069,915	\$24,067,583	\$13,530,
peds)	Community Hospital Delta County Memorial Hospital		5 - Grand Junction 9 - West	44 49	Urban Rural	\$21,856,237	\$21,506,630	\$22,598,708	\$24,548,226	\$26,827,634	\$87,882, \$26,794,
<u> </u>	Mercy Regional Medical Center	Centura Health CHI	9 - West	82	Rural	\$67,040,214	\$82,089,666	\$86,093,031	\$105,994,777	\$121,920,566	\$123,778,
06-97)	Montrose Memorial Hospital		9 - West	75	Rural						\$45,269,2
6	National Jewish Health OrthoColorado Hospital	Centura Health CHI	3 - Denver 3 - Denver	46 48	Urban Urban	\$43,830 \$87,211,609	\$103,289 \$95,442,622	\$134,424,274	\$149,852,034	\$79,654 \$157,555,051	\$194, \$162,094,0
2	Pioneers Medical Center	Centura neatur crii	9 - West	40	CAH*	\$1,566,765	\$1,527,973	\$2,968,499	\$3,118,691	\$4,125,789	\$5,839,4
	San Luis Valley Health Regional Medical Center		8 - East	49	Rural	\$17,304,295	\$21,815,902	\$20,561,063	\$23,016,940	\$28,212,930	\$29,427,7
meanum	St. Anthony Summit Medical Center	Centura Health CHI	9 - West	35	Rural	\$8,240,632	\$8,854,393	\$10,576,642	\$11,691,801	\$18,627,747	\$15,182,4
D d	UCHealth Broomfield Hospital UCHealth Longs Peak Hospital	UCHealth UCHealth	3 - Denver 6 - Greeley	40 51		Opened 9/1/2016 Opened 8/31/2017				\$708,320 \$38,665,722	\$6,882, \$72,024,
έ	UCHealth Yampa Valley Medical Center	UCHealth	9 - West	39	Rural					\$13,675,669	\$21,006,
	Vail Health Hospital		9 - West	58	Rural	\$19,398,515	\$19,831,095	\$18,850,963	\$29,835,092	\$33,619,215	\$36,569,
	Valley View Hospital Subtotal: Same-Store		9 - West	78 645	Rural	\$36,459,886 \$332,034,624	\$50,187,354 \$390,207,712	\$56,301,127 \$442,247,378	\$61,819,092 \$518,747,007	\$63,353,230 \$568,978,802	\$74,103, \$580,431,
	Subtotal			1031		\$332,034,624	\$390,207,712	\$442,247,378	\$518,747,007	\$622,028,513	\$814,211,
	Avista Adventist Hospital	Centura Health Adventist		114	Urban	\$38,603,794	\$45,742,877	\$46,433,124	\$49,390,068	\$52,647,942	\$62,823,
	Boulder Community Health Children's Hospital Colorado	Children's Hospital CO	1 - Boulder 3 - Denver	167 465	Urban Urban	\$217,445,209 \$4,819,377	\$268,256,247 \$9,984,117	\$288,962,415 \$12,483,355	\$343,293,886 \$2,996,759	\$330,309,845 \$6,193,287	\$372,368, \$4,643,
	Denver Health Medical Center		3 - Denver	555	Urban	\$145,748,473	\$158,821,875	\$140,471,622	\$148,685,013	\$169,399,382	\$227,087,
	Good Samaritan Medical Center	SCL Health	1 - Boulder	234		\$342,443,448	\$359,093,399	\$388,755,738	\$409,314,761	\$413,763,629	\$415,828,
	Littleton Adventist Hospital Longmont United Hospital	Centura Health Adventist Centura Health CHI	3 - Denver 1 - Boulder	231 186	Urban Urban	\$262,221,484	\$299,640,994	\$312,454,442	\$344,234,271 \$121,198,700	\$399,301,613 \$161,154,242	\$409,975, \$152,263,
~	Lutheran Medical Center	SCL Health	3 - Denver	362	Urban	\$363,381,001	\$386,952,989	\$435,450,786	\$474,522,803	\$485,367,250	\$426,876,
peds)	McKee Medical Center	Banner Health	4 - Ft. Collins	115	Urban	\$67,027,508	\$65,777,102	\$57,811,257	\$64,199,936	\$72,869,758	\$66,925,
e e	North Colorado Medical Center North Suburban Medical Center	Banner Health HealthONE	6 - Greeley 3 - Denver	378 157	Urban	\$247,117,843 Charges by system	\$235,973,316 until 2019	\$240,734,943	\$272,273,094	\$275,296,536	\$290,032, \$339,391,
a	Parker Adventist Hospital	Centura Health Adventist		170	Urban	\$153,748,667	\$185,661,213	\$213,241,281	\$237,160,695	\$272,289,423	\$271,916
more	Parkview Medical Center		7 - Pueblo	350	Urban	\$320,477,311	\$345,388,636	\$389,287,853	\$413,064,224	\$422,779,206	\$705,960,
E	Penrose-St. Francis Health Services Platte Valley Medical Center	Centura Health CHI SCL Health	2 - Colorado Springs 3 - Denver		Urban Urban	\$557,443,792 \$43,611,184	\$587,496,457 \$38,908,603	\$608,072,994 \$50,354,097	\$688,555,806 \$56,547,513	\$857,000,305 \$61,021,214	\$967,303, \$54,729,
Ь	Porter Adventist Hospital	Centura Health Adventist		368	Urban	\$347,374,789	\$383,651,362	\$416,459,542	\$424,005,118	\$436,382,456	\$417,711,
-	Presbyterian/St. Luke's Medical Center	HealthONE	3 - Denver	680	Urban (	Charges by system	until 2019				\$610,333,
2	Rose Medical Center Sky Ridge Medical Center	HealthONE HealthONE	3 - Denver 3 - Denver			Charges by system Charges by system					\$506,603, \$1,007,928,
υ.	St. Anthony Hospital	Centura Health CHI	3 - Denver 3 - Denver		Urban	\$399,148,098	\$446,910,183	\$467,809,039	\$511,551,702	\$504,280,067	\$574,757,
Large	St. Anthony North Health Campus	Centura Health CHI	3 - Denver	100	Urban	\$140,572,012	\$126,640,661	\$122,252,639	\$128,596,389	\$143,547,958	\$176,059,
	St. Joseph Hospital	SCL Health	3 - Denver		Urban	\$510,683,794	\$565,472,450	\$633,457,019	\$688,049,059	\$710,563,335	\$739,764,
	St. Mary-Corwin Medical Center St. Mary's Hospital & Medical Center, Inc.	Centura Health CHI SCL Health	7 - Pueblo 5 - Grand Junction		Urban Urban	\$145,700,994 \$277,745,904	\$154,352,090 \$300,294,939	\$172,157,412 \$319,845,505	\$193,254,452 \$337,128,009	\$185,131,196 \$357,538,278	\$85,784, \$360,241,
	Swedish Medical Center	HealthONE	3 - Denver	408	Urban (	Charges by system	until 2019	÷:,0.0,000	,,	,,,,,,,,,,,,,,,,,,,,,,,,,,,,,,,,,,,,,,,	\$1,516,323,
	The Medical Center of Aurora	HealthONE	3 - Denver			Charges by system		63.47.030.077	C 405 075 45	6400 247 577	\$895,287,
	UCHealth Medical Center of the Rockies UCHealth Memorial Hospital Central	UCHealth UCHealth	4 - Ft. Collins 2 - Colorado Springs	174 553	Urban Urban	\$283,744,824 \$401,767,599	\$306,764,781 \$437,240,656	\$347,838,277 \$488,358,492	\$405,075,691 \$574,409,907	\$430,347,557 \$689,462,074	\$492,285, \$778,494,
	UCHealth Poudre Valley Hospital	UCHealth	4 - Ft. Collins	255	Urban	\$252,221,205	\$284,971,907	\$280,031,746	\$319,883,956	\$341,579,497	\$374,081,
	UCHealth University of Colorado Hospital	UCHealth	3 - Denver	699	Urban	\$873,629,845	\$992,159,448	\$1,109,720,418	\$1,264,082,553	\$1,480,237,195	\$1,625,598,
	Children's Hospital Colorado Springs HealthONE System (Charges by system until 2019		2 - Colorado Springs	99 2277	Urban (	Opened 5/28/2019 \$2,760,404,000	\$3,031,866,999	\$3,404,679,000	\$3,969,299,000	\$4,406,384,000	\$4,875,865,
	Subtotal: Same-Store	Treatmone		9578			\$10,018,023,301			\$13,503,693,003	
	Subtotal			9863		\$9,157,082,155	\$10,018,023,301			\$13,664,847,245	
	Total: Same-Store			10560		\$9,582,882,923	\$10,504,169,958	\$11,491,477,325	\$12,947,913,280	\$14,196,374,530	\$15,462,255,2
	Total			11621		CO EQE E74 374	\$10,508,488,733	C11 E00 04E 104	C43 000 304 433	C	C + F O + + 7/7

IV. 29| Hospital Expenditure Report Detailed Data

#### Inpatient Charges Self Pay

ze	Hospital	System	DOI	Beds		2014	2015	2016	2017	2018	201
	Animas Surgical Hospital		9 - West	12	Rural						\$2,218
	Aspen Valley Hospital		9 - West	25 23	CAH	On an and 4/2/2015		¢ 400 470	6252.044	¢720,200	\$1,040
	Banner Fort Collins Medical Center Colorado Canyons Hospital and Medical Center		4 - Ft. Collins 5 - Grand Junction	23	CAH	Opened 4/3/2015		\$498,168 \$145,527	\$352,814 \$74,840	\$729,300 \$84,595	\$510 \$105
	East Morgan County Hospital		8 - East	25	CAH	\$128,250	\$105,292	\$157,235	\$155,199	\$137,900	\$152
	Estes Park Health		4 - Ft. Collins	25	CAH	\$166,632	\$100,322	\$137,877	\$69,621	\$206,117	\$9
	Grand River Hospital District Gunnison Valley Health		9 - West 9 - West	25 24	CAH CAH	\$1,266,229	\$573,738	\$616,327 \$261,360	\$1,055,791	\$955,684	\$1,12 \$76
5	Haxtun Hospital District		8 - East	24	CAH		\$624,284	\$835,421	\$261,111 \$710,992	\$331,799 \$849,278	\$70
	Heart of the Rockies Regional Medical Center		8 - East	25	CAH	\$504,202	\$647,208	\$552,517	\$489,574	\$640,787	\$60
	Keefe Memorial Health Service District		8 - East	25	CAH*						\$1
	Kit Carson County Health Service District		8 - East	19	CAH*	\$211,805	\$13,242	\$23,044	\$15,671	\$11,534	<i>c</i> .
ļ	Lincoln Community Hospital Melissa Memorial Hospital		8 - East 8 - East	15 15	CAH* CAH	\$51,261	\$35,892	\$20,507		\$51,287	\$* \$6
	Memorial Regional Health		9 - West	25	CAH*	\$51,201	\$55,672	\$20,507		\$51,207	, v
	Middle Park Medical Center - Kremmling		9 - West	23	CAH						
	Mt. San Rafael Hospital		8 - East	25	CAH*	\$387,728	\$261,220	\$337,207	\$286,154	\$386,869	\$3
	Pagosa Springs Medical Center Prowers Medical Center		9 - West 8 - East	11 25	CAH CAH						\$2 \$3
	Rangely District Hospital		9 - West	25	CAH*	\$25,319		\$13,378		\$13,739	دږ
	Rio Grande Hospital		8 - East	17	CAH	\$49,432	\$98,472	\$58,353	\$157,866	\$97,207	Ş
	San Luis Valley Health Conejos County Hospital		8 - East	17	CAH	\$37,674	\$7,323	\$33,339			\$-
	Sedgwick County Health Center		8 - East	15	CAH*	\$1,183,162	\$1,262,684	\$1,102,013	\$1,133,621	\$1,288,912	\$1
	Southeast Colorado Hospital District Southwest Health System, Inc.		8 - East 9 - West	23 25	CAH* CAH						\$2
	Spanish Peaks Regional Health Center		8 - East	20	CAH*				\$13,389		\$10
	St. Thomas More Hospital	Centura Health CHI	8 - East	25	CAH	\$1,706,544	\$1,199,365	\$1,160,601	\$1,278,722	\$1,333,788	\$1,6
	St. Vincent General Hospital District	Bannor Health	9 - West	25	CAH	\$105,593	\$1,357	CO74 005	\$70,677	\$55,522	\$
	Sterling Regional MedCenter UCHealth Grandview Hospital		8 - East 2 - Colorado Springs	25 22	Rural	\$566,252 Opened 1/1/2017	\$535,743	\$274,805	\$272,764	\$385,805 \$191,886	\$2 \$4
	UCHealth Pikes Peak Regional Hospital		2 - Colorado Springs 2 - Colorado Springs	15	CAH	220100 // 1/201/				÷171,000	Şi Şi
	Weisbrod Memorial County Hospital		8 - East	25	CAH*	\$323,262	\$324,620	\$350,593	\$343,044	\$344,300	
	Wray Community District Hospital		8 - East	16	CAH*	\$251,846	\$71,916	\$106,685	\$131,003	\$133,306	\$1.
	Yuma District Hospital		8 - East	227	CAH*	\$6 474 904	\$5 490 340	\$5,148,912	\$5 70E 147	\$6,297,997	\$5,5
	Subtotal: Same-Store Subtotal			337		\$6,676,806 \$6,965,191	\$5,189,260 \$5,862,678	\$6,684,957	\$5,705,147 \$6,872,853	\$8,229,616	\$5,5
	Arkansas Valley Regional Medical Center		8 - East	55	CAH	\$1,154,266	\$426,124	\$314,882	\$232,387	\$232,387	\$59
	Castle Rock Adventist Hospital		3 - Denver	55	Urban	\$1,533,132	\$1,142,077	\$838,255	\$2,143,488	\$2,818,214	\$4,9
	Colorado Plains Medical Center		8 - East	50	Rural	\$2,208,272	\$1,809,539	\$1,963,919	\$1,693,289	\$1,494,369	\$6
(snan	Community Hospital Delta County Memorial Hospital		5 - Grand Junction 9 - West	44 49	Urban Rural	\$884,814	\$711,877	\$318,762	\$597,492	\$724,185	\$2,2 \$5
	Mercy Regional Medical Center		9 - West	82	Rural	\$1,980,800	\$952,734	\$1,196,385	\$3,563,590	\$2,000,480	\$4,4
	Montrose Memorial Hospital		9 - West	75	Rural						\$1,7
	National Jewish Health		3 - Denver	46	Urban	\$9,646					
	OrthoColorado Hospital		3 - Denver	48 40	Urban	\$485,849	\$34,381	\$713,381	\$578,607	\$1,141,737	\$1,6
	Pioneers Medical Center San Luis Valley Health Regional Medical Center		9 - West 8 - East	40 49	CAH* Rural	\$179,871 \$2,214,349	\$1,957,716 \$1,464,065	\$3,298,332 \$2,084,626	\$2,650,887 \$1,768,556	\$120,092 \$3,315,116	\$12 \$2,32
	St. Anthony Summit Medical Center		9 - West	35	Rural	\$2,122,156	\$1,426,987	\$762,877	\$1,088,110	\$2,139,959	\$2,9
	UCHealth Broomfield Hospital		3 - Denver	40		Opened 9/1/2016				\$237,833	\$8·
	UCHealth Longs Peak Hospital		6 - Greeley	51		Opened 8/31/2017	·			\$2,373,164	\$2,4
	UCHealth Yampa Valley Medical Center Vail Health Hospital		9 - West 9 - West	39 58	Rural Rural	\$4,035,576	\$3,328,054	\$2,978,169	\$3,750,494	\$734,297 \$3,327,625	\$63 \$3,83
	Valley View Hospital		9 - West	78	Rural	\$2,599,631	\$1,727,832	\$2,502,565	\$2,411,658	\$2,028,164	\$3,15
	Subtotal: Same-Store			645		\$19,408,361	\$14,981,386	\$16,972,153	\$20,478,559	\$19,342,327	\$25,32
	Subtotal			1031		\$19,408,361	\$14,981,386	\$16,972,153	\$20,478,559	\$22,687,621	\$33,5
	Avista Adventist Hospital	Centura Health Adventist		114	Urban	\$1,914,251	\$717,346	\$987,156	\$1,778,008	\$2,231,811	\$3,8
	Boulder Community Health Children's Hospital Colorado	Children's Hospital CO	1 - Boulder 3 - Denver	167 465	Urban Urban	\$9,209,373 \$3,074,420	\$5,862,095 \$5,345,375	\$5,879,686 \$4,903,438	\$9,565,383 \$7,500,284	\$9,032,615 \$5,967,107	\$8,6 \$7,5
	Denver Health Medical Center		3 - Denver	555	Urban	\$16,073,741	\$19,364,647	\$28,575,684	\$23,753,216	\$26,330,442	\$50,4
	Good Samaritan Medical Center	SCL Health	1 - Boulder	234	Urban	\$9,241,532	\$7,972,948	\$8,301,690	\$6,770,496	\$9,544,622	\$8,1
	Littleton Adventist Hospital	Centura Health Adventist		231	Urban	\$6,772,483	\$5,156,822	\$4,576,630	\$6,956,779	\$4,144,582	\$13,2
	Longmont United Hospital Lutheran Medical Center		1 - Boulder 3 - Denver	186 362	Urban Urban	\$22,721,674	\$15,974,513	\$14,492,629	\$2,884,951 \$15,254,874	\$3,559,019 \$20,678,020	\$8,5 \$17,7
	McKee Medical Center		4 - Ft. Collins		Urban	\$3,042,900	\$1,526,580	\$1,387,866	\$1,823,800	\$1,570,205	\$2,3
	North Colorado Medical Center		6 - Greeley	378	Urban	\$44,143,757	\$31,738,160	\$10,304,450	\$12,860,816	\$16,423,304	\$17,1
	North Suburban Medical Center	HealthONE	3 - Denver	157	Urban	Charges by system					\$30,3
	Parker Adventist Hospital	Centura Health Adventist	3 - Denver 7 - Pueblo	170 350	Urban Urban	\$7,431,466 \$8,603,689	\$4,952,346 \$3,774,938	\$4,221,720	\$7,761,704 \$5,426,126	\$10,429,819	\$14,0 \$9,0
	Parkview Medical Center Penrose-St. Francis Health Services		2 - Colorado Springs		Urban		\$6,925,577	\$4,577,420 \$4,847,248	\$5,426,126 \$12,097,392	\$6,652,896 \$12,351,390	
	Platte Valley Medical Center	SCL Health	3 - Denver		Urban	\$6,925,008	\$5,281,542	\$6,333,343	\$5,543,518	\$4,434,125	\$4,6
	Porter Adventist Hospital	Centura Health Adventist	3 - Denver	368	Urban	\$9,985,404	\$6,046,403	\$6,420,272	\$9,156,734	\$11,893,599	\$19,1
	Presbyterian/St. Luke's Medical Center		3 - Denver			Charges by system					\$28,7
	Rose Medical Center Sky Ridge Medical Center		3 - Denver 3 - Denver			Charges by system Charges by system					\$19,0 \$19,5
	St. Anthony Hospital		3 - Denver		Urban	\$24,441,894	\$11,441,954	\$13,235,124	\$18,210,771	\$20,393,632	\$24,8
	St. Anthony North Health Campus	Centura Health CHI	3 - Denver	100	Urban	\$10,193,879	\$3,535,371	\$4,160,098	\$3,313,450	\$5,446,624	\$8,2
	St. Joseph Hospital		3 - Denver	400	Urban	\$37,541,654	\$25,302,370	\$17,708,583	\$19,899,544	\$23,922,758	\$26,1
	St. Mary-Corwin Medical Center		7 - Pueblo 5 - Grand Junction		Urban Urban	\$1,407,572 \$12,256,100	\$895,797	\$805,204	\$1,285,139	\$1,600,759	\$9: \$18,0
	St. Mary's Hospital & Medical Center, Inc. Swedish Medical Center		3 - Denver			\$12,256,100 Charges by system	\$12,762,459 until 2019	\$19,181,134	\$17,884,677	\$24,133,536	\$18,0
	The Medical Center of Aurora		3 - Denver			Charges by system					\$60,4
	UCHealth Medical Center of the Rockies	UCHealth	4 - Ft. Collins	174	Urban	\$27,472,407	\$13,701,827	\$15,352,249	\$13,752,003	\$17,293,641	\$14,4
	UCHealth Memorial Hospital Central		2 - Colorado Springs		Urban	\$45,139,272	\$20,360,348	\$22,900,879	\$26,546,117	\$30,697,797	\$26,8
	UCHealth Poudre Valley Hospital		4 - Ft. Collins 3 - Denver		Urban Urban	\$20,910,312 \$153,118,856	\$10,213,467 \$82,478,113	\$8,509,882	\$8,300,303 \$89,071,478	\$10,148,702 \$90,188,964	\$9,1
	UCHealth University of Colorado Hospital Children's Hospital Colorado Springs		2 - Colorado Springs			\$153,118,856 Opened 5/28/2019	\$82,478,113	\$84,595,109	\$89,071,478	390,188,964	\$54,3 \$1,5
	HealthONE System (Charges by system until 2019	HealthONE		2277		\$111,204,000	\$154,050,001	\$132,633,000	\$143,099,000	\$176,527,000	
	Subtotal: Same-Store			9578		\$604,086,675	\$455,380,998	\$424,890,494	\$467,611,612	\$542,037,950	\$594,4
	Subtotal			9863		\$604,086,675	\$455,380,998	\$424,890,494	\$470,496,562	\$545,596,969	
_	Total: Same-Store Total			10560 11621		\$630,171,842 \$630,460,227	\$475,551,644 \$476,225,062	\$447,011,558 \$448,547,604	\$493,795,318 \$497,847,974	\$567,678,274 \$576,514,205	

#### Inpatient Charges Total

Size	Hospital	System	DOI	Beds		2014	2015	2016	2017	2018	2019
	Animas Surgical Hospital	e je centre	9 - West	12			2010	_010		_010	\$34,969,639
	Aspen Valley Hospital		9 - West	25	CAH						\$24,584,96
	Banner Fort Collins Medical Center	Banner Health	4 - Ft. Collins 5 - Grand Junction	23 25	Urban CAH	Opened 4/3/2015	\$10.453.603	\$25,781,857 \$10,555,479	\$31,593,280 \$9,896,630	\$36,933,973 \$8,223,228	\$43,393,79 \$6,205,14
<b>a</b>	Colorado Canyons Hospital and Medical Center East Morgan County Hospital	Banner Health	8 - East	25	CAH	\$10,354,526	\$10,453,603 \$9,389,130	\$8,480,144	\$9,896,630 \$8,417,857	\$8,151,792	\$5,804,93
or less)	Estes Park Health		4 - Ft. Collins	25	CAH	\$10,885,539	\$11,530,059	\$11,014,771	\$11,627,258	\$13,079,371	\$12,088,53
Ť	Grand River Hospital District Gunnison Valley Health		9 - West 9 - West	25 24	CAH CAH	\$13,242,381 \$10,369,807	\$14,182,366 \$10,150,238	\$13,788,891 \$12,723,924	\$18,601,900 \$13,427,563	\$20,772,010 \$18,985,009	\$21,326,11 \$14,204,53
ō	Haxtun Hospital District		8 - East	24	CAH	\$10,307,007	\$3,591,748	\$2,574,029	\$3,209,271	\$3,200,926	\$14,204,33
beds	Heart of the Rockies Regional Medical Center		8 - East	25	CAH	\$20,473,016	\$22,314,765	\$23,143,680	\$22,782,800	\$25,652,262	\$26,491,69
ě	Keefe Memorial Health Service District Kit Carson County Health Service District		8 - East 8 - East	25 19	CAH* CAH*	\$1,324,212	\$422,240	\$1,705,690	\$373,316	\$388,161	\$521,68
5	Lincoln Community Hospital		8 - East	15	CAH*	\$1,324,212	2422,240	\$1,703,090	\$373,310	\$300,101	\$2,600,75
(25	Melissa Memorial Hospital		8 - East	15	CAH	\$2,311,700	\$2,164,428	\$2,003,403		\$7,329,807	\$4,166,46
=	Memorial Regional Health Middle Park Medical Center - Kremmling		9 - West 9 - West	25 23	CAH* CAH						
Small	Mt. San Rafael Hospital		8 - East	25	CAH*	\$12,362,280	\$12,274,209	\$12,091,394	\$11,494,260	\$11,969,055	\$10,424,36
ي ا	Pagosa Springs Medical Center		9 - West	11	CAH						
Classification:	Prowers Medical Center Rangely District Hospital		8 - East 9 - West	25 25	CAH CAH*	\$625,402	\$658,423	\$619,772	\$615,885	\$411,828	\$8,536,10
÷	Rio Grande Hospital		8 - East	17	CAH	\$5,319,177	\$5,548,607	\$6,645,010	\$6,034,846	\$6,728,265	\$4,241,34
g	San Luis Valley Health Conejos County Hospital	San Luis Valley	8 - East	17	CAH	\$1,517,624	\$1,554,973	\$2,451,746	\$2,181,249	\$2,098,937	
Ĕ	Sedgwick County Health Center Southeast Colorado Hospital District		8 - East 8 - East	15 23	CAH* CAH*	\$3,964,423 \$6,373,875	\$4,192,321 \$8,022,475	\$3,495,068 \$8,426,080	\$3,616,111 \$7,456,989	\$5,053,534 \$8,469,378	\$2,504,64 \$1,894,75
SS	Southwest Health System, Inc.		9 - West	25	CAH	\$0,575,075	JU,UZZ,47 J	\$0,420,000	Ş7, <del>1</del> 30,707	JU, 407, 570	\$1,074,75
. Ia	Spanish Peaks Regional Health Center		8 - East	20	CAH*				\$1,976,710	\$1,964,707	\$2,846,55
a a	St. Thomas More Hospital St. Vincent General Hospital District	Centura Health CHI	8 - East 9 - West	25 25	CAH CAH	\$49,660,040 \$1,086,384	\$55,509,721 \$44,383	\$56,049,317 \$45,102	\$60,122,895 \$757,810	\$61,930,327 \$740,695	\$61,584,998 \$962,910
Size	Sterling Regional MedCenter	Banner Health	8 - East	25	Rural	\$22,727,358	\$24,596,679	\$23,576,933	\$24,775,532	\$26,871,500	\$25,754,753
S	UCHealth Grandview Hospital	UCHealth	2 - Colorado Springs	22		Opened 1/1/2017				\$6,948,802	\$51,605,920
	UCHealth Pikes Peak Regional Hospital Weisbrod Memorial County Hospital	UCHealth	2 - Colorado Springs 8 - East	15 25	CAH CAH*	\$2,183,361	\$2,240,636	\$2,095,253	\$2,477,225	\$1,692,245 \$1,796,553	\$7,107,754 \$185,040
	Wray Community District Hospital		8 - East	16	CAH*	\$4,806,997	\$4,546,654	\$4,157,024	\$6,380,380	\$8,113,644	\$9,416,485
	Yuma District Hospital		8 - East	15	CAH*	£175 224 700	£10( 007 04)	6400 404 227	6000 454 475	6000 (10 00)	6404 005 400
	Subtotal: Same-Store Subtotal			337 727		\$175,326,788 \$179,588,102	\$186,097,216 \$203,387,658	\$188,184,337 \$231,424,567	\$200,154,675 \$247,819,767	\$220,412,331 \$287,506,009	\$196,885,102 \$383,423,891
	Arkansas Valley Regional Medical Center		8 - East	55	CAH	\$24,557,649	\$17,649,553	\$20,981,666	\$22,084,274	\$20,729,642	\$19,358,197
~	Castle Rock Adventist Hospital	Centura Health Adventist	3 - Denver	55	Urban	\$75,121,938	\$116,018,564	\$122,420,186	\$144,598,339	\$168,447,579	\$175,984,554
beds)	Colorado Plains Medical Center Community Hospital		8 - East 5 - Grand Junction	50 44	Rural Urban	\$47,608,148	\$48,691,873	\$47,829,253	\$48,996,823	\$44,600,143	\$35,101,041 \$151,309,203
ē	Delta County Memorial Hospital		9 - West	49	Rural	\$34,417,378	\$34,332,110	\$34,269,472	\$37,578,802	\$39,961,877	\$39,478,277
0	Mercy Regional Medical Center	Centura Health CHI	9 - West	82	Rural	\$144,538,624	\$179,934,350	\$194,621,196	\$224,183,536	\$241,828,587	\$247,991,902
(26-90	Montrose Memorial Hospital National Jewish Health		9 - West 3 - Denver	75 46	Rural Urban	\$544,423	\$482,648	\$217,286	\$301,577	\$706,185	\$75,093,595 \$752,595
26	OrthoColorado Hospital	Centura Health CHI	3 - Denver	48	Urban	\$173,091,204	\$192,712,896	\$253,519,945	\$265,773,623	\$281,150,365	\$277,789,106
	Pioneers Medical Center	Can Luda Mallau	9 - West	40	CAH*	\$4,301,834	\$4,774,917	\$8,245,830	\$7,796,727	\$7,907,490	\$11,612,514
Ę	San Luis Valley Health Regional Medical Center St. Anthony Summit Medical Center	San Luis Valley Centura Health CHI	8 - East 9 - West	49 35	Rural Rural	\$37,543,443 \$48,765,276	\$45,022,554 \$50,924,120	\$44,640,209 \$52,818,083	\$47,863,799 \$51,223,215	\$57,920,511 \$64,436,534	\$55,150,386
Ę	UCHealth Broomfield Hospital	UCHealth	3 - Denver	40	Urban	Opened 9/1/2016		<i><b>4</b></i> ,,,		\$2,693,502	\$17,850,728
Medium	UCHealth Longs Peak Hospital	UCHealth	6 - Greeley	51		Opened 8/31/2017				\$84,572,334	\$145,903,391
<	UCHealth Yampa Valley Medical Center Vail Health Hospital	UCHealth	9 - West 9 - West	39 58	Rural Rural	\$83,581,935	\$77,933,989	\$81,782,040	\$97,871,866	\$32,414,156 \$99,500,599	\$47,322,382 \$106,432,079
	Valley View Hospital		9 - West	78	Rural	\$103,061,199	\$124,116,656	\$147,035,572	\$141,988,826	\$144,044,615	\$159,236,998
	Subtotal: Same-Store			645		\$777,133,050	\$892,594,230	\$1,008,380,739	\$1,090,261,408	\$1,171,234,127	\$1,128,887,650
	Subtotal Avista Adventist Hospital	Centura Health Adventist	1 - Boulder	1031 114	Urban	\$777,133,050 \$126,689,673	\$892,594,230 \$146,960,989	\$1,008,380,739 \$155,953,547	\$1,090,261,408 \$149,449,519	\$1,290,914,119 \$171,041,786	\$1,568,432,846 \$196,620,923
	Boulder Community Health		1 - Boulder	167	Urban	\$434,718,777	\$491,664,588	\$539,985,301	\$592,311,253	\$588,027,857	\$633,029,545
	Children's Hospital Colorado	Children's Hospital CO	3 - Denver	465	Urban	\$1,225,754,398	\$1,242,843,701	\$1,246,257,505	\$1,296,849,095	\$1,494,354,502	\$1,534,249,597
	Denver Health Medical Center Good Samaritan Medical Center	SCL Health	3 - Denver 1 - Boulder	555 234	Urban Urban	\$897,363,609 \$659,330,632	\$958,921,243 \$690,184,106	\$920,072,209 \$739,811,407	\$895,170,546 \$786,703,626	\$961,950,054 \$774,276,327	\$998,215,894 \$754,538,146
	Littleton Adventist Hospital	Centura Health Adventist	3 - Denver	231	Urban	\$521,172,288	\$609,976,500	\$621,249,863	\$635,141,776	\$690,999,729	\$726,094,698
	Longmont United Hospital	Centura Health CHI	1 - Boulder	186	Urban	£(00 73( 040	6740 445 220	\$294,401,719	\$302,920,172	\$289,388,588	\$283,212,267
(s	Lutheran Medical Center McKee Medical Center	SCL Health Banner Health	3 - Denver 4 - Ft. Collins	362 115	Urban Urban	\$690,736,940 \$127,037,719	\$719,115,229 \$122,884,476	\$803,992,138 \$116,105,224	\$875,150,656 \$118,821,496	\$887,049,179 \$128,327,471	\$742,336,987 \$116,127,501
beds)	North Colorado Medical Center	Banner Health	6 - Greeley	378	Urban	\$500,632,857	\$496,765,418	\$492,664,622	\$545,606,752	\$542,281,640	\$567,707,567
P A	North Suburban Medical Center Parker Adventist Hospital	HealthONE Centura Health Adventist	3 - Denver	157 170	Urban Urban	Charges by system		\$528 711 012	\$517,714,328	\$554 499 252	\$771,605,000 \$573,683,836
more	Parker Adventist Hospital Parkview Medical Center	Centura neatth Adventist	3 - Denver 7 - Pueblo	350	Urban Urban	\$388,307,128 \$710,152,924	\$476,892,956 \$770,245,234	\$528,711,913 \$872,778,593	\$944,439,323	\$554,688,353 \$1,021,019,083	\$5/3,683,836
Ĕ	Penrose-St. Francis Health Services	Centura Health CHI	2 - Colorado Springs	522	Urban	\$1,026,846,102	\$1,176,416,623	\$1,217,045,622	\$1,328,495,010	\$1,510,192,733	\$1,681,791,964
L L	Platte Valley Medical Center	SCL Health	3 - Denver	98 368	Urban	\$101,263,101	\$91,458,020 \$773,484,896	\$115,313,683 \$774,721,769	\$129,825,875 \$774,949,158	\$128,046,269	\$121,180,338
-	Porter Adventist Hospital Presbyterian/St. Luke's Medical Center	Centura Health Adventist HealthONE	3 - Denver 3 - Denver		Urban Urban	\$670,012,583 Charges by system		\$774,721,769	\$774,949,158	\$804,909,404	\$752,391,420 \$2,416,931,000
(91	Rose Medical Center	HealthONE	3 - Denver	402	Urban	Charges by system	until 2019				\$1,149,137,000
a	Sky Ridge Medical Center	HealthONE	3 - Denver			Charges by system \$845,759,896		61 045 333 301	61 037 334 433	61 039 043 700	\$2,021,736,000
ğ	St. Anthony Hospital St. Anthony North Health Campus	Centura Health CHI Centura Health CHI	3 - Denver 3 - Denver		Urban Urban	\$845,759,896 \$260,141,068	\$996,079,295 \$270,492,024	\$1,045,232,286 \$269,526,123	\$1,037,326,132 \$246,513,049	\$1,038,013,709 \$273,545,591	\$1,097,162,949 \$341,263,909
Large	St. Joseph Hospital	SCL Health	3 - Denver	400	Urban	\$1,133,520,217	\$1,268,333,855	\$1,377,058,068	\$1,533,879,845	\$1,544,402,314	\$1,605,065,391
	St. Mary-Corwin Medical Center	Centura Health CHI	7 - Pueblo		Urban	\$252,568,180	\$281,426,147	\$306,944,924	\$345,048,785	\$307,357,422	\$138,478,362
	St. Mary's Hospital & Medical Center, Inc. Swedish Medical Center	SCL Health HealthONE	5 - Grand Junction 3 - Denver	346 408	Urban Urban	\$608,363,253 Charges by system	\$634,343,123 until 2019	\$672,561,738	\$680,216,321	\$712,391,209	\$727,451,557 \$2,989,701,000
	The Medical Center of Aurora	HealthONE	3 - Denver	346	Urban	Charges by system	until 2019				\$1,726,432,000
	UCHealth Medical Center of the Rockies UCHealth Memorial Hospital Central	UCHealth UCHealth	4 - Ft. Collins	174	Urban Urban	\$509,137,597	\$569,804,677 \$994,967,046	\$620,324,983	\$685,686,165	\$753,974,594	\$826,880,116
	UCHealth Memorial Hospital Central UCHealth Poudre Valley Hospital	UCHealth	2 - Colorado Springs 4 - Ft. Collins	553 255		\$889,801,963 \$500,964,743	\$549,305,453	\$1,214,262,101 \$537,846,032	\$1,433,776,149 \$597,354,380	\$1,672,639,383 \$631,454,201	\$1,841,018,666 \$671,001,074
	UCHealth University of Colorado Hospital	UCHealth	3 - Denver	699	Urban	\$2,409,901,209	\$2,680,938,996	\$3,004,766,796	\$3,360,640,264	\$3,815,994,788	\$4,110,816,90
	Children's Hospital Colorado Springs HealthONE System (Charges by system until 2019		2 - Colorado Springs	99 2277	Urban	Opened 5/28/2019 \$6,558,785,000		\$8,186,624,000	\$0.204.024.000	\$10,226,181,000	\$170,036,310
	Subtotal: Same-Store	Treaturone		9578		\$6,558,785,000 \$22,048,961,857	\$7,249,556,999 \$24,263,061,594	\$8,186,624,000			
	Subtotal			9863		\$22,048,961,857	\$24,263,061,594	\$26,674,212,165	\$29,108,023,675	\$31,522,507,186	\$33,432,003,803
	Total: Same-Store			10560		\$23,001,421,695	\$25,341,753,040	\$27,576,375,522	\$30,095,519,585	\$32,624,765,056	\$34,304,527,979
	Total			11621					\$30,446,104,849		

## Interest Expense

Size	Hospital	System	DOI	Beds		2014	2015	2016	2017	2018	2019
JILC	Animas Surgical Hospital	System	9 - West	12	Rural	2011	2013	2010	2017	2010	\$304,40
	Aspen Valley Hospital		9 - West	25	CAH						\$1,926,62
	Banner Fort Collins Medical Center	Banner Health	4 - Ft. Collins 5 - Grand Junction	23 25	Urban CAH	Opened 4/3/2015	\$2 409 420	\$3,669,996 \$2,000,565	\$3,082,056 \$2,084,397	\$2,714,964 \$4,054,270	\$2,708,90 \$2,077,31
~	Colorado Canyons Hospital and Medical Center East Morgan County Hospital	Banner Health	8 - East	25	CAH		\$2,108,120	\$2,000,969	\$2,064,397	\$4,054,270	\$2,077,5
less)	Estes Park Health		4 - Ft. Collins	25	CAH	\$42,001	\$32,346	\$504,914	\$432,886	\$409,377	\$395,45
<u>_</u>	Grand River Hospital District		9 - West	25	CAH	\$1,048	\$281,463	\$308,070	\$170,448	\$404 D44	\$441,58
Ъ	Gunnison Valley Health Haxtun Hospital District		9 - West 8 - East	24 25	CAH CAH	\$403,290	\$374,243 \$24,742	\$329,296 \$33,461	\$276,539 \$31,244	\$194,244 \$31,869	\$219,75
	Heart of the Rockies Regional Medical Center		8 - East	25	CAH	\$1,458,827	\$1,398,141	\$1,205,072	\$684,795	\$732,597	\$924,59
beds	Keefe Memorial Health Service District		8 - East	25	CAH*						\$8,17
<u>р</u>	Kit Carson County Health Service District Lincoln Community Hospital		8 - East 8 - East	19 15	CAH* CAH*	\$816,319	\$815,795		\$728,612	\$724,702	\$134,16
(25	Melissa Memorial Hospital		8 - East	15	CAH	\$538,617	\$551,400	\$564,167		\$477,318	Ş134,10
	Memorial Regional Health		9 - West	25	CAH*	1					
Jal	Middle Park Medical Center - Kremmling		9 - West	23	CAH	¢402.002	6444 50/	677 224	C00 545	64.40 704	
Small	Mt. San Rafael Hospital Pagosa Springs Medical Center		8 - East 9 - West	25 11	CAH* CAH	\$103,882	\$111,596	\$77,226	\$80,515	\$140,704	\$1,094,34
	Prowers Medical Center		8 - East	25	CAH						•••,••••,••
Ъ	Rangely District Hospital		9 - West	25	CAH*	\$1,757,178	\$1,688,118	\$1,604,191	\$1,530,829	\$1,435,129	
Ë	Rio Grande Hospital San Luis Valley Health Conejos County Hospital	San Luis Vallov	8 - East 8 - East	17 17	CAH CAH	\$342,084 \$18,716	\$315,292 \$10,926	\$313,343 \$1,614	\$389,975 \$3,850	\$688,257 \$2,972	\$652,75 \$2,08
<u>,ö</u>	Sedgwick County Health Center	Jan Luis Valley	8 - East	15	CAH*	\$84,161	\$80,929	\$64,438	\$71,928	\$75,624	\$48,39
ŝ	Southeast Colorado Hospital District		8 - East	23	CAH*	\$25,961	\$14,319	\$41,861	\$4,572	\$76,374	\$74,77
as	Southwest Health System, Inc.		9 - West	25	CAH						C445 44
ธิ	Spanish Peaks Regional Health Center St. Thomas More Hospital	Centura Health CHI	8 - East 8 - East	20 25	CAH* CAH	\$264,285	\$259,352	\$218,407	\$223,311	\$207,756	\$115,44 \$198,18
Size Classification:	St. Vincent General Hospital District		9 - West	25	CAH	\$211,842	\$218,099	\$149,337	\$107,957	\$53,837	\$14,94
Siz	Sterling Regional MedCenter	Banner Health	8 - East	25	Rural	\$891,744	\$722,558	\$999,966	\$905,988	\$813,449	\$853,9
	UCHealth Grandview Hospital UCHealth Pikes Peak Regional Hospital	UCHealth UCHealth	2 - Colorado Springs 2 - Colorado Springs	22 15	Urban CAH	Opened 1/1/2017					\$272,99 \$247,40
	Weisbrod Memorial County Hospital	ocheatth	8 - East	25	CAH*	\$20,322	\$47,028	\$14,588	\$5,936	\$5,438	ş∠47,4t
	Wray Community District Hospital		8 - East	16	CAH*	\$3,201	\$105	\$11,612	\$27,433	\$29,760	\$39,71
	Yuma District Hospital		8 - East	15	CAH*	62.074.244	<u> </u>	64,000,740	62.20( (22	62 (20 200	62.044.44
	Subtotal: Same-Store Subtotal			337		\$3,871,364 \$6,983,478	\$3,866,396 \$9,054,571	\$4,239,743 \$12,112,124	\$3,386,133 \$10,843,271	\$3,430,389 \$12,868,641	\$3,866,14 \$12,755,91
	Arkansas Valley Regional Medical Center		8 - East	55	CAH	\$17,437	\$12,138	\$42,122	\$80,771	\$48,727	\$38,00
	Castle Rock Adventist Hospital	Centura Health Adventist		55	Urban	-\$191,046			\$254,234	\$294,437	\$315,49
ŝ	Colorado Plains Medical Center		8 - East	50	Rural	\$51,821	\$48,268				CE 74E 47
beds)	Community Hospital Delta County Memorial Hospital		5 - Grand Junction 9 - West	44 49	Urban Rural	\$726,588	\$677,873	\$628,318	\$579,056	\$558,415	\$5,745,42 \$519,23
<u>م</u>	Mercy Regional Medical Center	Centura Health CHI	9 - West	82	Rural	\$814,044	\$792,714	\$604,061	\$625,670	\$589,368	\$565,66
(26-90	Montrose Memorial Hospital		9 - West	75	Rural	C1 0// 700	£4,000,470	64 742 522	64 745 240	64 700 007	\$848,09
<b>6</b>	National Jewish Health OrthoColorado Hospital	Centura Health CHI	3 - Denver 3 - Denver	46 48	Urban Urban	\$1,966,722 \$5,655,628	\$1,833,172 \$5,682,755	\$1,713,532 \$5,781,580	\$1,715,340 \$5,912,872	\$1,782,227 \$5,958,508	\$1,649,11 \$5,996,20
2	Pioneers Medical Center	centara neater em	9 - West	40	CAH*	\$5,055,020	\$661,742	\$1,164,009	\$1,086,244	\$1,009,363	\$1,358,32
ε	San Luis Valley Health Regional Medical Center	San Luis Valley	8 - East	49	Rural	\$602,367	\$582,674	\$130,513	\$666,141	\$862,501	\$858,72
.⊒	St. Anthony Summit Medical Center	Centura Health CHI	9 - West	35	Rural	\$450,698	\$439,759	\$372,611	\$375,676	\$351,902	\$344,17
Medium	UCHealth Broomfield Hospital UCHealth Longs Peak Hospital	UCHealth UCHealth	3 - Denver 6 - Greeley	40 51		Opened 9/1/2016 Opened 8/31/2017		\$111,434	\$1,765,484	\$8,660 \$5,036,430	\$237,92 \$6,398,29
ž.	UCHealth Yampa Valley Medical Center	UCHealth	9 - West	39	Rural					\$21,550	-\$19,66
	Vail Health Hospital		9 - West	58	Rural	\$750,338	\$400,583	\$153,534	\$1,085,620	\$1,497,837	\$1,566,91
	Valley View Hospital Subtotal: Same-Store		9 - West	78 645	Rural	\$5,485,330 \$16,329,927	\$5,648,319 \$16,779,997	\$6,036,765 \$16,627,045	\$5,591,518 \$17,973,142	\$5,723,922 \$18,677,208	\$5,841,87 \$19,053,72
	Subtotal			1031		\$16,329,927	\$16,779,997	\$16,738,478	\$20,795,298	\$26,310,870	\$35,254,85
	Avista Adventist Hospital	Centura Health Adventist		114	Urban	\$1,789,676	\$1,709,904	\$1,493,132	\$1,347,799	\$1,200,279	\$1,241,91
	Boulder Community Health	Children's Userital CO	1 - Boulder 3 - Denver	167	Urban	\$2,182,552	\$4,188,663	\$4,298,799	\$4,479,747	\$3,963,633	\$4,270,79
	Children's Hospital Colorado Denver Health Medical Center	Children's Hospital CO	3 - Denver	465 555	Urban Urban	\$21,979,670 \$15,018,529	\$21,207,033 \$16,106,578	\$21,499,206 \$15,408,986	\$18,324,967 \$14,389,229	\$18,607,589 \$15,205,031	\$16,172,51 \$15,829,39
	Good Samaritan Medical Center	SCL Health	1 - Boulder	234	Urban	\$7,420,990	\$7,141,183	\$6,870,922	\$6,589,475	\$6,291,058	\$5,939,52
	Littleton Adventist Hospital	Centura Health Adventist		231	Urban	\$5,072,998	\$4,772,310	\$3,727,898	\$3,763,958	\$3,029,285	\$3,493,61
	Longmont United Hospital Lutheran Medical Center	Centura Health CHI SCL Health	1 - Boulder 3 - Denver	186 362	Urban Urban	\$2,662,522	\$2,689,577	\$3,966,068 \$2,714,455	\$3,551,115 \$2,845,756	\$3,518,830 \$3,093,253	\$3,517,9 \$3,083,15
(s	McKee Medical Center	Banner Health	4 - Ft. Collins	115	Urban	\$3,395,412	\$3,272,244	\$3,505,265	\$2,786,291	\$2,561,179	\$2,826,8
beds)	North Colorado Medical Center	Banner Health	6 - Greeley	378	Urban	\$12,841,659	\$32,655,457	\$18,500,638	\$6,486,228	\$12,915,922	\$5,206,8
	North Suburban Medical Center	HealthONE	3 - Denver	157		Charges by system \$2,433,230		\$1 439 073	\$2 202 494	\$2 457 024	\$55,00
ore	Parker Adventist Hospital Parkview Medical Center	Centura Health Adventist	3 - Denver 7 - Pueblo	170 350	Urban Urban	\$2,433,230 \$4,562,000	\$2,193,748 \$3,900,000	\$1,428,072 \$4,502,454	\$2,203,686 \$4,414,892	\$2,157,936 \$4,004,633	\$2,184,65 \$4,743,00
Ê	Penrose-St. Francis Health Services	Centura Health CHI	2 - Colorado Springs		Urban		\$4,519,419	\$4,962,534	\$4,949,465	\$4,684,726	\$4,574,9
	Platte Valley Medical Center	SCL Health	3 - Denver	98	Urban	\$3,936,258	\$3,772,401	\$2,544,617	\$2,688,250	\$2,440,888	\$2,391,8
Ъ	Porter Adventist Hospital Presbyterian/St. Luke's Medical Center	Centura Health Adventist HealthONE	3 - Denver 3 - Denver		Urban	\$6,072,610 Charges by system	\$5,585,420 until 2019	\$4,877,195	\$4,403,723	\$3,582,270	\$3,972,1 \$98,0
5	Rose Medical Center	HealthONE	3 - Denver 3 - Denver			Charges by system					\$98,0
	Sky Ridge Medical Center	HealthONE	3 - Denver	284	Urban	Charges by system	until 2019				\$168,0
ы В	St. Anthony Hospital	Centura Health CHI	3 - Denver		Urban	-\$1,251,797	-\$1,462,185	-\$2,722,319	-\$2,800,183	-\$3,056,717	-\$3,199,6
Large (91	St. Anthony North Health Campus St. Joseph Hospital	Centura Health CHI SCL Health	3 - Denver 3 - Denver		Urban Urban	\$451,263 \$2,276,842	-\$1,235,958 \$12,347,298	\$3,302,012 \$12,056,361	\$2,997,634 \$11,746,400	\$2,929,348 \$11,418,783	\$2,871,19 \$11,081,78
	St. Mary-Corwin Medical Center	Centura Health CHI	7 - Pueblo		Urban	\$797,225	\$774,809	\$629,079	\$651,090	\$624,781	\$567,93
	St. Mary's Hospital & Medical Center, Inc.	SCL Health	5 - Grand Junction	346	Urban	\$1,233,762	\$1,016,293	\$789,550	\$554,578	\$300,173	\$56,50
	Swedish Medical Center	HealthONE	3 - Denver			Charges by system					\$482,0
	The Medical Center of Aurora UCHealth Medical Center of the Rockies	HealthONE UCHealth	3 - Denver 4 - Ft. Collins		Urban Urban	Charges by system \$8,712,412	until 2019 \$8,600,769	\$8,300,400	\$8,418,243	\$9,092,628	\$96,0 \$6,234,7
	UCHealth Memorial Hospital Central	UCHealth	2 - Colorado Springs		Urban	\$15,323,071	\$15,212,229	\$14,483,555	\$15,430,079	\$14,664,984	\$11,136,8
	UCHealth Poudre Valley Hospital	UCHealth	4 - Ft. Collins	255	Urban	\$10,360,874	\$7,289,907	\$4,538,424	\$5,320,511	\$5,687,626	\$4,156,3
	UCHealth University of Colorado Hospital	UCHealth Children's Hospital CO	3 - Denver 2 - Colorado Springs		Urban	\$32,448,111 Opened 5/28/2019	\$32,752,805	\$28,990,250	\$35,419,742	\$42,709,067	\$49,373,9
	Children's Hospital Colorado Springs HealthONE System (Charges by system until 2019	HealthONE	2 - Colorado Springs	2277	orban	Opened 5/28/2019 \$18,582,000	\$2,034,000	\$1,581,000	\$2,381,000	\$2,191,000	\$2,531,98 \$934,00
	Subtotal: Same-Store			9578		\$183,690,028	\$191,043,903	\$168,282,485	\$159,792,560	\$170,299,356	\$159,144,83
	Subtotal			9863		\$183,690,028	\$191,043,903	\$172,248,553	\$163,343,675	\$173,818,186	
	Total: Same-Store			10560		\$203,891,319	\$211,690,296	\$189,149,273	\$181,151,835	\$192,406,952	\$182,064,69
	Total			11621		\$207,003,433	\$216,878,471	\$201,099,155	\$194,982,244	\$212,997,697	40.00

## Net Patient Revenue

Size	Hospital	System	DOI	Beds		2014	2015	2016	2017	2018	2019
JILC	Animas Surgical Hospital	System	9 - West	12	Rural	2011	2013	2010	2017	2010	\$34,213,880
	Aspen Valley Hospital		9 - West	25	CAH						\$91,668,87
	Banner Fort Collins Medical Center	Banner Health	4 - Ft. Collins	23 25		Opened 4/3/2015	¢26 547 992	\$33,041,132 \$35,128,976	\$33,516,716 \$38,832,918	\$39,648,959	\$46,913,15 \$57,214,70
<b>a</b>	Colorado Canyons Hospital and Medical Center East Morgan County Hospital	Banner Health	5 - Grand Junction 8 - East	25	CAH CAH	\$24,900,084	\$36,547,883 \$28,135,026	\$29,454,386	\$29,805,271	\$40,315,850 \$33,920,310	\$37,214,70
or less)	Estes Park Health		4 - Ft. Collins	25	CAH	\$28,689,415	\$33,240,525	\$30,949,206	\$34,334,366	\$48,449,293	\$48,337,07
<u> </u>	Grand River Hospital District Gunnison Valley Health		9 - West 9 - West	25 24	CAH CAH	\$36,930,608 \$30,668,533	\$43,125,627 \$31,162,333	\$44,214,126 \$35,849,577	\$45,372,384 \$37,144,728	\$47,946,323 \$49,672,618	\$52,798,59 \$53,357,50
ō	Haxtun Hospital District		8 - East	24	CAH	\$30,000,333	\$8,053,499	\$8,645,965	\$8,829,520	\$7,745,465	\$33,337,30
beds	Heart of the Rockies Regional Medical Center		8 - East	25	CAH	\$43,651,402	\$50,644,811	\$59,501,482	\$64,971,681	\$76,203,308	\$81,499,09
ě	Keefe Memorial Health Service District Kit Carson County Health Service District		8 - East 8 - East	25 19	CAH* CAH*	\$9,548,879	\$9,989,438	\$10,627,237	\$9,079,240	\$8,227,459	\$6,969,50
5	Lincoln Community Hospital		8 - East	15	CAH*	\$7,540,077	\$7,707,450	\$10,027,237	\$7,077,240	JU,227,4J7	\$16,504,30
(25	Melissa Memorial Hospital		8 - East	15	CAH	\$11,227,388	\$10,594,176	\$9,960,906		\$13,853,381	\$16,398,43
	Memorial Regional Health Middle Park Medical Center - Kremmling		9 - West 9 - West	25 23	CAH* CAH						
Small	Mt. San Rafael Hospital		8 - East	25	CAH*	\$23,523,361	\$29,697,759	\$29,537,285	\$30,145,060	\$33,500,834	\$32,755,46
S	Pagosa Springs Medical Center		9 - West	11	CAH						\$33,601,58
Ë	Prowers Medical Center Rangely District Hospital		8 - East 9 - West	25 25	CAH CAH*	\$5,143,813	\$6,984,666	\$6,481,383	\$5,539,909	\$6,508,003	\$32,581,87
E:	Rio Grande Hospital		8 - East	17	CAH	\$13,846,599	\$15,053,379	\$15,633,059	\$17,181,448	\$19,425,138	\$24,005,30
cat	San Luis Valley Health Conejos County Hospital	San Luis Valley	8 - East	17	CAH	\$9,250,501	\$10,591,555	\$9,415,022	\$9,345,986	\$11,434,562	\$10,926,57
١ <u>ٽ</u>	Sedgwick County Health Center Southeast Colorado Hospital District		8 - East 8 - East	15 23	CAH* CAH*	\$8,924,688 \$12,601,912	\$10,545,796 \$13,770,155	\$9,288,968 \$14,006,579	\$9,090,791 \$13,735,644	\$10,194,696 \$16,062,895	\$12,984,04 \$16,931,92
SS	Southwest Health System, Inc.		9 - West	25	CAH	\$12,001,712	\$13,770,133	\$11,000,577	\$15,755,611	\$10,002,075	\$10,751,72
Classification:	Spanish Peaks Regional Health Center	Contrary Hardet City	8 - East	20	CAH*	654 070 055	650 700 011	64 A 10 A 200	-\$143,976,390	\$11,839,399	\$10,707,06
	St. Thomas More Hospital St. Vincent General Hospital District	Centura Health CHI	8 - East 9 - West	25 25	CAH CAH	\$51,870,837 \$8,650,285	\$59,788,961 \$4,732,863	\$64,434,795 \$5,206,970	\$69,106,665 \$5,757,218	\$67,520,713 \$7,001,543	\$72,485,33 \$7,676,83
Size	Sterling Regional MedCenter	Banner Health	8 - East	25	Rural	\$47,629,531	\$51,352,867	\$49,609,231	\$55,017,990	\$59,510,335	\$58,511,29
S	UCHealth Grandview Hospital	UCHealth	2 - Colorado Springs	22	Urban CAH	Opened 1/1/2017				\$17,915,578	\$35,717,13
	UCHealth Pikes Peak Regional Hospital Weisbrod Memorial County Hospital	UCHealth	2 - Colorado Springs 8 - East	15 25	CAH*	\$4,181,678	\$4,187,914	\$3,338,992	\$4,116,459	\$4,535,130 \$4,189,952	\$19,179,28 \$6,339,00
	Wray Community District Hospital		8 - East	16	CAH*	\$10,302,845	\$15,002,623	\$14,444,356	\$17,994,063	\$19,766,924	\$21,376,92
	Yuma District Hospital Subtotal: Same-Store		8 - East	15 337	CAH*	\$355,622,279	\$401,032,193	\$414,884,033	\$443,119,754	\$504,799,445	\$534,595,782
	Subtotal: Same-Store			727		\$355,622,279 \$381,542,359	\$473,201,856	\$518,769,633	\$394,941,667	\$655,388,668	\$936,265,58
	Arkansas Valley Regional Medical Center		8 - East	55	CAH	\$30,607,453	\$24,203,940	\$26,624,319	\$25,026,769	\$21,065,328	\$35,606,456
_	Castle Rock Adventist Hospital	Centura Health Adventist	3 - Denver	55	Urban	\$52,067,588	\$71,973,375	\$77,647,781	\$90,138,132	\$109,865,268	\$121,689,56
beds)	Colorado Plains Medical Center Community Hospital		8 - East 5 - Grand Junction	50 44	Rural Urban	\$56,522,287	\$58,740,233	\$61,842,999	\$56,676,998	\$54,566,999	\$42,142,33 \$179,830,78
ě	Delta County Memorial Hospital		9 - West	49	Rural	\$63,836,093	\$68,450,891	\$68,352,193	\$74,692,783	\$81,284,772	\$83,963,812
6	Mercy Regional Medical Center	Centura Health CHI	9 - West	82	Rural	\$152,034,949	\$177,157,227	\$202,484,136	\$226,270,518	\$245,940,984	\$240,987,580
(26-90	Montrose Memorial Hospital National Jewish Health		9 - West 3 - Denver	75 46	Rural Urban	\$67,444,625	\$73,430,276	\$99,007,206	\$96,992,138	\$97,805,859	\$118,371,509 \$102,664,280
26	OrthoColorado Hospital	Centura Health CHI	3 - Denver	48	Urban	\$53,634,306	\$60,553,223	\$76,540,326	\$82,698,558	\$90,376,794	\$93,844,580
<u> </u>	Pioneers Medical Center	6 1 1 1 1 1	9 - West	40	CAH*	\$11,630,273	\$12,308,999	\$18,174,700	\$19,247,515	\$15,500,399	\$19,331,20
Ę	San Luis Valley Health Regional Medical Center St. Anthony Summit Medical Center	San Luis Valley Centura Health CHI	8 - East 9 - West	49 35	Rural Rural	\$55,940,271 \$64,816,334	\$62,211,469 \$71,661,886	\$68,667,794 \$85,428,119	\$74,159,896 \$100,441,005	\$82,082,481 \$118,058,939	\$96,003,313 \$121,814,853
ġ	UCHealth Broomfield Hospital	UCHealth	3 - Denver	40	Urban	Opened 9/1/2016	,,	<i>t</i> ,,	,,	\$30,541,077	\$22,889,10
Medium	UCHealth Longs Peak Hospital	UCHealth	6 - Greeley	51		Opened 8/31/2017				\$48,602,877	\$91,398,87
<	UCHealth Yampa Valley Medical Center Vail Health Hospital	UCHealth	9 - West 9 - West	39 58	Rural Rural	\$143,977,305	\$145,165,929	\$146,519,236	\$165,304,979	\$79,868,229 \$184,860,396	\$103,382,000 \$188,137,050
	Valley View Hospital		9 - West	78	Rural	\$174,654,805	\$201,719,114	\$224,803,352	\$220,913,142	\$234,194,668	\$246,313,50
	Subtotal: Same-Store			645		\$927,166,288	\$1,027,576,561	\$1,156,092,161	\$1,232,562,432	\$1,335,602,887	\$1,392,498,562
	Subtotal Avista Adventist Hospital	Centura Health Adventist	1 - Boulder	1031 114	Urban	\$927,166,288 \$88,806,713	\$1,027,576,561 \$93,714,731	\$1,156,092,161 \$105,355,798	\$1,232,562,432 \$104,745,107	\$1,494,615,070 \$121,954,268	\$1,908,370,839 \$158,924,460
	Boulder Community Health		1 - Boulder	167	Urban	\$270,423,778	\$290,821,878	\$312,181,859	\$309,853,009	\$310,983,770	\$346,545,59
	Children's Hospital Colorado	Children's Hospital CO	3 - Denver	465	Urban	\$864,770,382	\$908,163,373	\$911,886,368	\$960,772,037	\$1,102,847,373	\$1,128,945,143
	Denver Health Medical Center Good Samaritan Medical Center	SCL Health	3 - Denver 1 - Boulder	555 234	Urban Urban	\$597,208,458 \$262,973,196	\$675,985,140 \$281,238,597	\$706,546,492 \$297,456,827	\$763,391,747 \$315,998,933	\$781,052,776 \$324,021,421	\$789,248,542 \$288,155,059
	Littleton Adventist Hospital	Centura Health Adventist	3 - Denver	231	Urban	\$257,686,366	\$266,620,007	\$271,505,551	\$285,674,670	\$294,539,816	\$310,195,30
	Longmont United Hospital	Centura Health CHI	1 - Boulder	186	Urban	6247 222 405	(227 402 414	\$171,803,319	\$178,805,872	\$145,180,188	\$144,299,40
(s	Lutheran Medical Center McKee Medical Center	SCL Health Banner Health	3 - Denver 4 - Ft. Collins	362 115	Urban Urban	\$317,332,185 \$140,274,414	\$337,103,411 \$138,027,079	\$349,016,455 \$140,484,083	\$371,665,245 \$134,641,213	\$373,782,636 \$136,883,178	\$344,260,642 \$138,711,752
beds)	North Colorado Medical Center	Banner Health	6 - Greeley	378	Urban	\$353,624,751	\$340,955,983	\$354,308,500	\$360,684,173	\$377,383,938	\$370,360,928
	North Suburban Medical Center Parker Adventist Hospital	HealthONE Centura Health Adventist	3 - Denver	157 170	Urban Urban	Charges by system	until 2019 \$231,729,832	\$261,245,804	\$279,039,461	\$301,268,087	\$171,936,00 \$312,227,78
more	Parker Adventist Hospital Parkview Medical Center	Centura neatth Adventist	3 - Denver 7 - Pueblo	350	Urban Urban	\$197,201,161 \$288,804,916	\$231,729,832 \$303,330,574	\$261,245,804 \$348,568,105	\$362,995,114	\$301,268,087 \$387,879,500	\$312,227,78 \$341,045,98
Ĕ	Penrose-St. Francis Health Services	Centura Health CHI	2 - Colorado Springs	522	Urban	\$464,066,247	\$518,701,489	\$572,727,333	\$617,350,066	\$655,066,523	\$715,791,15
L L	Platte Valley Medical Center	SCL Health	3 - Denver		Urban	\$98,420,557	\$104,892,477	\$105,762,457	\$114,719,649 \$318,073,182	\$121,681,009	\$133,971,85
-	Porter Adventist Hospital Presbyterian/St. Luke's Medical Center	Centura Health Adventist HealthONE	3 - Denver 3 - Denver		Urban Urban	\$276,746,529 Charges by system	\$310,722,489 until 2019	\$314,135,220	\$310,0/3,182	\$311,572,483	\$300,126,53 \$579,585,00
(91	Rose Medical Center	HealthONE	3 - Denver	402	Urban	Charges by system	until 2019				\$325,816,00
e U	Sky Ridge Medical Center St. Anthony Hospital	HealthONE	3 - Denver		Urban Urban	Charges by system		6412 254 855	£436 007 000	6420 044 700	\$517,854,00
ğ	St. Anthony Hospital St. Anthony North Health Campus	Centura Health CHI Centura Health CHI	3 - Denver 3 - Denver		Urban Urban	\$353,899,753 \$134,031,611	\$385,843,392 \$130,987,752	\$413,256,855 \$158,576,032	\$426,006,882 \$170,964,599	\$420,944,799 \$170,682,815	\$425,351,180 \$201,682,094
Large	St. Joseph Hospital	SCL Health	3 - Denver	400	Urban	\$456,768,969	\$482,942,380	\$520,647,127	\$552,395,270	\$571,385,015	\$566,455,593
	St. Mary-Corwin Medical Center	Centura Health CHI SCL Health	7 - Pueblo 5 - Grand Junction		Urban Urban	\$164,713,092	\$169,263,751 \$418,323,586	\$179,041,094		\$165,843,641	\$125,111,84
	St. Mary's Hospital & Medical Center, Inc. Swedish Medical Center	HealthONE	3 - Denver			\$395,536,168 Charges by system		\$423,714,539	\$425,196,577	\$428,590,754	\$405,279,690 \$603,985,000
	The Medical Center of Aurora	HealthONE	3 - Denver	346	Urban	Charges by system	until 2019				\$361,955,000
	UCHealth Medical Center of the Rockies	UCHealth	4 - Ft. Collins	174		\$342,816,689	\$403,497,822	\$423,942,697	\$460,443,738 \$781,425,389	\$521,708,123	\$567,602,23
	UCHealth Memorial Hospital Central UCHealth Poudre Valley Hospital	UCHealth UCHealth	2 - Colorado Springs 4 - Ft. Collins	255	Urban Urban	\$550,297,659 \$441,340,021	\$612,083,933 \$480,432,955	\$693,797,296 \$523,910,492		\$893,217,865 \$631,468,133	\$918,404,62 \$681,034,15
	UCHealth University of Colorado Hospital	UCHealth	3 - Denver	699	Urban	\$1,144,523,346	\$1,323,476,673	\$1,457,674,657		\$1,873,879,465	\$2,133,119,66
	Children's Hospital Colorado Springs HealthONE System (Charges by system until 2019		2 - Colorado Springs	99 2277	Urban	Opened 5/28/2019		\$2,587,199,000	\$2 742 424 000	\$2,943,475,000	\$77,998,91 \$2,561,131,00
	Subtotal: Same-Store	Treaturone		9578		\$2,353,530,000 \$10,815,796,958	\$2,448,475,004 \$11,657,334,307		\$2,743,136,000 \$13,259,411,392		
	Subtotal			9863		\$10,815,796,958	\$11,657,334,307	\$12,604,743,959	\$13,438,217,264	\$14,367,292,575	\$14,485,981,140
	Total: Same-Store			10560		\$12,098,585,525	\$13,085,943,062	\$14,003,916,834	\$14,935,093,579	\$16,062,514,720	\$16,190,777,16
	Total			11621					\$15,065,721,364		

# **Outpatient Visits**

Size	Hospital	System	DOI	Beds		2014	2015	2016	2017	2018	2019
	Animas Surgical Hospital		9 - West	12	Rural						\$20,27
	Aspen Valley Hospital	Program Userk'	9 - West	25	CAH			20/02	(2.120		4734
	Banner Fort Collins Medical Center Colorado Canyons Hospital and Medical Center	Banner Health	4 - Ft. Collins 5 - Grand Junction	23 25	CAH	pened 4/3/2015	52247	39603 52971	42430 63505	44537 66313	5056 3708
-	East Morgan County Hospital	Banner Health	8 - East	25	CAH	78655	80014	78897	85598	96356	10201
less)	Estes Park Health		4 - Ft. Collins	25	CAH				50.000		12384
<u> </u>	Grand River Hospital District Gunnison Valley Health		9 - West 9 - West	25 24	CAH CAH	42955 39779	46542 42186	50772 46701	53483 48290	51875 54506	858 5520
P	Haxtun Hospital District		8 - East	25	CAH	5,,	24961	28931	28342	31752	5520
ъ С	Heart of the Rockies Regional Medical Center		8 - East	25	CAH	54606	66366	77547	85866	92729	
beds	Keefe Memorial Health Service District Kit Carson County Health Service District		8 - East 8 - East	25 19	CAH* CAH*						77
5	Lincoln Community Hospital		8 - East	15	CAH*						
(25	Melissa Memorial Hospital		8 - East	15	CAH	11078	12236	13007		22934	1349
	Memorial Regional Health Middle Park Medical Center - Kremmling		9 - West 9 - West	25 23	CAH* CAH						
Small	Mt. San Rafael Hospital		8 - East	25	CAH*	39941	37866	37114	40014	40739	4255
	Pagosa Springs Medical Center		9 - West	11	CAH						6654
Classification:	Prowers Medical Center Rangely District Hospital		8 - East 9 - West	25 25	CAH CAH*	14331	14525	15765	14659	11329	1289
ei -	Rio Grande Hospital		8 - East	17	CAH	42485	44293	48435	51055	50743	5652
- Cal	San Luis Valley Health Conejos County Hospital	San Luis Valley	8 - East	17	CAH	19062	22415	8200	7990	7978	783
۳Ĕ	Sedgwick County Health Center		8 - East	15 23	CAH* CAH*	7302	7536	7398	7186	6322	619
SS	Southeast Colorado Hospital District Southwest Health System, Inc.		8 - East 9 - West	25	CAH	42912	42239	46386	40771	46165	4611
- P	Spanish Peaks Regional Health Center		8 - East	20	CAH*				16765	17729	1743
	St. Thomas More Hospital	Centura Health CHI	8 - East	25	CAH	72341 6938	91143 5383	102273 5128	105091	107249	11333 785
Size	St. Vincent General Hospital District Sterling Regional MedCenter	Banner Health	9 - West 8 - East	25 25	CAH Rural	115733	5383 82400	93602	5508 143392	6190 117005	11920
S	UCHealth Grandview Hospital	UCHealth	2 - Colorado Springs	22	Urban Op	pened 1/1/2017		11796	28403	45287	1247
	UCHealth Pikes Peak Regional Hospital	UCHealth	2 - Colorado Springs	15	CAH	0.000	00.40	7405	(204	16936	1646
	Weisbrod Memorial County Hospital Wray Community District Hospital		8 - East 8 - East	25 16	CAH* CAH*	8490 9773	8048 9346	7195 11804	6391 8809	8297 9082	1009
	Yuma District Hospital		8 - East	15	CAH*		/5-0			,002	1027
	Subtotal: Same-Store			337		580972	585777	621452	689444	695236	81312
	Subtotal		8 - East	727	CAH	606381 39485	689746 44054	783525 43962	883548 43030	952053 36880	110848 3818
	Arkansas Valley Regional Medical Center Castle Rock Adventist Hospital	Centura Health Adventist	3 - Denver	55	Urban	45929	77241	76117	90787	111310	12159
ŝ	Colorado Plains Medical Center		8 - East	50	Rural	100203	106262	105464	90391	90342	4385
eds)	Community Hospital		5 - Grand Junction	44	Urban	400000	40(522	44020/	445042	420007	50234
<u> </u>	Delta County Memorial Hospital Mercy Regional Medical Center		9 - West 9 - West	49 82	Rural Rural	100099 204899	106532 251781	110306 288594	115013 293868	120097 307059	10392 29877
06-9	Montrose Memorial Hospital		9 - West	75	Rural	201077	251701	200371	275000	50,057	15491
5.	National Jewish Health		3 - Denver	46	Urban	76229	79726	100546	99276	98614	10069
(56	OrthoColorado Hospital	Centura Health CHI	3 - Denver 9 - West	48 40	Urban	4845	3965 11718	4050	10679 13272	12082	1260 1846
	Pioneers Medical Center San Luis Valley Health Regional Medical Center	San Luis Valley	8 - East	40	CAH* Rural	13389 49954	62121	14260 118967	132912	12448 134328	14399
edium	St. Anthony Summit Medical Center	Centura Health CHI	9 - West	35	Rural	33763	37449	91646	108010	109461	10737
ġ	UCHealth Broomfield Hospital		3 - Denver	40		pened 9/1/2016		26873	56056	57194	1003
¥	UCHealth Longs Peak Hospital UCHealth Yampa Valley Medical Center	UCHealth UCHealth	6 - Greeley 9 - West	51 39	Rural	pened 8/31/2017		68484	65775	15953 53020	2958 7491
	Vail Health Hospital		9 - West	58	Rural	129021	130491	133284	123138	121300	13147
	Valley View Hospital		9 - West	78	Rural	222160	239642	278618	282272	299734	
	Subtotal: Same-Store Subtotal			645 1031		1019976 1019976	1150982 1150982	1365814 1461171	1402648 1524479	1453655 1579822	142995 220174
	Avista Adventist Hospital	Centura Health Adventist	1 - Boulder	114	Urban	78137	89995	100724	111312	117284	12249
	Boulder Community Health		1 - Boulder	167	Urban	412684	414290	418568	425255	443163	44546
	Children's Hospital Colorado		3 - Denver	465	Urban	685661	715208	715525	748014	756607	77297
	Denver Health Medical Center Good Samaritan Medical Center	SCL Health	3 - Denver 1 - Boulder	555 234	Urban Urban	573003 97392	640848 98338	711327 91766	730589 94176	886614 93678	91504 8543
	Littleton Adventist Hospital	Centura Health Adventist	3 - Denver	231	Urban	146330	150115	153396	154594	144974	15807
	Longmont United Hospital	Centura Health CHI	1 - Boulder	186	Urban			182685	162492	141531	13050
ŝ	Lutheran Medical Center McKee Medical Center	SCL Health Banner Health	3 - Denver 4 - Ft. Collins	362 115	Urban Urban	195026 218576	174632 224147	173560 213848	173406 211220	181471 193545	17754 21008
beds)	North Colorado Medical Center	Banner Health	6 - Greeley	378	Urban	484854	487328	495112	449356	426854	42685
	North Suburban Medical Center	HealthONE	3 - Denver	157	Urban	100476	101591	94436	89930	87988	8141
e E	Parker Adventist Hospital Parkview Medical Center	Centura Health Adventist	3 - Denver 7 - Pueblo	170 350	Urban Urban	153079 208835	178202 222616	187604 227662	227847 232084	252634 236736	25428
ē	Penrose-St. Francis Health Services	Centura Health CHI	2 - Colorado Springs		Urban	208835	341162	440614	459916	515791	63374
	Platte Valley Medical Center	SCL Health	3 - Denver	98	Urban	80721	84386	80141	79513	87608	9720
Ъ	Porter Adventist Hospital	Centura Health Adventist		368	Urban	142864	152931	159566	188639	187239	1817
(91	Presbyterian/St. Luke's Medical Center Rose Medical Center		3 - Denver 3 - Denver	680 402	Urban Urban	101788 104007	103925 106481	103839 105738	99618 112304	98439 107893	944 942
e.	Sky Ridge Medical Center	HealthONE	3 - Denver	284	Urban	88211	93934	94024	96464	100103	10493
Large	St. Anthony Hospital	Centura Health CHI	3 - Denver	237	Urban	146444	183874	222928	288486	276896	2884
ar	St. Anthony North Health Campus St. Joseph Hospital		3 - Denver 3 - Denver	100 400	Urban Urban	156262 149597	165755 143795	180785 133719	221059 132343	214842 128337	2327 1503-
-	St. Mary-Corwin Medical Center		7 - Pueblo	400	Urban	209229	213979	212091	228919	211212	
	St. Mary's Hospital & Medical Center, Inc.	SCL Health	5 - Grand Junction	346	Urban	199336	191747	187582	190099	189783	1854
	Swedish Medical Center		3 - Denver	408	Urban	123211	129549	152044	151242	149913	
	The Medical Center of Aurora UCHealth Medical Center of the Rockies		3 - Denver 4 - Ft. Collins	346 174	Urban Urban	140991 74461	141795 85787	133978 88275	135495 95663	139306 105919	1428 936
	UCHealth Memorial Hospital Central	UCHealth	2 - Colorado Springs		Urban	566737	612399	652770	771494	919667	4879
	UCHealth Poudre Valley Hospital	UCHealth	4 - Ft. Collins	255	Urban	283008	301566	316993	355818	366278	3797
	UCHealth University of Colorado Hospital		3 - Denver 2 - Colorado Springs	699	Urban	953588 Dened 5/28/2019	1028690	1134446	1246162	1372227	
	Children's Hospital Colorado Springs HealthONE System (Charges by system until 2019		2 - Colorado springs	99 2277	orban Op	658684	677275	684059	685053	683642	169 6672
	Subtotal: Same-Store			9578		7158859	7579065	7983061	8501017	8993001	88946
	Subtotal			9863		7158859	7579065	8165746	8663509	9134532	904210
	Total: Same-Store			10560		8759807	9315824 9419793	9970327	10593109	11141892	
	Total			11621		8785216		10410442	11071536	11666407	

# Salaries, Wages, & Benefits Expense

ze	Hospital	System	DOI	Beds		2014	2015	2016	2017	2018	2019
	Animas Surgical Hospital		9 - West	12	Rural						\$11,023
	Aspen Valley Hospital Banner Fort Collins Medical Center	Banner Health	9 - West 4 - Ft. Collins	25	CAH	Opened 4/3/2015		\$13,988,887	\$14,606,213	\$14,551,701	\$52,333 \$15,416
	Colorado Canyons Hospital and Medical Center	bailler neatti	5 - Grand Junction	23	CAH	openeu 4/ 3/ 2015	\$15,494,598	\$17,661,489	\$19,901,425	\$14,551,701 \$24,210,112	\$15,416
2	East Morgan County Hospital	Banner Health	8 - East	25	CAH	\$14,074,240	\$14,021,215	\$14,889,588	\$14,698,881	\$16,762,632	\$17,449
(scal	Estes Park Health Grand River Hospital District		4 - Ft. Collins 9 - West	25 25	CAH CAH	\$14,820,505 \$21,574,302	\$14,878,265 \$22,938,368	\$15,211,778 \$25,108,142	\$17,423,621 \$27,346,762	\$26,830,890 \$29,653,712	\$35,292 \$33,256
2	Gunnison Valley Health		9 - West	23	CAH	\$11,587,374	\$13,692,601	\$17,462,525	\$18,670,404	\$29,853,712	\$25,818
5	Haxtun Hospital District		8 - East	25	CAH		\$4,733,765	\$5,176,562	\$5,544,286	\$5,764,162	
8	Heart of the Rockies Regional Medical Center Keefe Memorial Health Service District		8 - East 8 - East	25 25	CAH CAH*	\$22,880,889	\$26,031,351	\$30,429,241	\$32,888,937	\$38,179,147	\$43,171
spag	Kit Carson County Health Service District		8 - East	19	CAH*	\$7,961,516	\$8,228,420	\$7,168,360	\$9,547,419	\$9,417,359	\$2,972
C7)	Lincoln Community Hospital		8 - East	15	CAH*						\$15,570
2	Melissa Memorial Hospital Memorial Regional Health		8 - East 9 - West	15 25	CAH CAH*	\$5,216,612	\$5,673,468	\$6,130,293		\$8,017,592	\$12,996
Ē	Middle Park Medical Center - Kremmling		9 - West	23	CAH						
IIIdili	Mt. San Rafael Hospital		8 - East	25	CAH*	\$14,044,020	\$15,403,347	\$15,316,866	\$17,382,005	\$19,681,152	\$20,221
	Pagosa Springs Medical Center Prowers Medical Center		9 - West 8 - East	11 25	CAH CAH						\$22,312 \$17,586
	Rangely District Hospital		9 - West	25	CAH*	\$11,283,472	\$11,759,821	\$11,450,133	\$11,178,241	\$11,302,027	\$17,500
ž	Rio Grande Hospital		8 - East	17	CAH	\$7,831,242	\$8,369,582	\$9,424,733	\$9,740,032	\$10,450,550	\$12,405
5	San Luis Valley Health Conejos County Hospital Sedgwick County Health Center	San Luis Valley	8 - East 8 - East	17 15	CAH CAH*	\$5,402,809 \$5,814,186	\$5,593,352 \$6,034,296	\$4,615,244 \$6,196,611	\$5,235,795 \$6,166,501	\$5,445,326 \$6,537,513	\$6,470 \$7,602
Ę	Southeast Colorado Hospital District		8 - East	23	CAH*	\$8,460,697	\$9,137,909	\$9,967,225	\$10,287,026	\$10,972,725	\$12,838
ŝ	Southwest Health System, Inc.		9 - West	25	CAH						
3	Spanish Peaks Regional Health Center	Conturn Health CHI	8 - East	20	CAH*	¢20, 242, 084	C22 EE9 E74	626 121 066	628 426 042	C2E 012 492	\$10,974
IJ	St. Thomas More Hospital St. Vincent General Hospital District	Centura Health CHI	8 - East 9 - West	25 25	CAH CAH	\$29,242,984 \$8,002,394	\$33,558,574 \$4,146,428	\$36,131,066 \$4,941,681	\$38,436,043 \$5,300,614	\$35,013,482 \$6,295,838	\$37,076 \$8,323
azic	Sterling Regional MedCenter	Banner Health	8 - East	25	Rural	\$17,916,211	\$17,274,325	\$19,131,357	\$19,957,220	\$20,105,719	\$20,239
	UCHealth Grandview Hospital	UCHealth	2 - Colorado Springs			Opened 1/1/2017				\$8,287,986 \$2,270,370	\$12,647
	UCHealth Pikes Peak Regional Hospital Weisbrod Memorial County Hospital	UCHealth	2 - Colorado Springs 8 - East	15 25	CAH CAH*	\$3,509,299	\$3,876,996	\$4,254,386	\$4,554,053	\$2,270,370 \$5,214,697	\$11,003 \$4,545
	Wray Community District Hospital		8 - East	16	CAH*	\$6,519,156	\$6,260,723	\$6,869,610	\$7,888,802	\$8,379,606	\$11,066
	Yuma District Hospital		8 - East	227	CAH*	£101 (80 300	\$201,217,331	\$240,050,052	6225 074 404	6261 224 400	CODE 77
	Subtotal: Same-Store Subtotal			337 727		\$191,680,308 \$216,141,908	\$201,217,331 \$247,107,404	\$219,950,052 \$281,525,776	\$235,976,696 \$296,754,280	\$261,324,199 \$345,145,509	\$295,77 \$507,90
	Arkansas Valley Regional Medical Center		8 - East	55	CAH	\$23,120,926	\$23,615,226	\$20,768,747	\$20,926,549	\$22,063,550	\$20,81
	Castle Rock Adventist Hospital	Centura Health Adventist		55	Urban	\$31,841,272	\$37,728,184	\$38,845,391	\$42,779,646	\$49,417,846	\$61,68
<u>,</u>	Colorado Plains Medical Center Community Hospital		8 - East 5 - Grand Junction	50 44	Rural Urban	\$23,439,106	\$23,080,359	\$24,148,999	\$22,298,999	\$22,418,999	\$16,35 \$85,88
1	Delta County Memorial Hospital		9 - West	49	Rural	\$31,642,398	\$34,466,087	\$38,467,638	\$44,614,268	\$45,314,842	\$49,72
	Mercy Regional Medical Center	Centura Health CHI	9 - West	82	Rural	\$72,881,547	\$82,025,838	\$94,127,194	\$100,671,408	\$107,757,919	\$117,69
	Montrose Memorial Hospital National Jewish Health		9 - West 3 - Denver	75 46	Rural Urban	\$132,474,887	\$136,876,223	\$144,443,418	\$153,545,549	\$159,224,046	\$56,64 \$162,99
01-071	OrthoColorado Hospital	Centura Health CHI	3 - Denver	48	Urban	\$9,992,798	\$11,396,240	\$14,589,900	\$15,773,712	\$17,714,701	\$22,86
	Pioneers Medical Center		9 - West	40	CAH*	\$10,712,281	\$11,319,312	\$13,002,883	\$14,289,010	\$15,389,432	\$12,55
	San Luis Valley Health Regional Medical Center St. Anthony Summit Medical Center	San Luis Valley Centura Health CHI	8 - East 9 - West	49 35	Rural Rural	\$35,798,400 \$20,349,769	\$36,859,677 \$21,576,056	\$39,890,608 \$30,080,760	\$42,279,465 \$35,378,547	\$46,348,063 \$35,208,214	\$55,37 \$41,63
ļ	UCHealth Broomfield Hospital	UCHealth	3 - Denver	40		Opened 9/1/2016	\$21,570,050	\$30,000,700	\$33,370,347	\$15,979,060	\$14,80
<u> </u>	UCHealth Longs Peak Hospital	UCHealth	6 - Greeley	51		Opened 8/31/2017	•	\$469,580	\$3,362,998	\$34,305,897	\$42,65
٤	UCHealth Yampa Valley Medical Center Vail Health Hospital	UCHealth	9 - West 9 - West	39 58	Rural Rural	\$68,231,058	\$72,457,925	\$71,989,619	\$69,823,744	\$36,253,259 \$74,926,250	\$45,83
	Valley View Hospital		9 - West	78	Rural	\$97,415,021	\$118,958,015	\$132,259,367	\$127,044,720	\$131,110,605	\$137,50
	Subtotal: Same-Store			645		\$557,899,464	\$610,359,142	\$662,614,523	\$689,425,618	\$726,894,467	\$783,08
	Subtotal Avista Adventist Hospital	Centura Health Adventist	1 - Boulder	1031 114	Urban	\$557,899,464 \$45,634,717	\$610,359,142 \$48,057,520	\$663,084,103 \$53,711,465	\$693,511,483 \$55,856,859	\$816,482,560 \$57,644,004	\$1,046,71
	Boulder Community Health	Centura neattii Auventist	1 - Boulder	167	Urban	\$160,703,311	\$172,896,579	\$178,414,484	\$197,661,036	\$199,663,260	\$201,71
	Children's Hospital Colorado	Children's Hospital CO	3 - Denver	465		\$448,844,262	\$474,909,830	\$514,064,423	\$536,905,252	\$577,723,014	\$610,77
	Denver Health Medical Center	SCL Health	3 - Denver 1 - Boulder	555 234	Urban Urban	\$497,870,694 \$104,114,883	\$543,990,815	\$623,337,294	\$640,112,378 \$113,583,877	\$659,520,101 \$116,058,563	\$722,05
	Good Samaritan Medical Center Littleton Adventist Hospital	Centura Health Adventist		234	Urban	\$96,019,712	\$104,044,018 \$97,489,396	\$109,032,024 \$102,179,913	\$108,426,931	\$103,826,283	\$109,06 \$124,12
	Longmont United Hospital	Centura Health CHI	1 - Boulder	186	Urban			\$88,974,647	\$89,421,678	\$72,363,860	\$76,53
2	Lutheran Medical Center McKee Medical Center	SCL Health Banner Health	3 - Denver 4 - Ft. Collins	362 115	Urban Urban	\$136,053,273 \$43,435,122	\$133,402,256	\$144,754,454 \$45,187,171	\$150,734,304 \$44,799,552	\$156,290,876	\$154,73
	North Colorado Medical Center	Banner Health	6 - Greeley	378	Urban	\$43,435,122 \$119,230,701	\$44,525,167 \$120,440,153	\$124,522,760	\$125,569,113	\$43,215,466 \$122,815,674	\$42,81 \$126,11
	North Suburban Medical Center	HealthONE	3 - Denver	157	Urban	Charges by system	until 2019				\$68,96
	Parker Adventist Hospital Parkview Medical Center	Centura Health Adventist	3 - Denver 7 - Pueblo	170 350	Urban Urban	\$75,211,243	\$86,023,482	\$99,024,156 \$163,926,351	\$111,628,856 \$181,371,258	\$109,203,227 \$190,212,811	\$126,15 \$174,63
	Penrose-St. Francis Health Services	Centura Health CHI	2 - Colorado Springs		Urban	\$140,845,321 \$180,500,128	\$148,368,880 \$201,962,846	\$163,926,351 \$222,131,998	\$238,111,217	\$240,408,003	\$174,63
	Platte Valley Medical Center	SCL Health	3 - Denver	98	Urban	\$41,510,643	\$42,298,610	\$47,340,028	\$50,769,969	\$47,608,843	\$50,02
5	Porter Adventist Hospital Prosbutorian (St. Luko's Modical Contor	Centura Health Adventist HealthONE			Urban	\$120,040,658	\$131,192,516	\$137,704,032	\$151,013,196	\$147,891,255	\$154,54 \$149,02
2	Presbyterian/St. Luke's Medical Center Rose Medical Center	HealthONE	3 - Denver 3 - Denver	680 402		Charges by system Charges by system					\$149,02 \$99,95
•	Sky Ridge Medical Center	HealthONE	3 - Denver	284	Urban	Charges by system	until 2019				\$112,88
	St. Anthony Hospital	Centura Health CHI	3 - Denver	237	Urban	\$127,149,771	\$140,307,359	\$160,012,679	\$169,663,617	\$158,615,037	\$186,11
	St. Anthony North Health Campus St. Joseph Hospital	Centura Health CHI SCL Health	3 - Denver 3 - Denver	100 400	Urban Urban	\$66,284,786 \$194,818,427	\$69,721,911 \$189,888,078	\$79,728,594 \$191,773,082	\$84,478,945 \$195,674,195	\$79,487,506 \$203,885,462	\$95,06 \$214,77
	St. Mary-Corwin Medical Center	Centura Health CHI	7 - Pueblo	408	Urban	\$86,986,695	\$90,142,924	\$91,478,333	\$99,010,488	\$84,315,926	\$70,19
	St. Mary's Hospital & Medical Center, Inc.	SCL Health	5 - Grand Junction	346	Urban	\$161,008,926	\$137,866,216	\$143,264,778	\$140,687,463	\$148,272,620	\$150,37
	Swedish Medical Center The Medical Center of Aurora	HealthONE HealthONE	3 - Denver 3 - Denver	408 346		Charges by system Charges by system					\$167,28 \$136,15
	UCHealth Medical Center of the Rockies	UCHealth	4 - Ft. Collins	174	Urban	\$112,584,388	\$123,470,478	\$135,466,471	\$142,813,089	\$156,754,243	\$166,39
	UCHealth Memorial Hospital Central	UCHealth	2 - Colorado Springs		Urban	\$292,420,017	\$285,315,606	\$337,290,973	\$385,816,783	\$462,129,930	\$343,83
	UCHealth Poudre Valley Hospital UCHealth University of Colorado Hospital	UCHealth UCHealth	4 - Ft. Collins 3 - Denver	255 699	Urban Urban	\$184,064,755 \$438,136,054	\$185,973,756 \$471,847,645	\$205,653,173 \$531,011,069	\$218,794,774 \$556,329,720	\$233,185,585 \$605,850,208	\$246,94 \$660,29
	Children's Hospital Colorado Springs	Children's Hospital CO	2 - Colorado Springs	99		Opened 5/28/2019	)				\$36,90
	HealthONE System (Charges by system until 2019	HealthONE		2277		\$822,568,000	\$849,301,000	\$872,372,000	\$891,796,000	\$956,477,000	\$734,26
	Subtotal: Same-Store			9578 9863	_	\$4,696,036,486 \$4,696,036,486	\$4,893,437,042 \$4,893,437,042	\$5,313,381,706 \$5,402,356,353	\$5,591,608,872 \$5,681,030,550	\$5,861,054,896 \$5,933,418,755	
	Subtotal							~J, TOL, JJU, JJJ			
	Subtotal Total: Same-Store			10560		\$5,445,616,258	\$5,705,013,515	\$6,195,946,282	\$6,517,011,186	\$6,849,273,562	

# Supply Expense

ize	y Expense Hospital	System	DOI	Beds		2014	2015	2016	2017	2018	2019
	Animas Surgical Hospital		9 - West	12							\$8,466,80
	Aspen Valley Hospital	Papper Health	9 - West	25	CAH	Opened 4/2/2015		\$2,604,201	\$4,272,651	\$5,032,615	\$11,461,40 \$5,435,89
	Banner Fort Collins Medical Center Colorado Canyons Hospital and Medical Center	Banner Health	4 - Ft. Collins 5 - Grand Junction	23	CAH	Opened 4/3/2015	\$6,202,963	\$3,694,201 \$7,141,534	\$7,707,058	\$7,955,844	\$10,151,58
<b></b>	East Morgan County Hospital	Banner Health	8 - East	25	CAH	\$2,304,527	\$2,222,487	\$2,582,814	\$2,223,269	\$2,389,700	\$2,307,5
less)	Estes Park Health		4 - Ft. Collins	25	CAH	\$3,279,597	\$3,582,628	\$3,557,880	\$4,310,139	\$5,322,815	\$5,977,6
<u>_</u>	Grand River Hospital District		9 - West	25	CAH	\$4,235,923	\$4,229,477	\$5,320,728	\$6,582,833	\$6,903,413	\$7,693,1
P	Gunnison Valley Health Haxtun Hospital District		9 - West 8 - East	24 25	CAH CAH	\$3,929,740	\$3,659,937 \$950,044	\$5,087,322 \$1,299,071	\$5,357,155 \$1,397,321	\$5,863,560 \$1,285,866	\$7,003,0
Ň	Heart of the Rockies Regional Medical Center		8 - East	25	CAH	\$6,994,304	\$8,877,509	\$10,290,999	\$11,208,494	\$13,125,129	\$13,972,6
beds	Keefe Memorial Health Service District		8 - East	25	CAH*						
ڡ	Kit Carson County Health Service District		8 - East	19	CAH*	\$1,585,608	\$1,669,825	\$1,504,288	\$1,371,961	\$1,349,581	
(25	Lincoln Community Hospital Melissa Memorial Hospital		8 - East	15	CAH* CAH	¢974 E00	COE4 254	¢1 095 022		\$2 027 94E	\$1,355,3
<u> </u>	Memorial Regional Health		8 - East 9 - West	15 25	CAH*	\$826,590	\$956,256	\$1,085,922		\$2,027,845	\$2,236,0
e l	Middle Park Medical Center - Kremmling		9 - West	23	CAH						
Small	Mt. San Rafael Hospital		8 - East	25	CAH*	\$2,202,122	\$2,454,274	\$2,466,048	\$2,789,726	\$3,287,990	\$3,885,0
	Pagosa Springs Medical Center		9 - West 8 - East	11 25	CAH CAH						\$4,915,1
Classification:	Prowers Medical Center Rangely District Hospital		9 - West	25	CAH*	\$1,856,634	\$1,915,426	\$1,762,952	\$1,816,177	\$1,941,921	\$5,244,3
÷	Rio Grande Hospital		8 - East	17	CAH	\$1,234,616	\$1,326,313	\$1,694,159	\$2,365,238	\$1,837,297	
- g	San Luis Valley Health Conejos County Hospital	San Luis Valley	8 - East	17	CAH	\$708,581	\$765,620	\$681,245	\$666,188	\$787,142	\$722,5
Ĕ.	Sedgwick County Health Center		8 - East	15	CAH*	\$834,518	\$931,157	\$944,839	\$988,365	\$984,799	\$1,166,7
SS.	Southeast Colorado Hospital District Southwest Health System, Inc.		8 - East 9 - West	23 25	CAH* CAH	\$927,094	\$947,676	\$1,167,214	\$1,295,726	\$800,159	
ä	Spanish Peaks Regional Health Center		8 - East	20	CAH*						\$1,379,0
U U	St. Thomas More Hospital	Centura Health CHI	8 - East	25	CAH	\$5,384,340	\$6,052,378	\$6,729,688	\$7,030,448	\$7,675,220	\$7,788,6
Size	St. Vincent General Hospital District	<b>D</b>	9 - West	25	CAH	\$660,584	\$433,554	\$431,101	\$474,042	\$709,558	\$734,1
iii iii	Sterling Regional MedCenter	Banner Health	8 - East	25	Rural	\$6,843,990	\$6,498,165	\$7,614,114	\$7,404,336	\$8,573,956	\$9,120,1
	UCHealth Grandview Hospital UCHealth Pikes Peak Regional Hospital	UCHealth UCHealth	2 - Colorado Springs 2 - Colorado Springs	22 15	Urban CAH	Opened 1/1/2017				\$2,428,986 \$465,069	\$9,356,7 \$2,830,6
	Weisbrod Memorial County Hospital		8 - East	25	CAH*	\$183,696	\$159,858	\$152,930	\$253,972	\$287,497	¥2,050,0
	Wray Community District Hospital		8 - East	16	CAH*	\$2,089,237	\$2,124,770	\$2,053,126	\$3,042,844	\$3,159,760	\$3,802,4
	Yuma District Hospital		8 - East	15	CAH*						
	Subtotal: Same-Store Subtotal			337 727		\$41,812,869 \$46,081,701	\$44,265,803 \$55,960,317	\$50,774,207 \$67,262,175	\$55,992,775 \$72,557,943	\$61,707,995 \$84,195,722	\$64,173,8 \$127,006,8
	Arkansas Valley Regional Medical Center		8 - East	55	CAH	\$5,544,766	\$5,661,783	\$4,828,827	\$4,438,550	\$3,802,962	\$3,753,2
	Castle Rock Adventist Hospital	Centura Health Adventist		55	Urban	\$8,054,695	\$10,385,068	\$10,781,992	\$12,293,867	\$15,100,975	\$15,930,0
ŝ	Colorado Plains Medical Center		8 - East	50	Rural	\$4,525,904	\$4,464,603	\$4,497,000	\$3,988,000	\$4,237,000	\$3,238,9
eds)	Community Hospital		5 - Grand Junction	44	Urban						\$36,393,3
ă	Delta County Memorial Hospital	Centura Health CHI	9 - West	49	Rural	\$14,319,209	\$14,729,321	\$12,676,711	\$12,935,850	\$17,050,791	\$17,377,7
	Mercy Regional Medical Center Montrose Memorial Hospital	Centura Health CHI	9 - West 9 - West	82 75	Rural Rural	\$23,241,927	\$28,051,182	\$30,200,709	\$33,925,516	\$38,279,858	\$39,241,6 \$20,362,7
(26-90	National Jewish Health		3 - Denver	46	Urban	\$9,845,810	\$11,608,276	\$14,620,865	\$16,849,034	\$18,045,528	\$19,671,8
26	OrthoColorado Hospital	Centura Health CHI	3 - Denver	48	Urban	\$14,585,521	\$15,825,746	\$21,471,336	\$22,633,596	\$22,965,751	\$24,748,4
	Pioneers Medical Center		9 - West	40	CAH*	\$722,930	\$1,184,001	\$1,664,231	\$1,746,405	\$2,001,911	
ε	San Luis Valley Health Regional Medical Center	San Luis Valley	8 - East	49	Rural	\$6,613,758	\$7,707,420	\$9,073,581	\$10,789,263	\$12,606,007	\$13,505,96
.⊇	St. Anthony Summit Medical Center UCHealth Broomfield Hospital	Centura Health CHI UCHealth	9 - West 3 - Denver	35 40	Rural	\$4,694,925 Opened 9/1/2016	\$4,757,653	\$6,143,190	\$6,747,208	\$8,420,921 \$2,957,300	\$9,042,14 \$4,581,43
Medium	UCHealth Longs Peak Hospital	UCHealth	6 - Greeley	40		Opened 8/31/2017	,	\$191	\$55,064	\$8,501,130	\$15,853,10
Ź.	UCHealth Yampa Valley Medical Center	UCHealth	9 - West	39	Rural				,	\$15,917,581	\$20,853,13
	Vail Health Hospital		9 - West	58	Rural	\$25,283,129	\$24,369,804	\$26,105,566	\$29,830,162	\$35,641,081	\$42,041,5
	Valley View Hospital		9 - West	78	Rural	\$20,635,361	\$25,483,895	\$28,163,685	\$28,501,233	\$33,505,353	\$38,649,0
	Subtotal: Same-Store Subtotal			645 1031		\$138,067,934 \$138,067,934	\$154,228,751 \$154,228,751	\$170,227,693 \$170,227,884	\$184,678,684 \$184,744,770	\$211,658,137 \$239,051,655	\$227,200,69
	Avista Adventist Hospital	Centura Health Adventist	1 - Boulder	114	Urban	\$11,105,145	\$12,604,980	\$14,533,041	\$15,486,502	\$28,340,983	\$35,890,9
	Boulder Community Health		1 - Boulder	167	Urban	\$48,527,361	\$53,063,045	\$55,169,801	\$57,934,012	\$57,962,431	\$61,622,8
	Children's Hospital Colorado	Children's Hospital CO	3 - Denver	465	Urban	\$109,140,470	\$105,243,841	\$110,435,802	\$121,118,718	\$150,075,181	\$170,767,74
	Denver Health Medical Center Good Samaritan Medical Center	SCL Health	3 - Denver 1 - Boulder	555 234	Urban Urban	\$99,988,227 \$53,204,031	\$121,305,950 \$60,388,658	\$126,455,527 \$62,141,805	\$142,027,203 \$58,760,776	\$147,663,724 \$58,890,534	\$150,545,0 \$54,899,6
	Littleton Adventist Hospital	Centura Health Adventist		234	Urban	\$45,546,309	\$46,192,421	\$46,949,532	\$47,089,234	\$42,958,210	\$46,192,4
	Longmont United Hospital	Centura Health CHI	1 - Boulder	186	Urban			\$26,244,148	\$22,053,230	\$19,260,912	\$19,426,7
_	Lutheran Medical Center	SCL Health	3 - Denver	362	Urban	\$47,552,529	\$48,090,579	\$53,095,059	\$61,073,642	\$60,897,927	\$60,506,2
beds)	McKee Medical Center	Banner Health	4 - Ft. Collins	115	Urban	\$22,086,398	\$24,009,780	\$20,244,068	\$19,518,372	\$21,472,063	\$22,764,1
ě	North Colorado Medical Center North Suburban Medical Center	Banner Health HealthONE	6 - Greeley 3 - Denver	378 157	Urban	\$53,032,784 Charges by system	\$47,374,241 until 2019	\$52,168,210	\$52,065,784	\$55,129,032	\$59,296,9 \$23,120,0
e e	Parker Adventist Hospital	Centura Health Adventist		157	Urban	\$33,536,586	\$41,050,543	\$42,540,393	\$46,208,939	\$51,594,505	\$23,120,0 \$49,495,1
ore	Parkview Medical Center	Sector a realtin Aurentist	7 - Pueblo			\$52,370,000	\$55,588,000	\$65,392,014	\$65,655,034	\$72,005,100	\$77,894,4
Ě	Penrose-St. Francis Health Services	Centura Health CHI	2 - Colorado Springs		Urban	\$81,771,399	\$91,273,244	\$106,009,629	\$114,561,042	\$118,864,408	\$126,588,2
	Platte Valley Medical Center	SCL Health	3 - Denver	98	Urban	\$13,875,166	\$15,861,212	\$18,159,331	\$16,373,146	\$18,743,739	\$19,156,8
Ъ	Porter Adventist Hospital	Centura Health Adventist			Urban	\$66,031,226	\$73,651,049	\$76,179,134	\$78,783,317	\$74,743,564	\$67,755,9
(91	Presbyterian/St. Luke's Medical Center Rose Medical Center	HealthONE HealthONE	3 - Denver 3 - Denver	680 402		Charges by system Charges by system					\$117,880,0 \$51,046,0
5	Sky Ridge Medical Center	HealthONE	3 - Denver	284		Charges by system					\$89,039,0
<b>U</b>	St. Anthony Hospital	Centura Health CHI	3 - Denver	237	Urban	\$53,462,246	\$57,055,519	\$59,552,196	\$59,856,213	\$56,746,812	\$60,374,7
Large	St. Anthony North Health Campus	Centura Health CHI	3 - Denver	100	Urban	\$15,214,834	\$15,009,986	\$19,914,768	\$21,308,654	\$23,554,261	\$25,093,7
Ľ	St. Joseph Hospital St. Mary-Corwin Medical Center	SCL Health	3 - Denver	400	Urban	\$93,667,212	\$105,179,051 \$27,080,524	\$109,925,300	\$107,231,665 \$30,533,346	\$105,849,553	\$106,914,6
	St. Mary-Corwin Medical Center St. Mary's Hospital & Medical Center, Inc.	Centura Health CHI SCL Health	7 - Pueblo 5 - Grand Junction	408 346	Urban Urban	\$28,203,286 \$70,216,733	\$71,934,932	\$31,026,713 \$77,405,787	\$30,533,346 \$81,234,941	\$29,184,495 \$80,198,499	\$24,220,2 \$74,788,4
	Swedish Medical Center	HealthONE	3 - Denver	408		Charges by system		<i></i> ,-05,767	201,204,741	\$30,170,479	\$108,862,0
	The Medical Center of Aurora	HealthONE	3 - Denver	346	Urban	Charges by system	until 2019				\$60,977,0
	UCHealth Medical Center of the Rockies	UCHealth	4 - Ft. Collins	174	Urban	\$60,661,660	\$69,790,780	\$71,936,328	\$83,214,095	\$96,184,712	\$103,175,5
	UCHealth Memorial Hospital Central	UCHealth	2 - Colorado Springs	553	Urban	\$123,443,218	\$120,741,203	\$132,469,213	\$148,875,797	\$165,213,842	\$186,239,3
	UCHealth Poudre Valley Hospital UCHealth University of Colorado Hospital	UCHealth UCHealth	4 - Ft. Collins 3 - Denver	255 699	Urban Urban	\$72,851,768 \$254,088,135	\$78,871,762 \$302,572,030	\$94,843,666 \$341,357,831	\$121,125,080 \$385,460,457	\$123,793,965 \$464,795,126	\$135,653,2 \$542,393,8
	Children's Hospital Colorado Springs	Children's Hospital CO	2 - Colorado Springs	99		Opened 5/28/2019		120,100,100	,30 <u>,40</u> 0,437	2404,793,120	\$14,789,3
	HealthONE System (Charges by system until 2019			2277		\$427,360,000	\$440,935,999	\$462,993,000	\$480,666,000	\$506,345,000	\$450,924,0
	Subtotal: Same-Store			9578		\$1,936,936,724	\$2,084,869,330	\$2,250,898,148	\$2,416,161,967	\$2,611,207,668	\$2,713,154,3
	Subtotal			9863		\$1,936,936,724		\$2,277,142,296	\$2,438,215,197	\$2,630,468,580	
	Total: Same-Store			10560		\$2,116,817,527	\$2,283,363,884	\$2,471,900,048	\$2,656,833,426	\$2,884,573,801	\$3,004,528,8
	Total			11621		\$2,121,086,359	\$2,295,058,398	\$2,514,632,356	\$2,695,517,910	\$2,953,715,957	

## Total Charges Commercial

	Hospital	System	DOI	Beds		2014	2015	2016	2017	2018	2019
Size	Animas Surgical Hospital	Juli	9 - West	12		2011	2015	2010	2017	2010	\$38,625,26
	Aspen Valley Hospital		9 - West	25	CAH						\$71,623,77
	Banner Fort Collins Medical Center	Banner Health	4 - Ft. Collins 5 - Grand Junction	23 25	Urban CAH	Opened 4/3/2015		\$23,892,926	\$20,945,809	\$30,139,080	\$40,904,72
	Colorado Canyons Hospital and Medical Center East Morgan County Hospital	Banner Health	8 - East	25	CAH	\$8,134,306	\$7,770,971	\$32,003,017 \$10,097,276	\$34,896,979 \$11,114,435	\$39,019,131 \$13,857,839	\$41,221,22 \$16,090,02
or less)	Estes Park Health	banner neuten	4 - Ft. Collins	25	CAH	\$15,124,815	\$16,896,726	\$17,949,196	\$17,513,845	\$19,415,207	\$21,214,37
<u> </u>	Grand River Hospital District		9 - West	25	CAH	\$27,631,578	\$27,888,721	\$30,872,123	\$34,931,369	\$38,518,239	\$41,616,99
ъ	Gunnison Valley Health Haxtun Hospital District		9 - West 8 - East	24 25	CAH CAH	\$25,432,347	\$25,573,203 \$2,062,232	\$31,042,682 \$2,350,904	\$31,736,750 \$3,418,621	\$37,520,479 \$3,086,472	\$45,194,13
<u>v</u>	Heart of the Rockies Regional Medical Center		8 - East	25	CAH	\$29,803,863	\$34,355,408	\$40,603,141	\$38,061,407	\$39,614,370	\$41,468,46
beds	Keefe Memorial Health Service District		8 - East	25	CAH*	+==,===,===	<b>4</b> 2 ( <b>)2</b> 20 <b>)</b> (22)	•••••••••	<b>,</b> ,,		\$1,943,38
ڡ	Kit Carson County Health Service District		8 - East	19	CAH*	\$5,637,514	\$5,784,614	\$4,735,408	\$4,410,099	\$4,664,921	
(25	Lincoln Community Hospital Melissa Memorial Hospital		8 - East 8 - East	15 15	CAH* CAH	\$3,595,980	\$4,191,120	\$4,790,445		\$5,678,421	\$4,939,14 \$5,407,14
	Memorial Regional Health		9 - West	25	CAH*	\$3,373,700	24,171,120	\$4,770,44J		\$3,070,421	\$5,407,14
Small	Middle Park Medical Center - Kremmling		9 - West	23	CAH						
E	Mt. San Rafael Hospital		8 - East	25	CAH*	\$17,040,392	\$18,325,110	\$18,551,668	\$21,864,726	\$25,738,379	\$28,532,52
	Pagosa Springs Medical Center Prowers Medical Center		9 - West 8 - East	11 25	CAH CAH						\$22,598,17 \$10,713,04
5	Rangely District Hospital		9 - West	25	CAH*	\$2,502,307	\$2,983,771	\$3,211,598	\$2,380,053	\$2,828,132	<b>,</b> ,,,,,,,,,,,,,,,,,,,,,,,,,,,,,,,,,,,
Ĕ	Rio Grande Hospital		8 - East	17	CAH	\$5,170,074	\$5,421,072	\$5,853,522	\$7,000,063	\$8,268,921	\$12,263,48
g	San Luis Valley Health Conejos County Hospital Sedgwick County Health Center	San Luis Valley	8 - East 8 - East	17 15	CAH CAH*	\$1,819,410 \$3,024,525	\$2,073,298 \$3,636,133	\$2,158,848 \$3,908,297	\$1,803,873 \$3,440,727	\$1,869,124 \$3,448,737	\$2,032,37 \$3,788,52
÷	Southeast Colorado Hospital District		8 - East	23	CAH*	\$2,475,647	\$2,740,061	\$2,369,266	\$2,579,785	\$2,392,737	\$3,899,68
SS	Southwest Health System, Inc.		9 - West	25	CAH						
Classification:	Spanish Peaks Regional Health Center	Contrary Unable City	8 - East	20	CAH*	(17 705 55)	(F/ 10/ 555	654 740 755	\$3,345,979	\$3,999,447	\$2,871,91
a	St. Thomas More Hospital St. Vincent General Hospital District	Centura Health CHI	8 - East 9 - West	25 25	CAH CAH	\$37,795,571 \$4,137,298	\$56,406,592 \$2,969,063	\$56,748,228 \$3,375,835	\$64,154,975 \$4,206,993	\$68,199,638 \$5,297,598	\$67,206,60 \$6,608,32
Size	Sterling Regional MedCenter	Banner Health	8 - East	25	Rural	\$13,583,140	\$25,990,567	\$21,519,072	\$23,777,967	\$23,233,546	\$27,948,77
Ś	UCHealth Grandview Hospital	UCHealth	2 - Colorado Springs	22	Urban	Opened 1/1/2017				\$34,394,541	\$43,654,25
	UCHealth Pikes Peak Regional Hospital Weisbrod Memorial County Hospital	UCHealth	2 - Colorado Springs 8 - East	15 25	CAH CAH*	\$869,637	\$897,665	\$638,555	\$659,389	\$2,607,319 \$962,901	\$11,169,69
	Wray Community District Hospital		8 - East	16	CAH*	\$4,598,479	\$5,505,444	\$5,595,023	\$6,978,798	\$8,070,956	\$1,633,50 \$9,441,42
	Yuma District Hospital		8 - East	15	CAH*						
	Subtotal: Same-Store			337		\$196,641,084	\$236,450,034	\$251,282,732	\$269,825,103	\$296,408,672	\$328,939,22
	Subtotal Arkansas Valley Regional Medical Center		8 - East	727	CAH	\$208,376,884 \$16,237,665	\$251,471,771 \$15,175,261	\$322,267,030 \$14,743,317	\$339,222,643 \$13,858,018	\$422,826,136 \$12,559,942	\$624,610,97 \$14,285,95
	Castle Rock Adventist Hospital	Centura Health Adventist	3 - Denver	55	Urban	\$104,226,327	\$139,800,608	\$148,519,371	\$176,271,708	\$214,322,242	\$222,080,40
s)	Colorado Plains Medical Center		8 - East	50	Rural	\$40,344,664	\$37,322,566	\$41,117,344	\$43,034,804	\$40,562,143	\$36,004,21
beds)	Community Hospital		5 - Grand Junction	44	Urban	634 434 350	637,000 (70	£30.030.0/5	£ 44 005 040	£ 12 101 211	\$133,128,05
ă	Delta County Memorial Hospital Mercy Regional Medical Center	Centura Health CHI	9 - West 9 - West	49 82	Rural Rural	\$36,634,359 \$144,798,710	\$37,002,679 \$164,531,050	\$38,238,065 \$193,050,881	\$41,205,062 \$218,579,125	\$43,406,366 \$256,373,912	\$49,332,62 \$235,018,60
(26-90	Montrose Memorial Hospital	centura ricatar ern	9 - West	75	Rural	\$144,770,710	\$104,551,050	\$175,050,001	\$210,577,125	\$250,575,712	\$74,334,37
5.	National Jewish Health		3 - Denver	46	Urban	\$64,410,580	\$68,234,142	\$92,597,105	\$90,597,531	\$90,711,318	\$84,829,57
5	OrthoColorado Hospital	Centura Health CHI	3 - Denver	48	Urban	\$112,230,959	\$132,388,842	\$163,825,202	\$157,661,350	\$173,879,698	\$170,031,57
Ē	Pioneers Medical Center San Luis Valley Health Regional Medical Center	San Luis Valley	9 - West 8 - East	40 49	CAH* Rural	\$5,849,936 \$32,212,662	\$3,611,906 \$35,472,830	\$5,002,098 \$36,271,393	\$4,144,809 \$38,937,896	\$6,590,101 \$38,624,189	\$12,503,77 \$42,417,92
5	St. Anthony Summit Medical Center	Centura Health CHI	9 - West	35	Rural	\$84,451,988	\$93,241,280	\$106,843,840	\$128,096,406	\$162,565,199	\$164,508,18
ġ	UCHealth Broomfield Hospital	UCHealth	3 - Denver	40		Opened 9/1/2016				\$55,512,710	\$35,947,19
Medium	UCHealth Longs Peak Hospital UCHealth Yampa Valley Medical Center	UCHealth UCHealth	6 - Greeley 9 - West	51 39	Rural	Opened 8/31/2017				\$71,088,409 \$55,917,974	\$132,499,04 \$74,044,55
-	Vail Health Hospital	ocheatth	9 - West	58	Rural	\$153,532,542	\$148,455,209	\$149,425,078	\$148,299,858	\$154,234,984	\$172,945,57
	Valley View Hospital		9 - West	78	Rural	\$162,306,726	\$172,075,539	\$203,482,607	\$198,587,916	\$201,645,935	\$196,372,13
	Subtotal: Same-Store			645		\$957,237,119	\$1,047,311,912	\$1,193,116,301	\$1,259,274,483	\$1,395,476,029	\$1,400,330,53
	Subtotal Avista Adventist Hospital	Centura Health Adventist	1 - Boulder	1031 114	Urban	\$957,237,119 \$180,191,846	\$1,047,311,912 \$181,604,276	\$1,193,116,301 \$203,369,370	\$1,259,274,483 \$198,846,155	\$1,577,995,122 \$228,620,929	\$1,852,449,02
	Boulder Community Health	centura ricatari Adventise	1 - Boulder	167	Urban	\$540,136,397	\$552,762,647	\$642,731,859	\$664,978,551	\$693,289,177	\$690,374,16
	Children's Hospital Colorado	Children's Hospital CO	3 - Denver	465	Urban	\$941,115,057	\$998,893,227	\$1,020,089,502	\$1,103,562,737	\$1,288,076,707	\$1,357,697,54
	Denver Health Medical Center	SCI Hoalth	3 - Denver	555 234	Urban	\$406,943,288	\$431,530,906	\$462,849,768	\$527,796,553	\$577,767,296	\$443,191,99
	Good Samaritan Medical Center Littleton Adventist Hospital	SCL Health Centura Health Adventist	1 - Boulder 3 - Denver	234	Urban Urban	\$508,970,082 \$481,455,252	\$526,978,968 \$494,151,097	\$544,283,522 \$499,814,631	\$586,060,412 \$521,585,844	\$580,457,645 \$549,553,013	\$564,877,21 \$575,144,48
	Longmont United Hospital	Centura Health CHI	1 - Boulder	186	Urban			\$578,662,153	\$328,100,554	\$188,050,381	\$182,930,05
	Lutheran Medical Center	SCL Health	3 - Denver	362	Urban	\$370,854,471	\$330,036,198	\$385,422,673	\$434,610,427	\$446,071,831	\$489,105,51
beds)	McKee Medical Center North Colorado Medical Center	Banner Health Banner Health	4 - Ft. Collins 6 - Greeley	115 378	Urban Urban	\$82,852,820 \$114,631,375	\$91,480,032 \$180,997,866	\$84,975,157 \$124,644,663	\$80,945,727 \$103,325,233	\$77,308,444 \$93,912,317	\$117,760,01 \$284,725,05
þ	North Suburban Medical Center	HealthONE	3 - Denver	157	Urban			\$12 <del>3</del> ,044,003	\$105,525,255	\$75,712,517	\$381,878,00
	Parker Adventist Hospital	Centura Health Adventist	3 - Denver	170	Urban	\$427,419,981	\$490,088,236	\$537,696,370	\$548,999,973	\$591,989,099	\$570,732,11
more	Parkview Medical Center	Conturn Health CIII	7 - Pueblo	350	Urban	\$503,272,488	\$527,086,113	\$612,383,044	\$675,329,383	\$792,887,340	\$429,135,53
E	Penrose-St. Francis Health Services Platte Valley Medical Center	Centura Health CHI SCL Health	2 - Colorado Springs 3 - Denver	522 98	Urban Urban	\$754,409,577 \$85,580,476	\$826,784,859 \$82,006,562	\$928,507,352 \$92,510,412	\$994,176,914 \$100,786,989	\$1,039,847,241 \$104,794,101	\$896,091,34 \$122,827,29
Ъ	Porter Adventist Hospital	Centura Health Adventist		368	Urban	\$448,125,296	\$517,775,446	\$507,813,865	\$492,276,954	\$492,632,792	\$467,291,97
-	Presbyterian/St. Luke's Medical Center	HealthONE	3 - Denver	680	Urban	Charges by system	until 2019				\$1,375,350,00
6	Rose Medical Center Sky Ridge Medical Center	HealthONE HealthONE	3 - Denver 3 - Denver			Charges by system Charges by system				_	\$850,716,00 \$1,535,625,00
Large (91	Sky Ridge Medical Center St. Anthony Hospital	Centura Health CHI	3 - Denver 3 - Denver	284		\$606,737,861	\$645,786,465	\$661,397,100	\$651,614,098	\$629,202,744	\$612,692,27
n g	St. Anthony North Health Campus	Centura Health CHI	3 - Denver	100	Urban	\$161,868,284	\$163,686,450	\$191,204,366	\$199,093,773	\$244,747,057	\$291,791,08
Ľ	St. Joseph Hospital	SCL Health	3 - Denver		Urban	\$755,016,433	\$786,895,104	\$839,256,225	\$931,483,598	\$945,451,062	\$1,012,869,84
	St. Mary-Corwin Medical Center St. Mary's Hospital & Medical Center, Inc.	Centura Health CHI SCL Health	7 - Pueblo 5 - Grand Junction		Urban Urban	\$170,850,410 \$238,919,525	\$179,408,834 \$233,794,779	\$178,759,812 \$248,124,932		\$186,275,635 \$248,847,734	\$132,373,00 \$260,389,92
	Swedish Medical Center	HealthONE	3 - Denver	408		Charges by system		92-10, 124, 93Z	92-13,031,790	22-10,047,734	\$1,414,380,00
	The Medical Center of Aurora	HealthONE	3 - Denver	346	Urban	Charges by system	until 2019				\$766,179,00
	UCHealth Medical Center of the Rockies	UCHealth	4 - Ft. Collins		Urban	\$276,167,098	\$322,573,723	\$337,280,460	\$364,241,448	\$431,101,758	\$483,112,56
	UCHealth Memorial Hospital Central UCHealth Poudre Valley Hospital	UCHealth UCHealth	2 - Colorado Springs 4 - Ft. Collins		Urban Urban	\$488,181,735 \$367,117,056	\$505,616,281 \$384,573,660	\$607,888,891 \$426,191,126	\$723,786,674 \$491,402,885	\$874,403,266 \$535,372,341	\$992,667,60 \$574,413,89
	UCHealth University of Colorado Hospital	UCHealth	3 - Denver	699	Urban	\$1,506,547,295	\$1,759,978,095	\$1,955,222,345		\$2,677,469,082	\$3,113,556,20
	Children's Hospital Colorado Springs	Children's Hospital CO	2 - Colorado Springs		Urban	Opened 5/28/2019					\$76,659,67
	HealthONE System (Charges by system until 2019 Subtotal: Same-Store	) HealthONE		2277		\$4,936,162,000		\$5,954,603,000		\$7,201,311,000	
	Laurandi, adult-alure			9578			\$16,441,007,825 \$16,441,007,825				
				9863						521,/19.439.993	521,345.545.46
	Subtotal Total: Same-Store			9863 10560					\$19,877,297,138	\$21,719,439,993 \$23,223,274,312	

## Total Charges Medicaid

Size	Hospital	System	DOI	Beds		2014	2015	2016	2017	2018	2019
	Animas Surgical Hospital		9 - West	12							\$10,831,9
	Aspen Valley Hospital	Banner Health	9 - West 4 - Ft. Collins	25 23	CAH	Opened 4/2/2015		\$15,788,324	\$21,628,912	\$22,194,680	\$9,959,6
	Banner Fort Collins Medical Center Colorado Canyons Hospital and Medical Center	Banner Health	5 - Grand Junction	23	CAH	Opened 4/3/2015		\$15,788,324 \$5,413,147	\$5,798,823	\$6,750,438	\$23,753,7 \$7,447,5
(s	East Morgan County Hospital	Banner Health	8 - East	25	CAH	\$7,741,086	\$5,457,545	\$9,196,056	\$11,448,105	\$14,072,349	\$12,039,8
or less)	Estes Park Health		4 - Ft. Collins	25	CAH	\$4,865,730	\$8,336,002	\$6,806,600	\$8,661,545	\$12,340,393	\$13,600,1
÷.	Grand River Hospital District Gunnison Valley Health		9 - West 9 - West	25 24	CAH CAH	\$16,518,346 \$7,541,260	\$22,256,085 \$9,349,025	\$25,110,279 \$10,504,528	\$25,085,009 \$11,742,270	\$22,864,645 \$12,499,009	\$24,137,3 \$13,409,2
ō	Haxtun Hospital District		8 - East	25	CAH	<b>*</b> ,	\$1,165,745	\$1,194,056	\$1,455,884	\$1,600,261	<i>,</i>
beds	Heart of the Rockies Regional Medical Center		8 - East	25	CAH	\$13,820,408	\$17,047,172	\$18,528,972	\$19,331,891	\$20,642,452	\$23,062,8
ě	Keefe Memorial Health Service District Kit Carson County Health Service District		8 - East 8 - East	25 19	CAH* CAH*	\$3,400,233	\$3,247,961	\$3,396,700	\$3,265,845	\$3,357,213	\$1,393,6
<u>م</u>	Lincoln Community Hospital		8 - East	15	CAH*	<i>,,</i>	<i>•••,=••,•••</i>		,,,,,,,,,,,,,,,,,,,,,,,,,,,,,,,,,,,,,,,	<i>t</i> ,,	\$5,144,6
(25	Melissa Memorial Hospital		8 - East	15	CAH	\$1,496,489	\$1,854,084	\$2,213,500		\$2,947,111	\$2,619,4
Small	Memorial Regional Health Middle Park Medical Center - Kremmling		9 - West 9 - West	25 23	CAH* CAH						
Ĕ	Mt. San Rafael Hospital		8 - East	25	CAH*	\$16,528,222	\$18,773,997	\$20,920,024	\$22,299,569	\$20,543,136	\$20,094,2
Š	Pagosa Springs Medical Center		9 - West	11 25	CAH CAH						\$10,676,2
Ë	Prowers Medical Center Rangely District Hospital		8 - East 9 - West	25	CAH*	\$2,115,665	\$2,229,649	\$2,539,143	\$2,623,894	\$1,842,055	\$15,202,7
£;	Rio Grande Hospital		8 - East	17	CAH	\$4,963,019	\$6,127,417	\$6,400,670	\$7,075,036	\$6,925,847	\$7,721,7
G	San Luis Valley Health Conejos County Hospital	San Luis Valley	8 - East	17	CAH CAH*	\$4,002,158	\$5,605,955	\$4,595,134	\$4,431,479	\$4,930,600	\$4,787,3
۹Ë –	Sedgwick County Health Center Southeast Colorado Hospital District		8 - East 8 - East	15 23	CAH*	\$3,085,957 \$5,223,071	\$3,431,889 \$5,890,565	\$3,144,650 \$5,937,411	\$3,571,638 \$6,152,555	\$3,613,717 \$6,534,400	\$4,239,6 \$6,838,0
ISS	Southwest Health System, Inc.		9 - West	25	CAH	<i><b>4</b>0,220,011</i>	**,***,***				
Classification:	Spanish Peaks Regional Health Center	Contura Health CHI	8 - East	20	CAH* CAH	\$21 492 404	\$44.244.620	\$40 44E 0F 4	\$4,558,611	\$5,523,953	\$5,890,2
e	St. Thomas More Hospital St. Vincent General Hospital District	Centura Health CHI	8 - East 9 - West	25 25	CAH	\$31,183,604 \$3,566,160	\$44,241,629 \$2,219,503	\$49,445,954 \$2,404,335	\$56,365,558 \$2,695,073	\$54,146,541 \$3,235,192	\$59,374,3 \$3,157,9
Size	Sterling Regional MedCenter	Banner Health	8 - East	25	Rural	\$14,323,989	\$14,936,141	\$18,920,457	\$21,343,690	\$24,229,022	\$24,742,2
5	UCHealth Grandview Hospital	UCHealth	2 - Colorado Springs			Opened 1/1/2017				\$44,068,547	\$38,577,8
	UCHealth Pikes Peak Regional Hospital Weisbrod Memorial County Hospital	UCHealth	2 - Colorado Springs 8 - East	15 25	CAH CAH*	\$1,415,099	\$1,546,039	\$1,510,282	\$1,393,623	\$2,317,360 \$1,502,620	\$10,374,8 \$1,908,2
	Wray Community District Hospital		8 - East	16	CAH*	\$3,001,161	\$3,139,492	\$3,429,572	\$3,959,927	\$4,716,920	\$6,162,7
	Yuma District Hospital		8 - East	15	CAH*	6127 770 070	6440 250 457	<u> </u>	6005 FF( 0/7	(242 704 042	6005.074.4
	Subtotal: Same-Store Subtotal			337 727		\$137,779,270 \$144,791,657	\$168,358,457 \$176,855,896	\$186,854,925 \$217,399,795	\$205,556,967 \$244,888,936	\$212,796,842 \$303,398,460	\$225,276,1 \$367,148,7
	Arkansas Valley Regional Medical Center		8 - East	55	CAH	\$18,512,904	\$22,526,716	\$26,930,515	\$27,136,449	\$25,649,988	\$25,785,5
_	Castle Rock Adventist Hospital	Centura Health Adventist	3 - Denver	55	Urban	\$23,014,297	\$36,927,019	\$48,247,274	\$58,987,543	\$69,161,488	\$72,638,1
beds)	Colorado Plains Medical Center Community Hospital		8 - East 5 - Grand Junction	50 44	Rural Urban	\$24,508,349	\$29,481,389	\$32,104,211	\$33,046,625	\$33,567,601	\$32,542,7 \$75,079,7
ĕ	Delta County Memorial Hospital		9 - West	49	Rural	\$23,966,368	\$32,084,803	\$32,571,612	\$38,624,637	\$38,009,328	\$36,403,8
2	Mercy Regional Medical Center	Centura Health CHI	9 - West	82	Rural	\$44,928,055	\$73,090,133	\$87,458,016	\$106,298,334	\$119,716,194	\$128,642,3
(26-90	Montrose Memorial Hospital National Jewish Health		9 - West 3 - Denver	75 46	Rural Urban	\$19,075,984	\$29,362,234	\$38,592,788	\$39,099,816	\$38,213,726	\$56,376,4 \$39,843,0
ģ	OrthoColorado Hospital	Centura Health CHI	3 - Denver	40	Urban	\$48,080	\$29,302,234	\$16,511	\$132,051	\$30,213,720	-\$86,7
	Pioneers Medical Center		9 - West	40	CAH*	\$3,277,227	\$1,196,040	\$1,736,842	\$3,234,706	\$2,675,028	\$3,345,7
Ē	San Luis Valley Health Regional Medical Center St. Anthony Summit Medical Center	San Luis Valley Centura Health CHI	8 - East 9 - West	49 35	Rural Rural	\$37,289,650 \$13,400,203	\$51,519,090 \$19,665,034	\$54,081,214 \$26,893,662	\$56,005,442 \$29,962,626	\$59,883,098 \$33,610,288	\$60,385,0 \$43,109,9
÷≓	UCHealth Broomfield Hospital	UCHealth	3 - Denver	40		Opened 9/1/2016	\$17,005,054	\$20,075,002	\$27,702,020	\$52,056,740	\$24,256,9
Medium	UCHealth Longs Peak Hospital	UCHealth	6 - Greeley	51	Urban	Opened 8/31/2017				\$45,467,167	\$77,202,6
2	UCHealth Yampa Valley Medical Center Vail Health Hospital	UCHealth	9 - West 9 - West	39 58	Rural Rural	\$16,393,164	\$21,034,895	\$22,347,708	\$20,882,527	\$15,073,720 \$20,732,210	\$20,524,0 \$22,758,2
	Valley View Hospital		9 - West	78	Rural	\$47,364,601	\$65,476,116	\$83,432,045	\$75,759,614	\$73,775,053	\$77,526,5
	Subtotal: Same-Store			645		\$271,778,883	\$382,363,470	\$454,412,398	\$489,170,370	\$515,025,178	\$542,894,4
	Subtotal Avista Adventist Hospital	Centura Health Adventist	1 - Rouldor	1031 114	Urban	\$271,778,883 \$45,849,566	\$382,363,470 \$57,868,706	\$454,412,398 \$64,309,164	\$489,170,370 \$74,028,741	\$627,622,804 \$85,604,359	\$796,830,0 \$93,819,9
	Boulder Community Health	Centura meatur Auventist	1 - Boulder	167	Urban	\$122,567,446	\$155,136,263	\$165,743,083	\$177,200,387	\$179,307,425	\$152,557,8
	Children's Hospital Colorado	Children's Hospital CO	3 - Denver	465	Urban	\$1,212,483,682	\$1,201,528,513	\$1,241,091,283	\$1,375,740,206	\$1,507,708,632	\$1,468,963,3
	Denver Health Medical Center	SCL Health	3 - Denver 1 - Boulder	555 234	Urban Urban	\$943,912,029	\$1,063,929,681	\$1,057,657,865	\$1,133,063,095	\$1,162,817,037	\$1,230,887,5
	Good Samaritan Medical Center Littleton Adventist Hospital	Centura Health Adventist		234	Urban	\$93,024,303 \$107,951,176	\$116,262,456 \$131,859,408	\$129,076,606 \$145,168,445	\$135,244,475 \$156,190,852	\$140,819,309 \$157,922,552	\$129,810,1 \$153,955,1
	Longmont United Hospital	Centura Health CHI	1 - Boulder	186	Urban				\$100,610,511	\$141,446,967	\$137,025,6
ŝ	Lutheran Medical Center McKee Medical Center	SCL Health	3 - Denver	362	Urban	\$244,967,361	\$294,457,113	\$334,625,846	\$361,284,674 \$72,209,278	\$318,905,776	\$325,855,9 \$73,842,3
beds)	North Colorado Medical Center	Banner Health Banner Health	4 - Ft. Collins 6 - Greeley	115 378	Urban Urban	\$57,851,570 \$81,120,537	\$61,386,934 \$111,931,410	\$88,919,876 \$155,832,711	\$180,323,727	\$65,751,912 \$219,190,184	\$73,842,3 \$266,013,5
ھ	North Suburban Medical Center	HealthONE	3 - Denver	157	Urban (	Charges by system	until 2019				\$678,629,0
Ð	Parker Adventist Hospital	Centura Health Adventist		170	Urban	\$75,678,357	\$113,000,724	\$146,130,331	\$151,966,966	\$154,892,931	\$165,646,8
more	Parkview Medical Center Penrose-St. Francis Health Services	Centura Health CHI	7 - Pueblo 2 - Colorado Springs	350 522	Urban Urban	\$305,705,694 \$240,734,096	\$403,580,262 \$364,162,781	\$473,628,377 \$401,158,423	\$533,972,949 \$458,920,541	\$564,692,122 \$508,361,172	\$581,219,1 \$564,419,1
	Platte Valley Medical Center	SCL Health	3 - Denver	98	Urban	\$61,685,735	\$63,949,213	\$71,590,190	\$83,913,463	\$82,298,922	\$89,304,1
Ъ	Porter Adventist Hospital	Centura Health Adventist		368	Urban	\$134,283,553	\$197,481,968	\$191,405,883	\$213,045,288	\$221,317,356	\$205,940,8
Ξ	Presbyterian/St. Luke's Medical Center Rose Medical Center	HealthONE HealthONE	3 - Denver 3 - Denver			Charges by system Charges by system					\$1,032,791,0 \$388,681,0
(9	Sky Ridge Medical Center	HealthONE	3 - Denver			Charges by system					\$316,633,0
g	St. Anthony Hospital	Centura Health CHI	3 - Denver		Urban	\$225,326,112	\$335,994,262	\$384,395,028	\$393,645,122	\$383,981,582	\$370,526,2
Large	St. Anthony North Health Campus St. Joseph Hospital	Centura Health CHI SCL Health	3 - Denver 3 - Denver		Urban Urban	\$140,503,995 \$229,686,374	\$170,779,011 \$320,925,144	\$197,507,569 \$363,024,820	\$202,098,911 \$409,297,333	\$195,015,890 \$398,785,282	\$225,908,2 \$414,635,2
_	St. Joseph Hospital St. Mary-Corwin Medical Center	Centura Health CHI	7 - Pueblo		Urban	\$159,049,433	\$208,893,622	\$235,590,422	\$247,962,592	\$229,413,217	\$414,635,2 \$184,724,8
	St. Mary's Hospital & Medical Center, Inc.	SCL Health	5 - Grand Junction	346	Urban	\$224,805,866	\$246,591,883	\$264,516,394	\$281,285,047	\$273,219,063	\$280,996,7
	Swedish Medical Center The Medical Center of Aurora	HealthONE HealthONE	3 - Denver 3 - Denver	408	Urban Urban	Charges by system Charges by system	until 2019				\$939,215,0
	UCHealth Medical Center of Aurora	UCHealth	4 - Ft. Collins	346 174		\$92,848,340	\$135,080,332	\$153,641,438	\$170,783,250	\$188,814,174	\$784,393,0 \$197,378,7
	UCHealth Memorial Hospital Central	UCHealth	2 - Colorado Springs	553	Urban	\$392,389,563	\$551,009,616	\$753,505,646	\$885,474,598	\$1,040,125,848	\$1,084,186,2
	UCHealth Poudre Valley Hospital	UCHealth	4 - Ft. Collins	255	Urban	\$143,819,356	\$200,744,918	\$231,315,851	\$272,337,540	\$290,245,825	\$292,671,9
	UCHealth University of Colorado Hospital Children's Hospital Colorado Springs	UCHealth Children's Hospital CO	3 - Denver 2 - Colorado Springs	699 99	Urban Urban	\$839,679,057 Opened 5/28/2019	\$1,086,884,209	\$1,270,118,302	\$1,437,631,994	\$1,663,675,155	\$1,841,490,0 \$140,120,9
	HealthONE System (Charges by system until 2019	) HealthONE	oronado oprings	2277	o. Juil	\$2,138,627,000	\$2,668,923,999	\$3,142,221,000	\$3,557,193,000	\$4,010,374,000	\$4,140,342,0
	Subtotal: Same-Store			9578		\$8,314,550,203	\$10,262,362,430	\$11,662,174,553	\$12,964,814,029	\$14,043,239,726	\$14,535,096,3
	Subtotal			9863			\$10,262,362,430		\$13,065,424,540		
	Total: Same-Store			10560					\$13,659,541,366		
	Total			11621		58 731 120 742				\$15,115,707,957	\$15 976 221

## Total Charges Medicare

ze	Hospital	System	DOI	Beds		2014	2015	2016	2017	2018	2019
	Animas Surgical Hospital	·	9 - West	12							\$55,053,23
	Aspen Valley Hospital		9 - West	25	CAH						\$45,129,74
	Banner Fort Collins Medical Center	Banner Health	4 - Ft. Collins			Opened 4/3/2015		\$25,402,905	\$34,148,768	\$40,337,616	\$37,190,2
-	Colorado Canyons Hospital and Medical Center East Morgan County Hospital	Banner Health	5 - Grand Junction 8 - East	25 25	CAH CAH	\$26,162,638	\$31,331,057	\$29,834,951 \$26,816,183	\$34,070,455 \$29,325,215	\$34,565,473 \$27,376,634	\$45,976,6 \$25,516,9
less)	Estes Park Health		4 - Ft. Collins	25	CAH	\$27,680,709	\$29,518,272	\$31,619,860	\$37,659,690	\$44,057,339	\$48,962,3
<u>e</u>	Grand River Hospital District		9 - West	25	CAH	\$21,358,391	\$23,650,621	\$26,744,409	\$33,855,669	\$34,232,824	\$38,934,7
Б	Gunnison Valley Health Haxtun Hospital District		9 - West 8 - East	24 25	CAH CAH	\$14,317,967	\$15,224,358 \$4,100,331	\$19,358,511 \$3,579,716	\$22,747,666 \$4,054,840	\$31,825,273 \$4,469,377	\$33,129,5
	Heart of the Rockies Regional Medical Center		8 - East	25	CAH	\$36,716,527	\$42,031,424	\$48,926,926	\$70,294,782	\$85,965,591	\$88,976,1
spad cz)	Keefe Memorial Health Service District		8 - East	25	CAH*				, . , .	,	\$3,593,4
Ó	Kit Carson County Health Service District		8 - East	19	CAH*	\$7,245,628	\$7,690,728	\$7,916,554	\$7,040,109	\$7,425,386	
S.	Lincoln Community Hospital Melissa Memorial Hospital		8 - East 8 - East	15 15	CAH* CAH	\$6,394,722	\$6,620,076	\$6,851,781		\$14,217,747	\$12,144,05 \$12,891,24
	Memorial Regional Health		9 - West	25	CAH*	30,374,722	\$0,020,070	\$0,031,701		\$14,217,747	\$12,071,24
Small	Middle Park Medical Center - Kremmling		9 - West	23	CAH						
Ē	Mt. San Rafael Hospital		8 - East	25	CAH*	\$24,970,511	\$26,023,383	\$25,378,075	\$28,540,688	\$30,712,501	\$30,994,1
	Pagosa Springs Medical Center Prowers Medical Center		9 - West 8 - East	11 25	CAH CAH						\$22,886,2 \$19,813,8
Classification:	Rangely District Hospital		9 - West	25	CAH*	\$2,635,030	\$3,170,449	\$2,568,888	\$2,447,202	\$2,685,048	\$17,015,0
8	Rio Grande Hospital		8 - East	17	CAH	\$12,616,870	\$13,094,904	\$14,937,663	\$14,901,195	\$18,350,379	\$18,844,8
g	San Luis Valley Health Conejos County Hospital	San Luis Valley	8 - East	17	CAH	\$5,616,523	\$6,628,547	\$6,252,607	\$6,623,978	\$7,556,509	\$8,703,3
Ĕ	Sedgwick County Health Center		8 - East 8 - East	15	CAH* CAH*	\$5,876,470	\$5,964,348	\$5,998,218	\$6,488,622	\$7,154,096	\$8,302,3 \$11,232,8
SS	Southeast Colorado Hospital District Southwest Health System, Inc.		9 - West	23 25	CAH	\$10,865,083	\$11,400,519	\$12,606,693	\$11,355,766	\$12,945,139	\$11,232,0
a	Spanish Peaks Regional Health Center		8 - East	20	CAH*				\$11,361,199	\$11,944,887	\$12,031,92
ر	St. Thomas More Hospital	Centura Health CHI	8 - East	25	CAH	\$61,850,237	\$67,706,245	\$78,913,185	\$84,845,025	\$89,089,230	\$95,672,56
azic	St. Vincent General Hospital District	Rannor Health	9 - West	25	CAH	\$4,733,095	\$2,185,815	\$2,379,112	\$2,928,327	\$3,245,128	\$3,382,1
7	Sterling Regional MedCenter UCHealth Grandview Hospital	Banner Health UCHealth	<ul> <li>8 - East</li> <li>2 - Colorado Springs</li> </ul>	25	Rural Urban	\$56,007,659 Opened 1/1/2017	\$52,166,151	\$55,596,401	\$63,213,923	\$65,087,762 \$22,088,737	\$56,688,59 \$48,274,73
	UCHealth Pikes Peak Regional Hospital	UCHealth	2 - Colorado Springs		CAH					\$5,012,102	\$22,731,10
	Weisbrod Memorial County Hospital		8 - East	25	CAH*	\$2,233,844	\$1,934,231	\$1,760,131	\$2,295,952	\$2,061,286	\$2,759,3
	Wray Community District Hospital		8 - East	16	CAH*	\$6,740,355	\$6,627,374	\$6,792,393	\$9,787,241	\$11,010,748	\$13,000,60
	Yuma District Hospital Subtotal: Same-Store		8 - East	15 337	CAH*	\$317,746,880	\$335,487,249	\$364,080,367	\$424,863,740	\$470,670,439	\$485,100,82
	Subtotal			727		\$334,022,261	\$357,068,834	\$440,235,162	\$517,986,313	\$613,416,812	\$822,817,48
	Arkansas Valley Regional Medical Center		8 - East	55	CAH	\$34,205,423	\$30,675,066	\$36,374,610	\$36,347,823	\$35,566,132	\$34,132,80
_	Castle Rock Adventist Hospital	Centura Health Adventist	3 - Denver	55	Urban	\$64,580,309	\$89,699,487	\$94,724,315	\$128,344,926	\$151,320,214	\$167,724,15
Deds)	Colorado Plains Medical Center Community Hospital		8 - East 5 - Grand Junction	50 44	Rural Urban	\$44,963,720	\$48,691,568	\$51,612,957	\$53,546,864	\$52,070,734	\$49,776,60 \$229,526,9
ĕ	Delta County Memorial Hospital		9 - West	44	Rural	\$70,713,425	\$75,847,348	\$83,307,989	\$90,537,648	\$103,740,802	\$112,812,58
	Mercy Regional Medical Center	Centura Health CHI	9 - West	82	Rural	\$160,622,814	\$196,088,694	\$210,727,081	\$260,138,359	\$303,446,622	\$336,298,58
06-97)	Montrose Memorial Hospital		9 - West	75	Rural						\$164,618,61
6	National Jewish Health OrthoColorado Hospital	Contum Harlth CIII	3 - Denver 3 - Denver	46	Urban	\$55,100,332	\$62,078,046	\$86,449,830	\$98,485,859	\$107,318,428	\$120,901,84
٩ ٧	Pioneers Medical Center	Centura Health CHI	9 - West	48 40	Urban CAH*	\$93,808,004 \$5,737,302	\$103,228,294 \$5,305,716	\$145,042,771 \$8,171,838	\$163,267,167 \$8,897,699	\$180,594,864 \$8,624,348	\$195,842,26 \$14,043,09
	San Luis Valley Health Regional Medical Center	San Luis Valley	8 - East	49	Rural	\$45,667,543	\$53,944,633	\$59,072,069	\$68,099,947	\$76,077,889	\$82,870,36
5	St. Anthony Summit Medical Center	Centura Health CHI	9 - West	35	Rural	\$25,723,509	\$29,762,253	\$36,125,629	\$42,128,402	\$57,412,001	\$57,234,58
Ē	UCHealth Broomfield Hospital	UCHealth	3 - Denver	40		Opened 9/1/2016				\$18,744,699	\$17,543,36
meanum	UCHealth Longs Peak Hospital UCHealth Yampa Valley Medical Center	UCHealth UCHealth	6 - Greeley 9 - West	51 39	Rural	Opened 8/31/2017				\$75,161,571 \$41,452,437	\$148,915,56 \$58,795,41
- ·	Vail Health Hospital	beneattin	9 - West	58	Rural	\$54,617,315	\$58,763,142	\$58,577,060	\$73,187,418	\$97,877,272	\$112,156,43
	Valley View Hospital		9 - West	78	Rural	\$85,573,772	\$119,119,480	\$143,594,725	\$156,910,965	\$166,644,626	\$194,218,75
	Subtotal: Same-Store			645		\$741,313,468	\$873,203,727	\$1,013,780,873	\$1,179,893,077	\$1,340,693,931	\$1,478,012,12
	Subtotal Avista Adventist Hospital	Centura Health Adventist	1 Poulder	1031 114	Urban	\$741,313,468 \$83,271,103	\$873,203,727 \$93,146,939	\$1,013,780,873 \$105,180,586	\$1,179,893,077 \$111,215,986	\$1,476,052,638 \$146,400,202	\$2,098,757,09 \$214,230,25
	Boulder Community Health	Centura neatur Auventist	1 - Boulder	167	Urban	\$431,372,952	\$518,153,363	\$564,212,868	\$649,365,217	\$668,462,850	\$738,192,13
	Children's Hospital Colorado	Children's Hospital CO	3 - Denver	465	Urban	\$11,119,303	\$13,618,048	\$15,542,505	\$6,791,071	\$10,371,909	\$8,749,94
	Denver Health Medical Center		3 - Denver	555	Urban	\$237,788,171	\$278,360,645	\$260,964,522	\$288,792,284	\$334,322,356	\$550,657,40
	Good Samaritan Medical Center	SCL Health	1 - Boulder	234	Urban	\$530,326,277	\$557,544,966	\$610,389,188	\$668,640,294	\$694,206,143	\$717,355,30
	Littleton Adventist Hospital Longmont United Hospital	Centura Health Adventist Centura Health CHI	3 - Denver 1 - Boulder	231 186	Urban Urban	\$465,529,559	\$511,442,720	\$554,588,276	\$591,887,775 \$197,452,486	\$653,272,052 \$284,207,609	\$701,841,87 \$285,430,04
	Lutheran Medical Center	SCL Health	3 - Denver	362	Urban	\$588,437,491	\$627,039,080	\$719,078,845	\$801,074,968	\$793,744,426	\$901,314,15
R.	McKee Medical Center	Banner Health	4 - Ft. Collins	115	Urban	\$183,120,967	\$199,732,147	\$173,878,276	\$203,656,218	\$224,579,420	\$188,782,39
Deds)	North Colorado Medical Center	Banner Health	6 - Greeley	378	Urban	\$654,595,145	\$620,079,483	\$713,173,825	\$748,764,591	\$781,584,097	\$515,962,24
	North Suburban Medical Center Parker Adventist Hospital	HealthONE Centura Health Adventist	3 - Denver 3 - Denver	157 170	Urban Urban	Charges by system \$251,576,435	\$305,471,548	\$358,124,158	\$405,946,351	\$460,714,939	\$553,898,0 \$484,694,5
Ĕ	Parkview Medical Center	centura ricatti Auventist	7 - Pueblo	350	Urban	\$502,043,684	\$521,537,865	\$599,873,205	\$651,168,018	\$698,284,260	\$1,195,902,12
more	Penrose-St. Francis Health Services	Centura Health CHI	2 - Colorado Springs		Urban	\$926,237,733	\$1,041,390,310	\$1,115,569,743	\$1,243,447,083	\$1,475,977,213	\$1,688,232,1
	Platte Valley Medical Center	SCL Health	3 - Denver	98	Urban	\$87,170,606	\$81,509,717	\$103,287,727	\$110,666,067	\$122,954,409	\$119,048,9
Б	Porter Adventist Hospital Presbyterian/St. Luke's Medical Center	Centura Health Adventist HealthONE	3 - Denver 3 - Denver	368 680	Urban	\$543,022,606 Charges by system	\$602,652,855	\$648,990,041	\$680,971,913	\$678,607,683	\$667,056,5 \$854,871,0
2	Rose Medical Center	HealthONE	3 - Denver	402		Charges by system					\$910,636,0
Ċ	Sky Ridge Medical Center	HealthONE	3 - Denver	284		Charges by system					\$1,612,628,0
Large	St. Anthony Hospital	Centura Health CHI	3 - Denver	237	Urban	\$649,992,195	\$709,777,073	\$746,373,084	\$797,008,523	\$816,360,495	\$921,799,8
	St. Anthony North Health Campus	Centura Health CHI	3 - Denver	100	Urban	\$258,794,708	\$244,582,568	\$242,851,336	\$261,151,062	\$305,035,333	\$369,875,7
1	St. Joseph Hospital St. Mary-Corwin Medical Center	SCL Health Centura Health CHI	3 - Denver 7 - Pueblo	400 408	Urban Urban	\$763,602,699 \$336,186,553	\$821,689,013 \$354,114,670	\$912,147,059 \$401,677,451	\$995,854,852 \$436,045,824	\$1,043,954,735 \$429,238,229	\$1,156,741,20 \$331,005,9
	St. Mary's Hospital & Medical Center, Inc.	SCL Health	5 - Grand Junction	346		\$413,492,391	\$456,705,861	\$479,614,602	\$533,610,018	\$584,459,586	\$616,110,93
	Swedish Medical Center	HealthONE	3 - Denver	408	Urban	Charges by system	until 2019				\$2,029,725,0
	The Medical Center of Aurora		3 - Denver	346		Charges by system		6533 070 555	¢/34 304 455	6747 245 4 15	\$1,349,363,0
	UCHealth Medical Center of the Rockies UCHealth Memorial Hospital Central	UCHealth UCHealth	4 - Ft. Collins 2 - Colorado Springs	174 553	Urban Urban	\$425,890,524 \$749,196,216	\$475,089,996 \$788,470,439	\$533,978,582 \$911,069,129	\$631,204,429 \$1,060,168,165	\$716,315,643 \$1,291,024,151	\$850,836,0 \$1,479,981,5
	UCHealth Nemorial Hospital Central	UCHealth	4 - Ft. Collins	255	Urban	\$453,870,745	\$788,470,439	\$575,563,803	\$725,635,124	\$790,715,255	\$877,743,1
	UCHealth University of Colorado Hospital	UCHealth	3 - Denver	699	Urban	\$1,538,303,514	\$1,758,730,207	\$2,021,273,244		\$2,833,240,394	\$3,278,754,6
	Children's Hospital Colorado Springs	Children's Hospital CO	2 - Colorado Springs	99		Opened 5/28/2019					\$101,1
	HealthONE System (Charges by system until 2019	) HealthONE		2277		\$4,093,398,000	\$4,621,931,000	\$5,211,607,000		\$6,952,156,000	\$7,311,121,00
	Subtotal: Same-Store Subtotal			9578 9863	_	\$15,178,339,578 \$15,178,339,578	\$16,713,321,204 \$16,713,321,204	\$18,579,009,053 \$18,579,009,053		\$23,505,981,781 \$23,790,189,390	\$25,885,990,12 \$26,171,521,32
				10560	-		\$17,922,012,181		\$22,592,651,166		\$27,849,103,07
	Total: Same-Store										

## Total Charges Self Pay

ize	Hospital	System	DOI	Beds		2014	2015	2016	2017	2018	2019
	Animas Surgical Hospital		9 - West	12	Rural						\$8,749,5
	Aspen Valley Hospital Banner Fort Collins Medical Center	Banner Health	9 - West 4 - Ft. Collins	25 23	CAH	Opened 4/3/2015		\$1,120,824	\$757,944	\$1,608,825	\$5,701,5 \$2,326,3
	Colorado Canyons Hospital and Medical Center	Danner Heattin	5 - Grand Junction	25	CAH	opened 4/ 5/2015		\$1,247,610	\$1,120,000	\$2,540,515	\$2,259,1
ŝ	East Morgan County Hospital	Banner Health	8 - East	25	CAH	\$978,167	\$925,511	\$1,298,617	\$1,543,799	\$1,778,012	\$2,006,6
less)	Estes Park Health Grand River Hospital District		4 - Ft. Collins 9 - West	25 25	CAH CAH	\$1,508,286 \$8,084,963	\$1,218,413 \$7,063,090	\$1,746,023 \$7,179,886	\$1,809,860 \$7,914,043	\$3,230,103 \$8,491,695	\$3,335,8 \$7,374,9
Ē	Gunnison Valley Health		9 - West	23	CAH	\$1,944,172	\$2,443,520	\$1,966,878	\$2,912,919	\$3,455,865	\$5,468,2
P	Haxtun Hospital District		8 - East	25	CAH		\$737,496	\$979,340	\$777,645	\$965,364	
beds	Heart of the Rockies Regional Medical Center		8 - East	25 25	CAH CAH*	\$3,110,312	\$3,025,531	\$3,591,686	\$3,535,707	\$4,576,038	\$5,301,4
pe	Keefe Memorial Health Service District Kit Carson County Health Service District		8 - East 8 - East	19	CAH*	\$936,188	\$1,076,587	\$955,436	\$1,274,091	\$947,696	\$287,2
(25	Lincoln Community Hospital		8 - East	15	CAH*						\$1,580,9
	Melissa Memorial Hospital Memorial Regional Health		8 - East 9 - West	15 25	CAH CAH*	\$606,780	\$464,436	\$322,818		\$507,300	\$465,2
Small	Middle Park Medical Center - Kremmling		9 - West	23	CAH						
Ĕ	Mt. San Rafael Hospital		8 - East	25	CAH*	\$3,400,716	\$2,827,342	\$3,202,919	\$2,971,476	\$3,859,007	\$2,039,2
	Pagosa Springs Medical Center Prowers Medical Center		9 - West 8 - East	11 25	CAH CAH						\$2,809,9 \$2,529,2
Classification:	Rangely District Hospital		9 - West	25	CAH*	\$334,047	\$382,016	\$682,307	\$685,693	\$757,568	\$2,529,2
Ĕ	Rio Grande Hospital		8 - East	17	CAH	\$1,560,508	\$1,479,247	\$1,543,156	\$1,660,280	\$1,708,169	\$1,736,9
G	San Luis Valley Health Conejos County Hospital Sedgwick County Health Center	San Luis Valley	8 - East 8 - East	17 15	CAH CAH*	\$1,093,416	\$669,988	\$450,292	\$402,386 \$1,667,859	\$806,416	\$828,6 \$2,322,2
E	Southeast Colorado Hospital District		8 - East	23	CAH*	\$1,751,830 \$980,568	\$1,794,809 \$589,055	\$1,599,603 \$397,661	\$367,984	\$1,819,737 \$568,819	\$1,890,5
SS	Southwest Health System, Inc.		9 - West	25	CAH						
3	Spanish Peaks Regional Health Center	Conturn Health CHI	8 - East	20	CAH* CAH	\$2.079.444	62 016 911	\$2,650,011	\$460,156	\$626,487	\$572,2
e U	St. Thomas More Hospital St. Vincent General Hospital District	Centura Health CHI	8 - East 9 - West	25 25	CAH	\$3,978,444 \$2,152,516	\$2,916,811 \$1,323,438	\$1,434,310	\$3,577,760 \$1,733,377	\$3,697,009 \$1,079,432	\$5,778,1 \$841,4
Size	Sterling Regional MedCenter	Banner Health	8 - East	25	Rural	\$2,439,694	\$2,254,800	\$1,474,024	\$1,496,338	\$2,074,033	\$2,737,2
	UCHealth Grandview Hospital	UCHealth UCHealth	2 - Colorado Springs 2 - Colorado Springs	22 15	Urban CAH	Opened 1/1/2017				\$6,850,766	\$5,982,0
	UCHealth Pikes Peak Regional Hospital Weisbrod Memorial County Hospital	UCHealth	8 - East	25	CAH*	\$497,806	\$440,557	\$472,511	\$503,901	\$399,696 \$520,027	\$1,668,7 \$553,5
	Wray Community District Hospital		8 - East	16	CAH*	\$786,494	\$549,875	\$698,015	\$640,721	\$659,052	\$744,4
	Yuma District Hospital		8 - East	15	CAH*	624 247 002	¢20 524 007	¢20 705 502	¢22 720 444	620 222 442	Ć 42. 050. 7
	Subtotal: Same-Store Subtotal			337		\$34,267,892 \$36,144,907	\$29,521,987 \$32,182,522	\$29,705,592 \$35,013,928	\$32,738,411 \$37,813,941	\$38,323,413 \$53,527,630	\$42,959,7 \$77,891,9
	Arkansas Valley Regional Medical Center		8 - East	55	CAH	\$5,929,705	\$2,556,162	\$2,165,193	\$2,037,876	\$2,558,833	\$4,153,5
_	Castle Rock Adventist Hospital	Centura Health Adventist		55	Urban	\$7,841,912	\$5,557,222	\$5,617,894	\$12,260,995	\$16,506,462	\$22,615,0
beds)	Colorado Plains Medical Center Community Hospital		8 - East 5 - Grand Junction	50 44	Rural Urban	\$10,026,042	\$8,688,643	\$10,326,901	\$9,508,499	\$9,269,138	\$5,477,3 \$10,452,4
ĕ	Delta County Memorial Hospital		9 - West	49	Rural	\$3,830,980	\$3,820,855	\$3,652,118	\$4,248,143	\$4,362,484	\$5,187,0
2	Mercy Regional Medical Center	Centura Health CHI	9 - West	82	Rural	\$10,128,323	\$6,857,095	\$6,971,575	\$13,074,095	\$9,277,242	\$15,889,0
(26-90	Montrose Memorial Hospital National Jewish Health		9 - West 3 - Denver	75 46	Rural Urban	\$581,474	\$576,255	\$748,847	\$923,740	\$820,854	\$8,030,7 \$875,3
20	OrthoColorado Hospital	Centura Health CHI	3 - Denver	48	Urban	\$861,893	\$398,716	\$1,134,270	\$967,065	\$1,824,292	\$1,955,9
	Pioneers Medical Center		9 - West	40	CAH*	\$643,146	\$6,494,616	\$9,433,176	\$7,968,557	\$846,571	\$587,2
Medium	San Luis Valley Health Regional Medical Center St. Anthony Summit Medical Center	San Luis Valley Centura Health CHI	8 - East 9 - West	49 35	Rural Rural	\$10,026,231 \$8,344,218	\$5,377,475 \$7,178,218	\$6,532,988 \$7,096,711	\$6,187,916 \$12,501,750	\$9,778,900 \$13,678,351	\$7,929,5 \$21,642,0
Ē	UCHealth Broomfield Hospital		3 - Denver	40		Opened 9/1/2016	\$7,170,210	\$7,070,711	\$12,501,750	\$12,945,065	\$5,971,5
ě	UCHealth Longs Peak Hospital	UCHealth	6 - Greeley	51		Opened 8/31/2017	7			\$8,529,145	\$13,335,3
<	UCHealth Yampa Valley Medical Center Vail Health Hospital	UCHealth	9 - West 9 - West	39 58	Rural Rural	\$14,669,385	\$12,575,268	\$12,167,400	\$12,221,233	\$4,817,277 \$11,879,990	\$4,364,2 \$13,926,7
	Valley View Hospital		9 - West	78	Rural	\$9,834,647	\$10,185,817	\$12,390,673	\$11,634,678	\$12,768,036	\$13,765,7
	Subtotal: Same-Store			645		\$82,717,954	\$70,266,341	\$78,237,747	\$93,534,546	\$93,571,153	\$114,006,0
	Subtotal Avista Adventist Hospital	Centura Health Adventist	1 - Bouldor	1031 114	Urban	\$82,717,954 \$6,602,038	\$70,266,341 \$4,148,035	\$78,237,747 \$5,194,461	\$93,534,546 \$14,217,927	\$119,862,640 \$17,431,121	\$156,633,6 \$29,387,3
	Boulder Community Health	centura ricaten Auventise	1 - Boulder	167	Urban	\$29,220,875	\$22,857,440	\$25,035,284	\$30,309,568	\$36,317,789	\$30,645,7
	Children's Hospital Colorado	Children's Hospital CO	3 - Denver	465	Urban	\$13,227,002	\$13,138,774	\$12,595,336	\$20,418,963	\$20,846,367	\$23,736,6
	Denver Health Medical Center Good Samaritan Medical Center	SCL Health	3 - Denver 1 - Boulder	555 234	Urban Urban	\$146,143,054 \$16,532,306	\$149,101,401 \$16,949,107	\$167,491,697 \$13,960,344	\$158,193,199 \$17,775,583	\$167,676,634 \$21,440,330	\$308,859,9 \$20,224,0
	Littleton Adventist Hospital	Centura Health Adventist		234	Urban	\$25,150,727	\$16,420,545	\$14,845,247	\$20,366,623	\$17,760,114	\$41,260,1
	Longmont United Hospital	Centura Health CHI	1 - Boulder	186	Urban				\$11,870,190	\$12,473,642	\$25,860,3
<del>.</del>	Lutheran Medical Center	SCL Health	3 - Denver	362	Urban	\$56,072,590	\$38,646,568	\$36,346,866 \$3,687,204	\$35,812,039 \$6,008,760	\$49,239,635	\$53,384,2
beds)	McKee Medical Center North Colorado Medical Center	Banner Health Banner Health	4 - Ft. Collins 6 - Greeley	115 378	Urban Urban	\$10,736,908 \$91,969,584	\$3,714,807 \$65,243,666	\$13,341,368	\$9,108,942	\$2,874,345 \$12,770,217	\$10,214,4 \$44,243,8
	North Suburban Medical Center	HealthONE	3 - Denver	157	Urban	Charges by system	until 2019				\$134,776,0
e و	Parker Adventist Hospital Parkview Medical Center	Centura Health Adventist	3 - Denver 7 - Pueblo	170 350	Urban Urban	\$28,370,812 \$30,952,420	\$22,308,894 \$18,757,466	\$20,752,513 \$19,464,920	\$25,316,557 \$22,220,425	\$27,184,421 \$27,956,806	\$39,200,0 \$32,052,6
ĕ	Penrose-St. Francis Health Services	Centura Health CHI	2 - Colorado Springs			\$43,264,624	\$30,290,365	\$27,394,302	\$44,075,723	\$42,059,988	\$66,098,
E	Platte Valley Medical Center	SCL Health	3 - Denver	98	Urban	\$17,164,097	\$14,653,235	\$15,992,786	\$18,696,372	\$16,878,673	\$19,492,3
Ъ	Porter Adventist Hospital Prosbutorian (St. Luko's Modical Contor	Centura Health Adventist HealthONE	3 - Denver 3 - Denver	368 680	Urban	\$24,785,946	\$14,766,541	\$13,547,020	\$19,106,346	\$19,847,708	\$39,298, \$160,322,
(91	Presbyterian/St. Luke's Medical Center Rose Medical Center	HealthONE	3 - Denver 3 - Denver	402		Charges by system Charges by system					\$160,322,0 \$141,592,0
<u> </u>	Sky Ridge Medical Center	HealthONE	3 - Denver	284	Urban	Charges by system	until 2019				\$89,368,
Large	St. Anthony Hospital	Centura Health CHI	3 - Denver	237	Urban	\$61,776,472	\$36,676,130	\$36,825,871	\$47,567,767	\$44,768,726	\$61,241,
ā	St. Anthony North Health Campus St. Joseph Hospital	Centura Health CHI SCL Health	3 - Denver 3 - Denver	100 400	Urban Urban	\$40,381,125 \$105,055,661	\$21,080,419 \$100,485,222	\$20,680,093 \$84,979,565	\$24,996,587 \$100,115,271	\$26,418,161 \$106,719,280	\$43,450, \$119,199,
	St. Mary-Corwin Medical Center	Centura Health CHI	7 - Pueblo	408	Urban	\$8,666,465	\$4,875,038	\$4,390,065	\$7,055,791	\$8,092,930	\$12,276,
	St. Mary's Hospital & Medical Center, Inc.	SCL Health	5 - Grand Junction		Urban	\$31,299,216	\$31,660,257	\$37,088,748	\$38,774,257	\$42,637,155	\$37,715,
	Swedish Medical Center The Medical Center of Aurora	HealthONE HealthONE	3 - Denver 3 - Denver	408 346		Charges by system Charges by system					\$151,596, \$199,674,
	UCHealth Medical Center of the Rockies	UCHealth	4 - Ft. Collins	174	Urban	\$49,309,875	\$28,620,535	\$30,021,588	\$28,699,137	\$37,087,369	\$35,620,3
	UCHealth Memorial Hospital Central	UCHealth	2 - Colorado Springs			\$149,323,288	\$68,413,507	\$70,932,011	\$78,712,576	\$100,104,610	\$99,288,
	UCHealth Poudre Valley Hospital UCHealth University of Colorado Hospital	UCHealth UCHealth	4 - Ft. Collins 3 - Denver	255 699		\$56,961,651 \$312,774,919	\$32,151,466 \$175,632,067	\$30,630,141 \$171,814,828	\$32,643,168 \$198,928,246	\$36,930,275 \$219,089,590	\$35,159, \$202,833,
	Children's Hospital Colorado Springs	Children's Hospital CO	2 - Colorado Springs	99		Opened 5/28/2019	)				\$3,658,
	HealthONE System (Charges by system until 2019			2277		\$486,093,000	\$557,160,002	\$573,825,000	\$665,713,000	\$786,043,000	\$877,328,
	Subtotal: Same-Store Subtotal			9578 9863		\$1,841,834,656 \$1,841,834,656		\$1,450,837,258 \$1,450,837,258	\$1,664,832,829 \$1,676,703,018	\$1,888,175,245 \$1,900,648,887	
	Jubrordt										
	Total: Same-Store			10560		\$1,958,820,502	\$1,587,539,816	\$1,558,780,597	\$1,791,105,786	\$2,020,069,811	S2,439,176

## Total Charges Total

Open Surgical Negation         0         - Versit         0         Nome         Nome<	ize	Hospital	System	DOI	Beds		2014	2015	2016	2017	2018	2019
Nome         Nome <th< th=""><th></th><th>Animas Surgical Hospital</th><th></th><th>-</th><th></th><th></th><th></th><th></th><th></th><th></th><th></th><th>\$119,766,6</th></th<>		Animas Surgical Hospital		-								\$119,766,6
Control         Control <t< td=""><td></td><td></td><td><b>D</b></td><td></td><td></td><td></td><td>0 1 1 2 20 10 15</td><td></td><td>674 774 405</td><td>602 405 024</td><td>605 405 004</td><td>\$139,410,4</td></t<>			<b>D</b>				0 1 1 2 20 10 15		674 774 405	602 405 024	605 405 004	\$139,410,4
Control         Control <t< td=""><td></td><td></td><td>Banner Health</td><td></td><td></td><td></td><td>Opened 4/3/2015</td><td>\$66 439 529</td><td></td><td></td><td></td><td>\$108,728,0 \$106,376,7</td></t<>			Banner Health				Opened 4/3/2015	\$66 439 529				\$108,728,0 \$106,376,7
Bits         American         American         American         American         Statustic         Statust	ŝ	East Morgan County Hospital	Banner Health	8 - East		CAH	\$43,851,716	\$46,349,106	\$49,154,162	\$54,652,472	\$59,022,267	\$58,297,9
Open Texts         Ends         S         Col         SX-06-110         SX-06-120	ŝ											\$91,195,5
Open Tork the black in Example the black (cher in the black in the second sec	Ž											\$114,108,1 \$97,201,2
Open Tool         Disk	ō						\$17,255,710		\$8,104,016			\$77,201,2
Componently logical         B         End         13         Cold         523,853,000         516,400,812         S24,400,400           Netroit allocation         V         Vest         20         Cold         523,853,000         516,400,812         516,400,812         516,400,812         500,802         516,400,812         500,802         516,400,812         500,802         516,400,812         500,802         516,400,812         500,802         516,400,812         500,802         516,802,802	е С	Heart of the Rockies Regional Medical Center					\$83,451,110				\$150,798,451	\$163,073,1
Conto         Conto <th< td=""><td>e e</td><td></td><td></td><td></td><td></td><td></td><td>\$17 219 926</td><td>\$17 799 890</td><td>\$17 078 746</td><td>\$16 108 148</td><td>\$16 466 820</td><td>\$7,419,6</td></th<>	e e						\$17 219 926	\$17 799 890	\$17 078 746	\$16 108 148	\$16 466 820	\$7,419,6
Composition         Bits         Bits         Composition         Status         S	2						\$17,217,720	\$17,777,070	\$17,070,740	\$10,100,140	\$10,400,020	\$28,642,8
Unit         Name         Dis         Cali         Unit         Unit <thu< td=""><td>2</td><td>Melissa Memorial Hospital</td><td></td><td></td><td></td><td></td><td>\$12,463,192</td><td>\$13,450,080</td><td>\$14,436,812</td><td></td><td>\$24,180,240</td><td>\$25,525,9</td></thu<>	2	Melissa Memorial Hospital					\$12,463,192	\$13,450,080	\$14,436,812		\$24,180,240	\$25,525,9
Open Working Control         6         Early         2         Cold         30.0000         50.00000         50.00000         50.00000         50.00000         50.00000000000000000000	E											
Open Working Control         6         Early         2         Cold         30.0000         50.00000         50.00000         50.00000         50.00000         50.00000000000000000000	Ĕ						\$61,939,841	\$65,949,832	\$68,052,686	\$75,676,459	\$80,853,023	\$81,660,2
Open Direct Honora         Protect	2	Pagosa Springs Medical Center										\$61,769,2
Bit Service Common Haspital Burnet:         Immunol Procession         Service Common Haspital         Service	Ë						\$7,587,049	\$8,765,885	\$9.001.937	\$8,136,842	\$8,112,804	\$49,403,4
Bit Service Common Haspital Burnet:         Immunol Procession         Service Common Haspital         Service	2											\$42,376,5
Bit Service Common Haspital Burnet:         Immunol Procession         Service Common Haspital         Service	ğ		San Luis Valley									\$17,090,9
98         95<	Ĕ											\$18,802,1 \$23,865,5
Bit Service Common Haspital Burnet:         Immunol Procession         Service Common Haspital         Service	SS	Southwest Health System, Inc.					\$17,077,112	\$20,020,200	\$21,511,657	\$20, 100,070		
Bit Service Common Haspital Burnet:         Immunol Procession         Service Common Haspital         Service		Spanish Peaks Regional Health Center	Conturn Health Cill				\$140.377.034	6172 (02.021	6100 (04 700			\$22,594,2
Cleartic Para         Cleartic Para         Cleartic Para         State         State <t< td=""><td></td><td></td><td>Centura Health CHI</td><td></td><td></td><td></td><td></td><td></td><td></td><td></td><td></td><td>\$234,537,6 \$13,989,9</td></t<>			Centura Health CHI									\$234,537,6 \$13,989,9
Close the Piers Piers Reside (not legge table)         Close tab Piers         State Close tab	Ň	Sterling Regional MedCenter	Banner Health	8 - East	25	Rural	\$90,726,680				\$119,469,067	\$120,259,3
Verty         Commonial Control Moniphila         8 - Exit         25         CAM         55,000.571         25,428.078         54,48.0.78         54,48.0.78         54,48.0.78         54,48.0.78         54,48.0.78         54,48.0.78         55,00.8.5.00           Bittagiai State State         0         - Exit         0         - CAM         55,00.5.71         557,40.5.13         54,44.0.05         551,44.400         551,44.400         551,44.407         560         550,00.5.00         551,44.400         551,44.407         560         550,00.5.00         551,44.407         560         550,00.5.01         551,44.400         551,44.407         560         550,00.5.01         551,44.407         560,00.5.01         551,44.407         560,00.5.01         551,44.407         560,00.5.01         551,44.407         560,00.5.01         551,44.407         560,00.5.01         551,44.407         560,00.5.01         551,44.407         560,00.5.01         551,552,00.5.01         551,552,00.5.01         551,552,00.5.01         551,552,00.5.01         551,552,00.5.01         551,552,00.5,522         551,552,00.5,522         551,552,00.5,522         551,552,00.5,522         551,552,00.5,522         551,252,552,00         551,552,00,522         551,252,552,00         551,252,552,00         551,252,552,00         551,252,552,00         551,252,524,524         551,252,552,522	S	UCHealth Grandview Hospital					Opened 1/1/2017				\$125,898,781	\$150,909,2
Unsame         Bit - East         16         Cut <sup>+</sup> 51,79/11/2         520,70/50,700         527,70/5			UCHealth				\$5.020.517	\$4,830,178	\$4,420,535	\$4.878.120		\$49,597,5 \$6,914,9
Unu Burtick Heightal         8 - East         15         CAP           Statutal: Some Store         272         572.456.00         578.256.00         598.159.00         591.097.100         15.027.400.09           Statutal: Some Store         272         574.455.00         578.256.00         598.159.00         595.1697.300         15.027.400.09         595.00.022         597.059.15         595.00.027.00         595.00.027.00         595.00.027.00         595.00.027.00         597.059.00         597.059.00         597.059.00         597.059.00         597.059.00         597.059.00         597.059.00         597.059.00         597.059.00         597.059.00         597.059.00         597.059.00         597.059.00         597.059.00         597.059.07         597.09.07         597.09         597.09         597.09         597.09         597.09         597.09         597.09         597.09         597.09 <td></td> <td>Wray Community District Hospital</td> <td></td> <td>8 - East</td> <td>16</td> <td>CAH*</td> <td></td> <td></td> <td></td> <td></td> <td></td> <td>\$36,187,7</td>		Wray Community District Hospital		8 - East	16	CAH*						\$36,187,7
Subtrail         T27         T2				8 - East		CAH*						
Open Control         0         - East         55         CAH         577,054,191         538,421,05         584,												\$1,119,561,0 \$1,989,705,
Calls Rock Adventist Rogital         Centure Health Adventist 3 - Denver         Stat         Ditals 201,98,912,127         Stat, 202,13,147         Stat, 538         Stat, 253,002,222           Coloradia Plane Medical Center         S         Centure Medical Center         S         Centure Medical Center         Stat, 253,002,223         Stat, 253,007,223         Stat, 253,007,230         Stat, 2				8 - East		CAH						\$83,540,8
Open Torizone Memorial Incipital         Control Function         Derivative Meath         Control Function         Derivative Meath         Derivative Meath <thde< td=""><td>_</td><td>Castle Rock Adventist Hospital</td><td>Centura Health Adventist</td><td></td><td></td><td></td><td></td><td></td><td></td><td></td><td></td><td>\$501,413,3</td></thde<>	_	Castle Rock Adventist Hospital	Centura Health Adventist									\$501,413,3
Open Torizone Memorial Incipital         Control Function         Derivative Meath         Control Function         Derivative Meath         Derivative Meath <thde< td=""><td>ŝ</td><td></td><td></td><td></td><td></td><td></td><td>\$132,312,579</td><td>\$136,042,749</td><td>\$148,404,999</td><td>\$151,083,998</td><td>\$147,358,999</td><td>\$132,378,4</td></thde<>	ŝ						\$132,312,579	\$136,042,749	\$148,404,999	\$151,083,998	\$147,358,999	\$132,378,4
Open Particle         Control Mathematics         Processing Stratum         Description         Description <thdescription< th="">         Description         <thdescrip< td=""><td>ĕ</td><td></td><td></td><td></td><td></td><td></td><td>\$137,456,457</td><td>\$150,697,587</td><td>\$160.048.238</td><td>\$176,892,735</td><td>\$191,841,739</td><td>\$535,454,7 \$206,652,3</td></thdescrip<></thdescription<>	ĕ						\$137,456,457	\$150,697,587	\$160.048.238	\$176,892,735	\$191,841,739	\$535,454,7 \$206,652,3
Bit Lub Yalley Health Regional Medical Center         San Lub Yalley Medical Center         Stat Stat Stat Stat Stat Stat Stat Stat		Mercy Regional Medical Center	Centura Health CHI	9 - West	82	Rural						\$733,119,8
End         San Luis Valley Media Center         San Luis Valley Media Valley         San Luis Valley Valle	ĕ.						\$14E 200 706	C161 004 749	6240 902 020	¢220,220,222	6337 959 334	\$327,760,4 \$254,723,7
End         San Luis Valley Media Center         San Luis Valley Media Valley         San Luis Valley Valle	ģ		Centura Health CHI									\$372,379,0
Vall Health Hospital         9 - West         38         Rural         S213,718,782         S243,023,162         S242,215,225         S291,971,956           Valley We hospital         9 - West         78         Rural         S211,077,780         S741,445,20         S443,023,162         S20,007,781,247         S24,002,716,782         S27,700,01,42         S20,060,778         S24,002,716,782         S27,700,01,42         S20,002,778,755         S21,002,718         S27,700,01,42         S20,002,778,755         S20,003,478,24         S20,002,771,975         S24,402,718,28         S27,700,01,42         S20,002,778,575         S20,003,478,24         S20,002,771,975         S24,402,714,95         S12,727,358         S27,779,575         S20,259,272         S21,717,955         S21,779,456,44         S22,771,758         S21,779,457,445         S22,771,975         S20,872,752         S22,872,7152         S22,827,128,236         S23,856,441           Denver         Avarta Aventist Hospital         Centura Health Adventist         1-Boulder         S11,84,413,576         S1,252,386,448         S1,337,348,020         S1,352,46,313         S1,46,413,576           Lingterin Aventist Hospital         Centura Health Adventist         1-Boulder         S10         S1,357,605,151         S1,357,605,151         S1,357,605,151         S1,357,605,151         S1,352,606,173         S22,356,200,370		Pioneers Medical Center		9 - West	40	CAH*	\$15,507,610	\$16,608,279	\$24,343,953	\$24,245,770	\$18,736,047	\$30,479,8
Vall Health Hospital         9 - West         58         Rural         S213,718,782         S243,023,162         S242,215,225         S291,971,956           Valley Wendspital         9 - West         78         Rural         S311,77,780         S741,445,02         S443,023,162         S423,023,162         S423,047,524         S3,046,07,524         S3,046,07,524         S3,046,07,524         S3,046,07,524         S3,047,557         S3,365,067,364         S3,047,557         S3,04,01,521         S444,882,344         S343,475,58         S3,04,01,521         S444,882,344         S343,475,58         S3,04,01,521         S444,882,344         S444,882,344         S444,882,344         S444,882,344         S444,882,344         S444,882,344         S443,57,55         S2,056,512,977         S4,42,57,158         S5,26,512,977         S4,26,313,86,644         S1,373,486,002         S1,373,466,302         S1,382,466,314         S1,384,64,413,576         S1,373,486,002         S1,357,663,513,577,55         S5,058,512,977         S2,82,56,246,373         S1,373,486,002         S1,357,663,513,577,55         S44,375,564         S1,357,663,513,577,555         S5,662,153         S1,373,486,002         S1,357,663,513,577,55         S5,058,512,977         S2,82,66,313         S1,46,414,576         S1,457,443,413,576         S1,357,663,513,517,663,513,517,663,513,517,663,513,517,663,513,517,664,513,5136,664,513         S1,464,444,444,444,444,444,44	<u>E</u>											\$205,730,4
Vall Health Hospital         9 - West         58         Rural         S213,718,782         S243,023,162         S242,215,225         S291,971,956           Valley Wendspital         9 - West         78         Rural         S311,77,780         S741,445,02         S443,023,162         S423,023,162         S423,047,524         S3,046,07,524         S3,046,07,524         S3,046,07,524         S3,046,07,524         S3,047,557         S3,365,067,364         S3,047,557         S3,04,01,521         S444,882,344         S343,475,58         S3,04,01,521         S444,882,344         S343,475,58         S3,04,01,521         S444,882,344         S444,882,344         S444,882,344         S444,882,344         S444,882,344         S444,882,344         S443,57,55         S2,056,512,977         S4,42,57,158         S5,26,512,977         S4,26,313,86,644         S1,373,486,002         S1,373,466,302         S1,382,466,314         S1,384,64,413,576         S1,373,486,002         S1,357,663,513,577,55         S5,058,512,977         S2,82,56,246,373         S1,373,486,002         S1,357,663,513,577,55         S44,375,564         S1,357,663,513,577,555         S5,662,153         S1,373,486,002         S1,357,663,513,577,55         S5,058,512,977         S2,82,66,313         S1,46,414,576         S1,457,443,413,576         S1,357,663,513,517,663,513,517,663,513,517,663,513,517,663,513,517,664,513,5136,664,513         S1,464,444,444,444,444,444,44	Ę							\$130,739,164	\$177,033,435	\$213,719,749		\$293,822,8 \$88,157,8
Vall Health Hospital         9 - West         58         Rural         S213,718,782         S243,023,162         S242,215,225         S291,971,956           Valley Wendspital         9 - West         78         Rural         S311,77,780         S741,445,02         S443,023,162         S423,023,162         S423,047,524         S3,046,07,524         S3,046,07,524         S3,046,07,524         S3,046,07,524         S3,047,557         S3,365,067,364         S3,047,557         S3,04,01,521         S444,882,344         S343,475,58         S3,04,01,521         S444,882,344         S343,475,58         S3,04,01,521         S444,882,344         S444,882,344         S444,882,344         S444,882,344         S444,882,344         S444,882,344         S443,57,55         S2,056,512,977         S4,42,57,158         S5,26,512,977         S4,26,313,86,644         S1,373,486,002         S1,373,466,302         S1,382,466,314         S1,384,64,413,576         S1,373,486,002         S1,357,663,513,577,55         S5,058,512,977         S2,82,56,246,373         S1,373,486,002         S1,357,663,513,577,55         S44,375,564         S1,357,663,513,577,555         S5,662,153         S1,373,486,002         S1,357,663,513,577,55         S5,058,512,977         S2,82,66,313         S1,46,414,576         S1,457,443,413,576         S1,357,663,513,517,663,513,517,663,513,517,663,513,517,663,513,517,664,513,5136,664,513         S1,464,444,444,444,444,444,44	ě	UCHealth Longs Peak Hospital	UCHealth	6 - Greeley	51	Urban					\$206,001,667	\$385,221,5
Valley Vew Hospital         9 - West         78         Valley Vew Hospital         5463,047,324         5463,047,324           Subtotal         -         645         52,100,751,977         52,410,273,38         52,779,00,341         53,069,037,96         53,389,602,980           Avista Adventist Hospital         Centura Health Adventiti         1- Boulder         114         Urban         51,312,826,649         51,223,982,704         51,402,7419,58         51,527,217,594         51,838,646,441           Children's Hospital         Contral Health Adventiti         1- Boulder         147         Urban         51,712,826,664         51,527,927,904         51,827,871,985         52,728,918,662         52,705,512,977         52,421,837,875,758         52,058,906,727         52,113,879,042         52,282,873,7125         52,422,103,81,561         51,747,845,845         51,727,815,845         51,727,815,845         51,727,815,845         51,727,815,845         51,727,815,845         51,727,817,845         52,728,8464         51,728,974,974         51,747,846,815         51,898,949,816         51,727,817,815         51,727,815,845         51,727,817,845         52,728,8454         51,727,817,845         52,728,8454         51,727,917,845         52,728,8454         51,729,737,845         51,727,917,845         51,727,917,845         51,727,917,815         51,727,917,815         51,727,817,	Σ		UCHealth				¢220 749 792	6241 207 009	6242 022 462	6242 245 225		\$164,614,4
Subtotal:         Subtota:												\$329,124,6 \$511,464,2
Avista Adventist Hospital         Centura Health Adventist         1         Boulder         114         Urban         5139,821,777         5340,488,823         583,847,587         540,347,159         541,823,465,444           Boulder         160         Urban         51,128,426,449         51,823,426,748         52,183,82,748         52,183,82,748         52,282,387,777         5340,348,223         523,882,748         52,282,375,777         52,282,375,777         52,282,375,777         52,282,375,777         52,282,375,777         52,282,375,775         52,322,378,778         5343,741         531,948,253         51,333,740,020         51,355,746,713         51,349,165,682         51,323,748,704         51,282,346,743         51,349,165,643         51,322,348,704         51,322,348,704         51,322,348,704         51,322,348,704         51,322,345,463,713         51,341,656,823         55,3260,370         51,282,346,443         51,323,82,370         51,323,82,370         51,323,82,370         51,323,82,370         51,323,82,370         51,323,82,370         51,323,82,370         51,323,82,370         51,323,82,370         51,323,82,370         51,323,82,370         51,323,82,370         51,323,82,370         51,323,82,370         51,323,82,370         51,323,82,370         51,323,82,370         51,333,417         53,1126,533,563         53,326,320         51,323,560,471         51,333,6469							\$2,100,751,977	\$2,410,257,383	\$2,779,030,412	\$3,069,395,756	\$3,396,602,968	\$3,654,829,6
Boulder         1         Boulder         1         Boulder         1         Boulder         1         Boulder         51,323,422,04         51,402,741,958         51,527,213,594         51,527,213,594         51,527,213,594         51,527,213,594         51,527,213,594         51,527,213,594         51,527,213,594         51,527,213,594         51,527,213,594         51,527,213,594         51,527,213,594         51,527,213,594         51,527,213,594         51,527,213,594         51,227,213,594         51,277         51,527,513,564         51,327,346,504         51,327,346,504         51,327,346,504         51,327,346,514         51,327,346,514         51,327,346,31         51,334,405,582         52,323,520,370         51,327,346,514         51,327,46,514         51,327,46,514         51,327,46,514         51,327,46,514         51,334,405,522         52,52,325         52,037,202         51,71,444,500         51,352,464,417         51,327,46,514         51,327,46,514         51,327,46,514         51,327,46,514         51,327,46,514         51,327,46,514         51,327,46,517         51,706,407,132         51,71,444,500         51,727,52,615         51,727,52,615         51,729,707,114         51,706,407,132         51,737,60,491,410         51,727,52,615         51,729,707,114         51,706,407,132         51,737,60,491,410         51,729,707,114         51,729,707,114         51,729,707,114			C									\$5,160,699,8
Children's Hospital Colorado         Children's Hospital CO         3 - Derwer         45         Urban         52,127,945,044         52,222,178,563         52,828,318,626         52,828,77,125         52,828,027         52,128,27,125         52,228,71,255         52,228,71,255         52,228,71,255         52,228,71,255         52,228,71,255         52,228,71,255         52,228,71,255         52,228,71,255         52,228,71,255         52,223,247,135         51,137,379,045         51,373,789,052         51,373,789,052         51,373,789,052         51,373,789,052         51,373,789,051         51,373,789,051         51,373,789,764         51,373,348,005         55,555,203,370           Lutheran Medical Center         Banner Health         6 - Greeley         378         Urban         51,315,700,591         51,303,042,07         51,169,055,565         51,129,071,114           North Colorado Medical Center         Banner Health         6 - Greeley         378         Urban         5789,01,481         593,003,732         51,129,073,114         51,129,073,114           North Suburban Medical Center         Banner Health Adventit         3 - Derwer         170         Urban         5789,201,481         593,203,773         51,129,073,114           North Suburban Medical Center         Banner Health Adventit         3 - Derwer         170         Urban         5789,201,483,873 <td></td> <td></td> <td>Centura Health Adventist</td> <td></td> <td></td> <td></td> <td></td> <td></td> <td></td> <td></td> <td></td> <td>\$625,015,4 \$1,687,959,4</td>			Centura Health Adventist									\$625,015,4 \$1,687,959,4
Good Samartan Medical Center         SCL Health         1 = boulder         224         Urban         51, 184, 413, 576         51, 223, 386, 648         51, 337, 348, 020         51, 426, 324, 671.3         51, 491, 406, 032           Lutter on Adventit Hospital         Centura Health Adventit         3 - Denver         120         Viban         51, 335, 270, 391         51, 352, 326, 383, 356         5563, 260, 370           McKee Medical Center         Banner Health         4 - Ft. Collins         115         Urban         53, 48, 476, 247         5363, 004, 207         53, 174, 484, 500         51, 726, 364         51, 720, 370, 105         51, 720, 370, 105         51, 720, 370, 105         51, 720, 370, 105         51, 720, 370, 105         51, 720, 370, 105         51, 720, 370, 105         51, 720, 737, 114         51, 720, 737, 114         51, 720, 737, 114         51, 720, 737, 114         51, 720, 737, 114         51, 720, 737, 114         51, 720, 737, 714         51, 720, 737, 714         51, 720, 737, 714         51, 720, 737, 714         51, 720, 737, 714         51, 720, 737, 714         51, 720, 737, 714         51, 720, 737, 714         51, 720, 737, 714         51, 720, 737, 714         51, 720, 737, 714         51, 720, 737, 714         51, 720, 737, 714         51, 720, 737, 714         51, 720, 737, 714         51, 720, 737, 714         51, 720, 737, 714         51, 720, 737, 721, 720, 737, 717, 720, 727, 531, 714 <td< td=""><td></td><td></td><td>Children's Hospital CO</td><td></td><td></td><td></td><td></td><td>\$2,227,178,563</td><td></td><td></td><td></td><td>\$3,004,329,2</td></td<>			Children's Hospital CO					\$2,227,178,563				\$3,004,329,2
Utilized n.dventist Hospital         Centura Health Adventist 3 - Denver         231         Urban         \$1,088,237,918         \$1,218,937,634         \$1,228,237,634         \$1,228,237,634         \$1,228,237,634         \$1,228,237,634         \$1,228,237,634         \$1,238,237,614         \$1,218,237,544         \$1,218,237,544         \$1,218,237,544         \$1,218,237,544         \$1,218,237,544         \$1,218,237,544         \$1,218,237,544         \$1,218,237,544         \$1,218,237,544         \$1,218,237,544         \$1,218,237,544         \$1,218,237,544         \$1,218,237,118         \$371,113,335         \$531,228,257,228         \$1,179,778,546         \$1,129,737,556         \$1,128,737,556         \$1,128,737,556         \$1,128,737,556         \$1,218,237,718         \$1,218,237,718         \$1,218,237,718         \$1,228,450,373         \$2,27,446,197,445         \$3,181,407,323         \$1,315,556,457,457         \$3,31,141,208         \$3,448,420,333 <td></td> <td></td> <td>661 H H</td> <td></td> <td></td> <td></td> <td></td> <td></td> <td></td> <td></td> <td></td> <td>\$2,668,611,2</td>			661 H H									\$2,668,611,2
Congmont United Hospital         Centura Health CHI         1 - Boulder         186         Urban         57.37,66,21,53         5640,358,356         5635,260,370           Cuber Medical Center         Banner Health         4 - Ft. Collins         115         Urban         51,315,700,578         51,350,348,547         51,350,348,547         51,350,348,547         51,350,348,547         51,350,348,547         51,350,348,547         51,350,348,547         51,350,348,547         51,350,348,547         51,350,348,547         51,350,348,547         51,350,348,547         51,106,255,565         51,129,073,114           North Stuburban Medical Center         Health Adventist         3 - Denver         170         Urban         5789,201,481         5934,038,77         51,066,073,532         51,135,305,596         51,238,608,728           Parker Medical Center         Centura Health H         2 - Colorado Spring         522         Urban         51,363,649,795         51,365,076,873         53,448,40,303         51,418,80,388         51,428,0308         51,428,0308         51,448,40,303         51,448,40,303         51,448,40,303         51,448,40,303         51,448,40,303         51,448,40,303         51,448,40,303         51,448,40,303         51,448,40,303         51,448,40,303         51,448,40,303         51,448,40,303         51,448,40,303         51,448,40,303         51,448,40,303 <td></td> <td>\$1,474,869,4 \$1,492,776,2</td>												\$1,474,869,4 \$1,492,776,2
Notice Medical Center         Banner Health         4 - FL collins         115         Urban         State         Artic         State							\$1,000,257,710	\$1,157,766,661				\$640,938,4
Departer Adventist Hospital         Centura Health Adventist         3 - Denver         170         Urban         578,01,481         5934,038,779         \$1,056,007,552         \$1,135,305,596         \$1,238,408,738           Penrose-St. Francis Health Services         Centura Health CHI         2 - Colorado Springs         522         Urban         \$2,438,31,562         \$22,471,700,700         \$1,888,499,947         \$3,887,499,447         \$3,887,499,447         \$3,209,159,28,31           Parter Adventist Hospital         Centura Health Adventist         3 - Denver         368         Urban         \$243,531,562         \$255,511,040         \$296,627,557         \$331,141,08         \$348,420,303         \$348,420,30	<b>a</b>											\$1,812,325,1
Departer Adventist Hospital         Centura Health Adventist         3 - Denver         170         Urban         578,021,481         5934,038,779         \$1,056,007,552         \$1,135,05596         \$1,238,08,738           Parker Adventist Hospital         Centura Health CHI         2 - Colorado Springs         522         Urban         \$2,283,1202         \$2,283,1202         \$2,473,12824         \$1,171,170,0700         \$1,888,499,947         \$2,091,592,831           Parker Adventist Hospital         Centura Health Adventist         3 - Denver         368         Urban         \$2,43,51,562         \$255,511,040         \$296,827,657         \$331,141,08         \$348,420,303         \$3	ő											\$401,904,5 \$1,158,933,0
Departer Adventist Hospital         Centura Health Adventist         3 - Denver         170         Urban         578,01,481         5934,038,779         \$1,056,007,552         \$1,135,305,596         \$1,238,408,738           Penrose-St. Francis Health Services         Centura Health CHI         2 - Colorado Springs         522         Urban         \$2,438,31,562         \$22,471,700,700         \$1,888,499,947         \$3,887,499,447         \$3,887,499,447         \$3,209,159,28,31           Parter Adventist Hospital         Centura Health Adventist         3 - Denver         368         Urban         \$243,531,562         \$255,511,040         \$296,627,557         \$331,141,08         \$348,420,303         \$348,420,30	ă	North Suburban Medical Center	HealthONE	3 - Denver	157	Urban	Charges by system	until 2019				\$1,814,526,0
Practice Valuey medical Center         Submetion         Subm	e U		Centura Health Adventist									\$1,299,144,1
Practice Valuey medical Center         Submetion         Subm	ē		Centura Health CHI									\$2,276,650, \$3,463,257,8
Presbyterian/SL Luke's Medical Center         HealthONE         3 - Derwer         680         Urban         Charges by system until 2019           St         Anthony North HealthONE         3 - Derwer         402         Urban         Charges by system until 2019           St         Anthony North Health Center         HealthONE         3 - Derwer         224         Urban         Charges by system until 2019           St         Anthony North Health Campus         Centura Health CHI         3 - Derwer         237         Urban         S1,570,043,281         S1,737,952,615         S1,839,044,182         S1,896,059,640         S1,889,690,082           St.         Anthony North Health Chargus         Centura Health CHI         3 - Derwer         400         Urban         S1,677,043,281         S1,737,952,615         S1,839,044,182         S1,896,059,640         S1,889,690,082           St.         Joseph Hospital         Centura Health CHI         3 - Derwer         400         Urban         S1,033,056,050         S2,2460,666,697         S2,515,305,192           St.         Mary-Convin Medical Center         Centura Health CHI         5 - Derwer         400         Urban         S1,023,956,931         S1,066,560.801         S1,119,50.092         S1,227,746,939           St.         Mary-Convin Medical Center         HealthONE												\$373,933,1
Rose Medical Center         HealthONE         3 - Derwer         400         Urban Charges by system until 2019           With an Charges by system until 2019         Urban Charges by system until 2019           Up St. Anthony Morth Health Campus         Centura Health CHI         3 - Derwer         231         Urban Charges by system until 2019           St. Anthony North Health Campus         Centura Health CHI         3 - Derwer         237         Urban S1,567,043,281         \$1,737,952,615         \$1,839,044,182         \$1,889,609,640         \$1,889,690,682           St. Anthony North Health Campus         Centura Health CHI         3 - Derwer         400         Urban S1,893,332,172         \$507,564,033         \$527,746,615         \$2,840,666,972         \$52,515,192         \$577,631,904         \$529,827,522,920         \$887,666,942         \$2,858,513,104           St. Mary-Convin Medical Center         HealthONE         3 - Derwer         400         Urban Charges by system until 2019         \$1,006,596,801         \$1,119,850,092         \$1,202,409,66,973         \$1,207,469,593         \$1,202,409,664,973         \$1,202,409,664,973         \$1,202,409,664,973         \$1,202,409,664,973         \$1,202,409,664,973         \$1,202,409,664,973         \$1,202,409,664,973         \$1,202,409,664,973         \$1,202,409,664,973         \$1,202,409,664,973         \$1,202,409,664,974         \$3,333,217         \$1,119,850,997 <td>р –</td> <td></td> <td></td> <td></td> <td></td> <td></td> <td></td> <td></td> <td>\$1,365,036,820</td> <td>\$1,408,850,838</td> <td>\$1,418,000,282</td> <td>\$1,405,565,2</td>	р –								\$1,365,036,820	\$1,408,850,838	\$1,418,000,282	\$1,405,565,2
Bit         Anthony Hospital         Centura Health CHI         3 - Deriver         237         Urban         \$1,567,043,281         \$1,737,952,615         \$1,890,04,182         \$1,890,04,182         \$1,890,04,182         \$1,890,04,182         \$1,890,04,182         \$1,890,04,182         \$1,890,04,182         \$1,890,04,182         \$1,890,04,182         \$1,890,04,182         \$1,890,04,182         \$1,890,04,182         \$1,890,04,182         \$1,890,04,182         \$51,890,044,182         \$51,890,040         \$51,890,040         \$51,890,040         \$51,890,040         \$51,890,040         \$51,890,040         \$51,890,040         \$51,890,040         \$51,890,040,050         \$577,631,030         \$557,644,176         \$5691,875,239         \$577,631,920         \$52,746,615         \$2,400,666,972         \$2,515,150,132         \$51,040,766,952         \$577,631,004         \$829,553,440         \$597,751         \$1,020,960,002         \$1,020,960,002         \$51,020,903,77,760,939         \$51,020,400,737         \$1,210,904,002         \$1,220,400,66,972         \$538,77,64,939         \$51,041,746,7633         \$2,147,461,641         \$2,027,496,515         \$1,202,009,737         \$1,202,009,737         \$1,202,009,737         \$1,202,009,737         \$1,202,009,737         \$1,202,009,737         \$1,202,009,737         \$1,202,009,737         \$1,202,009,737         \$1,202,009,737         \$1,202,009,7154,641         \$1,424,626,583      U	5											\$3,550,513,0 \$2,400,168,0
Bit         St. Anthony North Health Campus         Centura Health CHI         3 - Denver         237         Urban         \$1,567,043,281         \$1,737,952,615         \$1,839,041,82         \$1,896,099,640         \$1,879,090,022           St. Anthony North Health Campus         Centura Health CHI         3 - Denver         100         Urban         \$516,788,909         \$607,536,033         \$567,644,176         \$691,875,239         \$779,937,032,032           St. Mary-Convin Medical Center         Centura Health CHI         7 - Pueblo         408         Urban         \$1,189,332,127         \$2,000,242,353         \$2,222,748,651         \$2,460,666,697         \$2,515,50,192           St. Mary-Convin Medical Center         Centura Health CHI         7 - Pueblo         408         Urban         \$1,023,959,213         \$1,066,68,081         \$1,119,850,092         \$1,202,409,737 </td <td>5</td> <td></td> <td>\$3,756,462,0</td>	5											\$3,756,462,0
St. Mary-Corwin Medical Center       Centura Health CHI       7 - Pueblo       408       Urban       \$7/7,631,004       \$829,252,20       \$887,666,942       \$587,764,939       \$51,243,950,092       \$51,242,626,953       \$11,19,800       \$51,202,409,737       \$1,262,659,393       \$10,203,597,342,917       \$51,204,804,026       \$1,424,626,583         UCHealth Medical Center of the Rockies       UCHealth       4 - Ft. Collins       \$51       Urban       \$2,407,467,633       \$2,187,854,938       \$2,507,154,642       \$3,051,971,728       \$3,055,321         UCHealth Moerical Center of the Rockies       UCHealth       4 - Ft. Collins       \$55       Urban       \$1,033,683,856       \$1,173,303,003       \$1,304,948,472       \$1,753,342,917       \$1,705,691,51,217       \$3,051,971,728       \$3,051,971,728       \$3,051,971,728       \$3,051,971,728       \$3,	В С	St. Anthony Hospital	Centura Health CHI	3 - Denver	237	Urban	\$1,567,043,281	\$1,737,952,615				\$1,999,068,0
St. Mary-Comm Medical Center       Centural Health CHI       7 - Pueblo       408       Urban       5/10,768,992       5/27,631,004       5827,966,912       \$1,203,959,203       \$1,066,952       \$5/27,631,004       \$827,963,104       \$5827,966,913       \$1,109,950,092       \$1,023,959,903       \$1,023,959,903       \$1,026,959,013       \$1,109,950,092       \$1,202,409,737	a											\$946,286, \$2,721,733,
St. Mary's Hospital & Medical Center, Inc.         SCL Health         5 - Grand Junction         346         Urban         51,023,956,931         51,066,596,801         51,119,850,092         51,202,409,737         51,267,746,939           Swedish Medical Center of Aurora         HealthONE         3 - Denver         36         Urban         Charges by system until 2019         51         51,202,409,737         51,267,746,939           UCHealth Medical Center of Aurora         HealthONE         3 - Denver         36         Urban         Charges by system until 2019         51,202,409,737         51,240,804,026         51,424,626,833           UCHealth Memorial Hospital Center of the Rockies         UCHealth         2 - Colorado Springs         553         Urban         52,047,467,633         52,187,854,938         52,607,154,642         53,058,387,899           UCHealth Poudre Valley Hospital         UCHealth         4 - Ft. Collins         255         Urban         51,058,386         51,173,930,003         51,304,984,712         51,705,519,712         51,705,519,712         51,705,519,712         51,705,519,712         51,705,519,712         51,705,519,712         51,705,519,712         51,705,519,712         51,705,519,712         51,705,751,700         51,740,62,80,00         51,851,71,705,699         56,610,543,746         56,610,543,746         56,610,543,746         56,610,543,746					408	Urban	\$710,768,952	\$757,631,004			\$858,513,104	\$2,721,733,: \$679,774,:
The Medical Center of Aurora         HealthONE         3 - Denver         346         Urban         Charges by system until 2019         51,240,804,005         51,240,804,005         51,444,626,583           UCHealth Medical Center of the fookies         UCHealth         4 - Ft. Collins         174         Urban         \$869,954,461         \$907,281,519         \$1,033,317,550         \$1,240,804,002         \$1,424,626,583           UCHealth Memoral Hospital Central         UCHealth         2 - Colorado Springs         553         Urban         \$2,047,467,633         \$2,187,854,938         \$2,067,154,642         \$3,051,971,728         \$3,658,383,769           UCHealth Memoral Hospital         UCHealth         4 - Ft. Collins         255         Urban         \$1,053,658,386         \$1,173,90,030         \$1,304,984,712         \$1,573,348,917         \$1,056,651,324           Children's Hospital         UCHealth         3 - Denver         69         Urban         \$2,167,4800         \$1,016,962,004         \$15,465,377,000         \$1,642,406,513           Children's Hospital         UCHealth         3 - Denver         69         Urban         \$2,167,44000         \$15,610,962,004         \$17,406,228,000         \$1,842,101,905         \$2,71,348           Children's Hospital Colorado Springs         Children's Hospital Colorado Springs         \$1,21,617,444,000		St. Mary's Hospital & Medical Center, Inc.	SCL Health	5 - Grand Junction	346	Urban	\$1,023,956,931	\$1,066,596,801				\$1,320,127,0
UCHealth Medical Center of the Rockies         UCHealth         4 - Ft. Collins         174         Urban         569, 554, 461         5997, 281, 519         51, 240, 804, 026         51, 250, 531, 402, 105         51, 240, 804, 026         51, 250, 531, 403, 984, 120         51, 1705, 342, 917         51, 250, 551, 321         UCHealth University of Colorado Hospital         UCHealth Houter Value of Linder Shoppital CO         2 - Colorado Springs         99         Urban         54, 261, 000, 85, 512, 758, 411         55, 811, 795, 699         56, 610, 85, 577, 700         51, 240, 824, 704, 354, 514         55, 811, 795, 699         56, 610, 85, 571, 700         517, 460, 624, 800         51, 460, 45												\$4,764,992,0 \$3,220,604,0
UCHealth Memorial Hospital Central         UCHealth         2 - Colorado Springs         553         Urban         S2,047,47,633         S2,187,854,938         S2,607,154,642         S3,051,971,728         S3,658,383,769           UCHealth Poudre Valley Hospital         UCHealth         4 - Ft. Collins         255         Urban         S1,053,658,386         S1,173,930,000         S1,304,994,712         S1,373,342,917         S1,753,342,917         S1,763,751,744         S1,751,754,948         S1,757,7544         S5,117,975,699         S6,610,543,744         S7,634,571,348         S1,763,741,918         S1,764,747,918         S1,764,747,918         S1,763,741,918         S1,763,741,918         S1,763,741,918,918         S1,763,741,918         S1,763,741,918         S1,763,741,918         S1,763,741,918         S1,764,764,753         S1,764,747,913,743									\$1,093,317,550	\$1,240,804,026		\$1,632,957,0
UCHealth University of Colorado Hospital         UCHealth         3 - Derwer         699         Urban         54,504,008,608         55,127,785,441         55,811,795,699         56,610,543,946         57,834,571,348           Children's Hospital Colorado Springs         Children's Hospital Colorado Springs         Children's Hospital Colorado Springs         512,167,444,000         \$13,601,962,004         \$15,465,377,000         \$17,406,228,000         \$19,623,101,000         \$10,501,962,014         \$10,601,962,004         \$15,465,377,000         \$17,406,228,000         \$19,623,101,000         \$10,501,962,014         \$10,601,962,004         \$15,465,377,000         \$17,406,228,000         \$19,623,101,000         \$10,501,962,014         \$10,501,962,014         \$10,501,962,014         \$10,501,962,014         \$10,501,962,014         \$10,501,962,014         \$10,501,962,014         \$10,501,962,014         \$10,501,962,014         \$10,501,962,014         \$11,401,965,015         \$11,401,965,015         \$11,401,965,015         \$11,401,965,014         \$10,501,982,914,914,914,914,914,914,914,914,914,914		UCHealth Memorial Hospital Central	UCHealth	2 - Colorado Springs	553	Urban	\$2,047,467,633	\$2,187,854,938	\$2,607,154,642	\$3,051,971,728	\$3,658,383,769	\$4,079,634,3
Children's Hospital Colorado Springs         Children's Hospital CO         2 - Colorado Springs         99         Urban Opened 5/28/2019           HealthONE System (Charges by system until 2019) HealthONE         2277         \$12,167,444,000         \$13,601,962,004         \$15,465,377,000         \$17,406,228,000         \$19,623,101,000           Subtotal: Same-Store         9578         \$42,479,365,454         \$46,634,785,209         \$51,589,902,005         \$57,199,134,707         \$63,211,801,965           Subtotal         9803         \$42,479,365,454         \$46,634,785,209         \$51,589,902,005         \$57,199,134,707         \$63,211,801,965           Total: Same-Store         10560         \$45,282,552,435         \$49,827,999,633         \$55,217,466,455         \$61,20,527,854         \$67,655,815,627								\$1,173,930,030			\$1,705,651,321	\$1,837,750,
HealthONE System (Charges by system until 2019) HealthONE         2277         \$12,167,444,000         \$13,601,962,004         \$15,465,377,000         \$17,406,284,000         \$19,423,101,000         \$10,501,962,004         \$15,465,377,000         \$17,406,284,000         \$19,423,101,000         \$10,501,962,004         \$15,465,377,000         \$17,406,284,000         \$19,423,101,000         \$10,501,962,004         \$10,501,962,004         \$10,501,962,004         \$10,501,962,004         \$10,501,962,004         \$10,501,962,004         \$10,501,962,004         \$10,501,962,004         \$10,501,962,004         \$10,501,962,004         \$10,501,962,004         \$10,501,962,004         \$10,501,962,004         \$10,501,962,005         \$57,199,114,07         \$63,211,601,963,503         \$50,317,900,854,518,552,753,943,040,04         \$50,317,900,854,518,552,753,943,040,04         \$50,317,900,854,518,552,753,943,040,04         \$50,317,900,854,518,552,753,943,040,04         \$50,317,900,854,518,552,753,943,93,040,04         \$50,317,900,854,518,552,753,943,93,040,04         \$50,317,900,853,953,943,040,94,953,554,746,953,552,954,943,943,940,94,945,943,943,940,94,945,945,945,945,945,945,945,945,945,								<b>3</b> 3,1 <b>2</b> 3,783,441	\$3,611,793,699	\$0,010,343,946	¢7,034,371,348	\$8,959,463, \$276,463,
Subtotal         9863         \$42,479,365,454         \$46,634,785,290         \$52,168,564,158         \$57,839,493,064         \$63,847,062,335         \$           Total: Same-Store         10560         \$45,282,552,435         \$49,827,999,633         \$55,217,466,455         \$61,220,527,854         \$67,655,815,627         \$		HealthONE System (Charges by system until 2019			2277		\$12,167,444,000	\$13,601,962,004				\$19,507,265,0
Total: Same-Store 10560 \$45,282,552,435 \$49,827,999,633 \$55,217,466,455 \$61,220,527,854 \$67,655,815,627 \$									\$51,589,902,005	\$57,199,134,707	\$63,211,801,965	\$66,829,336,
					10560							

# Total Operating Expense

e	Hospital	System	DOI	Beds		2014	2015	2016	2017	2018	2019
	Animas Surgical Hospital		9 - West	12	Rural						\$31,76
	Aspen Valley Hospital Banner Fort Collins Medical Center	Banner Health	9 - West 4 - Ft. Collins	25 23	CAH	Opened 4/3/2015		\$44,623,930	\$46,849,778	\$43,786,529	\$107,28 \$47,11
	Colorado Canyons Hospital and Medical Center	bailler Healtin	5 - Grand Junction	25	CAH	Opened 4/3/2015	\$29,015,259	\$32,304,640	\$35,161,472	\$42,080,315	\$46,35
-	East Morgan County Hospital	Banner Health	8 - East	25	CAH	\$24,615,564	\$24,967,268	\$27,426,834	\$28,386,205	\$31,439,062	\$32,13
	Estes Park Health		4 - Ft. Collins	25	CAH	\$31,953,412	\$31,458,757	\$34,267,288	\$38,600,027	\$50,600,459	\$52,68
	Grand River Hospital District Gunnison Valley Health		9 - West 9 - West	25 24	CAH CAH	\$38,961,122 \$25,803,747	\$41,895,768 \$26,962,961	\$46,420,434 \$33,804,295	\$51,681,129 \$35,195,376	\$55,338,167 \$39,377,780	\$59,06 \$45,34
	Haxtun Hospital District		8 - East	25	CAH	\$25,005,747	\$7,789,641	\$8,523,969	\$9,256,420	\$9,248,720	J-13,3-
	Heart of the Rockies Regional Medical Center		8 - East	25	CAH	\$42,460,391	\$48,805,411	\$55,216,000	\$60,123,981	\$67,707,859	\$75,8
	Keefe Memorial Health Service District		8 - East	25	CAH*	C11.040.0/F	C40 454 454	¢40 202 728	¢42,242,450	C42 000 507	\$4,0
	Kit Carson County Health Service District Lincoln Community Hospital		8 - East 8 - East	19 15	CAH* CAH*	\$11,948,865	\$12,456,656	\$10,203,728	\$13,242,459	\$12,800,587	\$18,9
	Melissa Memorial Hospital		8 - East	15	CAH	\$11,005,808	\$11,858,988	\$12,712,092		\$17,153,531	\$18,2
	Memorial Regional Health		9 - West	25	CAH*						
	Middle Park Medical Center - Kremmling		9 - West	23	CAH	62.4.2.4.004	600.000.070	607 044 040	630 405 074	633 494 949	633.0
	Mt. San Rafael Hospital Pagosa Springs Medical Center		8 - East 9 - West	25 11	CAH* CAH	\$24,134,901	\$28,030,678	\$27,316,262	\$29,195,876	\$32,186,969	\$33,9 \$35,5
	Prowers Medical Center		8 - East	25	CAH						\$32,5
	Rangely District Hospital		9 - West	25	CAH*	\$19,163,381	\$19,713,646	\$18,012,077	\$17,725,197	\$17,246,331	
	Rio Grande Hospital	<b>6</b> 1 1 1 1 1	8 - East	17	CAH	\$13,475,333	\$14,438,390	\$16,335,838	\$18,083,829	\$18,792,742	\$26,3
	San Luis Valley Health Conejos County Hospital Sedgwick County Health Center	San Luis Valley	8 - East 8 - East	17 15	CAH CAH*	\$9,493,015 \$9,084,552	\$9,924,423 \$9,564,916	\$8,823,720 \$9,721,418	\$9,313,920 \$9,970,996	\$9,909,950 \$10,446,912	\$10,3 \$11,9
	Southeast Colorado Hospital District		8 - East	23	CAH*	\$12,662,414	\$13,603,085	\$14,712,315	\$15,433,400	\$16,462,659	\$19,4
	Southwest Health System, Inc.		9 - West	25	CAH						
	Spanish Peaks Regional Health Center		8 - East	20	CAH*						\$17,1
	St. Thomas More Hospital St. Vincent General Hospital District	Centura Health CHI	8 - East 9 - West	25 25	CAH CAH	\$53,395,878 \$12,027,479	\$61,314,104 \$7,821,019	\$64,946,179 \$8,698,573	\$68,814,349 \$8,842,182	\$66,060,066 \$9,670,129	\$66,7 \$11,2
	Sterling Regional MedCenter	Banner Health	8 - East	25	Rural	\$40,607,247	\$41,122,216	\$42,765,470	\$45,591,585	\$48,468,623	\$50,6
	UCHealth Grandview Hospital	UCHealth	2 - Colorado Springs	22	Urban (	Opened 1/1/2017				\$25,626,859	\$39,1
	UCHealth Pikes Peak Regional Hospital	UCHealth	2 - Colorado Springs	15	CAH	A	£ 4 750 000	6	<u> </u>	\$4,104,450	\$23,1
	Weisbrod Memorial County Hospital Wray Community District Hospital		8 - East 8 - East	25 16	CAH* CAH*	\$4,463,965 \$15,108,977	\$4,758,290 \$15,273,195	\$4,670,195 \$17,512,928	\$5,148,828 \$20,596,689	\$6,810,276 \$20,968,471	\$8,6 \$23,9
	Yuma District Hospital		8 - East	15	CAH*	\$15,100,777	\$15,275,175	\$17,512,720	\$20,570,007	\$20,700,471	<i>JLJ</i> , <i>J</i>
	Subtotal: Same-Store			337		\$358,247,997	\$379,940,480	\$412,637,749	\$444,978,372	\$484,240,124	\$528,3
	Subtotal			727		\$400,366,051	\$460,774,671	\$539,018,185	\$567,213,698	\$656,287,447	\$949,5
	Arkansas Valley Regional Medical Center	Conturn Health Advantist	8 - East	55 55	CAH	\$32,847,190	\$34,590,021	\$30,637,710	\$30,577,839	\$31,337,872	\$38,5 \$116,1
	Castle Rock Adventist Hospital Colorado Plains Medical Center	Centura Health Adventist	3 - Denver 8 - East	50	Urban Rural	\$66,988,620 \$41,888,745	\$82,739,929 \$43,517,880	\$83,818,256 \$45,549,999	\$90,227,412 \$44,144,999	\$107,955,805 \$45,473,999	\$35,5
	Community Hospital		5 - Grand Junction	44	Urban	••••••	<b>*</b> ·= ,= · · , = = =	•••••	<b>*</b> ,,	••••	\$167,9
	Delta County Memorial Hospital		9 - West	49	Rural	\$64,885,478	\$69,353,264	\$71,142,935	\$78,594,535	\$83,025,410	\$89,0
	Mercy Regional Medical Center	Centura Health CHI	9 - West	82	Rural	\$145,562,969	\$166,065,908	\$185,226,734	\$200,513,202	\$211,130,952	\$211,0
	Montrose Memorial Hospital National Jewish Health		9 - West 3 - Denver	75 46	Rural Urban	\$207,370,000	\$220,392,000	\$229,079,000	\$238,964,000	\$247,794,000	\$118,2 \$282,8
	OrthoColorado Hospital	Centura Health CHI	3 - Denver	48	Urban	\$42,451,644	\$46,431,679	\$56,317,363	\$60,275,132	\$64,110,123	\$65,8
	Pioneers Medical Center		9 - West	40	CAH*	\$13,049,284	\$16,829,786	\$21,441,016	\$22,360,416	\$23,950,465	\$29,6
	San Luis Valley Health Regional Medical Center	San Luis Valley	8 - East	49	Rural	\$60,220,272	\$63,906,742	\$69,666,541	\$75,525,404	\$82,636,423	\$88,7
	St. Anthony Summit Medical Center UCHealth Broomfield Hospital	Centura Health CHI UCHealth	9 - West 3 - Denver	35 40	Rural	\$46,810,081 Opened 9/1/2016	\$50,609,314	\$63,689,808	\$74,703,857	\$80,187,854 \$53,763,961	\$82,9 \$45,8
	UCHealth Longs Peak Hospital	UCHealth	6 - Greeley	51		Opened 8/31/2017		\$607,237	\$5,865,984	\$78,751,103	\$123,3
	UCHealth Yampa Valley Medical Center	UCHealth	9 - West	39	Rural					\$81,391,016	\$102,8
	Vail Health Hospital		9 - West	58	Rural	\$141,980,038	\$147,389,214	\$146,865,561	\$164,062,032	\$182,108,935	\$199,3
	Valley View Hospital Subtotal: Same-Store		9 - West	78 645	Rural	\$160,255,459 \$1,024,309,781	\$192,702,619 \$1,134,528,356	\$215,140,236 \$1,218,575,158	\$208,377,354 \$1,288,326,182	\$215,314,328 \$1,375,026,166	\$236,9 \$1,476,7
	Subtotal			1031		\$1,024,309,781	\$1,134,528,356	\$1,219,182,395	\$1,296,390,253	\$1,595,502,938	\$2,070,2
	Avista Adventist Hospital	Centura Health Adventist	1 - Boulder	114	Urban	\$89,318,213	\$99,140,906	\$109,943,680	\$112,934,250	\$125,892,375	\$141,4
	Boulder Community Health		1 - Boulder	167	Urban	\$243,263,990	\$269,160,898	\$268,748,348	\$291,991,547	\$293,926,840	\$369,3
	Children's Hospital Colorado Denver Health Medical Center	Children's Hospital CO	3 - Denver 3 - Denver	465 555	Urban Urban	\$854,464,151	\$932,703,817 \$928,049,271	\$946,359,350	\$993,186,178	\$1,090,860,123	\$1,160,7
	Good Samaritan Medical Center	SCL Health	1 - Boulder	234	Urban	\$854,551,275 \$254,000,706	\$264,940,636	\$1,017,920,803 \$266,779,624	\$1,070,867,217 \$283,169,903	\$1,078,403,937 \$290,719,902	\$1,073,9 \$272,8
	Littleton Adventist Hospital	Centura Health Adventist		231	Urban	\$237,731,602	\$243,773,060	\$249,357,097	\$268,157,584	\$270,532,506	\$274,7
	Longmont United Hospital	Centura Health CHI	1 - Boulder	186	Urban			\$185,283,777	\$193,644,170	\$162,850,938	\$155,8
	Lutheran Medical Center	SCL Health Banner Health	3 - Denver	362	Urban	\$303,970,886	\$313,882,916 \$126,001,414	\$329,474,083 \$120,071,678	\$358,394,569	\$363,533,277	\$349,6
	McKee Medical Center North Colorado Medical Center	Banner Health Banner Health	4 - Ft. Collins 6 - Greeley	115 378	Urban Urban	\$120,086,317 \$323,335,575	\$319,864,782	\$120,071,678 \$337,962,309	\$125,238,442 \$347,702,362	\$117,762,160 \$335,529,587	\$122,2 \$351,1
	North Suburban Medical Center	HealthONE	3 - Denver	157	Urban			,,,,,,,,,,,,,,,,,,,,,,,,,,,,,,,,,,,,,,,	ç ,, oz, soz	,, <i></i> ,,	\$177,4
	Parker Adventist Hospital	Centura Health Adventist	3 - Denver	170	Urban	\$172,871,028	\$202,047,367	\$219,236,509	\$246,123,792	\$258,389,827	\$263,8
	Parkview Medical Center	Centura Health CHI	7 - Pueblo	350	Urban	\$283,962,983	\$299,526,764	\$348,049,316	\$355,791,534 \$600,727,920	\$379,254,156	\$398,7
	Penrose-St. Francis Health Services Platte Valley Medical Center	SCL Health	2 - Colorado Springs 3 - Denver	522 98	Urban Urban	\$458,162,704 \$93,248,713	\$511,009,946 \$101,549,116	\$563,088,060 \$107,132,838	\$119,256,259	\$624,512,132 \$112,502,455	\$668,9 \$129,8
	Porter Adventist Hospital	Centura Health Adventist		368	Urban	\$275,517,671	\$302,787,796	\$308,147,176	\$326,717,281	\$320,831,582	\$318,6
	Presbyterian/St. Luke's Medical Center	HealthONE	3 - Denver	680		Charges by system					\$475,5
	Rose Medical Center	HealthONE	3 - Denver	402		Charges by system					\$281,1
	Sky Ridge Medical Center St. Anthony Hospital	HealthONE Centura Health CHI	3 - Denver 3 - Denver	284		Charges by system \$321,587,728	\$348,396,028	\$271 002 507	\$287 646 200	\$282.650.622	\$371,0 \$391,1
	St. Anthony Hospital St. Anthony North Health Campus	Centura Health CHI	3 - Denver 3 - Denver	100	Urban Urban	\$143,261,271	\$150,063,606	\$371,992,597 \$175,948,847	\$387,646,290 \$174,723,382	\$383,650,623 \$176,177,588	\$189,5
	St. Joseph Hospital	SCL Health	3 - Denver	400		\$455,496,657	\$481,811,669	\$491,884,038	\$504,770,777	\$521,532,842	\$528,0
	St. Mary-Corwin Medical Center	Centura Health CHI	7 - Pueblo	408	Urban	\$178,255,627	\$182,291,778	\$186,673,561	\$194,878,880	\$173,853,026	\$138,3
	St. Mary's Hospital & Medical Center, Inc.	SCL Health	5 - Grand Junction	346		\$371,544,467	\$359,531,057	\$385,686,098	\$385,351,990	\$403,907,788	\$396,4
	Swedish Medical Center The Medical Center of Aurora	HealthONE HealthONE	3 - Denver 3 - Denver	408 346		Charges by system Charges by system					\$505,2 \$367,8
	UCHealth Medical Center of the Rockies	UCHealth	4 - Ft. Collins	174		\$259,070,499	\$283,139,684	\$300,912,097	\$329,310,525	\$365,151,757	\$454,9
	UCHealth Memorial Hospital Central	UCHealth	2 - Colorado Springs	553	Urban	\$597,173,494	\$589,306,050	\$670,969,314	\$754,444,619	\$863,051,531	\$847,6
	UCHealth Poudre Valley Hospital	UCHealth	4 - Ft. Collins	255		\$367,317,222	\$374,587,866	\$414,049,059	\$455,095,951	\$482,265,937	\$539,6
	UCHealth University of Colorado Hospital Children's Hospital Colorado Springs	UCHealth Children's Hospital CO	3 - Denver 2 - Colorado Springs	699 99	Urban Urban	\$1,037,261,472 Opened 5/28/2019	\$1,145,611,395	\$1,266,288,327	\$1,426,117,277	\$1,620,359,251	\$1,812,1 \$92,9
	HealthONE System (Charges by system until 2019		_ cotor ado oprings	2277	o. Juit	\$2,000,607,000	\$2,044,961,998	\$2,171,599,000	\$2,294,288,000	\$2,439,334,000	\$2,178,2
	Subtotal: Same-Store			9578		\$10,296,061,252	\$10,874,139,821	\$11,628,273,809	\$12,406,886,527	\$13,091,935,201	\$13,372,7
	Subtotal			9863		\$10,296,061,252	\$10,874,139,821	\$11,813,557,586		\$13,254,786,139	\$13,621,5
	Total: Same-Store			10560					\$14,140,191,081		
	Total			11621			\$12,469,442,848				

## Uncompensated Care

ize	Hospital	System	DOI	Beds		2014	2015	2016	2017	2018	2019
	Animas Surgical Hospital	•	9 - West	12	Rural						\$1,206,
	Aspen Valley Hospital		9 - West	25	CAH						\$5,803,
	Banner Fort Collins Medical Center		4 - Ft. Collins 5 - Grand Junction	23 25	Urban ( CAH	Opened 4/3/2015		\$4,351,842	\$2,946,696 \$1,349,651	\$3,751,902	\$4,301, \$1,972,
-	Colorado Canyons Hospital and Medical Center East Morgan County Hospital		8 - East	25	CAH	\$2,009,061	\$1,448,754	\$1,496,857 \$1,487,868	\$2,034,628	\$1,542,218 \$2,228,873	\$1,972, \$2,125,
or less)	Estes Park Health		4 - Ft. Collins	25	CAH	\$3,291,377	\$3,229,102	\$2,220,755	\$4,432,936	\$1,622,891	\$2,154,
<u> </u>	Grand River Hospital District		9 - West	25	CAH	\$8,082,125	\$7,725,852	\$9,120,669	\$6,486,754	\$9,133,158	\$7,367,
2	Gunnison Valley Health Haxtun Hospital District		9 - West 8 - East	24 25	CAH CAH	\$2,651,988	\$1,711,440 \$200,509	\$2,853,223 \$317,628	\$3,079,219 \$208,450	\$4,415,534 \$188,672	\$3,006,
Deds	Heart of the Rockies Regional Medical Center		8 - East	25	CAH	\$3,482,272	\$3,184,863	\$4,237,023	\$3,124,125	\$3,196,442	\$2,832,
ĕ	Keefe Memorial Health Service District		8 - East	25							\$450,
	Kit Carson County Health Service District		8 - East 8 - East	19 15	CAH* CAH*						\$2,231,
<b>c</b> 7)	Lincoln Community Hospital Melissa Memorial Hospital		8 - East	15	CAH	-\$459,576	\$23,148	\$505,857		\$709,645	\$1,033,
	Memorial Regional Health		9 - West	25			420,000	,,,,,,,,,,,,,,,,,,,,,,,,,,,,,,,,,,,,,,,		,	••,•••,
Small	Middle Park Medical Center - Kremmling		9 - West	23	CAH						
Ĕ	Mt. San Rafael Hospital		8 - East 9 - West	25 11	CAH* CAH	\$3,491,487	\$5,048,999	\$3,374,080	\$3,520,197	\$4,483,202	\$3,954,
	Pagosa Springs Medical Center Prowers Medical Center		8 - East	25	CAH						\$1,028,
5	Rangely District Hospital		9 - West	25		\$986,936	\$358,572	\$504,302	\$713,980	\$293,312	
Ĕ	Rio Grande Hospital		8 - East	17	CAH	\$2,263,020	\$1,398,288	\$1,918,265	\$1,680,967	\$1,652,714	\$2,696,
g	San Luis Valley Health Conejos County Hospital		8 - East 8 - East	17 15	CAH CAH*	\$1,297,047	\$1,290,552 \$714,865	\$238,175 \$625,535	-\$291,611	\$402,532 \$837,437	\$1,024,
Ē	Sedgwick County Health Center Southeast Colorado Hospital District		8 - East	23	CAH*	\$863,162 \$470,319	\$462,204	\$1,014,318	\$679,470 \$18,176	-\$55,662	\$1,024,
SS	Southwest Health System, Inc.		9 - West	25	CAH						
Classification:	Spanish Peaks Regional Health Center		8 - East	20	CAH*				\$154,330,109	\$684,037	\$913,
<b>.</b>	St. Thomas More Hospital St. Vincent General Hospital District		8 - East 9 - West	25 25	CAH CAH	\$7,586,966 \$1,590,801	\$3,250,275 \$717,021	\$3,012,145 \$822,242	\$11,179,429 \$886,709	\$3,025,201 \$1,145,093	\$4,957, \$1,726,
Size	Sterling Regional MedCenter		8 - East	25		\$2,608,163	\$2,480,575	\$3,231,955	\$3,320,557	\$3,688,824	\$3,728,
$\sim$	UCHealth Grandview Hospital	UCHealth	2 - Colorado Spring	gs 22	Urban (	Opened 1/1/2017				\$4,744,020	\$7,362,
	UCHealth Pikes Peak Regional Hospital		2 - Colorado Spring			6454 000	6220.202	6007 7/ 1	6244 722	\$307,387	\$2,069,
	Weisbrod Memorial County Hospital Wray Community District Hospital		8 - East 8 - East	25 16	CAH* CAH*	\$156,289 \$713,682	\$328,293 \$850,348	\$227,764 \$796,544	\$344,730 \$1,178,410	\$343,170 \$1,245,659	\$70, \$1,428,
	Yuma District Hospital		8 - East	15		\$715,00Z	2030,340	\$770,544	\$1,170,410	÷.,2-5,037	ŞT,420,
	Subtotal: Same-Store			337		\$40,557,759	\$33,841,431	\$35,180,561	\$41,674,696	\$37,365,068	\$37,269,
	Subtotal		0 5	727	CALL	\$41,085,119	\$34,423,661	\$42,357,047	\$201,223,582	\$49,586,262	\$65,642
	Arkansas Valley Regional Medical Center Castle Rock Adventist Hospital		8 - East 3 - Denver	55 55	CAH Urban	\$6,171,125 \$9,707,577	\$1,982,445 \$8,401,764	\$2,390,775 \$5,733,761	\$2,475,778 \$13,066,641	\$5,494,868 \$7,370,265	\$4,404 \$9,521
2	Colorado Plains Medical Center		8 - East	50		\$5,815,543	\$4,050,223	\$4,899,000	\$5,284,000	\$5,571,000	\$5,193
ő	Community Hospital		5 - Grand Junction	44		1.7.			1., . ,	1.1.	\$13,579
ä	Delta County Memorial Hospital		9 - West	49	Rural	\$2,400,209	\$1,355,436	\$1,532,428	\$2,085,877	\$1,931,839	\$2,803
(20-90 Deds)	Mercy Regional Medical Center Montrose Memorial Hospital		9 - West 9 - West	82 75	Rural Rural	\$16,211,058	\$9,554,103	\$9,429,251	\$21,058,731	\$8,636,210	\$10,770 \$10,196
יל	National Jewish Health		3 - Denver	46		\$2,559,155	\$2,794,817	\$2,082,207	\$2,031,325	\$1,914,950	\$10,190
9	OrthoColorado Hospital		3 - Denver	48		\$478,622	\$263,536	\$607,888	\$1,401,234	\$452,133	\$598
	Pioneers Medical Center		9 - West	40	CAH*	\$498,575	\$733,582	\$697,738	\$937,200	\$1,221,701	\$962,
E	San Luis Valley Health Regional Medical Center		8 - East	49		\$6,161,530	\$2,627,119	\$4,952,462	\$2,843,962	\$6,743,465	£44,000
2	St. Anthony Summit Medical Center UCHealth Broomfield Hospital		9 - West 3 - Denver	35 40		\$9,747,571 Opened 9/1/2016	\$7,703,001	\$6,448,586	\$14,009,124	\$9,516,030 \$8,794,809	\$16,902 \$9,960
Medium	UCHealth Longs Peak Hospital		6 - Greeley	51		Opened 8/31/2017				\$6,351,472	\$11,655
٤	UCHealth Yampa Valley Medical Center		9 - West	39	Rural					\$3,390,155	\$5,987
	Vail Health Hospital Valley View Hospital		9 - West 9 - West	58 78		\$16,229,720 \$15,324,313	\$8,784,004 \$16,159,555	\$11,931,863 \$16,736,304	\$11,317,950 \$16,694,419	\$11,580,240 \$17,632,165	\$17,158 \$17,822
	Subtotal: Same-Store		9 - West	645	Rural	\$91,304,997	\$64,409,584	\$67,442,263	\$93,206,241	\$78,064,866	\$88,860
	Subtotal			1031		\$91,304,997	\$64,409,584	\$67,442,263	\$93,206,241	\$96,601,302	\$140,464
	Avista Adventist Hospital	Centura Health Adventist		114		\$10,335,398	\$7,331,533	\$9,786,336	\$14,866,002	\$11,911,961	\$13,499
	Boulder Community Health		1 - Boulder	167	Urban	\$26,727,765	\$28,228,160	\$25,418,718	\$30,335,927	\$35,207,193	\$26,188
	Children's Hospital Colorado Denver Health Medical Center		3 - Denver 3 - Denver	465 555		\$27,604,891 \$246,402,550	\$18,552,869 \$234,617,461	\$27,572,761 \$245,349,299	\$27,802,048 \$244,717,135	\$21,371,669 \$246,053,465	\$47,054 \$291,996
	Good Samaritan Medical Center	SCL Health	1 - Boulder	234	Urban	\$11,997,010	\$13,151,595	\$13,850,751	\$15,916,647	\$14,805,090	\$11,345
	Littleton Adventist Hospital	Centura Health Adventist		231		\$33,618,855	\$21,904,660	\$18,244,398	\$31,567,291	\$17,650,403	\$23,172
	Longmont United Hospital Lutheran Medical Center		1 - Boulder 3 - Denver	186 362		\$37,252,032	\$23,776,316	\$19,477,036 \$25,525,453	\$12,720,396 \$26,119,592	\$21,627,290 \$32,651,226	\$19,874 \$28,855
2	McKee Medical Center		4 - Ft. Collins	362		\$8,857,258	\$5,520,283	\$6,934,529	\$9,512,419	\$10,594,613	\$28,855 \$12,351
lenan	North Colorado Medical Center	Banner Health	6 - Greeley	378	Urban	\$50,673,078	\$31,669,589	\$35,671,104	\$39,551,216	\$49,750,699	\$46,435
2	North Suburban Medical Center		3 - Denver	157		Charges by system		647 500 55	634 370 55	644 404 000	\$58,785
ע 10	Parker Adventist Hospital Parkview Medical Center	Centura Health Adventist	3 - Denver 7 - Pueblo	170 350		\$26,907,887 \$67,768,282	\$18,365,543 \$34,349,900	\$17,598,536 \$36,451,083	\$31,379,506 \$19,359,073	\$16,194,270 \$30,754,866	\$22,023 \$27,215
2	Penrose-St. Francis Health Services		2 - Colorado Spring			\$95,766,195	\$47,124,659	\$39,819,348	\$88,949,331	\$41,989,587	\$69,529
	Platte Valley Medical Center	SCL Health	3 - Denver	98	Urban	\$13,561,827	\$8,733,197	\$14,189,260	\$15,511,955	\$16,526,376	\$18,503
5	Porter Adventist Hospital	Centura Health Adventist		368		\$35,621,711	\$18,787,202	\$14,609,957	\$33,283,213	\$14,429,750	\$18,925
Σ	Presbyterian/St. Luke's Medical Center Rose Medical Center		3 - Denver 3 - Denver			Charges by system Charges by system					\$33,828 \$26,133
2	Sky Ridge Medical Center		3 - Denver			Charges by system i					\$20,15
	St. Anthony Hospital	Centura Health CHI	3 - Denver	237	Urban	\$79,335,114	\$52,453,526	\$46,414,671	\$72,667,185	\$41,204,925	\$42,58
	St. Anthony North Health Campus		3 - Denver		Urban	\$51,948,927	\$30,866,957	\$23,678,657	\$34,508,422	\$20,246,123	\$26,92
i	St. Joseph Hospital St. Mary-Corwin Medical Center		3 - Denver 7 - Pueblo	400 408	Urban Urban	\$73,543,068 \$38,371,292	\$86,732,631 \$12,758,890	\$73,476,815 \$15,477,551	\$69,375,073 \$29,330,439	\$73,491,451 \$10,162,384	\$83,79 \$11,32
	St. Mary's Hospital & Medical Center, Inc.		5 - Grand Junction		Urban	\$32,995,709	\$33,331,157	\$27,313,839	\$24,714,031	\$29,362,883	\$40,54
	Swedish Medical Center	HealthONE	3 - Denver	408	Urban (	Charges by system	until 2019				\$83,39
	The Medical Center of Aurora		3 - Denver		Urban (	Charges by system	until 2019		630 ····	630 ····	\$87,15
	UCHealth Medical Center of the Rockies UCHealth Memorial Hospital Central		4 - Ft. Collins	174		\$62,632,686	\$34,269,587	\$33,264,612	\$30,636,382	\$39,107,756	\$43,99 \$101,62
	UCHealth Memorial Hospital Central UCHealth Poudre Valley Hospital		2 - Colorado Spring 4 - Ft. Collins	s 553 255		\$131,561,028 \$70,203,843	\$48,984,507 \$36,485,275	\$58,842,716 \$32,414,781	\$65,170,797 \$32,911,017	\$85,062,737 \$36,872,114	\$101,62 \$39,31
	UCHealth University of Colorado Hospital	UCHealth	3 - Denver	699	Urban	\$243,704,378	\$110,841,007	\$106,149,863	\$131,107,072	\$146,872,424	\$164,57
	Children's Hospital Colorado Springs		2 - Colorado Spring	s 99		Opened 5/28/2019					\$6,01
	HealthONE System (Charges by system until 2019	) HealthONE		2277	_	\$104,731,000	\$161,199,001	\$144,738,000	\$154,009,000	\$234,823,000	\$316,75
	Subtotal: Same-Store Subtotal			9578 9863		\$1,582,121,785 \$1,582,121,785	\$1,120,035,506 \$1,120,035,506	\$1,092,793,038 \$1,112,270,073	\$1,273,300,773 \$1,286,021,169	\$1,277,096,965 \$1,298,724,255	\$1,528,54 \$1,554,43
	Total: Same-Store			10560		\$1,713,984,541	\$1,218,286,522	\$1,195,415,862	\$1,408,181,710	\$1,392,526,900	\$1,654,673

# Bad Debt Charges Total

DOI - Boulder	Hospital	System		Beds	11-2	2014	2015	2016	2017	2018	2019
- Boulder - Boulder	Avista Adventist Hospital Boulder Community Health	Centura Health Adventist	Large Large	114 167	Urban Urban	\$3,819,562 \$15,288,320	\$1,805,943 \$17,202,933	\$2,860,840 \$13,048,545	\$5,831,713 \$16,062,569	\$4,545,846 \$21,162,349	\$6,481,796 \$12,464,478
- Boulder	Good Samaritan Medical Center	SCL Health	Large	234	Urban	\$7,997,884	\$9,185,006	\$8,373,573	\$9,087,660	\$6,312,819	\$5,049,859
- Boulder	Longmont United Hospital	Centura Health CHI	Large	186	Urban	627 405 744	620,402,002	\$15,055,775	\$6,958,656	\$8,987,993	\$9,819,72
otal - Colorado Springs	Children's Hospital Colorado Springs	Children's Hospital CO	Large	701 99	Urban	\$27,105,766 Opened 5/28/2019	\$28,193,882	\$39,338,733	\$37,940,598	\$41,009,007	\$33,815,862
- Colorado Springs	UCHealth Grandview Hospital	UCHealth	Small	22		Opened 1/1/2017				\$4,410,275	\$551,440
- Colorado Springs - Colorado Springs	UCHealth Pikes Peak Regional Hospital Penrose-St. Francis Health Services	UCHealth Centura Health CHI	Small Large	15 522	CAH Urban	\$18,441,306	\$11,235,880	\$9,038,936	\$41,246,679	\$270,959 \$16,520,321	\$371,05 \$40,334,34
	UCHealth Memorial Hospital Central	UCHealth	Large	553	Urban	\$60,856,899	\$29,213,600	\$34,839,565	\$40,424,635	\$52,170,863	\$43,359,86
otal				1112		\$79,298,205	\$40,449,480	\$43,878,501	\$81,671,315	\$73,372,417	\$84,616,70
- Denver - Denver	UCHealth Broomfield Hospital Castle Rock Adventist Hospital	UCHealth Centura Health Adventist	Medium Medium	40 55	Urban Urban	Opened 9/1/2016 \$5,999,346	\$5,238,100	\$3,102,843	\$8,392,740	\$8,392,365 \$4,937,808	\$692,024 \$7,352,28
- Denver	National Jewish Health	Centura Health Adventist	Medium	46	Urban	\$2,285,000	\$2,702,999	\$1,917,000	\$1,952,003	\$1,843,001	\$2,690,965
- Denver	OrthoColorado Hospital	Centura Health CHI	Medium	48	Urban	\$476,123	\$262,655	\$507,225	\$1,355,535	\$399,763	\$540,90
- Denver - Denver	Children's Hospital Colorado Denver Health Medical Center	Children's Hospital CO	Large Large	465 555	Urban Urban	\$15,470,538 \$113,991,625	\$10,327,681 \$100,473,430	\$8,312,410 \$97,030,645	\$10,218,281 \$79,285,674	\$4,254,897 \$81,351,597	\$17,654,929 \$98,795,282
- Denver	Littleton Adventist Hospital	Centura Health Adventist		231	Urban	\$14,131,307	\$9,897,821	\$7,745,796	\$17,648,996	\$10,979,605	\$17,366,850
- Denver	Lutheran Medical Center	SCL Health	Large	362	Urban	\$14,379,624	\$15,201,223	\$12,540,297	\$10,370,497	\$16,746,115	\$9,954,83
- Denver - Denver	North Suburban Medical Center Parker Adventist Hospital	HealthONE Centura Health Adventist	Large Large	157 170	Urban Urban	Charges by system u \$13,728,933	\$9,443,230	\$9,555,792	\$18,649,678	\$11,852,932	\$22,740,000 \$16,976,129
- Denver	Platte Valley Medical Center	SCL Health	Large	98	Urban	\$5,043,416	\$4,559,778	\$5,914,501	\$4,038,409	\$9,514,809	\$10,538,110
- Denver - Denver	Porter Adventist Hospital	Centura Health Adventist		368	Urban	\$11,353,236	\$5,006,913	\$4,665,056	\$17,518,930	\$7,500,153	\$10,724,62
- Denver	Presbyterian/St. Luke's Medical Center Rose Medical Center	HealthONE HealthONE	Large Large	680 402		Charges by system u Charges by system u					\$13,506,000 \$13,618,000
- Denver	Sky Ridge Medical Center	HealthONE	Large	284	Urban	Charges by system u	until 2019				\$10,084,00
- Denver - Denver	St. Anthony Hospital St. Anthony North Health Campus	Centura Health CHI Centura Health CHI	Large Large	237 100	Urban Urban	\$24,979,302 \$18,295,865	\$18,381,002 \$7,473,939	\$17,521,361 \$8,251,981	\$30,361,347 \$12,315,484	\$25,796,021 \$13,138,428	\$23,428,03 \$17,306,39
- Denver	St. Joseph Hospital	SCL Health	Large	400	Urban	\$9,069,495	\$15,237,298	\$9,891,567	\$8,744,513	\$13,341,012	\$7,278,55
- Denver	Swedish Medical Center	HealthONE	Large	408	Urban	Charges by system u	until 2019				\$31,823,00
- Denver - Denver	The Medical Center of Aurora UCHealth University of Colorado Hospital	HealthONE UCHealth	Large Large	346 699	Urban Urban	Charges by system u \$69,503,953	1ntil 2019 \$59,432,284	\$55,594,478	\$68,710,367	\$85,585,128	\$39,178,00 \$78,304,15
- Denver	HealthONE System (Charges by system until 201		50	2277	5. buil	\$50,440,000	\$130,110,001	\$90,094,000	\$75,872,000	\$86,900,000	\$130,949,00
otal		D U W	6 II	6238		\$369,147,763	\$393,748,354	\$332,644,952	\$365,434,455	\$382,533,634	
- Ft. Collins - Ft. Collins	Banner Fort Collins Medical Center Estes Park Health	Banner Health	Small Small	23 25	CAH	Opened 4/3/2015 \$2,348,697	\$2,842,492	\$3,048,842 \$3,643,810	\$1,472,707 \$4,222,087	\$1,838,129 \$330,712	\$2,614,83 \$1,130,25
- Ft. Collins	McKee Medical Center	Banner Health	Large	115	Urban	\$5,049,953	\$4,478,719	\$3,156,747	\$3,782,970	\$4,413,291	\$5,194,05
- Ft. Collins	UCHealth Medical Center of the Rockies	UCHealth	Large	174 255	Urban	\$21,805,047	\$17,701,455	\$15,811,702	\$16,856,683	\$21,239,003 \$22,561,634	\$18,459,62
- Ft. Collins otal	UCHealth Poudre Valley Hospital	UCHealth	Large	592	Urban	\$26,278,967 \$55,482,663	\$21,361,586 \$46,384,252	\$18,138,471 \$43,799,571	\$18,171,497 \$44,505,944	\$50,382,769	\$17,586,871 \$44,985,636
- Grand Junction	Colorado Canyons Hospital and Medical Center		Small	25	CAH			\$1,366,187	\$1,241,459	\$1,362,304	\$1,630,756
- Grand Junction - Grand Junction	Community Hospital St. Mary's Hospital & Medical Center, Inc.	SCL Health	Medium Large	44 346	Urban Urban	\$15,294,528	\$13,255,428	\$8,604,696	\$6,017,433	\$8,130,860	\$10,324,319 \$15,028,477
otal	St. Mary's Hospital & Medical Center, Inc.	SCL Health	Large	415	UIDall	\$15,294,528	\$13,255,428	\$9,970,883	\$7,258,892	\$9,493,164	\$15,028,477
- Greeley	UCHealth Longs Peak Hospital	UCHealth	Medium	51		Opened 8/31/2017				\$4,906,901	\$4,518,599
- Greeley otal	North Colorado Medical Center	Banner Health	Large	378 479	Urban	\$21,511,824 \$21,511,824	\$14,053,331 \$14,053,331	\$11,857,058 \$11,857,058	\$12,964,749 \$12,964,749	\$15,459,923 \$20,366,824	\$19,189,689 \$23,708,288
- Pueblo	Parkview Medical Center		Large	350	Urban	\$42,302,051	\$18,979,801	\$21,761,800	\$23,747,913	\$30,904,800	\$18,320,225
- Pueblo otal	St. Mary-Corwin Medical Center	Centura Health CHI	Large	408	Urban	\$2,418,192	\$2,785,538	\$2,300,631	\$12,605,241	\$3,365,315	\$4,892,435
- East	Arkansas Valley Regional Medical Center		Medium	758	CAH	\$44,720,243 \$3,673,955	\$21,765,339 \$1,406,446	\$24,062,431 \$1,811,389	\$36,353,154 \$2,113,072	\$34,270,115 \$5,000,431	\$23,212,659 \$3,880,940
- East	East Morgan County Hospital	Banner Health	Small	25	CAH	\$1,289,995	\$944,649	\$586,558	\$959,651	\$1,009,200	\$1,095,325
- East - East	Haxtun Hospital District Heart of the Rockies Regional Medical Center		Small Small	25 25	CAH CAH	\$3,352,073	\$200,509 \$3,790,225	\$317,628 \$4,174,079	\$208,450 \$2,910,055	\$188,672 \$2,715,687	\$2,264,549
- East	Keefe Memorial Health Service District		Small	25	CAH*	\$5,552,075	\$5,770,225	Ş <del>,</del> ,,,,,,,,,,,,,,,,,,,,,,,,,,,,,,,,,,,	\$2,710,055	\$2,715,007	\$414,928
- East	Kit Carson County Health Service District		Small	19	CAH*						62 202 20
- East - East	Lincoln Community Hospital Melissa Memorial Hospital		Small Small	15 15	CAH* CAH	-\$236,868	\$102,000	\$440,850		\$639,277	\$2,203,394 \$957,240
- East	Mt. San Rafael Hospital		Small	25	CAH*	\$3,709,955	\$2,719,370	\$2,874,342	\$2,865,918	\$3,639,798	\$3,059,260
- East - East	Prowers Medical Center Rio Grande Hospital		Small Small	25 17	CAH CAH	\$1,763,056	\$785,185	\$1,501,411	\$1,333,329	\$1,288,267	\$783,432 \$1,502,708
- East	San Luis Valley Health Conejos County Hospital	San Luis Valley	Small	17	CAH	\$776,882	\$1,208,031	\$794,338	\$331,400	\$678,575	\$1,302,700
- East	Sedgwick County Health Center		Small	15	CAH*	\$751,492	\$661,257	\$589,606	\$637,287	\$710,295	\$861,367
- East - East	Southeast Colorado Hospital District Spanish Peaks Regional Health Center		Small Small	23 20	CAH* CAH*	\$653,432	\$396,564	\$836,407	-\$55,384	-\$127,012 \$204,988	\$176,72 \$219,33
- East	St. Thomas More Hospital	Centura Health CHI	Small	25	CAH	\$1,047,533	\$1,205,848	\$1,011,012	\$6,830,533	\$1,866,636	\$3,390,987
- East	Sterling Regional MedCenter	Banner Health	Small	25	Rural	\$1,669,709	\$1,161,015	\$1,248,860	\$1,097,042	\$1,339,343	\$2,072,259
- East - East	Weisbrod Memorial County Hospital Wray Community District Hospital		Small Small	25 16	CAH* CAH*	\$156,289 \$713,682	\$328,293 \$850,348	\$217,944 \$796,544	\$334,365 \$1,178,410	\$242,882 \$1,202,458	\$26,912 \$1,402,242
- East	Yuma District Hospital		Small	15	CAH*						
- East - East	Colorado Plains Medical Center	San Luis Vallou	Medium	50	Rural	\$5,440,522	\$3,372,687	\$3,825,000	\$3,989,000	\$3,909,000	\$3,869,883
- East otal	San Luis Valley Health Regional Medical Center	Jail Luis Valley	Medium	49 551	Rural	\$4,330,879 \$29,092,586	\$2,744,031 \$21,876,458	\$4,493,650 \$25,519,618	\$2,467,841 \$27,200,969	\$6,443,269 \$30,951,766	\$28,181,493
- West	Animas Surgical Hospital		Small	12	Rural						\$1,098,01
- West - West	Aspen Valley Hospital Grand River Hospital District		Small Small	25 25	CAH CAH	\$5,890,625	\$5,847,318	\$7,856,539	\$5,241,351	\$7,772,273	\$3,769,46 \$5,110,87
- West	Gunnison Valley Health		Small	23	CAH	\$1,451,353	\$1,176,909	\$1,926,600	\$2,325,772	\$3,648,063	\$2,031,68
- West	Memorial Regional Health		Small	25	CAH*						
- West - West	Middle Park Medical Center - Kremmling Pagosa Springs Medical Center		Small Small	23 11	CAH CAH						
- West	Pioneers Medical Center		Medium	40	CAH*	\$469,688	\$602,321	\$601,902	\$857,642	\$1,131,745	\$882,29
- West	Rangely District Hospital		Small	25	CAH*	\$986,020	\$355,375	\$504,186	\$713,694	\$293,197	
West	Southwest Health System, Inc. St. Vincent General Hospital District		Small Small	25 25	CAH CAH	\$1,538,882	\$717,021	\$822,242	\$877,810	\$1,023,710	\$1,550,17
- West - West			Medium	49	Rural	\$1,978,653	\$1,282,629	\$1,290,220	\$1,759,929	\$2,123,520	\$2,222,06
- West - West	Delta County Memorial Hospital										\$6,920,12
- West - West - West	Delta County Memorial Hospital Mercy Regional Medical Center	Centura Health CHI	Medium	82	Rural	\$6,113,294	\$4,048,482	\$4,148,146	\$13,054,557	\$5,327,530	
- West - West	Delta County Memorial Hospital Mercy Regional Medical Center Montrose Memorial Hospital		Medium	75	Rural						\$4,486,74
- West - West - West - West - West - West	Delta County Memorial Hospital Mercy Regional Medical Center Montrose Memorial Hospital St. Anthony Summit Medical Center UCHealth Yampa Valley Medical Center	Centura Health CHI Centura Health CHI UCHealth	Medium Medium Medium	75 35 39	Rural Rural Rural	\$5,237,804	\$4,417,725	\$2,977,406	\$8,269,184	\$6,727,562 \$2,243,709	\$4,486,74 \$11,375,31 \$2,227,34
- West - West - West - West - West	Delta County Memorial Hospital Mercy Regional Medical Center Montrose Memorial Hospital St. Anthony Summit Medical Center	Centura Health CHI	Medium Medium	75 35	Rural Rural					\$6,727,562	\$4,486,74 \$11,375,31

# Charity Care Charges Total

DOI	Hospital	System		Beds		2014	2015	2016	2017	2018	2019
- Boulder - Boulder	Avista Adventist Hospital Boulder Community Health	Centura Health Adventist	Large Large	114 167	Urban Urban	\$6,515,836 \$11,439,445	\$5,525,590 \$11,025,227	\$6,925,496 \$12,370,173	\$9,034,290 \$14,273,358	\$7,366,115 \$14,044,844	\$7,018,149 \$13,723,834
- Boulder	Good Samaritan Medical Center	SCL Health	Large	234	Urban	\$3,999,126	\$3,966,589	\$5,477,178	\$6,828,987	\$8,492,271	\$6,295,723
- Boulder otal	Longmont United Hospital	Centura Health CHI	Large	186 701	Urban	\$21,954,407	\$20,517,406	\$4,421,261 \$29,194,108	\$5,761,739 \$35,898,374	\$12,639,297 \$42,542,527	\$10,054,576
- Colorado Springs	Children's Hospital Colorado Springs	Children's Hospital CO	Large	99		Opened 5/28/2019	\$20,517,406	\$29,194,108	\$33,676,374		\$1,343,375
- Colorado Springs	UCHealth Grandview Hospital	UCHealth	Small	22		Opened 1/1/2017				\$333,745	\$6,811,458
	UCHealth Pikes Peak Regional Hospital Penrose-St. Francis Health Services	UCHealth Centura Health CHI	Small Large	15 522	CAH Urban	\$77,324,890	\$35,888,779	\$30,780,412	\$47,702,651	\$36,429 \$25,469,266	\$1,698,907 \$29,195,033
- Colorado Springs	UCHealth Memorial Hospital Central	UCHealth	Large	553	Urban	\$70,704,129	\$19,770,907	\$24,003,151	\$24,746,161	\$32,891,874	\$58,262,83
otal - Denver	UCHealth Broomfield Hospital	UCHealth	Medium	<u>1112</u> 40	Urban	\$148,029,018 Opened 9/1/2016	\$55,659,686	\$54,783,563	\$72,448,812	\$58,731,314 \$402,444	\$95,968,23 \$9,268,38
- Denver	Castle Rock Adventist Hospital	Centura Health Adventist	Medium	55	Urban	\$3,708,231	\$3,163,663	\$2,630,918	\$4,673,901	\$2,432,457	\$2,169,54
- Denver - Denver	National Jewish Health OrthoColorado Hospital	Centura Health CHI	Medium	46	Urban	\$274,155	\$91,818	\$165,207	\$79,322	\$71,949	\$31,37
- Denver	Children's Hospital Colorado	Children's Hospital CO	Medium Large	48 465	Urban Urban	\$2,499 \$12,134,354	\$881 \$8,225,189	\$100,663 \$19,260,351	\$45,699 \$17,583,767	\$52,370 \$17,116,772	\$57,65 \$29,399,25
- Denver	Denver Health Medical Center		Large	555	Urban	\$132,410,925	\$134,144,031	\$148,318,654	\$165,431,461	\$164,701,868	\$193,201,63
- Denver - Denver	Littleton Adventist Hospital Lutheran Medical Center	Centura Health Adventist SCL Health	Large Large	231 362	Urban Urban	\$19,487,548 \$22,872,408	\$12,006,839 \$8,575,093	\$10,498,602 \$12,985,156	\$13,918,294 \$15,749,095	\$6,670,798 \$15,905,111	\$5,805,35 \$18,901,05
- Denver	North Suburban Medical Center	HealthONE	Large	157		Charges by system u		\$12,705,150	\$15,747,075	\$15,765,111	\$36,045,00
	Parker Adventist Hospital	Centura Health Adventist	Large	170	Urban	\$13,178,954	\$8,922,313	\$8,042,744	\$12,729,828	\$4,341,338	\$5,047,52
- Denver - Denver	Platte Valley Medical Center Porter Adventist Hospital	SCL Health Centura Health Adventist	Large Large	98 368	Urban Urban	\$8,518,411 \$24,268,474	\$4,173,419 \$13,780,289	\$8,274,759 \$9,944,901	\$11,473,546 \$15,764,283	\$7,011,567 \$6,929,597	\$7,965,50 \$8,200,57
- Denver	Presbyterian/St. Luke's Medical Center	HealthONE	Large	680	Urban	Charges by system u	until 2019	., , , .			\$20,322,00
- Denver - Denver	Rose Medical Center Sky Ridge Medical Center	HealthONE HealthONE	Large	402 284		Charges by system u					\$12,515,00 \$17,375,00
-	St. Anthony Hospital	Centura Health CHI	Large Large	284	Urban	Charges by system u \$54,355,811	\$34,072,525	\$28,893,310	\$42,305,838	\$15,408,904	\$17,375,00
- Denver	St. Anthony North Health Campus	Centura Health CHI	Large	100	Urban	\$33,653,062	\$23,393,018	\$15,426,676	\$22,192,938	\$7,107,695	\$9,622,69
- Denver - Denver	St. Joseph Hospital Swedish Medical Center	SCL Health HealthONE	Large Large	400 408	Urban Urban	\$64,473,573 Charges by system u	\$71,495,333 until 2019	\$63,585,248	\$60,630,560	\$60,150,439	\$76,516,02 \$51,571,00
- Denver	The Medical Center of Aurora	HealthONE	Large	346	Urban	Charges by system u	until 2019				\$47,979,00
- Denver	UCHealth University of Colorado Hospital	UCHealth	Large	699	Urban	\$174,200,426	\$51,408,723	\$50,555,385	\$62,396,705	\$61,287,297	\$86,275,83
- Denver otal	HealthONE System (Charges by system until 2019	RealthONE		2277 6238		\$54,291,000 \$617,829,831	\$31,089,000 \$404,542,134	\$54,644,000 \$433,326,574	\$78,137,000 \$523,112,237	\$147,923,000 \$517,513,606	
- Ft. Collins	Banner Fort Collins Medical Center	Banner Health	Small	23		Opened 4/3/2015		\$1,303,000	\$1,473,989	\$1,913,773	\$1,686,31
- Ft. Collins - Ft. Collins	Estes Park Health McKee Medical Center	Banner Health	Small Large	25 115	CAH Urban	\$942,680 \$3,807,305	\$386,610 \$1,041,564	-\$1,423,054 \$3,777,782	\$210,849 \$5,729,449	\$1,292,179 \$6,181,322	\$1,023,94 \$7,157,89
	UCHealth Medical Center of the Rockies	UCHealth	Large	174	Urban	\$40,827,640	\$16,568,132	\$17,452,911	\$13,779,699	\$17,868,753	\$25,535,37
	UCHealth Poudre Valley Hospital	UCHealth	Large	255	Urban	\$43,924,876	\$15,123,689	\$14,276,310	\$14,739,520	\$14,310,480	\$21,725,78
otal - Grand Junction	Colorado Canyons Hospital and Medical Center		Small	592 25	CAH	\$89,502,500	\$33,119,995	\$35,386,949 \$130,670	\$35,933,506 \$108,192	\$41,566,507 \$179,914	\$57,129,31 \$341,70
- Grand Junction	Community Hospital		Medium	44	Urban			\$150,070	\$100,172	Ş177,714	\$3,255,00
	St. Mary's Hospital & Medical Center, Inc.	SCL Health	Large	346	Urban	\$17,701,181	\$20,075,729	\$18,709,143	\$18,696,598	\$21,232,023	\$25,518,14
otal - Greeley	UCHealth Longs Peak Hospital	UCHealth	Medium	415 51	Urban	\$17,701,181 Opened 8/31/2017	\$20,075,729	\$18,839,813	\$18,804,790	\$21,411,937 \$1,444,571	\$29,114,86 \$7,137,24
- Greeley	North Colorado Medical Center	Banner Health	Large	378	Urban	\$29,161,254	\$17,616,258	\$23,814,046	\$26,586,467	\$34,290,776	\$27,245,38
otal - Pueblo	Parkview Medical Center		Large	479 350	Urban	\$29,161,254 \$25,466,231	\$17,616,258 \$15,370,099	\$23,814,046 \$14,689,283	\$26,586,467 -\$4,388,840	\$35,735,347 -\$149,934	\$34,382,63 \$8,895,52
	St. Mary-Corwin Medical Center	Centura Health CHI	Large	408	Urban	\$35,953,100	\$9,973,352	\$13,176,919	\$16,725,198	\$6,797,069	\$6,431,63
otal - East	Anterne Valley Deningel Madiael Canton		Mardinar	758	CALL	\$61,419,331	\$25,343,451	\$27,866,202	\$12,336,358	\$6,647,135	\$15,327,16
- East	Arkansas Valley Regional Medical Center East Morgan County Hospital	Banner Health	Medium Small	55 25	CAH CAH	\$2,497,170 \$719,066	\$575,999 \$504,105	\$579,386 \$901,310	\$362,706 \$1,074,977	\$494,437 \$1,219,673	\$523,29 \$1,030,60
- East	Haxtun Hospital District		Small	25	CAH						
- East - East	Heart of the Rockies Regional Medical Center Keefe Memorial Health Service District		Small Small	25 25	CAH CAH*	\$130,199	-\$605,362	\$62,944	\$214,070	\$480,755	\$568,24 \$35,19
- East	Kit Carson County Health Service District		Small	19	CAH*						, I J J J , I J
- East	Lincoln Community Hospital		Small	15	CAH*						\$28,17
- East - East	Melissa Memorial Hospital Mt. San Rafael Hospital		Small Small	15 25	CAH CAH*	-\$222,708 -\$218,468	-\$78,852 \$2,329,629	\$65,007 \$499,738	\$654,279	\$70,368 \$843,404	\$76,69 \$894,97
- East	Prowers Medical Center		Small	25	CAH						\$244,64
- East - East	Rio Grande Hospital San Luis Valley Health Conejos County Hospital	San Luis Vallov	Small Small	17 17	CAH CAH	\$499,964 \$520,165	\$613,103 \$82,521	\$416,854 -\$556,163	\$347,638 -\$623,011	\$364,447 -\$276,043	\$1,193,30
- East	Sedgwick County Health Center	Juil Luis Valley	Small	17	CAH*	\$111,670	\$53,608	\$35,929	\$42,183	-\$276,043 \$127,142	\$163,45
- East	Southeast Colorado Hospital District		Small	23	CAH*	-\$183,113	\$65,640	\$177,911	\$73,560	\$71,350	\$18,50
- East - East	Spanish Peaks Regional Health Center St. Thomas More Hospital	Centura Health CHI	Small Small	20 25	CAH* CAH	\$6,539,433	\$2,044,428	\$2,001,132	\$154,330,109 \$4,348,895	\$479,049 \$1,158,565	\$693,81 \$1,566,83
- East	Sterling Regional MedCenter	Banner Health	Small	25	Rural	\$938,454	\$1,319,560	\$1,983,095	\$2,223,515	\$2,349,481	\$1,655,76
- East - East	Weisbrod Memorial County Hospital		Small	25	CAH*			\$9,820	\$10,365	\$100,288	\$43,88
	Wray Community District Hospital Yuma District Hospital		Small Small	16 15	CAH* CAH*					\$43,201	\$26,07
- East	Colorado Plains Medical Center		Medium	50	Rural	\$375,021	\$677,536	\$1,074,000	\$1,295,000	\$1,662,000	\$1,324,09
- East otal	San Luis Valley Health Regional Medical Center	San Luis Valley	Medium	49 551	Rural	\$1,830,651 \$13,537,504	-\$116,912 \$7,465,003	\$458,812 \$7,709,775	\$376,121 \$164,730,407	\$300,196 \$9,488,313	\$10,087,55
- West	Animas Surgical Hospital		Small	12	Rural				\$101,750,407	\$7,400,515	\$108,41
	Aspen Valley Hospital		Small	25	CAH	62 404 500	C1 070 F3 (	64 27 4 430	61 245 402	¢4 3/0 805	\$2,033,69
	Grand River Hospital District Gunnison Valley Health		Small Small	25 24	CAH CAH	\$2,191,500 \$1,200,635	\$1,878,534 \$534,531	\$1,264,130 \$926,623	\$1,245,403 \$753,447	\$1,360,885 \$767,471	\$2,256,96 \$974,93
- West	Memorial Regional Health		Small	25	CAH*	. ,===,==5		,	,,		,
- West - West	Middle Park Medical Center - Kremmling Pagosa Springs Medical Center		Small Small	23 11	CAH CAH						
- West	Pioneers Medical Center		Medium	40	CAH*	\$28,887	\$131,261	\$95,836	\$79,558	\$89,956	\$80,60
- West	Rangely District Hospital		Small	25	CAH*	\$916	\$3,198	\$116	\$286	\$115	
	Southwest Health System, Inc. St. Vincent General Hospital District		Small Small	25 25	CAH CAH	\$51,919			\$8,899	\$121,383	\$176,44
- West	Delta County Memorial Hospital		Medium	49	Rural	\$421,556	\$72,807	\$242,208	\$325,948	-\$191,681	\$581,16
- West - West	Mercy Regional Medical Center	Centura Health CHI	Medium	82	Rural	\$10,097,764	\$5,505,621	\$5,281,105	\$8,004,174	\$3,308,680	\$3,849,93
	Montrose Memorial Hospital St. Anthony Summit Medical Center	Centura Health CHI	Medium Medium	75 35	Rural Rural	\$4,509,766	\$3,285,277	\$3,471,180	\$5,739,940	\$2,788,468	\$5,709,64 \$5,527,26
- West	UCHealth Yampa Valley Medical Center	UCHealth	Medium	39	Rural					\$1,146,445	\$3,760,40
- West	Vail Health Hospital Valley View Hospital		Medium Medium	58 78	Rural Rural	\$1,716,175 \$9,759,011	\$521,381 \$10,979,783	\$1,574,998 \$9,827,947	\$2,246,794 \$10,251,692	\$972,377 \$12,348,104	\$2,992,61 \$12,772,12
- West											

## Contractual Allowances Total

DOI	Hospital	System	Size	Beds		2014	2015	2016	2017	2018	2019
1 - Boulder	Avista Adventist Hospital	Centura Health Adventist		114	Urban	\$220,679,605	\$239,392,560	\$268,315,454	\$283,880,412	\$351,016,075	\$452,591,063
1 - Boulder 1 - Boulder	Boulder Community Health Good Samaritan Medical Center	SCL Health	Large Large	167 234	Urban Urban	\$831,275,106 \$909,443,370	\$934,932,666 \$957,996,456	\$1,065,141,381 \$1,026,040,442	\$1,187,024,658 \$1,123,331,133	\$1,237,455,478 \$1,152,869,572	\$1,315,225,518 \$1,175,368,841
1 - Boulder	Longmont United Hospital	Centura Health CHI	Large	186	Urban	\$707,445,570	\$757,770,450	\$387,381,798	\$448,832,089	\$468,452,892	\$476,764,715
Total	Childron's Hospital Colorado Springe	Children's Hespital CO	Largo	701	Urban	\$1,961,398,081	\$2,132,321,682	\$2,746,879,074	\$3,043,068,292	\$3,209,794,017	\$3,419,950,137
2 - Colorado Springs 2 - Colorado Springs	Children's Hospital Colorado Springs UCHealth Grandview Hospital	Children's Hospital CO UCHealth	Large Small	99 22		Opened 5/28/2019 Opened 1/1/2017				\$103,239,184	\$192,448,703 \$107,829,233
2 - Colorado Springs	UCHealth Pikes Peak Regional Hospital	UCHealth	Small	15	CAH					\$6,376,071	\$28,348,349
2 - Colorado Springs 2 - Colorado Springs	Penrose-St. Francis Health Services UCHealth Memorial Hospital Central	Centura Health CHI UCHealth	Large Large	522 553	Urban Urban	\$1,458,559,546 \$1,365,608,946	\$1,714,576,581 \$1,526,786,498	\$1,875,371,066 \$1,854,514,630	\$2,048,168,798 \$2,205,375,543	\$2,388,485,278 \$2,680,103,168	\$2,677,937,348 \$3,059,607,443
Total	o cheatan meniorità riospitat ceneral	ooneatan	20150	1112	orbail	\$2,824,168,492	\$3,241,363,079	\$3,729,885,696	\$4,253,544,341	\$5,178,203,700	\$5,873,722,372
3 - Denver 3 - Denver	UCHealth Broomfield Hospital Castle Rock Adventist Hospital	UCHealth	Medium	40 55		Opened 9/1/2016 \$140,183,347	\$192,778,278	\$214,772,854	\$273,420,626	\$107,155,765 \$335,834,688	\$55,308,323 \$370,201,909
3 - Denver	National Jewish Health	Centura Health Adventist	Medium Medium	46	Urban Urban	\$75,295,926	\$85,669,655	\$118,714,526	\$131,215,859	\$138,137,515	\$149,337,130
3 - Denver	OrthoColorado Hospital	Centura Health CHI	Medium	48	Urban	\$152,836,008	\$175,199,094	\$232,870,540	\$237,952,938	\$265,501,636	\$277,935,891
3 - Denver 3 - Denver	Children's Hospital Colorado Denver Health Medical Center	Children's Hospital CO	Large Large	465 555	Urban Urban	\$1,285,569,771 \$1,035,264,777	\$1,300,462,321 \$1,148,303,671	\$1,349,859,497 \$1,161,983,251	\$1,517,938,892 \$1,274,766,243	\$1,702,784,573 \$1,396,091,995	\$1,828,329,974 \$1,587,365,786
3 - Denver	Littleton Adventist Hospital	Centura Health Adventist	Large	231	Urban	\$796,932,698	\$869,263,996	\$929,187,685	\$975,104,870	\$1,072,415,603	\$1,159,408,721
3 - Denver	Lutheran Medical Center	SCL Health	Large	362	Urban	\$961,176,374	\$1,008,488,837	\$1,175,952,568	\$1,316,699,663	\$1,360,016,548	\$1,439,208,603
3 - Denver 3 - Denver	North Suburban Medical Center Parker Adventist Hospital	HealthONE Centura Health Adventist	Large Large	157 170	Urban	Charges by system \$565,092,433	\$683,943,403	\$787,229,192	\$824,886,629	\$921,146,381	\$1,583,805,000 \$964,892,688
3 - Denver	Platte Valley Medical Center	SCL Health	Large	98	Urban	\$151,549,178	\$141,905,366	\$176,335,940	\$200,909,604	\$210,212,918	\$221,458,235
3 - Denver	Porter Adventist Hospital	Centura Health Adventist	Large	368	Urban	\$849,612,196	\$1,007,160,264	\$1,036,291,643	\$1,057,494,443	\$1,091,998,049	\$1,086,513,479
3 - Denver 3 - Denver	Presbyterian/St. Luke's Medical Center Rose Medical Center	HealthONE HealthONE	Large Large	680 402		Charges by system Charges by system					\$2,937,100,000 \$2,048,219,000
3 - Denver	Sky Ridge Medical Center	HealthONE	Large	284	Urban	Charges by system	until 2019				\$3,211,149,000
3 - Denver 3 - Denver	St. Anthony Hospital St. Anthony North Health Campus	Centura Health CHI Centura Health CHI	Large Large	237 100	Urban Urban	\$1,133,808,414 \$430,808,371	\$1,299,655,696 \$445,681,324	\$1,379,372,656 \$475,389,488	\$1,397,385,573 \$486,402,217	\$1,427,540,359 \$588,308,693	\$1,531,132,728 \$717,675,314
3 - Denver	St. Joseph Hospital	SCL Health	Large	400	Urban	\$1,363,020,090	\$1,490,567,342	\$1,628,624,709	\$1,838,896,354	\$1,870,428,726	\$2,071,483,348
3 - Denver	Swedish Medical Center	HealthONE	Large	408	Urban (	Charges by system	until 2019				\$4,077,613,000
3 - Denver 3 - Denver	The Medical Center of Aurora UCHealth University of Colorado Hospital	HealthONE UCHealth	Large Large	346 699	Urban ( Urban	Charges by system \$3,115,780,884	until 2019 \$3,695,467,761	\$4,247,971,180	\$4,855,849,174	\$5,813,819,459	\$2,771,492,000 \$6,661,764,152
3 - Denver	HealthONE System (Charges by system until 2019			2277	2. 001	\$9,709,183,000	\$10,992,287,999	\$12,733,440,000	\$14,509,083,000	\$16,444,803,000	\$16,629,378,000
Total 4 - Ft, Collins	Banner Fort Collins Medical Center	Banner Health	Small	6238 23	Urban	\$21,766,113,468 Opened 4/3/2015	\$24,536,835,008	\$27,647,995,728 \$34,381,131	\$30,898,006,084 \$46,732,422	\$34,746,195,907 \$51,704,940	\$36,755,439,875 \$57,513,774
4 - Ft. Collins	Estes Park Health	Damer Health	Small	25	CAH	\$21,232,628	\$24,456,154	\$29,548,173	\$32,477,604	\$39,928,983	\$40,704,272
4 - Ft. Collins	McKee Medical Center	Banner Health	Large	115	Urban	\$199,344,575	\$219,456,845	\$213,925,099	\$227,759,503	\$234,777,637	\$250,840,854
4 - Ft. Collins 4 - Ft. Collins	UCHealth Medical Center of the Rockies UCHealth Poudre Valley Hospital	UCHealth UCHealth	Large Large	174 255	Urban Urban	\$464,105,086 \$542,114,522	\$559,514,110 \$657,011,800	\$636,110,240 \$748,659,439	\$749,723,906 \$951,149,520	\$863,810,704 \$1,037,311,074	\$1,021,359,806 \$1,117,403,284
Total		ouncatan	20150	592		\$1,226,796,811	\$1,460,438,909	\$1,662,624,082	\$2,007,842,955	\$2,227,533,338	\$2,487,821,990
5 - Grand Junction	Colorado Canyons Hospital and Medical Center		Small	25	CAH		\$29,891,646	\$31,880,252	\$35,702,969	\$40,717,430	\$47,189,610
5 - Grand Junction 5 - Grand Junction	Community Hospital St. Mary's Hospital & Medical Center, Inc.	SCL Health	Medium Large	44 346	Urban Urban	\$595,425,054	\$614,942,058	\$668,821,714	\$752,499,129	\$809,793,302	\$342,044,596 \$874,300,749
Total				415		\$595,425,054	\$644,833,704	\$700,701,966	\$788,202,098	\$850,510,732	\$1,263,534,955
6 - Greeley 6 - Greeley	UCHealth Longs Peak Hospital North Colorado Medical Center	UCHealth Banner Health	Medium Large	51 378	Urban ( Urban	Opened 8/31/2017 \$562,295,973	\$634,516,208	\$663,944,966	\$706,020,267	\$151,047,318 \$701,938,477	\$282,166,840 \$742,137,052
Total	Horar colorado medicar center	Builler Heaten	20150	479	orban	\$562,295,973	\$634,516,208	\$663,944,966	\$706,020,267	\$852,985,795	\$1,024,303,892
7 - Pueblo 7 - Pueblo	Parkview Medical Center St. Mary-Corwin Medical Center	Centura Health CHI	Large	350 408	Urban Urban	\$1,027,112,174 \$507,684,568	\$1,139,493,350	\$1,326,681,512 \$635,004,576	\$1,505,105,760 \$670,967,252	\$1,672,958,465 \$682,507,079	\$1,908,389,026 \$543,338,458
Total	st. mary-corwin medical center	Centura Health Chi	Large	758	Urban	\$1,534,796,742	\$575,608,364 \$1,715,101,714	\$1,961,686,088	\$2,176,073,012	\$2,355,465,544	\$2,451,727,484
8 - East	Arkansas Valley Regional Medical Center	8 H H	Medium	55	CAH	\$40,525,616	\$47,743,768	\$55,228,011	\$56,693,613	\$55,861,314	\$43,530,131
8 - East 8 - East	East Morgan County Hospital Haxtun Hospital District	Banner Health	Small Small	25 25	CAH CAH	\$16,942,571	\$16,765,326 -\$188,204	\$18,211,908 -\$859,577	\$22,812,573 \$669,020	\$22,873,084 \$2,187,337	\$21,561,187
8 - East	Heart of the Rockies Regional Medical Center		Small	25	CAH	\$36,317,436	\$42,629,861	\$47,912,220	\$63,127,981	\$71,398,701	\$78,741,303
8 - East 8 - East	Keefe Memorial Health Service District Kit Carson County Health Service District		Small Small	25 19	CAH* CAH*	\$7,671,047	\$7,810,452	\$6,451,509	\$7,028,908	\$8,239,361	
8 - East	Lincoln Community Hospital		Small	15	CAH*	\$7,071,047	\$7,010,452	\$0,431,307	\$7,020,700	30,237,301	\$9,906,933
8 - East	Melissa Memorial Hospital		Small	15	CAH	\$1,695,380	\$2,832,756	\$3,970,049		\$9,617,214	\$8,093,624
8 - East 8 - East	Mt. San Rafael Hospital Prowers Medical Center		Small Small	25 25	CAH* CAH	\$34,924,993	\$31,203,074	\$35,141,321	\$42,011,202	\$42,868,987	\$44,950,520 \$15,793,481
8 - East	Rio Grande Hospital		Small	17	CAH	\$8,479,498	\$10,070,722	\$11,739,720	\$12,414,689	\$14,818,672	\$15,675,213
8 - East 8 - East	San Luis Valley Health Conejos County Hospital	San Luis Valley	Small	17	CAH*	\$2,263,005	\$3,493,655	\$4,198,054	\$4,899,997	\$4,022,308	\$6,164,367
8 - East 8 - East	Sedgwick County Health Center Southeast Colorado Hospital District		Small Small	15 23	CAH* CAH*	\$4,270,532 \$6,607,211	\$3,818,272 \$6,387,841	\$5,011,213 \$6,290,942	\$5,707,265 \$6,702,270	\$5,204,415 \$6,433,862	\$4,793,270 \$6,738,348
8 - East	Spanish Peaks Regional Health Center	-	Small	20	CAH*				\$9,558,179	\$9,859,732	\$10,973,982
8 - East 8 - East	St. Thomas More Hospital Sterling Regional MedCenter	Centura Health CHI Banner Health	Small Small	25 25	CAH Rural	\$80,819,218 \$40,488,986	\$109,654,684 \$42,457,213	\$121,237,780 \$48,294,147	\$130,141,922 \$54,815,943	\$145,513,039 \$56,269,908	\$157,094,475 \$58,020,072
8 - East	Weisbrod Memorial County Hospital	same neath	Small	25	CAH*	\$682,550	\$313,971	\$40,294,147	\$416,931	\$601,285	\$505,137
8 - East	Wray Community District Hospital		Small	16	CAH*	\$4,382,585	\$3,861,254	\$5,724,106	\$7,912,110	\$9,852,849	\$13,382,526
8 - East 8 - East	Yuma District Hospital Colorado Plains Medical Center		Small Medium	15 50	CAH* Rural	\$69,974,749	\$73,252,293	\$81,663,000	\$89,123,000	\$87,221,000	\$85,042,105
8 - East	San Luis Valley Health Regional Medical Center	San Luis Valley	Medium	49	Rural	\$68,090,581	\$87,526,137	\$88,550,876	\$101,012,426	\$103,527,438	\$109,727,125
Total 9 - West	Animas Surgical Hospital		Small	551 12	Rural	\$424,135,959	\$489,633,075	\$539,619,058	\$615,048,029	\$656,370,506	\$690,693,799 \$84,346,377
9 - West	Aspen Valley Hospital		Small	25	CAH						\$41,938,444
9 - West	Grand River Hospital District		Small	25	CAH	\$28,580,545	\$30,007,038	\$36,571,902	\$49,926,952	\$47,027,922	\$53,941,678
9 - West 9 - West	Gunnison Valley Health Memorial Regional Health		Small Small	24 25	CAH CAH*	\$15,915,225	\$19,716,334	\$24,169,799	\$28,915,658	\$33,721,453	\$40,837,106
9 - West	Middle Park Medical Center - Kremmling		Small	23	CAH						
9 - West	Pagosa Springs Medical Center Pioneers Medical Center		Small	11	CAH*	\$2 270 7/2	\$3,565,699	\$5 474 E4F	\$4,061,055	\$2,013,947	\$28,167,669
9 - West 9 - West	Rangely District Hospital		Medium Small	40 25	CAH* CAH*	\$3,378,762 \$1,456,300	\$3,565,699 \$1,422,647	\$5,471,515 \$2,016,252	\$4,061,055 \$1,882,952	\$2,013,947 \$1,311,489	\$10,185,794
9 - West	Southwest Health System, Inc.		Small	25	CAH						
9 - West 9 - West	St. Vincent General Hospital District Delta County Memorial Hospital		Small Medium	25 49	CAH Rural	\$4,347,983 \$71,220,155	\$3,247,935 \$80,891,260	\$3,564,380 \$90,163,617	\$4,919,843 \$100,114,075	\$4,710,714 \$108,625,128	\$4,586,512 \$119,885,288
9 - West 9 - West	Mercy Regional Medical Center	Centura Health CHI	Medium	49 82	Rural	\$199,388,223	\$256,626,859	\$289,736,571	\$352,412,063	\$437,194,771	\$481,362,260
9 - West	Montrose Memorial Hospital		Medium	75	Rural						\$199,192,595
9 - West 9 - West	St. Anthony Summit Medical Center UCHealth Yampa Valley Medical Center	Centura Health CHI UCHealth	Medium Medium	35 39	Rural Rural	\$59,976,905	\$71,394,297	\$85,978,730	\$99,269,619	\$142,265,465 \$37,756,029	\$155,105,405 \$55,244,704
9 - West	Vail Health Hospital	Concaton	Medium	58	Rural	\$79,511,757	\$87,358,065	\$84,572,063	\$85,592,396	\$95,531,320	\$123,828,922
9 - West	Valley View Hospital		Medium	78 676	Rural	\$121,898,662	\$156,265,833	\$207,773,684	\$212,759,412 \$939,854,026	\$211,220,992 \$1,121,379,230	\$247,328,253 \$1,645,951,008
Total						\$585,674,517	\$710,495,966	\$830,018,514			

DOI	Hospital	System	Size	Beds		2014	2015	2016	2017	2018	2019
1 - Boulder	Avista Adventist Hospital	Centura Health Adventist		114	Urban	4118	4151	4225	4271	4616	465
1 - Boulder	Boulder Community Health		Large	167	Urban	8034	8470	8309	7985	7792	781
1 - Boulder 1 - Boulder	Good Samaritan Medical Center Longmont United Hospital	SCL Health Centura Health CHI	Large Large	234 186	Urban Urban	12414	12445	13282 6942	12880 6616	12413 5014	1179 442
Total				701		24566	25066	32758	31752	29835	2869
2 - Colorado Springs 2 - Colorado Springs	Children's Hospital Colorado Springs UCHealth Grandview Hospital	Children's Hospital CO UCHealth	Large Small	99 22		pened 5/28/2019 pened 1/1/2017			147	304	186 <sup>0</sup> 91
2 - Colorado Springs	UCHealth Pikes Peak Regional Hospital	UCHealth	Small	15	CAH					385	350
2 - Colorado Springs 2 - Colorado Springs	Penrose-St. Francis Health Services UCHealth Memorial Hospital Central	Centura Health CHI UCHealth	Large Large	522 553	Urban Urban	22735 19261	23009 24619	23102 26480	24343 27497	24801 28195	25430 27110
Total				1112		41996	47628	49582	51987	53685	53805
3 - Denver 3 - Denver	UCHealth Broomfield Hospital Castle Rock Adventist Hospital	UCHealth Centura Health Adventist	Medium Medium	40 55	Urban Op Urban	bened 9/1/2016 1727	2542	2 2606	126 2899	126 3364	292 3577
3 - Denver	National Jewish Health		Medium	46	Urban	71	61	37	37	49	50
3 - Denver 3 - Denver	OrthoColorado Hospital Children's Hospital Colorado	Centura Health CHI Children's Hospital CO	Medium Large	48 465	Urban Urban	2189 19123	2313 17547	2774 15062	2942 15415	3062 15214	2881 15060
3 - Denver	Denver Health Medical Center		Large	555	Urban	20626	20880	21205	20943	20963	19373
3 - Denver 3 - Denver	Littleton Adventist Hospital Lutheran Medical Center	Centura Health Adventist SCL Health	Large Large	231 362	Urban Urban	9192 15157	9544 15361	9265 15983	9202 15749	9900 15115	10061
3 - Denver	North Suburban Medical Center	HealthONE	Large	157	Urban	6704	7098	7717	7691	7708	7849
3 - Denver 3 - Denver	Parker Adventist Hospital Platte Valley Medical Center	Centura Health Adventist SCL Health	Large Large	170 98	Urban Urban	6890 3085	7392 2984	7823 3301	7634 3439	8218 3176	8231 3111
3 - Denver	Porter Adventist Hospital	Centura Health Adventist	Large	368	Urban	9608	9967	10026	9929	9924	8846
3 - Denver	Presbyterian/St. Luke's Medical Center	HealthONE	Large	680	Urban	11048	10661	11157	10919	11280	12087
3 - Denver 3 - Denver	Rose Medical Center Sky Ridge Medical Center	HealthONE HealthONE	Large Large	402 284	Urban Urban	12155 13522	11631 14971	11024 16029	11323 17020	11462 16373	11083 16163
3 - Denver	St. Anthony Hospital	Centura Health CHI	Large	237	Urban	10708	11781	11757	11749	11875	12205
3 - Denver 3 - Denver	St. Anthony North Health Campus St. Joseph Hospital	Centura Health CHI SCL Health	Large Large	100 400	Urban Urban	5792 17839	5329 18600	5770 19547	5584 19909	5525 19332	5996 19226
3 - Denver	Swedish Medical Center	HealthONE	Large	408	Urban	20401	19829	19476	19242	20146	20033
3 - Denver 3 - Denver	The Medical Center of Aurora UCHealth University of Colorado Hospital	HealthONE UCHealth	Large Large	346 699	Urban Urban	14953 28620	14940 30381	15327 31458	16456 31599	16842 31842	16344 32320
3 - Denver	HealthONE System (Charges by system until 2019		Luise	2277	orbail	78783	79130	80730	82651	83811	83559
Total 4 - Ft, Collins	Banner Fort Collins Medical Center	Banner Health	Small	6238 23	Urban Or	229410 Dened 4/3/2015	233812	237346 818	239807 1080	241496 1209	239649
4 - Ft. Collins	Estes Park Health	banner nedetti	Small	25	CAH	415	397	371	403	994	994
4 - Ft. Collins 4 - Ft. Collins	McKee Medical Center UCHealth Medical Center of the Rockies	Banner Health	Large	115 174	Urban Urban	4352 9513	3949 10589	3400 10869	3323 11989	3067 11934	2802
4 - Ft, Collins 4 - Ft, Collins	UCHealth Poudre Valley Hospital	UCHealth UCHealth	Large Large	255	Urban	14575	15348	14840	15744	15669	12085
Total	Colorado Comuna Unacital and Madical Contar			592	CALL	28855	30283	30298	32539	32873	32447
5 - Grand Junction 5 - Grand Junction	Colorado Canyons Hospital and Medical Center Community Hospital		Small Medium	25 44	CAH Urban			535	480	454	574 3136
5 - Grand Junction	St. Mary's Hospital & Medical Center, Inc.	SCL Health	Large	346	Urban	12600	12731	13103	12909	12767	12597
Total 6 - Greeley	UCHealth Longs Peak Hospital	UCHealth	Medium	415 51	Urban Or	12600 Dened 8/31/2017	12731	13638	13389	13221 2012	16307 2736
6 - Greeley	North Colorado Medical Center	Banner Health	Large	378	Urban	11963	10822	10283	10726	10399	9686
Total 7 - Pueblo	Parkview Medical Center		Large	479 350	Urban	11963 14459	10822 15673	10283 15774	10726 15630	12411 15382	12422
7 - Pueblo	St. Mary-Corwin Medical Center	Centura Health CHI	Large	408	Urban	5895	6081	6060	6381	5219	2028
Total 8 - East	Arkansas Valley Regional Medical Center		Medium	758 55	CAH	20354 1798	21754	21834 1533	22011 1589	20601 1310	18982
8 - East	East Morgan County Hospital	Banner Health	Small	25	CAH	469	412	409	376	464	499
8 - East 8 - East	Haxtun Hospital District Heart of the Rockies Regional Medical Center		Small Small	25 25	CAH CAH	1081	92 1088	107 1058	78 1090	110 1073	1089
8 - East	Keefe Memorial Health Service District		Small	25	CAH*	1001	1000	1050	1090	10/5	72
8 - East 8 - East	Kit Carson County Health Service District		Small Small	19 15	CAH* CAH*	14175	14424	14708	13748	13892	250
8 - East	Lincoln Community Hospital Melissa Memorial Hospital		Small	15	CAH	181	240	122		239	230
8 - East	Mt. San Rafael Hospital		Small	25	CAH*	776	672	636	679	600	543
8 - East 8 - East	Prowers Medical Center Rio Grande Hospital		Small Small	25 17	CAH CAH	479	476	487	561	590	1524 648
8 - East	San Luis Valley Health Conejos County Hospital	San Luis Valley	Small	17	CAH	134	130	138	123	156	161
8 - East 8 - East	Sedgwick County Health Center Southeast Colorado Hospital District		Small Small	15 23	CAH* CAH*	158 258	175 262	152 265	137 272	185 312	232
8 - East	Spanish Peaks Regional Health Center	_	Small	20	CAH*				203	240	277
8 - East 8 - East	St. Thomas More Hospital Sterling Regional MedCenter	Centura Health CHI Banner Health	Small Small	25 25	CAH Rural	1731 1115	1839 1228	1767 1086	1821 1034	1854 1106	1774
8 - East	Weisbrod Memorial County Hospital	banner nedetti	Small	25	CAH*	82	67	48	45	52	84
8 - East 8 - East	Wray Community District Hospital Yuma District Hospital		Small Small	16 15	CAH* CAH*	343	342	347	384	398	526
8 - East	Colorado Plains Medical Center		Medium	50	Rural	1668	1595	1393	1283	1106	1058
8 - East	San Luis Valley Health Regional Medical Center	San Luis Valley	Medium	49 551	Rural	2421	2378	2402	2323 25746	2388	2384
Total 9 - West	Animas Surgical Hospital		Small	12	Rural	26869	27419	26658	23740	26075	24101
9 - West 9 - West	Aspen Valley Hospital		Small	25	CAH	502	50/	F47	507	502	744
9 - West 9 - West	Grand River Hospital District Gunnison Valley Health		Small Small	25 24	CAH CAH	503 576	506 554	514 564	587 527	599 510	599
9 - West	Memorial Regional Health		Small	25	CAH*						
9 - West 9 - West	Middle Park Medical Center - Kremmling Pagosa Springs Medical Center		Small Small	23 11	CAH CAH						375
9 - West	Pioneers Medical Center		Medium	40	CAH*	199	216	300	267	473	509
9 - West 9 - West	Rangely District Hospital Southwest Health System, Inc.		Small Small	25 25	CAH* CAH	76	59	55	70	58	
9 - West	St. Vincent General Hospital District		Small	25	CAH	69	6	2	54	165	130
9 - West	Delta County Memorial Hospital	Conturn Health CIII	Medium	49	Rural	1820	1763	1561	1649	1590	1436
9 - West 9 - West	Mercy Regional Medical Center Montrose Memorial Hospital	Centura Health CHI	Medium Medium	82 75	Rural Rural	4180	4281	4365	4274	4194	4290
9 - West	St. Anthony Summit Medical Center	Centura Health CHI	Medium	35	Rural	1176	1251	1200	1313	1436	1294
9 - West 9 - West 9 - West	UCHealth Yampa Valley Medical Center Vail Health Hospital	UCHealth	Medium Medium	39 58	Rural Rural	1905	1811	1447 1847	1421 2075	1020 2144	1273

## Inpatient Charges Commercial

1 - Boulder     2 - Boulder     3 - Boulder     5 - Boulder     5 - Colorado Springs     2 - Colorado Springs     2 - Colorado Springs     2 - Colorado Springs     2 - Colorado Springs     5 - Denver     3 - Denver     3 - Denver     3 - Denver     3 - Denver     4 - Denver     5 - Denver	Avista Adventist Hospital Boulder Community Health Good Samaritan Medical Center Longmont United Hospital Children's Hospital Colorado Springs UCHealth Grandview Hospital UCHealth Grandview Hospital Penrose-St. Francis Health Services UCHealth Memorial Hospital Central UCHealth Broomfield Hospital Cente Dealth Grownfield Hospital	Centura Health Adventist SCL Health Centura Health CHI Children's Hospital CO UCHealth UCHealth Centura Health CHI	Large Large Large Large Large Small	114 167 234 186 701 99	Urban Urban Urban Urban	\$57,935,018 \$151,360,073 \$253,092,595	\$69,088,177 \$145,987,810 \$253,479,941	\$74,898,519 \$180,857,935 \$255,516,469 \$294,401,719	\$64,992,298 \$172,697,992 \$272,287,816	\$74,902,142 \$175,187,931 \$245,618,156	\$84,374,285 \$186,339,128 \$244,878,887
1 - Boulder     1 - Boulder     Total     2 - Colorado Springs     3 - Denver     4 - Denver     5 - Denver     5 - Denver	Good Samaritan Medical Center Longmont United Hospital Children's Hospital Colorado Springs UCHealth Pikes Peak Regional Hospital Perrose-St. Francis Health Services UCHealth Memorial Hospital Central UCHealth Broomfield Hospital	Centura Health CHI Children's Hospital CO UCHealth UCHealth Centura Health CHI	Large Large Large	234 186 701	Urban Urban	\$253,092,595	\$253,479,941	\$255,516,469	\$272,287,816	\$245,618,156	
1 - Boulder Total 2 - Colorado Springs 2 - Colorado Springs 2 - Colorado Springs 2 - Colorado Springs 2 - Colorado Springs 7 - Denver 3 - Denver 3 - Denver 3 - Denver 3 - Denver 3 - Denver	Longmont United Hospital Children's Hospital Colorado Springs UCHealth Grandview Hospital UCHealth Pikes Peak Regional Hospital Penrose-St. Francis Health Services UCHealth Memorial Hospital Central UCHealth Broomfield Hospital	Centura Health CHI Children's Hospital CO UCHealth UCHealth Centura Health CHI	Large Large	186 701	Urban						\$244,878,887
Total 2 - Colorado Springs 2 - Colorado Springs 2 - Colorado Springs 2 - Colorado Springs 2 - Colorado Springs Total 3 - Denver 3 - Denver 3 - Denver 3 - Denver 3 - Denver 4 - Denver	Children's Hospital Colorado Springs UCHealth Grandview Hospital UCHealth Pikes Peak Regional Hospital Penrose-St. Francis Health Services UCHealth Memorial Hospital Central UCHealth Broomfield Hospital	Children's Hospital CO UCHealth UCHealth Centura Health CHI	Large	701							\$61,732,320
2 - Colorado Springs 2 - Colorado Springs 2 - Colorado Springs 2 - Colorado Springs 2 - Colorado Springs 7 - Colorado Springs 3 - Denver 3 - Denver 3 - Denver 3 - Denver 3 - Denver	UCHealth Grandview Hospital UCHealth Pikes Peak Regional Hospital Penrose-St. Francis Health Services UCHealth Memorial Hospital Central UCHealth Broomfield Hospital	UCHealth UCHealth Centura Health CHI				\$462,387,686	\$468,555,928	\$805,674,642	\$136,740,798 \$646,718,904	\$65,058,218 \$560,766,447	\$577,324,621
2 - Colorado Springs 2 - Colorado Springs 2 - Colorado Springs Total 3 - Denver 3 - Denver 3 - Denver 3 - Denver 3 - Denver 3 - Denver	UCHealth Pikes Peak Regional Hospital Penrose-St. Francis Health Services UCHealth Memorial Hospital Central UCHealth Broomfield Hospital	UCHealth Centura Health CHI	Small		Urban (	Opened 5/28/2019	,,,	+++++,++	40.000.00000	4000,000,000	\$43,754,770
2 - Colorado Springs 2 - Colorado Springs Total 3 - Denver 3 - Denver 3 - Denver 3 - Denver 3 - Denver 3 - Denver	Penrose-St. Francis Health Services UCHealth Memorial Hospital Central UCHealth Broomfield Hospital	Centura Health CHI		22		Opened 1/1/2017				\$1,408,342	\$13,374,920
2 - Colorado Springs Total 3 - Denver 3 - Denver 3 - Denver 3 - Denver 3 - Denver 3 - Denver 3 - Denver	UCHealth Memorial Hospital Central UCHealth Broomfield Hospital		Small	15 522	CAH Urban	C228 205 547	6424 074 720	6442 295 042	\$443,214,363	\$342,166	\$904,561
Total 3 - Denver 3 - Denver 3 - Denver 3 - Denver 3 - Denver 3 - Denver	UCHealth Broomfield Hospital	UCHealth	Large Large	553	Urban	\$328,305,567 \$174,814,008	\$434,974,720 \$196,873,095	\$443,385,043 \$240,476,345	\$283,873,086	\$415,678,646 \$321,598,647	\$345,823,744 \$351,181,046
3 - Denver 3 - Denver 3 - Denver 3 - Denver 3 - Denver 3 - Denver		beneardh	Luise	1112	orban	\$503,119,574	\$631,847,815	\$683,861,388	\$727,087,449	\$739,027,801	\$711,284,271
3 - Denver 3 - Denver 3 - Denver 3 - Denver 3 - Denver		UCHealth	Medium	40		Opened 9/1/2016				\$908,363	\$3,737,104
3 - Denver 3 - Denver 3 - Denver	Castle Rock Adventist Hospital	Centura Health Adventist	Medium	55	Urban	\$32,522,744	\$52,408,833	\$53,756,620	\$56,389,984	\$63,351,778	\$59,668,032
3 - Denver 3 - Denver	National Jewish Health OrthoColorado Hospital	Centura Health CHI	Medium Medium	46 48	Urban Urban	\$227,614 \$85,393,746	\$95,882 \$97,235,893	\$79,327 \$118,382,104	\$102,018 \$115,246,646	\$438,037 \$122,433,333	\$334,928 \$110,280,508
3 - Denver	Children's Hospital Colorado	Children's Hospital CO	Large	465	Urban	\$495,002,464	\$530,136,157	\$541,339,633	\$551,374,378	\$658,196,927	\$668,724,461
- Denver	Denver Health Medical Center		Large	555	Urban	\$190,508,638	\$201,994,854	\$194,767,731	\$198,910,828	\$225,225,435	\$176,811,933
	Littleton Adventist Hospital	Centura Health Adventist	Large	231	Urban	\$191,235,656	\$242,038,540	\$235,830,943	\$211,291,803	\$210,579,218	\$222,700,794
	Lutheran Medical Center	SCL Health	Large	362	Urban	\$176,429,139	\$167,426,798	\$192,902,908	\$197,103,607	\$191,661,206	\$157,622,366
	North Suburban Medical Center Parker Adventist Hospital	HealthONE Centura Health Adventist	Large Large	157 170	Urban C Urban	Charges by system \$188,177,300	\$236,859,923	\$248,648,365	\$211,995,206	\$209,869,722	\$127,507,000 \$203,986,128
	Platte Valley Medical Center	SCL Health	Large	98	Urban	\$25,194,077	\$24,045,333	\$30,257,841	\$31,986,391	\$30,363,273	\$30,002,632
	Porter Adventist Hospital	Centura Health Adventist	Large	368	Urban	\$232,844,379	\$274,501,866	\$259,879,617	\$236,858,622	\$240,725,810	\$195,989,385
	Presbyterian/St. Luke's Medical Center	HealthONE	Large	680		harges by system					\$945,001,000
	Rose Medical Center	HealthONE	Large	402 284		harges by system					\$388,119,000 \$712,125,000
	Sky Ridge Medical Center St. Anthony Hospital	HealthONE Centura Health CHI	Large Large	284	Urban C Urban	201,570,206 \$291,570,206	\$374,854,245	\$366,589,883	\$307,643,729	\$308,402,588	\$712,125,000 \$291,605,293
	St. Anthony North Health Campus	Centura Health CHI	Large	100	Urban	\$50,489,587	\$84,105,425	\$74,788,959	\$57,812,815	\$72,032,646	\$87,275,313
3 - Denver	St. Joseph Hospital	SCL Health	Large	400	Urban	\$464,434,973	\$488,926,668	\$512,076,375	\$569,846,970	\$564,296,913	\$573,646,044
	Swedish Medical Center	HealthONE	Large	408		harges by system					\$717,881,000
	The Medical Center of Aurora	HealthONE	Large	346		Charges by system		6902 044 270	£1.000 (07.00)	61 133 040 400	\$345,389,000
	UCHealth University of Colorado Hospital HealthONE System (Charges by system until 2019	UCHealth HealthONE	Large	699 2277	Urban	\$724,454,958 \$2,359,911,000	\$833,949,667 \$2,471,439,000	\$893,911,249 \$2,789,718,000	\$1,009,687,296 \$3,090,528,000	\$1,132,049,190 \$3,309,665,000	\$1,236,770,278 \$3,236,022,000
Total		,		6238		\$5,508,396,480	\$6,080,019,084	\$6,512,929,555	\$6,846,778,292	\$7,340,199,439	\$7,255,956,657
	Banner Fort Collins Medical Center	Banner Health	Small	23		Opened 4/3/2015		\$9,162,228	\$9,073,671	\$11,691,126	\$12,628,469
	Estes Park Health		Small	25	CAH	\$2,189,500	\$2,400,413	\$2,266,301	\$2,284,706	\$3,018,515	\$1,810,476
	McKee Medical Center UCHealth Medical Center of the Rockies	Banner Health UCHealth	Large	115 174	Urban Urban	\$32,194,180 \$136,804,162	\$32,515,820 \$159,864,808	\$30,455,664 \$166,175,703	\$28,690,129 \$169,483,555	\$29,097,384 \$195,957,323	\$24,823,348 \$201,217,625
	UCHealth Poudre Valley Hospital	UCHealth	Large Large	255	Urban	\$150,207,414	\$151,005,676	\$147,435,233	\$151,035,060	\$152,118,205	\$162,681,648
Total				592		\$321,395,257	\$345,786,717	\$355,495,130	\$360,567,121	\$391,882,553	\$403,161,566
	Colorado Canyons Hospital and Medical Center		Small	25	CAH			\$4,577,735	\$3,575,978	\$3,362,652	\$1,626,939
	Community Hospital	CCI II. II.	Medium	44	Urban	6435 353 037	6424 242 400	6435 374 453	6400 ( 45 007	6422 (02.450	\$32,220,451
Fotal	St. Mary's Hospital & Medical Center, Inc.	SCL Health	Large	346 415	Urban	\$135,253,837 \$135,253,837	\$121,312,188 \$121,312,188	\$135,261,153 \$139,838,888	\$123,645,027 \$127,221,005	\$122,603,450 \$125,966,102	\$121,587,847 \$155,435,237
	UCHealth Longs Peak Hospital	UCHealth	Medium	51	Urban (	Opened 8/31/2017	\$121,512,100	\$157,050,000	\$127,221,005	\$25,395,042	\$40,057,382
	North Colorado Medical Center	Banner Health	Large	378	Urban	\$110,103,193	\$112,445,324	\$107,478,336	\$106,262,664	\$105,494,340	\$111,597,809
Total				479		\$110,103,193	\$112,445,324	\$107,478,336	\$106,262,664	\$130,889,382	\$151,655,191
	Parkview Medical Center	Conturn Health CHI	Large	350	Urban	\$245,321,336	\$259,470,696	\$289,649,276	\$309,859,461	\$355,222,234	\$157,561,436
Total	St. Mary-Corwin Medical Center	Centura Health CHI	Large	408 758	Urban	\$45,143,234 \$290,464,570	\$64,301,749 \$323,772,445	\$64,098,453 \$353,747,729	\$70,708,183 \$380,567,644	\$52,892,529 \$408,114,763	\$21,396,016 \$178,957,452
8 - East	Arkansas Valley Regional Medical Center		Medium	55	CAH	\$4,146,632	\$2,419,738	\$4,062,705	\$3,920,610	\$2,054,769	\$1,922,209
	East Morgan County Hospital	Banner Health	Small	25	CAH	\$1,407,115	\$1,148,290	\$1,846,215	\$1,443,972	\$1,551,112	\$1,782,972
	Haxtun Hospital District		Small	25	CAH	AF 000 004	\$239,658	\$67,427	\$302,964	\$14,292	AF 100 301
	Heart of the Rockies Regional Medical Center Keefe Memorial Health Service District		Small Small	25 25	CAH CAH*	\$5,890,801	\$6,783,564	\$7,090,566	\$5,174,633	\$4,764,384	\$5,408,386 \$114,993
	Kit Carson County Health Service District		Small	19	CAH*	\$384,004	\$128,997	\$292,347	\$98,345	\$104,028	Ş114,775
B - East	Lincoln Community Hospital		Small	15	CAH*		,		1		\$110,337
	Melissa Memorial Hospital		Small	15	CAH	\$456,338	\$322,188	\$188,015		\$955,151	\$369,270
	Mt. San Rafael Hospital		Small	25	CAH*	\$1,372,633	\$1,403,526	\$1,663,129	\$1,301,393	\$2,486,417	\$3,053,972
	Prowers Medical Center Rio Grande Hospital		Small Small	25 17	CAH CAH	\$410,255	\$657,974	\$684,212	\$439,087	\$570,887	\$1,472,719 \$603,858
	San Luis Valley Health Conejos County Hospital	San Luis Valley	Small	17	CAH	\$21,095	\$53,186	\$112,490	\$64,629	\$12,594	\$52,905
8 - East	Sedgwick County Health Center		Small	15	CAH*	\$166,663	\$394,927	\$368,109	\$320,279	\$374,470	\$304,830
	Southeast Colorado Hospital District		Small	23	CAH*	\$179,141	\$316,189	\$137,042	\$248,120	-\$122,682	\$357,910
	Spanish Peaks Regional Health Center St. Thomas More Hospital	Centura Health CHI	Small Small	20 25	CAH* CAH	\$10,449,043	\$12,670,199	\$9,697,893	\$222,409 \$12,477,879	\$206,173 \$12,906,273	\$133,603 \$10,845,348
	Sterling Regional MedCenter	Banner Health	Small	25	Rural	\$3,435,679	\$6,981,140	\$4,685,421	\$4,866,745	\$5,159,663	\$4,613,531
	Weisbrod Memorial County Hospital		Small	25	CAH*	\$86,988	\$154,743	\$11,257		\$4,858	\$28,080
8 - East	Wray Community District Hospital		Small	16	CAH*	\$1,136,675	\$1,665,862	\$1,470,669	\$1,739,560	\$2,595,473	\$2,506,732
	Yuma District Hospital		Small	15	CAH*	\$12 222 047	CO 744 250	\$10,237,800	\$10 442 502	\$0 720 247	¢9 370 033
	Colorado Plains Medical Center San Luis Valley Health Regional Medical Center	San Luis Valley	Medium Medium	50 49	Rural Rural	\$12,322,817 \$6,492,705	\$9,744,258 \$7,076,919	\$7,668,413	\$10,463,503 \$8,110,711	\$9,720,267 \$8,455,977	\$8,379,932 \$8,590,182
Total				551		\$48,358,584	\$52,161,358	\$50,283,710	\$51,194,840	\$51,814,107	\$50,651,770
9 - West	Animas Surgical Hospital		Small	12	Rural						\$10,000,872
	Aspen Valley Hospital		Small	25	CAH	63 504 304	\$2,803,879	\$2,905,640	62 (0) 007	64 000 027	\$12,895,084
	Grand River Hospital District Gunnison Valley Health		Small Small	25 24	CAH CAH	\$3,581,291 \$4,694,178	\$2,803,879 \$3,682,198	\$2,905,640 \$3,963,817	\$3,686,897 \$4,255,785	\$4,990,937 \$4,301,781	\$4,973,745 \$4,430,669
	Memorial Regional Health		Small	24	CAH*	\$1,074,170	\$3,002,170	\$3,703,017	÷1,255,765	÷1,501,701	÷,,-50,007
9 - West	Middle Park Medical Center - Kremmling		Small	23	CAH						
	Pagosa Springs Medical Center		Small	11	CAH	A	A	A	A	A	\$2,251,212
	Pioneers Medical Center Rangely District Hospital		Medium Small	40 25	CAH* CAH*	\$1,639,565 \$105,341	\$1,050,482 \$111,537	\$1,731,624 \$154,834	\$1,403,411 \$43,386	\$3,298,076 \$70,862	\$4,733,459
	Southwest Health System, Inc.		Small	25	CAH	105,541	/دد,۱۱۱ډ	4ده,4د ا ډ	242,200	\$70,002	
	St. Vincent General Hospital District		Small	25	CAH	\$233,880	\$8,067		\$262,059	\$169,974	\$319,547
9 - West	Delta County Memorial Hospital		Medium	49	Rural	\$5,968,214	\$5,678,365	\$5,588,862	\$5,143,811	\$5,814,198	\$5,708,659
	Mercy Regional Medical Center	Centura Health CHI	Medium	82	Rural	\$52,185,612	\$66,485,838	\$74,639,755	\$75,062,630	\$73,918,505	\$71,094,642
	Montrose Memorial Hospital St. Anthony Summit Medical Center	Centura Health CHI	Medium Medium	75 35	Rural Rural	\$31,355,170	\$32,642,584	\$32,741,994	\$30,544,752	\$34,794,593	\$13,310,624 \$25,730,716
	UCHealth Yampa Valley Medical Center	UCHealth	Medium	39	Rural	\$51,555,170	452,042,504	432,741,774		\$13,307,147	\$17,910,280
9 - West	Vail Health Hospital		Medium	58	Rural	\$52,925,538	\$46,498,083	\$50,925,665	\$53,851,017	\$52,997,848	\$56,104,801
9 - West Total	Valley View Hospital		Medium	78 676	Rural	\$38,672,841 \$191,361,630	\$42,790,855 \$201,751,888	\$49,719,282 \$222,371,472	\$45,961,488 \$220,215,236	\$45,980,745 \$239,644,666	\$3,158,306 \$232,622,615

# Inpatient Charges Medicaid

DOI	Hospital	System	Size	Beds		2014	2015	2016	2017	2018	2019
1 - Boulder	Avista Adventist Hospital	Centura Health Adventist	Large	114	Urban	\$27,176,009	\$31,032,458	\$32,699,201	\$32,430,207	\$39,787,521	\$42,709,002
	Boulder Community Health		Large	167	Urban	\$55,132,516	\$69,285,205	\$61,582,891	\$63,927,545	\$71,049,557	\$55,356,577
	Good Samaritan Medical Center	SCL Health	Large	234	Urban	\$41,379,844	\$54,105,066	\$61,618,513	\$66,417,211	\$70,571,261	\$60,827,816
1 - Boulder Total	Longmont United Hospital	Centura Health CHI	Large	186 701	Urban	\$123,688,369	\$154,422,729	\$155,900,605	\$41,638,636 \$204,413,598	\$57,291,140 \$238,699,479	\$57,396,226 \$216,289,621
2 - Colorado Springs	Children's Hospital Colorado Springs	Children's Hospital CO	Large	99	Urban (	Opened 5/28/2019	\$15 ij i <u>22</u> ,727	\$155,766,665	2201,110,070	\$250,077,177	\$88,141,193
	UCHealth Grandview Hospital	UCHealth	Small	22		Opened 1/1/2017				\$1,948,782	\$7,232,087
2 - Colorado Springs	UCHealth Pikes Peak Regional Hospital	UCHealth	Small	15	CAH	6407 444 402	64.42.207.244	6454 047 530	6470 (70 005	\$189,983	\$1,043,769
	Penrose-St. Francis Health Services UCHealth Memorial Hospital Central	Centura Health CHI UCHealth	Large Large	522 553	Urban Urban	\$107,411,493 \$146,397,180	\$142,287,316 \$215,288,551	\$156,067,529 \$339,110,630	\$179,679,895 \$406,630,422	\$218,712,038 \$481,484,080	\$250,677,215 \$514,127,670
Total	ocheater memorial riospital central	ocheatth	Large	1112	orban	\$253,808,673	\$357,575,867	\$495,178,160	\$586,310,317	\$702,334,883	\$773,080,741
3 - Denver	UCHealth Broomfield Hospital	UCHealth	Medium	40	Urban (	Opened 9/1/2016			1 , , -	\$716,449	\$5,671,056
	Castle Rock Adventist Hospital	Centura Health Adventist	Medium	55	Urban	\$6,030,873	\$10,891,317	\$16,685,443	\$17,326,367	\$24,926,970	\$25,059,884
	National Jewish Health OrthoColorado Hospital	Centura Health CHI	Medium	46 48	Urban Urban	\$263,333	\$283,477	\$137,959	\$199,559 \$96,337	\$188,494 \$20,244	\$214,388 -\$116,581
	Children's Hospital Colorado	Children's Hospital CO	Medium Large	465	Urban	\$722,858,138	\$697,378,052	\$186 \$687,531,079	\$734,977,674	\$823,997,181	\$783,645,228
	Denver Health Medical Center		Large	555	Urban	\$493,579,453	\$532,587,821	\$497,746,522	\$475,173,028	\$494,114,825	\$497,472,447
	Littleton Adventist Hospital	Centura Health Adventist	Large	231	Urban	\$57,031,934	\$61,952,852	\$65,914,078	\$71,847,714	\$74,498,094	\$69,399,555
	Lutheran Medical Center	SCL Health	Large	362	Urban	\$109,465,256	\$128,980,084	\$140,767,758	\$155,759,312	\$163,212,357	\$128,680,536
	North Suburban Medical Center Parker Adventist Hospital	HealthONE Centura Health Adventist	Large Large	157 170	Urban	Charges by system \$36,131,010	\$48,134,922	\$61,759,147	\$59,255,783	\$60,879,157	\$248,358,000 \$72,827,287
	Platte Valley Medical Center	SCL Health	Large	98	Urban	\$22,668,056	\$20,684,355	\$24,500,882	\$31,831,587	\$28,762,958	\$28,595,821
3 - Denver	Porter Adventist Hospital	Centura Health Adventist	Large	368	Urban	\$74,059,680	\$107,789,573	\$91,047,808	\$103,331,901	\$114,008,587	\$105,134,652
	Presbyterian/St. Luke's Medical Center	HealthONE	Large	680		Charges by system					\$753,935,000
	Rose Medical Center Sky Ridge Medical Center	HealthONE HealthONE	Large Large	402 284		Charges by system Charges by system					\$182,577,000 \$175,274,000
	St. Anthony Hospital	Centura Health CHI	Large	284	Urban	\$117,614,766	\$159,663,584	\$193,790,165	\$197,775,126	\$199,296,075	\$175,274,000 \$190,872,842
3 - Denver	St. Anthony North Health Campus	Centura Health CHI	Large	100	Urban	\$53,179,280	\$54,813,024	\$67,008,862	\$56,056,435	\$51,570,753	\$64,253,171
3 - Denver	St. Joseph Hospital	SCL Health	Large	400	Urban	\$115,893,182	\$181,036,591	\$205,987,924	\$245,359,729	\$239,118,714	\$258,108,721
	Swedish Medical Center	HealthONE	Large	408		Charges by system					\$545,455,000
	The Medical Center of Aurora UCHealth University of Colorado Hospital	HealthONE UCHealth	Large Large	346 699	Urban ( Urban	Charges by system \$522,963,469	until 2019 \$617,995,089	\$731,486,577	\$812,930,291	\$930,034,562	\$372,678,000 \$960,966,433
	HealthONE System (Charges by system until 2019		Laige	2277	orban	\$1,138,972,000	\$1,401,287,000	\$1,644,728,000	\$1,844,845,000		\$2,278,277,000
Total				6238		\$3,470,710,430	\$4,023,477,740	\$4,429,092,389	\$4,806,765,843	\$5,310,155,421	\$5,469,208,685
	Banner Fort Collins Medical Center	Banner Health	Small	23		Opened 4/3/2015		\$6,580,909	\$9,455,684	\$8,407,964	\$8,897,626
	Estes Park Health McKee Medical Center	Banner Health	Small	25 115	CAH Urban	\$806,609	\$2,241,874 \$20,448,864	\$1,423,349	\$1,756,525 \$21,536,475	\$2,120,970 \$21,194,784	\$2,434,188 \$19,394,289
	UCHealth Medical Center of the Rockies	UCHealth	Large Large	174	Urban	\$19,065,221 \$47,234,567	\$68,586,275	\$23,580,823 \$70,515,047	\$74,211,688	\$86,659,914	\$86,192,503
	UCHealth Poudre Valley Hospital	UCHealth	Large	255	Urban	\$63,891,013	\$82,196,619	\$87,120,773	\$100,611,897	\$109,403,706	\$106,548,154
Total				592		\$130,997,411	\$173,473,633	\$189,220,900	\$207,572,269	\$227,787,338	\$223,466,760
	Colorado Canyons Hospital and Medical Center		Small	25	CAH			\$544,743	\$360,645	\$474,195	\$424,141
	Community Hospital St. Mary's Hospital & Medical Center, Inc.	SCL Health	Medium Large	44 346	Urban Urban	\$137,279,612	\$136,773,861	\$141,923,752	\$142,761,882	\$140,285,549	\$23,252,984 \$156,707,606
Total	se mary's hospitat a medical center, me.	See ficately	Laige	415	orban	\$137,279,612	\$136,773,861	\$142,468,495	\$143,122,527	\$140,759,744	\$180,384,731
	UCHealth Longs Peak Hospital	UCHealth	Medium	51	Urban (	Opened 8/31/2017	,	. ,,	, ,.	\$16,534,050	\$27,348,810
	North Colorado Medical Center	Banner Health	Large	378	Urban	\$83,504,624	\$102,837,074	\$117,625,970	\$132,438,930	\$130,798,005	\$126,059,051
Total 7 - Pueblo	Participant Madical Conton		1.0.000	479	United	\$83,504,624	\$102,837,074	\$117,625,970	\$132,438,930	\$147,332,055	\$153,407,861
	Parkview Medical Center St. Mary-Corwin Medical Center	Centura Health CHI	Large Large	350 408	Urban Urban	\$120,331,363 \$50,366,204	\$158,481,810 \$58,987,477	\$186,224,471 \$67,644,708	\$214,592,118 \$77,036,728	\$232,682,293 \$66,445,541	\$261,701,089 \$26,135,384
Total	St. Mary convinnedical center	centura ricateri erri	Large	758	orban	\$170,697,567	\$217,469,287	\$253,869,179	\$291,628,846	\$299,127,834	\$287,836,473
	Arkansas Valley Regional Medical Center		Medium	55	CAH	\$4,359,825	\$3,098,461	\$4,300,822	\$4,439,560	\$4,487,568	\$5,163,289
	East Morgan County Hospital	Banner Health	Small	25	CAH	\$1,856,250	\$878,375	\$1,722,962	\$2,100,450	\$2,361,419	\$1,465,389
	Haxtun Hospital District Heart of the Rockies Regional Medical Center		Small Small	25 25	CAH CAH	\$3,946,038	\$679,092 \$3,594,221	\$603,206 \$3,547,271	\$781,701 \$3,272,768	\$717,790 \$3,521,364	\$4,403,026
	Keefe Memorial Health Service District		Small	25	CAH*	\$3,740,030	\$5,574,221	\$3,347,271	\$5,272,700	\$3,JZ1,J04	\$32,183
	Kit Carson County Health Service District		Small	19	CAH*	\$175,643	\$33,129	\$408,855	\$33,312	\$34,244	1. 7
	Lincoln Community Hospital		Small	15	CAH*						\$190,875
	Melissa Memorial Hospital		Small	15	CAH	\$128,681	\$190,872	\$253,057	62 646 709	\$482,579	\$301,099
	Mt. San Rafael Hospital Prowers Medical Center		Small Small	25 25	CAH* CAH	\$2,097,534	\$2,461,595	\$2,892,447	\$2,616,798	\$1,903,072	\$1,639,710 \$2,679,491
	Rio Grande Hospital		Small	17	CAH	\$494,314	\$652,642	\$486,363	\$763,711	\$656,016	\$455,905
8 - East	San Luis Valley Health Conejos County Hospital	San Luis Valley	Small	17	CAH	\$104,966	\$174,213	\$300,403	\$130,726	\$187,006	\$175,077
	Sedgwick County Health Center		Small	15	CAH*	\$1,600,862	\$1,537,250	\$1,374,787	\$1,526,827	\$1,832,859	\$313,828
	Southeast Colorado Hospital District Spanish Peaks Regional Health Center		Small Small	23 20	CAH* CAH*	\$3,095,954	\$3,720,335	\$3,504,765	\$3,476,010 \$368,929	\$3,574,852 \$400,427	\$221,140 \$813,820
	St. Thomas More Hospital	Centura Health CHI	Small	20	CAH	\$11,576,565	\$15,360,427	\$14,867,115	\$16,466,865	\$15,487,532	\$16,605,508
8 - East	Sterling Regional MedCenter	Banner Health	Small	25	Rural	\$4,366,347	\$4,391,400	\$5,022,309	\$5,128,536	\$5,576,085	\$5,692,908
	Weisbrod Memorial County Hospital		Small	25	CAH*	\$922,398	\$999,556	\$1,125,634	\$1,012,881	\$913,461	\$7,200
	Wray Community District Hospital		Small	16	CAH*	\$920,553	\$1,117,529	\$1,390,831	\$1,598,772	\$1,430,890	\$2,427,602
	Yuma District Hospital Colorado Plains Medical Center		Small Medium	15 50	CAH* Rural	\$8,696,576	\$10,204,971	\$8,599,602	\$9,512,624	\$9,317,924	\$8,989,664
8 - East	San Luis Valley Health Regional Medical Center	San Luis Valley	Medium	49	Rural	\$10,704,422	\$13,506,153	\$13,450,934	\$13,109,585	\$16,523,522	\$13,742,240
Total				551		\$55,046,928	\$62,600,221	\$63,851,363	\$66,340,055	\$69,408,611	\$65,319,954
	Animas Surgical Hospital		Small	12	Rural						\$1,191,130
			Small	25	CAH CAH	\$2,007,455	\$3,385,160	\$2,747,330	\$2,906,862	\$4,018,722	\$2,631,394 \$4,003,956
9 - West	Aspen Valley Hospital		Small								,000,700
9 - West 9 - West	Aspen Valley Hospital Grand River Hospital District		Small Small	25 24							\$1,860.997
9 - West 9 - West 9 - West 9 - West	Aspen Valley Hospital Grand River Hospital District Gunnison Valley Health Memorial Regional Health		Small Small Small	25 24 25	CAH CAH*	\$1,478,311	\$1,716,219	\$1,936,009	\$1,986,130	\$2,077,480	\$1,860,997
9 - West 9 - West 9 - West 9 - West 9 - West	Aspen Valley Hospital Grand River Hospital District Gunnison Valley Health Memorial Regional Health Middle Park Medical Center - Kremmling		Small Small Small	24 25 23	CAH CAH* CAH						
9 - West 9 - West 9 - West 9 - West 9 - West 9 - West	Aspen Valley Hospital Grand River Hospital District Gunnison Valley Health Memorial Regional Health Middle Park Medical Center - Kremmling Pagosa Springs Medical Center		Small Small Small Small	24 25 23 11	CAH CAH* CAH CAH	\$1,478,311	\$1,716,219	\$1,936,009	\$1,986,130	\$2,077,480	\$816,926
9 - West 9 - West 9 - West 9 - West 9 - West 9 - West 9 - West	Aspen Valley Hospital Grand River Hospital District Gunnison Valley Health Memorial Regional Health Middle Park Medical Center - Kremmling Pagosa Springs Medical Center Pioneers Medical Center		Small Small Small Small Medium	24 25 23 11 40	CAH CAH* CAH CAH CAH*	\$1,478,311 \$915,633	\$1,716,219 \$238,746	\$1,936,009 \$247,375	\$1,986,130 \$623,738	\$2,077,480 \$363,533	
9 - West 9 - West	Aspen Valley Hospital Grand River Hospital District Gunnison Valley Health Memorial Regional Health Middle Park Medical Center - Kremmling Pagosa Springs Medical Center Pioneers Medical Center Rangely District Hospital		Small Small Small Small Medium Small	24 25 23 11 40 25	CAH CAH* CAH CAH CAH* CAH*	\$1,478,311	\$1,716,219	\$1,936,009	\$1,986,130	\$2,077,480	\$816,926
9 - West 9 - West	Aspen Valley Hospital Grand River Hospital District Gunnison Valley Health Memorial Regional Health Middle Park Medical Center - Kremmling Pagosa Springs Medical Center Pioneers Medical Center		Small Small Small Small Medium	24 25 23 11 40	CAH CAH* CAH CAH CAH*	\$1,478,311 \$915,633	\$1,716,219 \$238,746	\$1,936,009 \$247,375	\$1,986,130 \$623,738 \$15,685 \$111,941	\$2,077,480 \$363,533 \$35,667 \$201,519	\$816,926 \$910,395 \$206,962
9 - West 9 - West	Aspen Valley Hospital Grand River Hospital District Gunnison Valley Health Memorial Regional Health Middle Park Medical Center - Kremmling Pagosa Springs Medical Center Pioneers Medical Center Rangely District Hospital Southwest Health System, Inc. St. Vincent General Hospital District Delta County Memorial Hospital		Small Small Small Small Medium Small Small Small Medium	24 25 23 11 40 25 25 25 25 49	CAH CAH* CAH CAH CAH* CAH* CAH CAH Rural	\$1,478,311 \$915,633 \$34,571 \$386,320 \$5,252,491	\$1,716,219 \$238,746 \$107,769 \$21,184 \$6,292,197	\$1,936,009 \$247,375 \$100,140 \$45,102 \$5,527,600	\$1,986,130 \$623,738 \$15,685 \$111,941 \$7,009,089	\$2,077,480 \$363,533 \$35,667 \$201,519 \$6,183,377	\$816,926 \$910,395 \$206,962 \$5,875,866
9 - West 9 - West	Aspen Valley Hospital Grand River Hospital District Gunnison Valley Health Memorial Regional Health Middle Park Medical Center - Kremmling Pagosa Springs Medical Center Pioneers Medical Center Rangely District Hospital Southwest Health System, Inc. St. Vincent General Hospital District Delta County Memorial Hospital Mercy Regional Medical Center	Centura Health CHI	Small Small Small Medium Small Small Small Medium Medium	24 25 23 11 40 25 25 25 25 49 82	CAH CAH* CAH CAH* CAH* CAH CAH CAH Rural Rural	\$1,478,311 \$915,633 \$34,571 \$386,320	\$1,716,219 \$238,746 \$107,769 \$21,184	\$1,936,009 \$247,375 \$100,140 \$45,102	\$1,986,130 \$623,738 \$15,685 \$111,941	\$2,077,480 \$363,533 \$35,667 \$201,519	\$816,926 \$910,395 \$206,962 \$5,875,866 \$44,103,768
9 - West 9 - West	Aspen Valley Hospital Grand River Hospital District Gunnison Valley Health Memorial Regional Health Middle Park Medical Center - Kremmling Pagosa Springs Medical Center Pioneers Medical Center Rangely District Hospital Southwest Health System, Inc. St. Vincent General Hospital District Delta County Memorial Hospital Mercy Regional Medical Center Montrose Memorial Hospital		Small Small Small Small Small Small Small Medium Medium	24 25 23 11 40 25 25 25 25 49 82 75	CAH CAH* CAH CAH* CAH* CAH CAH Rural Rural Rural	\$1,478,311 \$915,633 \$34,571 \$386,320 \$5,252,491 \$19,571,029	\$1,716,219 \$238,746 \$107,769 \$21,184 \$6,292,197 \$29,137,202	\$1,936,009 \$247,375 \$100,140 \$45,102 \$5,527,600 \$31,242,490	\$1,986,130 \$623,738 \$15,685 \$111,941 \$7,009,089 \$38,900,153	\$2,077,480 \$363,533 \$35,667 \$201,519 \$6,183,377 \$42,513,255	\$816,926 \$910,395 \$206,962 \$5,875,866 \$44,103,768 \$11,649,677
9 - West 9 - West	Aspen Valley Hospital Grand River Hospital District Gunnison Valley Health Memorial Regional Health Middle Park Medical Center - Kremmling Pagosa Springs Medical Center Pioneers Medical Center Rangely District Hospital Southwest Health System, Inc. St. Vincent General Hospital District Delta County Memorial Hospital Mercy Regional Medical Center	Centura Health CHI Centura Health CHI UCHealth	Small Small Small Medium Small Small Small Medium Medium	24 25 23 11 40 25 25 25 25 49 82	CAH CAH* CAH CAH* CAH* CAH CAH CAH Rural Rural	\$1,478,311 \$915,633 \$34,571 \$386,320 \$5,252,491	\$1,716,219 \$238,746 \$107,769 \$21,184 \$6,292,197	\$1,936,009 \$247,375 \$100,140 \$45,102 \$5,527,600	\$1,986,130 \$623,738 \$15,685 \$111,941 \$7,009,089	\$2,077,480 \$363,533 \$35,667 \$201,519 \$6,183,377	\$816,926 \$910,395 \$206,962 \$5,875,866 \$44,103,768
9 - West 9 - West	Aspen Valley Hospital Grand River Hospital District Gunnison Valley Health Middle Park Medical Center - Kremmling Pagosa Springs Medical Center Pioneers Medical Center Rangely District Hospital Southwest Health System, Inc. St. Vincent General Hospital District Delta County Memorial Hospital Mercy Regional Medical Center Montrose Memorial Hospital St. Anthony Summit Medical Center	Centura Health CHI	Small Small Small Small Small Small Small Medium Medium Medium	24 25 23 11 40 25 25 25 25 49 82 75 35	CAH CAH* CAH CAH* CAH* CAH* CAH Rural Rural Rural Rural	\$1,478,311 \$915,633 \$34,571 \$386,320 \$5,252,491 \$19,571,029	\$1,716,219 \$238,746 \$107,769 \$21,184 \$6,292,197 \$29,137,202	\$1,936,009 \$247,375 \$100,140 \$45,102 \$5,527,600 \$31,242,490	\$1,986,130 \$623,738 \$15,685 \$111,941 \$7,009,089 \$38,900,153	\$2,077,480 \$363,533 \$35,667 \$201,519 \$6,183,377 \$42,513,255 \$8,551,505	\$816,926 \$910,395 \$206,962 \$5,875,866 \$44,103,768 \$11,649,677 \$9,861,260 \$6,690,331 \$8,264,410
9 - West 9 - West	Aspen Valley Hospital Grand River Hospital District Gunnison Valley Health Memorial Regional Health Middle Park Medical Center - Kremmling Pagosa Springs Medical Center Pioneers Medical Center Rangely District Hospital Southwest Health System, Inc. St. Vincent General Hospital District Delta County Memorial Hospital Mercy Regional Medical Center Montrose Memorial Hospital St. Anthony Summit Medical Center Uchealth Yampa Valley Medical Center	Centura Health CHI	Small Small Small Small Small Small Small Medium Medium Medium Medium	24 25 23 11 40 25 25 25 25 49 82 75 35 39	CAH CAH* CAH CAH* CAH* CAH* CAH Rural Rural Rural Rural	\$1,478,311 \$915,633 \$34,571 \$386,320 \$5,252,491 \$19,571,029 \$6,036,534	\$1,716,219 \$238,746 \$107,769 \$21,184 \$6,292,197 \$29,137,202 \$7,824,312	\$1,936,009 \$247,375 \$100,140 \$45,102 \$5,527,600 \$31,242,490 \$8,414,091	\$1,986,130 \$623,738 \$15,685 \$111,941 \$7,009,089 \$38,900,153 \$7,735,260	\$2,077,480 \$363,533 \$35,667 \$201,519 \$6,183,377 \$42,513,255 \$8,551,505 \$4,295,269	\$816,926 \$910,395 \$206,962 \$5,875,866 \$44,103,768 \$11,649,677 \$9,861,260 \$6,690,331

## Inpatient Charges Medicare

DOI	Hospital	System	Size	Beds		2014	2015	2016	2017	2018	2019
- Boulder	Avista Adventist Hospital	Centura Health Adventist	Large	114	Urban	\$38,603,794	\$45,742,877	\$46,433,124	\$49,390,068	\$52,647,942	\$62,823,449
- Boulder - Boulder	Boulder Community Health Good Samaritan Medical Center	SCL Health	Large Large	167 234	Urban Urban	\$217,445,209 \$342,443,448	\$268,256,247 \$359,093,399	\$288,962,415 \$388,755,738	\$343,293,886 \$409,314,761	\$330,309,845 \$413,763,629	\$372,368,244 \$415,828,723
- Boulder	Longmont United Hospital	Centura Health CHI	Large	186	Urban	\$342,443,440	\$557,075,577	\$300,733,730	\$121,198,700	\$161,154,242	\$152,263,423
otal				701		\$598,492,451	\$673,092,523	\$724,151,277	\$923,197,414	\$957,875,658	\$1,003,283,839
- Colorado Springs - Colorado Springs	Children's Hospital Colorado Springs UCHealth Grandview Hospital	Children's Hospital CO UCHealth	Large Small	99 22		Opened 5/28/2019 Opened 1/1/2017				\$3,034,947	\$26,807,989
		UCHealth	Small	15	CAH	opened 17172017				\$1,079,828	\$4,688,954
- Colorado Springs		Centura Health CHI	Large	522	Urban	\$557,443,792	\$587,496,457	\$608,072,994	\$688,555,806	\$857,000,305	\$967,303,990
	UCHealth Memorial Hospital Central	UCHealth	Large	553	Urban	\$401,767,599	\$437,240,656	\$488,358,492	\$574,409,907	\$689,462,074	\$778,494,88
otal - Denver	UCHealth Broomfield Hospital	UCHealth	Medium	<u>1112</u> 40	Urban (	\$959,211,391 Opened 9/1/2016	\$1,024,737,113	\$1,096,431,486	\$1,262,965,713	\$1,550,577,154 \$708,320	\$1,777,295,820
- Denver	Castle Rock Adventist Hospital	Centura Health Adventist	Medium	55	Urban	\$34,429,744	\$51,075,421	\$50,875,151	\$68,702,201	\$77,027,963	\$82,316,220
- Denver	National Jewish Health		Medium	46	Urban	\$43,830	\$103,289			\$79,654	\$194,384
- Denver	OrthoColorado Hospital	Centura Health CHI	Medium	48	Urban	\$87,211,609	\$95,442,622	\$134,424,274	\$149,852,034	\$157,555,051	\$162,094,02
- Denver - Denver	Children's Hospital Colorado Denver Health Medical Center	Children's Hospital CO	Large Large	465 555	Urban Urban	\$4,819,377 \$145,748,473	\$9,984,117 \$158,821,875	\$12,483,355 \$140,471,622	\$2,996,759 \$148,685,013	\$6,193,287 \$169,399,382	\$4,643,53 \$227,087,30
- Denver	Littleton Adventist Hospital	Centura Health Adventist	Large	231	Urban	\$262,221,484	\$299,640,994	\$312,454,442	\$344,234,271	\$399,301,613	\$409,975,14
- Denver	Lutheran Medical Center	SCL Health	Large	362	Urban	\$363,381,001	\$386,952,989	\$435,450,786	\$474,522,803	\$485,367,250	\$426,876,86
- Denver	North Suburban Medical Center	HealthONE	Large	157		Charges by system					\$339,391,000
- Denver	Parker Adventist Hospital	Centura Health Adventist	Large	170 98	Urban Urban	\$153,748,667 \$43,611,184	\$185,661,213	\$213,241,281 \$50,354,097	\$237,160,695 \$56,547,513	\$272,289,423 \$61,021,214	\$271,916,568 \$54,729,684
- Denver - Denver	Platte Valley Medical Center Porter Adventist Hospital	SCL Health Centura Health Adventist	Large Large	368	Urban	\$347,374,789	\$38,908,603 \$383,651,362	\$416,459,542	\$424,005,118	\$436,382,456	\$417,711,026
- Denver	Presbyterian/St. Luke's Medical Center	HealthONE	Large	680		Charges by system		•••••	•,• •• •, • ••	+,,	\$610,333,000
- Denver	Rose Medical Center	HealthONE	Large	402	Urban (	Charges by system	until 2019				\$506,603,000
- Denver	Sky Ridge Medical Center	HealthONE	Large	284		Charges by system		6467 000 000	CE11 FF4 700	(E04 300 0/7	\$1,007,928,000
- Denver - Denver	St. Anthony Hospital St. Anthony North Health Campus	Centura Health CHI Centura Health CHI	Large Large	237 100	Urban Urban	\$399,148,098 \$140,572,012	\$446,910,183 \$126,640,661	\$467,809,039 \$122,252,639	\$511,551,702 \$128,596,389	\$504,280,067 \$143,547,958	\$574,757,120 \$176,059,42
- Denver	St. Joseph Hospital	SCL Health	Large	400	Urban	\$510,683,794	\$565,472,450	\$633,457,019	\$688,049,059	\$710,563,335	\$739,764,71
- Denver	Swedish Medical Center	HealthONE	Large	408		Charges by system					\$1,516,323,000
- Denver	The Medical Center of Aurora	HealthONE	Large	346		Charges by system					\$895,287,000
3 - Denver 3 - Denver	UCHealth University of Colorado Hospital HealthONE System (Charges by system until 2019	UCHealth HealthONE	Large	699 2277	Urban	\$873,629,845 \$2,760,404,000	\$992,159,448 \$3,031,866,999	\$1,109,720,418 \$3,404,679,000	\$1,264,082,553 \$3,969,299,000	\$1,480,237,195 \$4,406,384,000	
Total	Healtholde System (Charges by system until 2019	Treaturione	_	6238	_	\$6,127,027,907	\$6,773,292,225	\$7,504,132,666	\$8,468,285,109	\$9,310,338,168	
- Ft, Collins	Banner Fort Collins Medical Center	Banner Health	Small	23	Urban (	Opened 4/3/2015	<i><b>4</b></i> <b>0110111</b>	\$8,386,752	\$11,744,352	\$14,887,905	\$20,322,654
- Ft. Collins	Estes Park Health		Small	25	CAH	\$6,461,857	\$5,730,205	\$6,371,254	\$7,211,359	\$7,456,555	\$7,474,199
- Ft. Collins	McKee Medical Center	Banner Health	Large	115	Urban	\$67,027,508	\$65,777,102	\$57,811,257	\$64,199,936	\$72,869,758	\$66,925,508
I - Ft. Collins I - Ft. Collins	UCHealth Medical Center of the Rockies UCHealth Poudre Valley Hospital	UCHealth UCHealth	Large Large	174 255	Urban Urban	\$283,744,824 \$252,221,205	\$306,764,781 \$284,971,907	\$347,838,277 \$280,031,746	\$405,075,691 \$319,883,956	\$430,347,557 \$341,579,497	\$492,285,410 \$374,081,200
Fotal	ocheaterrougie valley hospital	beneaten	Luige	592	orban	\$609,455,394	\$663,243,994	\$700,439,286	\$808,115,295	\$867,141,273	\$961,088,971
- Grand Junction	Colorado Canyons Hospital and Medical Center		Small	25	CAH			\$5,287,474	\$5,885,167	\$4,356,707	\$3,045,264
- Grand Junction	Community Hospital		Medium	44	Urban						\$87,882,567
5 - Grand Junction	St. Mary's Hospital & Medical Center, Inc.	SCL Health	Large	346 415	Urban	\$277,745,904 \$277,745,904	\$300,294,939 \$300,294,939	\$319,845,505 \$325,132,979	\$337,128,009	\$357,538,278 \$361,894,985	\$360,241,097 \$451,168,928
Fotal 6 - Greeley	UCHealth Longs Peak Hospital	UCHealth	Medium	51	Urban (	Opened 8/31/2017	\$300,294,939	\$323,132,979	\$343,013,176	\$38,665,722	\$72,024,803
5 - Greeley	North Colorado Medical Center	Banner Health	Large	378	Urban	\$247,117,843	\$235,973,316	\$240,734,943	\$272,273,094	\$275,296,536	\$290,032,084
Total				479		\$247,117,843	\$235,973,316	\$240,734,943	\$272,273,094	\$313,962,258	\$362,056,887
7 - Pueblo 7 - Pueblo	Parkview Medical Center	Contras Unable CIU	Large	350	Urban	\$320,477,311	\$345,388,636	\$389,287,853	\$413,064,224	\$422,779,206	\$705,960,667
Total	St. Mary-Corwin Medical Center	Centura Health CHI	Large	408 758	Urban	\$145,700,994 \$466,178,305	\$154,352,090 \$499,740,726	\$172,157,412 \$561,445,265	\$193,254,452 \$606,318,676	\$185,131,196 \$607,910,402	\$85,784,892 \$791,745,559
8 - East	Arkansas Valley Regional Medical Center		Medium	55	CAH	\$14,572,354	\$11,266,920	\$12,249,406	\$13,098,239	\$13,561,439	\$10,601,386
B - East	East Morgan County Hospital	Banner Health	Small	25	CAH	\$6,781,485	\$7,177,275	\$4,733,088	\$4,718,096	\$4,004,461	\$2,282,851
B - East	Haxtun Hospital District		Small	25	CAH	610 101 075	\$2,048,714	\$1,067,975	\$1,413,614	\$1,619,566	645 434 9 <b>7</b> 9
8 - East 8 - East	Heart of the Rockies Regional Medical Center Keefe Memorial Health Service District		Small Small	25 25	CAH CAH*	\$10,131,975	\$11,289,772	\$11,953,326	\$13,845,825	\$16,725,727	\$15,136,272 \$357,179
B - East	Kit Carson County Health Service District		Small	19	CAH*	\$552,760	\$246,872	\$981,444	\$225,988	\$238,355	2557,177
B - East	Lincoln Community Hospital		Small	15	CAH*						\$2,116,966
8 - East	Melissa Memorial Hospital		Small	15	CAH	\$1,675,420	\$1,584,072	\$1,492,713		\$5,758,878	\$3,331,996
B - East	Mt. San Rafael Hospital		Small	25	CAH*	\$8,504,385	\$8,147,868	\$7,198,611	\$7,289,915	\$7,192,697	\$5,409,547
8 - East 8 - East	Prowers Medical Center		Small Small	25	CAH						
					( AH	\$4,333,675	\$4,105 195	\$5,383 703	\$4,607 308	\$5,328,255	\$3,965,212 \$2,808,561
B - East	Rio Grande Hospital San Luis Valley Health Conejos County Hospital	San Luis Valley	Small	17 17	CAH CAH	\$4,333,675 \$1,340,130	\$4,105,195 \$1,320,251	\$5,383,703 \$1,996,119	\$4,607,308 \$1,896,225	\$5,328,255 \$1,898,002	\$2,808,561 \$1,207,305
3 - East 3 - East	San Luis Valley Health Conejos County Hospital Sedgwick County Health Center	San Luis Valley	Small Small	17 15	CAH CAH*	\$1,340,130 \$1,013,736	\$1,320,251 \$997,460	\$1,996,119 \$650,159	\$1,896,225 \$620,459	\$1,898,002 \$1,557,293	\$2,808,561 \$1,207,305 \$1,736,274
8 - East 8 - East 8 - East	San Luis Valley Health Conejos County Hospital Sedgwick County Health Center Southeast Colorado Hospital District	San Luis Valley	Small Small Small	17 15 23	CAH CAH* CAH*	\$1,340,130	\$1,320,251	\$1,996,119	\$1,896,225 \$620,459 \$3,732,859	\$1,898,002 \$1,557,293 \$5,017,208	\$2,808,561 \$1,207,305 \$1,736,274 \$1,292,515
8 - East 8 - East 8 - East 8 - East	San Luis Valley Health Conejos County Hospital Sedgwick County Health Center Southeast Colorado Hospital District Spanish Peaks Regional Health Center		Small Small Small Small	17 15 23 20	CAH CAH* CAH* CAH*	\$1,340,130 \$1,013,736 \$3,096,779	\$1,320,251 \$997,460 \$3,985,951	\$1,996,119 \$650,159 \$4,784,273	\$1,896,225 \$620,459 \$3,732,859 \$1,366,507	\$1,898,002 \$1,557,293 \$5,017,208 \$1,355,557	\$2,808,561 \$1,207,305 \$1,736,274 \$1,292,515 \$1,576,513
8 - East 8 - East 8 - East 8 - East 8 - East 8 - East	San Luis Valley Health Conejos County Hospital Sedgwick County Health Center Southeast Colorado Hospital District	San Luis Valley Centura Health CHI Banner Health	Small Small Small	17 15 23	CAH CAH* CAH*	\$1,340,130 \$1,013,736	\$1,320,251 \$997,460	\$1,996,119 \$650,159	\$1,896,225 \$620,459 \$3,732,859	\$1,898,002 \$1,557,293 \$5,017,208	\$2,808,561 \$1,207,305 \$1,736,274 \$1,292,515 \$1,576,513 \$30,532,480
8 - East 8 - East 8 - East 8 - East 8 - East 8 - East 8 - East	San Luis Valley Health Conejos County Hospital Sedgwick County Health Center Southeast Colorado Hospital District Spanish Peaks Regional Health Center St. Thomas More Hospital Sterling Regional MedCenter Weisbrod Memorial County Hospital	Centura Health CHI	Small Small Small Small Small	17 15 23 20 25 25 25 25	CAH CAH* CAH* CAH* CAH Rural CAH*	\$1,340,130 \$1,013,736 \$3,096,779 \$24,619,301 \$13,280,430 \$850,713	\$1,320,251 \$997,460 \$3,985,951 \$25,988,999 \$12,557,720 \$761,717	\$1,996,119 \$650,159 \$4,784,273 \$30,254,509 \$12,931,386 \$607,769	\$1,896,225 \$620,459 \$3,732,859 \$1,366,507 \$29,496,923 \$14,038,286 \$1,121,300	\$1,898,002 \$1,557,293 \$5,017,208 \$1,355,557 \$31,866,830 \$14,839,947 \$533,934	\$2,808,561 \$1,207,305 \$1,736,274 \$1,292,515 \$1,576,513 \$30,532,480 \$13,964,623 \$147,960
8 - East 9 - East	San Luis Valley Health Conejos County Hospital Sedgwick County Health Center Southeast Colorado Hospital District Spanish Peaks Regional Health Center St. Thomas More Hospital Sterling Regional MedCenter Weisbrod Amornal County Hospital Wray Community District Hospital	Centura Health CHI	Small Small Small Small Small Small Small Small	17 15 23 20 25 25 25 25 16	CAH CAH* CAH* CAH Rural CAH CAH*	\$1,340,130 \$1,013,736 \$3,096,779 \$24,619,301 \$13,280,430	\$1,320,251 \$997,460 \$3,985,951 \$25,988,999 \$12,557,720	\$1,996,119 \$650,159 \$4,784,273 \$30,254,509 \$12,931,386	\$1,896,225 \$620,459 \$3,732,859 \$1,366,507 \$29,496,923 \$14,038,286	\$1,898,002 \$1,557,293 \$5,017,208 \$1,355,557 \$31,866,830 \$14,839,947	\$2,808,561 \$1,207,305 \$1,736,274 \$1,292,515 \$1,576,513 \$30,532,480 \$13,964,623 \$147,960
8 - East 9 - East	San Luis Valley Health Conejos County Hospital Sedgwick County Health Center Southeast Colorado Hospital District Spanish Peaks Regional Health Center St. Thomas More Hospital Sterling Regional MedCenter Weisbrod Memorial County Hospital Wray Community District Hospital Yuma District Hospital	Centura Health CHI	Small Small Small Small Small Small Small Small	17 15 23 20 25 25 25 25 16 15	CAH CAH* CAH* CAH CAH Rural CAH* CAH*	\$1,340,130 \$1,013,736 \$3,096,779 \$24,619,301 \$13,280,430 \$850,713 \$2,406,363	\$1,320,251 \$997,460 \$3,985,951 \$25,988,999 \$12,557,720 \$761,717 \$1,691,347	\$1,996,119 \$650,159 \$4,784,273 \$30,254,509 \$12,931,386 \$607,769 \$1,160,422	\$1,896,225 \$620,459 \$3,732,859 \$1,366,507 \$29,496,923 \$14,038,286 \$1,121,300 \$2,823,032	\$1,898,002 \$1,557,293 \$5,017,208 \$1,355,557 \$31,866,830 \$14,839,947 \$533,934 \$3,887,520	\$2,808,561 \$1,207,305 \$1,736,274 \$1,292,515 \$1,576,513 \$30,532,480 \$13,964,623 \$147,960 \$4,269,463
8 - East 3 - East 3 - East 3 - East 3 - East 3 - East 4 - East 3 - East 3 - East 3 - East 3 - East	San Luis Valley Health Conejos County Hospital Sedgwick County Health Center Southeast Colorado Hospital District Spanish Peaks Regional Health Center St. Thomas More Hospital Sterling Regional MedCenter Weisbrod Memorial County Hospital Wray Community District Hospital Yuma District Hospital Colorado Plains Medical Center	Centura Health CHI Banner Health	Small Small Small Small Small Small Small Small Medium	17 15 23 20 25 25 25 25 16	CAH CAH* CAH* CAH* CAH Rural CAH* CAH* CAH* CAH*	\$1,340,130 \$1,013,736 \$3,096,779 \$24,619,301 \$13,280,430 \$850,713 \$2,406,363 \$23,910,542	\$1,320,251 \$997,460 \$3,985,951 \$25,988,999 \$12,557,720 \$761,717 \$1,691,347 \$26,506,448	\$1,996,119 \$650,159 \$4,784,273 \$30,254,509 \$12,931,386 \$607,769 \$1,160,422 \$26,748,514	\$1,896,225 \$620,459 \$3,732,859 \$1,366,507 \$29,496,923 \$14,038,286 \$1,121,300 \$2,823,032 \$27,069,915	\$1,898,002 \$1,557,293 \$5,017,208 \$1,355,557 \$31,866,830 \$14,839,947 \$533,934 \$3,887,520 \$24,067,583	\$2,808,561 \$1,207,305 \$1,736,274 \$1,292,515 \$1,576,513 \$30,532,480 \$13,964,623 \$147,960 \$4,269,463 \$13,530,470
8 - East 9 - East	San Luis Valley Health Conejos County Hospital Sedgwick County Health Center Southeast Colorado Hospital District Spanish Peaks Regional Health Center St. Thomas More Hospital Sterling Regional MedCenter Weisbrod Memorial County Hospital Wray Community District Hospital Yuma District Hospital	Centura Health CHI Banner Health	Small Small Small Small Small Small Small Small	17 15 23 20 25 25 25 16 15 50	CAH CAH* CAH* CAH CAH Rural CAH* CAH*	\$1,340,130 \$1,013,736 \$3,096,779 \$24,619,301 \$13,280,430 \$850,713 \$2,406,363	\$1,320,251 \$997,460 \$3,985,951 \$25,988,999 \$12,557,720 \$761,717 \$1,691,347	\$1,996,119 \$650,159 \$4,784,273 \$30,254,509 \$12,931,386 \$607,769 \$1,160,422	\$1,896,225 \$620,459 \$3,732,859 \$1,366,507 \$29,496,923 \$14,038,286 \$1,121,300 \$2,823,032	\$1,898,002 \$1,557,293 \$5,017,208 \$1,355,557 \$31,866,830 \$14,839,947 \$533,934 \$3,887,520	\$2,808,561 \$1,207,305 \$1,736,274 \$1,292,515 \$1,576,513 \$30,532,480 \$13,964,623 \$147,966 \$4,269,463 \$13,530,470 \$13,530,477 \$13,530,477 \$13,695,285
- East - Cast - East - E - East - E - East - E - East - E - East - E - East - E - East - E - E - East - E - E - East - E - East - E - East - E - East - East - East - E - East - East	San Luis Valley Health Conejos County Hospital Sedgwick County Health Center Southeast Colorado Hospital District Spanish Peaks Regional Health Center St. Thomas More Hospital Sterling Regional MedCenter Weisbrod Memorial County Hospital Wray Community District Hospital Yuma District Hospital Colorado Pilains Medical Center San Luis Valley Health Regional Medical Center Animas Surgical Hospital	Centura Health CHI Banner Health	Small Small Small Small Small Small Small Small Medium Medium	17 15 23 20 25 25 25 25 16 15 50 49 551 12	CAH CAH* CAH* CAH* CAH* CAH* CAH* CAH* Rural Rural Rural	\$1,340,130 \$1,013,736 \$3,096,779 \$24,619,301 \$13,280,430 \$850,713 \$2,406,363 \$23,910,542 \$17,304,295	\$1,320,251 \$997,460 \$3,985,951 \$25,988,999 \$12,557,720 \$761,717 \$1,691,347 \$26,506,448 \$21,815,902	\$1,996,119 \$650,159 \$4,784,273 \$30,254,509 \$12,931,386 \$607,769 \$1,160,422 \$26,748,514 \$20,561,063	\$1,896,225 \$620,459 \$3,732,859 \$1,366,507 \$29,496,923 \$14,038,286 \$1,121,300 \$2,823,032 \$27,069,915 \$23,016,940	\$1,898,002 \$1,557,293 \$5,017,208 \$1,355,557 \$31,866,830 \$14,839,947 \$533,934 \$3,887,520 \$24,067,583 \$28,212,930	\$2,808,561 \$1,207,305 \$1,736,274 \$1,292,515 \$1,576,513 \$30,532,480 \$13,964,622 \$147,960 \$4,269,463 \$13,530,470 \$29,427,715 \$143,695,285 \$20,473,755
- East - West - West	San Luis Valley Health Conejos County Hospital Sedgwick County Health Center Southeast Colorado Hospital District Spanish Peaks Regional Health Center St. Thomas More Hospital Sterting Regional MedCenter Weisbrod Memorial County Hospital Yuray Community District Hospital Yuma District Hospital Colorado Plains Medical Center San Luis Valley Health Regional Medical Center Animas Surgical Hospital Aspen Valley Hospital	Centura Health CHI Banner Health	Small Small Small Small Small Small Small Medium Medium Small Small Small	17 15 23 20 25 25 25 25 16 15 50 49 551 12 25	CAH CAH* CAH* CAH* CAH* CAH* CAH* Rural Rural Rural Rural CAH	\$1,340,130 \$1,013,736 \$3,096,779 \$24,619,301 \$13,280,430 \$850,713 \$2,406,363 \$23,910,542 \$17,304,295 \$134,374,343	\$1,320,251 \$997,460 \$3,985,951 \$25,988,999 \$12,557,720 \$761,717 \$1,691,347 \$26,506,448 \$21,815,902 \$141,492,483	\$1,996,119 \$650,159 \$4,784,273 \$30,254,509 \$12,931,386 \$607,769 \$1,160,422 \$26,748,514 \$20,561,063 \$144,754,480	\$1,896,225 \$620,459 \$3,732,859 \$1,366,507 \$29,496,923 \$14,038,286 \$1,121,300 \$2,823,032 \$27,069,915 \$23,016,940 \$150,381,431	\$1,898,002 \$1,557,293 \$5,017,208 \$1,355,557 \$31,866,830 \$14,839,947 \$533,934 \$3,887,520 \$24,067,583 \$28,212,930 \$167,666,182	\$2,808,561 \$1,736,274 \$1,292,515 \$30,532,480 \$13,964,622 \$13,964,622 \$147,960 \$4,269,463 \$13,530,470 \$29,427,712 \$143,695,285 \$20,473,755 \$60,789,982
- East - West - West - West	San Luis Valley Health Conejos County Hospital Sedgwick County Health Center Southeast Colorado Hospital District Spanish Peaks Regional Health Center St. Thomas More Hospital Vielsbrod Memorial County Hospital Wray Community District Hospital Yuma District Hospital Colorado Piains Medical Center San Luis Valley Health Regional Medical Center Animas Surgical Hospital Aspen Valley Hospital Grand River Hospital	Centura Health CHI Banner Health	Small Small Small Small Small Small Small Small Medium Medium Small Small Small	17 15 23 20 25 25 25 25 16 15 50 49 <b>55</b> 25 12 25 25	CAH CAH* CAH* CAH* CAH Rural CAH* CAH* Rural Rural Rural Rural CAH	\$1,340,130 \$1,013,736 \$3,096,779 \$24,619,301 \$13,280,430 \$850,713 \$2,406,363 \$23,910,542 \$17,304,295 \$134,374,343 \$6,387,406	\$1,320,251 \$997,460 \$3,985,951 \$25,988,999 \$12,557,720 \$761,717 \$1,691,347 \$26,506,448 \$21,815,902 \$141,492,483 \$7,419,589	\$1,996,119 \$650,159 \$4,784,273 \$30,254,509 \$12,931,386 \$607,769 \$1,160,422 \$26,748,514 \$20,561,063 \$144,754,480 \$7,519,594	\$1,896,225 \$620,459 \$3,732,859 \$1,366,507 \$29,446,923 \$14,038,286 \$1,121,300 \$2,823,032 \$27,069,915 \$23,016,940 \$150,381,431 \$10,952,350	\$1,898,002 \$1,557,293 \$5,017,208 \$1,355,557 \$31,866,830 \$14,839,947 \$533,934 \$3,887,520 \$24,067,583 \$24,067,583 \$16,7666,182 \$10,806,667	\$2,808,561 \$1,736,274 \$1,292,515 \$1,776,517 \$1,576,513 \$13,964,623 \$13,964,623 \$13,964,623 \$147,960 \$4,269,463 \$147,960 \$4,269,463 \$143,504,477 \$12,544,7712 \$143,695,285 \$20,473,755 \$6,789,982 \$10,881,830
- East  - Vest  - West  - West  - West	San Luis Valley Health Conejos County Hospital Sedgwick County Health Center Southeast Colorado Hospital District Spanish Peaks Regional Health Center St. Thomas More Hospital Sterting Regional MedCenter Weisbrod Memorial County Hospital Yuray Community District Hospital Yuma District Hospital Colorado Plains Medical Center San Luis Valley Health Regional Medical Center Animas Surgical Hospital Aspen Valley Hospital	Centura Health CHI Banner Health	Small Small Small Small Small Small Small Medium Medium Small Small Small	17 15 23 20 25 25 25 25 16 15 50 49 551 12 25	CAH CAH* CAH* CAH* CAH* CAH* CAH* Rural Rural Rural Rural CAH	\$1,340,130 \$1,013,736 \$3,096,779 \$24,619,301 \$13,280,430 \$850,713 \$2,406,363 \$23,910,542 \$17,304,295 \$134,374,343	\$1,320,251 \$997,460 \$3,985,951 \$25,988,999 \$12,557,720 \$761,717 \$1,691,347 \$26,506,448 \$21,815,902 \$141,492,483	\$1,996,119 \$650,159 \$4,784,273 \$30,254,509 \$12,931,386 \$607,769 \$1,160,422 \$26,748,514 \$20,561,063 \$144,754,480	\$1,896,225 \$620,459 \$3,732,859 \$1,366,507 \$29,496,923 \$14,038,286 \$1,121,300 \$2,823,032 \$27,069,915 \$23,016,940 \$150,381,431	\$1,898,002 \$1,557,293 \$5,017,208 \$1,355,557 \$31,866,830 \$14,839,947 \$533,934 \$3,887,520 \$24,067,583 \$28,212,930 \$167,666,182	\$2,808,56 \$1,207,30 \$1,736,27 \$1,292,51 \$1,576,51 \$33,532,48 \$13,964,62 \$147,96 \$4,269,46 \$1,350,477 \$29,427,712 \$143,659,28 \$20,473,755 \$6,789,985 \$10,881,833
- East  - West  - West  - West  - West  - West  - West  - West	San Luis Valley Health Conejos County Hospital Sedgwick County Health Center Southeast Colorado Hospital District Spanish Peaks Regional Health Center St. Thomas More Hospital Sterling Regional MedCenter Weisbrod Memorial County Hospital Wray Community District Hospital Colorado Pilains Medical Center San Luis Valley Health Regional Medical Center Animas Surgical Hospital Grand River Hospital Grand River Hospital Grand River Hospital Grand River Hospital Memorial Regional Health Memorial Regional Health	Centura Health CHI Banner Health	Small Small Small Small Small Small Small Medium Medium Medium Small Small Small Small Small Small Small	17 15 23 20 25 25 25 25 56 16 15 50 49 <b>55</b> 24 25 25 25 24 24 23	CAH CAH* CAH* CAH* CAH* CAH* CAH* Rural Rural Rural Rural CAH CAH CAH CAH CAH	\$1,340,130 \$1,013,736 \$3,096,779 \$24,619,301 \$13,280,430 \$850,713 \$2,406,363 \$23,910,542 \$17,304,295 \$134,374,343 \$6,387,406	\$1,320,251 \$997,460 \$3,985,951 \$25,988,999 \$12,557,720 \$761,717 \$1,691,347 \$26,506,448 \$21,815,902 \$141,492,483 \$7,419,589	\$1,996,119 \$650,159 \$4,784,273 \$30,254,509 \$12,931,386 \$607,769 \$1,160,422 \$26,748,514 \$20,561,063 \$144,754,480 \$7,519,594	\$1,896,225 \$620,459 \$3,732,859 \$1,366,507 \$29,446,923 \$14,038,286 \$1,121,300 \$2,823,032 \$27,069,915 \$23,016,940 \$150,381,431 \$10,952,350	\$1,898,002 \$1,557,293 \$5,017,208 \$1,355,557 \$31,866,830 \$14,839,947 \$533,934 \$3,887,520 \$24,067,583 \$24,067,583 \$16,7666,182 \$10,806,667	\$2,808,56 \$1,736,27 \$1,736,27 \$1,292,51 \$1,576,51 \$30,532,480 \$13,964,622 \$147,960 \$4,269,463 \$13,530,470 \$29,427,715 \$143,695,28 \$20,473,755 \$6,789,982 \$10,881,830 \$7,149,560
- East - Vest - West - West - West - West - West - West - West	San Luis Valley Health Conejos County Hospital Sedawick County Health Center Southeast Colorado Hospital District Spanish Peaks Regional Health Center St. Thomas More Hospital Veisbrod Memorial County Hospital Wray Community District Hospital Uruna District Hospital Colorado Plains Medical Center San Luis Valley Health Regional Medical Center Animas Surgical Hospital Aspen Valley Hospital Grand River Hospital District Gunnison Valley Health Memorial Regional Health Middle Park Medical Center	Centura Health CHI Banner Health	Small Small Small Small Small Small Small Small Small Small Small Small Small Small Small Small	17 15 23 20 25 25 25 16 15 50 49 551 12 25 25 25 25 25 24 25 24 25 323 11	CAH CAH* CAH* CAH CAH* CAH* CAH* CAH* CA	\$1,340,130 \$1,013,736 \$3,096,779 \$24,619,301 \$13,280,430 \$850,713 \$2,406,363 \$23,910,542 \$17,304,295 \$134,374,343 \$6,387,406 \$4,197,318	\$1,320,251 \$997,460 \$3,985,951 \$25,988,999 \$12,557,720 \$761,717 \$1,691,347 \$26,506,448 \$21,815,902 \$141,492,483 \$7,419,589 \$4,751,821	\$1,996,119 \$650,5019 \$4,784,273 \$30,254,509 \$12,931,386 \$607,769 \$1,160,422 \$26,748,514 \$20,561,063 \$144,754,480 \$7,519,594 \$6,562,738	\$1,896,225 \$620,459 \$3,732,859 \$1,136,507 \$29,496,923 \$14,038,286 \$1,121,300 \$2,823,032 \$27,069,915 \$23,016,940 \$150,381,431 \$10,952,350 \$6,924,537	\$1,898,002 \$1,557,293 \$5,017,208 \$1,355,557 \$13,866,830 \$14,839,947 \$533,934 \$3,887,520 \$24,067,583 \$28,212,930 \$167,666,182 \$10,806,667 \$12,273,949	S2, 808, 561 S1, 207, 305 S1, 736, 27 S1, 292, 511 S1, 576, 511 S30, 532, 488 S13, 964, 622 S147, 966 S4, 269, 463 S13, 530, 477 S29, 427, 711 S143, 695, 288 S20, 473, 755 S67, 789, 982 S10, 881, 833 S7, 149, 566 S2, 992, 106
3 - East 3 - East 5 - East 5 - East 3 - East 3 - East 3 - East 3 - East 5 - East 5 - East 5 - East 9 - West 9 - We	San Luis Valley Health Conejos County Hospital Sedgwick County Health Center Southeast Colorado Hospital District Spanish Peaks Regional Health Center St. Thomas More Hospital Sterling Regional MedCenter Weisbrod Memorial County Hospital Wray Community District Hospital Yuma District Hospital Colorado Piains Medical Center San Luis Valley Health Regional Medical Center Animas Surgical Hospital Aspen Valley Hospital Grand River Hospital Grand River Hospital Memorial Regional Health Middle Park Medical Center - Kremmling Pagosa Springs Medical Center Pioneers Medical Center	Centura Health CHI Banner Health	Small Small Small Small Small Small Small Small Small Small Small Small Small Small Small Small Small Small Small	17 15 23 20 25 25 25 16 15 50 49 <b>551</b> 12 25 25 25 25 25 25 25 25 25 25 25 31 11 12 25 25 25 31 40	CAH CAH* CAH* CAH* CAH CAH* CAH* CAH* CA	\$1,340,130 \$1,013,736 \$3,096,779 \$24,619,301 \$13,280,430 \$850,713 \$2,406,363 \$23,910,542 \$17,304,295 \$134,374,343 \$6,387,406 \$4,197,318 \$1,566,765	\$1,320,251 \$997,460 \$3,985,951 \$25,988,999 \$12,557,720 \$761,717 \$1,691,347 \$26,506,448 \$21,815,902 \$141,492,483 \$7,419,589 \$4,751,821 \$1,527,973	\$1,996,119 \$650,159 \$4,784,273 \$30,254,509 \$12,931,386 \$607,769 \$1,160,422 \$26,748,514 \$20,561,063 \$144,754,480 \$7,519,594 \$6,562,738 \$2,968,499	\$1,896,225 \$620,459 \$3,732,859 \$1,366,507 \$29,496,923 \$14,038,286 \$1,121,300 \$2,823,032 \$27,069,915 \$23,016,940 \$150,381,431 \$10,952,350 \$6,924,537 \$3,118,691	\$1,898,002 \$1,557,293 \$5,017,208 \$1,355,57 \$31,866,830 \$14,839,947 \$533,934 \$3,887,520 \$24,067,583 \$28,212,930 \$167,666,182 \$10,806,667 \$12,273,949 \$4,125,789	S2, 808, 561 S1, 207, 305 S1, 736, 27 S1, 292, 511 S1, 576, 511 S30, 532, 488 S13, 964, 622 S147, 966 S4, 269, 463 S13, 530, 477 S29, 427, 711 S143, 695, 288 S20, 473, 755 S67, 789, 982 S10, 881, 833 S7, 149, 566 S2, 992, 106
<ul> <li>East</li> <li>Vest</li> <li>West</li> </ul>	San Luis Valley Health Conejos County Hospital Sedgwick County Health Center Southeast Colorado Hospital District Spanish Peaks Regional Health Center St. Thomas More Hospital Sterling Regional MedCenter Weisbrod Memorial County Hospital Yuma District Hospital Colorado Plains Medical Center San Luis Valley Health Regional Medical Center Animas Surgical Hospital Grand River Hospital Grand River Hospital Grand River Hospital Medical Center - Kremmling Pagoas Springs Medical Center Pioneers Medical Center - Rangely District Hospital	Centura Health CHI Banner Health	Small Small Small Small Small Small Small Small Small Small Small Small Small Small Small Small Small Small Small	17 15 23 20 25 25 25 16 15 50 49 <b>551</b> 12 25 25 25 25 25 24 25 23 11 40 00 25	CAH CAH* CAH* CAH CAH CAH CAH* CAH* CAH*	\$1,340,130 \$1,013,736 \$3,096,779 \$24,619,301 \$13,280,430 \$850,713 \$2,406,363 \$23,910,542 \$17,304,295 \$134,374,343 \$6,387,406 \$4,197,318	\$1,320,251 \$997,460 \$3,985,951 \$25,988,999 \$12,557,720 \$761,717 \$1,691,347 \$26,506,448 \$21,815,902 \$141,492,483 \$7,419,589 \$4,751,821	\$1,996,119 \$650,5019 \$4,784,273 \$30,254,509 \$12,931,386 \$607,769 \$1,160,422 \$26,748,514 \$20,561,063 \$144,754,480 \$7,519,594 \$6,562,738	\$1,896,225 \$620,459 \$3,732,859 \$1,136,507 \$29,496,923 \$14,038,286 \$1,121,300 \$2,823,032 \$27,069,915 \$23,016,940 \$150,381,431 \$10,952,350 \$6,924,537	\$1,898,002 \$1,557,293 \$5,017,208 \$1,355,557 \$13,866,830 \$14,839,947 \$533,934 \$3,887,520 \$24,067,583 \$28,212,930 \$167,666,182 \$10,806,667 \$12,273,949	\$2,808,56 \$1,207,300 \$1,736,27 \$1,292,511 \$1,576,51 \$30,532,448 \$13,964,622 \$147,966 \$43,269,460 \$13,530,477 \$29,427,711 \$143,695,28 \$20,473,375 \$6,789,985 \$10,881,833 \$7,149,566 \$2,992,100
- East - Sast - Vest - West - West	San Luis Valley Health Conejos County Hospital Sedgwick County Health Center Southeast Colorado Hospital District Spanish Peaks Regional Health Center St. Thomas More Hospital Sterling Regional MedCenter Weisbrod Memorial County Hospital Wray Community District Hospital Yuma District Hospital Colorado Piains Medical Center San Luis Valley Health Regional Medical Center Animas Surgical Hospital Aspen Valley Hospital Grand River Hospital Grand River Hospital Memorial Regional Health Middle Park Medical Center - Kremmling Pagosa Springs Medical Center Pioneers Medical Center	Centura Health CHI Banner Health	Small Small Small Small Small Small Small Small Small Small Small Small Small Small Small Small Small Small Small	17 15 23 20 25 25 25 16 15 50 49 551 12 25 25 25 23 311 40 25 25	CAH CAH* CAH* CAH* CAH* CAH* CAH* CAH* Rural Rural Rural CAH CAH CAH CAH CAH CAH CAH* CAH*	\$1,340,130 \$1,013,736 \$3,096,779 \$24,619,301 \$13,280,430 \$850,713 \$2,406,363 \$23,910,542 \$17,304,295 \$134,374,343 \$6,387,406 \$4,197,318 \$1,566,765 \$460,170	\$1,320,251 \$997,460 \$3,985,951 \$25,988,999 \$12,557,720 \$761,717 \$1,691,347 \$26,506,448 \$21,815,902 \$141,492,483 \$7,419,589 \$4,751,821 \$1,527,973 \$439,117	\$1,996,119 \$650,159 \$4,784,273 \$30,254,509 \$12,931,386 \$607,769 \$1,160,422 \$26,748,514 \$20,561,063 \$144,754,480 \$7,519,594 \$6,562,738 \$2,968,499	\$1,896,225 \$620,459 \$3,732,859 \$1,366,507 \$29,496,923 \$14,038,286 \$1,121,300 \$2,823,032 \$27,069,915 \$23,016,940 \$150,381,431 \$10,952,350 \$6,924,537 \$3,118,691 \$556,814	\$1,898,002 \$1,557,293 \$5,017,208 \$1,355,557 \$31,866,557 \$31,866,557 \$33,934 \$3,887,520 \$24,067,583 \$28,212,930 \$167,666,182 \$10,806,667 \$12,273,949 \$4,125,789 \$291,560	\$2,808,56 \$1,207,30 \$1,736,27 \$1,736,27 \$1,726,51 \$30,532,48 \$13,964,62 \$147,96 \$4,269,46 \$13,530,477,71 \$29,427,71 \$143,695,28 \$10,881,83 \$7,149,56 \$2,992,10 \$5,839,48
- East - West - West	San Luis Valley Health Conejos County Hospital Sedayuk County Health Center Southeast Colorado Hospital District Spanish Peaks Regional Health Center St. Thomas More Hospital Sterling Regional MedCenter Weisbrod Menorial County Hospital Wray Community District Hospital Colorado Piains Medical Center San Luis Valley Health Regional Medical Center Colorado Piains Medical Center San Luis Valley Health Regional Medical Center Animas Surgical Hospital Aspen Valley Hospital Grand River Hospital District Gunnison Valley Health Middle Park Medical Center Pioneers Medical Center Pioneers Medical Center Pioneers Medical Center Southwest Health System, Inc. St. Vincent General Hospital District Delta County Memorial Hospital	Centura Health CHI Banner Health San Luis Valley	Small Small Small Small Small Small Small Medium Small Medium	17 15 23 20 25 25 25 16 15 50 451 12 25 25 24 25 23 11 40 25 25 25 25 25	CAH CAH* CAH* CAH* CAH* CAH* CAH* CAH* C	\$1,340,130 \$1,013,736 \$3,096,779 \$24,619,301 \$13,280,430 \$850,713 \$2,406,363 \$23,910,542 \$17,304,295 \$134,374,343 \$6,387,406 \$4,197,318 \$1,566,765 \$460,170 \$360,591 \$21,856,237	\$1,320,251 \$997,460 \$3,985,951 \$25,988,999 \$12,557,720 \$761,717 \$1,691,347 \$26,506,448 \$21,815,902 \$141,492,483 \$7,419,589 \$4,751,821 \$1,527,973 \$439,117 \$13,775 \$21,506,630	\$1,996,119 \$650,159 \$4,784,273 \$30,254,509 \$12,931,386 \$607,769 \$1,160,422 \$26,748,514 \$20,561,063 \$144,754,480 \$7,519,594 \$6,562,738 \$2,968,499 \$351,420 \$22,598,708	\$1,896,225 \$620,459 \$3,732,859 \$1,366,507 \$29,496,923 \$14,038,286 \$1,121,300 \$2,823,032 \$27,069,915 \$23,016,940 \$150,381,431 \$10,952,350 \$6,924,537 \$3,118,691 \$556,814 \$313,133 \$24,548,226	\$1,898,002 \$1,557,293 \$5,017,208 \$1,355,557,293 \$13,866,830 \$14,839,947 \$53,394 \$3,887,520 \$24,067,583 \$28,212,930 \$167,666,182 \$10,806,667 \$12,273,949 \$4,125,789 \$291,560 \$313,680 \$26,827,634	\$2,808,56 \$1,207,30 \$1,736,27 \$1,292,511 \$1,576,51 \$30,532,48 \$13,964,62 \$147,961 \$42,269,46 \$13,530,47 \$29,427,71 \$143,695,28 \$20,473,75 \$6,789,98 \$10,881,83 \$7,149,56 \$2,992,10 \$5,839,48 \$22,992,10 \$5,839,48
- East - Vest - West - West	San Luis Valley Health Conejos County Hospital Sedgwick County Health Center Southeast Colorado Hospital District Spanish Peaks Regional Health Center St. Thomas More Hospital Sterling Regional MedCenter Weisbrod Memorial County Hospital Wray Community District Hospital Colorado Piains Medical Center San Luis Valley Health Regional Medical Center San Luis Valley Health Regional Medical Center Animas Surgical Hospital Grand River Hospital Grand River Hospital Memorial Regional Health Middle Park Medical Center - Kremmling Pagosa Springs Medical Center Rangely District Hospital Dioneers Medical Center - Rangely District Hospital Southwest Health System, Inc. St. Vincent General Hospital District Delta County Memorial Hospital	Centura Health CHI Banner Health	Small Small Small Small Small Small Small Small Small Small Small Small Small Small Small Small Medium Small Medium	17 15 23 20 25 25 25 16 15 50 49 551 12 25 25 25 23 11 40 25 25 25 25 25 49 82	CAH CAH* CAH* CAH* CAH* CAH* CAH* CAH* C	\$1,340,130 \$1,013,736 \$3,096,779 \$24,619,301 \$13,280,430 \$850,713 \$2,406,363 \$23,910,542 \$17,304,295 \$134,374,343 \$6,387,406 \$4,197,318 \$1,566,765 \$460,170 \$360,591	\$1,320,251 \$997,460 \$3,985,951 \$25,988,999 \$12,557,720 \$761,717 \$1,691,347 \$26,506,448 \$21,815,902 \$141,492,483 \$7,419,589 \$4,751,821 \$1,527,973 \$439,117 \$13,775	\$1,996,119 \$650,159 \$4,784,273 \$30,254,509 \$12,931,386 \$607,769 \$1,160,422 \$26,748,514 \$20,561,063 \$144,754,480 \$7,519,594 \$6,562,738 \$2,968,499 \$351,420	\$1,896,225 \$620,459 \$3,732,859 \$1,366,507 \$29,496,923 \$14,038,286 \$1,121,300 \$2,27,069,915 \$23,016,940 \$120,381,431 \$10,952,350 \$6,924,537 \$3,118,691 \$556,814 \$313,133	\$1,898,002 \$1,557,293 \$5,017,208 \$1,355,557 \$31,866,830 \$14,839,947 \$33,87,520 \$24,067,583 \$28,212,930 \$167,666,182 \$10,806,667 \$12,273,949 \$4,125,789 \$291,560 \$313,680	\$2,808,56 \$1,207,305 \$1,736,27 \$1,292,511 \$1,576,51 \$30,532,488 \$13,964,621 \$147,966 \$147,966 \$147,966 \$147,966 \$13,530,477 \$29,427,71 \$143,695,288 \$20,473,755 \$6,789,985 \$10,881,833 \$7,149,566 \$2,992,100 \$5,839,488 \$5,839,488 \$5,839,484\$5,839,484 \$5,839,484 \$5,839,484\$5,839,484 \$5,839,484\$5,839,484 \$5,839,484\$5,839,484 \$5,839,484\$5,839,484 \$5,839,484\$5,839,484 \$5,839,484\$5,839,484 \$5,839,484\$5,839,484 \$5,839,484\$5,839,484 \$5,839,484\$5,859,484 \$5,859,484\$5,859,484 \$5,859,484\$5,859,484 \$5,859,484\$5,859,484 \$5,859,484\$5,859,484 \$5,859,484\$5,859,484 \$5,859,484\$5,859,484 \$5,859,484\$5,859,484 \$5,859,484\$5,859,590,590,590,590,590,590,590,590,590,5
<ul> <li>- East</li> <li>- West</li> </ul>	San Luis Valley Health Conejos County Hospital Sedawick County Health Center Southeast Colorado Hospital District Spanish Peaks Regional Health Center St. Thomas More Hospital Sterling Regional MedCenter Weisbrod Menorial County Hospital Wray Community District Hospital Quano District Hospital Colorado Plains Medical Center San Luis Valley Health Regional Medical Center Animas Surgical Hospital Aspen Valley Hospital Grand River Hospital District Gunnison Yalley Health Middle Park Medical Center Pioneers Medical Center Pioneers Medical Center Pioneers Medical Center Rangely District Hospital Southwest Health System, Inc. St. Vincent General Hospital District Detta County Memorial Hospital Mercy Regional Medical Center Montrose Memorial Hospital	Centura Health CHI Banner Health San Luis Valley Centura Health CHI	Small Small Small Small Small Small Small Medium Small Medium Medium Medium Medium Medium Medium Medium	17 15 23 20 25 25 25 25 25 16 15 50 49 512 25 25 24 25 24 25 25 24 25 25 25 25 24 9 82 55 25 25 25 25 25 25 25 25 25 25 25 25	CAH CAH* CAH* CAH* CAH* CAH* CAH* CAH* C	\$1,340,130 \$1,013,736 \$3,096,779 \$24,619,301 \$13,280,430 \$850,713 \$2,406,363 \$23,910,542 \$17,304,295 \$134,374,343 \$6,387,406 \$4,197,318 \$1,566,765 \$460,170 \$340,591 \$21,856,237 \$67,040,214	\$1,320,251 \$997,460 \$3,985,951 \$25,988,999 \$12,557,720 \$761,717 \$1,691,347 \$26,506,448 \$21,815,902 \$141,492,483 \$7,419,589 \$4,751,821 \$1,527,973 \$439,117 \$13,775 \$21,506,630 \$82,089,666	\$1,996,119 \$650,159 \$4,784,273 \$30,254,509 \$12,931,386 \$507,769 \$1,160,422 \$26,748,514 \$20,561,063 \$144,754,480 \$7,519,594 \$6,562,738 \$2,968,499 \$351,420 \$22,598,708 \$86,093,031	\$1,896,225 \$620,459 \$3,732,859 \$1,136,507 \$29,496,923 \$14,038,286 \$1,121,300 \$2,823,032 \$27,069,915 \$23,016,940 \$150,381,431 \$10,952,350 \$6,924,537 \$3,118,691 \$556,814 \$313,133 \$24,548,226 \$105,994,777	\$1,898,002 \$1,557,293 \$5,017,208 \$1,357,573 \$13,866,830 \$14,839,947 \$533,934 \$3,887,520 \$24,067,583 \$28,212,930 \$167,666,182 \$10,806,667 \$12,273,949 \$4,125,789 \$291,560 \$313,680 \$26,827,634 \$12,1920,566	\$2,908,561 \$1,207,305 \$1,736,27 \$1,292,511 \$1,576,513 \$30,532,486 \$13,964,622 \$147,960 \$4,269,463 \$13,530,477 \$29,427,713 \$143,695,288 \$20,473,755 \$6,789,982 \$10,881,833 \$7,149,560 \$2,992,100 \$5,839,484 \$2,992,100 \$5,839,484 \$2,992,100 \$5,839,484 \$2,992,100 \$5,839,484 \$2,992,100 \$5,839,484 \$2,992,100 \$5,839,484 \$2,992,405 \$1,44,677 \$26,794,633 \$1,3778,218
<ul> <li>- East</li> <li>- West</li> </ul>	San Luis Valley Health Conejos County Hospital Sedgwick County Health Center Southeast Colorado Hospital District Spanish Peaks Regional Health Center St. Thomas More Hospital Sterling Regional MedCenter Weisbrod Memorial County Hospital Wray Community District Hospital Viang District Hospital Colorado Pilains Medical Center San Luis Valley Health Regional Medical Center San Luis Valley Health Regional Medical Center Animas Surgical Hospital Aspen Valley Hospital Grand River Hospital District Gunnison Valley Health Middle Park Medical Center - Kremmling Pagosa Springs Medical Center Rangely District Hospital District Guners Medical Center Rangely District Hospital District Southwest Health System, Inc. St. Vincent General Hospital District Delta County Memorial Hospital Mercy Regional Medical Center Montrose Memorial Hospital St. Anthony Summit Medical Center	Centura Health CHI Banner Health San Luis Valley Centura Health CHI Centura Health CHI	Small Small	17 15 23 20 25 25 25 25 16 15 50 49 551 25 25 25 24 25 23 11 40 25 25 25 24 25 23 11 40 25 25 25 25 25 35 25 35 35 25 35 35 35 35 35 35 35 35 35 35 35 35 35	CAH* CAH* CAH* CAH* CAH Rural CAH* CAH* CAH* CAH* CAH CAH CAH CAH CAH CAH CAH CAH CAH CAH	\$1,340,130 \$1,013,736 \$3,096,779 \$24,619,301 \$13,280,430 \$850,713 \$2,406,363 \$23,910,542 \$17,304,295 \$134,374,343 \$6,387,406 \$4,197,318 \$1,566,765 \$460,170 \$360,591 \$21,856,237	\$1,320,251 \$997,460 \$3,985,951 \$25,988,999 \$12,557,720 \$761,717 \$1,691,347 \$26,506,448 \$21,815,902 \$141,492,483 \$7,419,589 \$4,751,821 \$1,527,973 \$439,117 \$13,775 \$21,506,630	\$1,996,119 \$650,159 \$4,784,273 \$30,254,509 \$12,931,386 \$607,769 \$1,160,422 \$26,748,514 \$20,561,063 \$144,754,480 \$7,519,594 \$6,562,738 \$2,968,499 \$351,420 \$22,598,708	\$1,896,225 \$620,459 \$3,732,859 \$1,366,507 \$29,496,923 \$14,038,286 \$1,121,300 \$2,823,032 \$27,069,915 \$23,016,940 \$150,381,431 \$10,952,350 \$6,924,537 \$3,118,691 \$556,814 \$313,133 \$24,548,226	\$1,898,002 \$1,557,293 \$5,017,208 \$1,355,577 \$31,866,587 \$31,866,587 \$33,944 \$3,887,520 \$24,067,583 \$28,212,930 \$167,666,182 \$10,806,667 \$12,273,949 \$4,125,789 \$291,560 \$313,680 \$26,827,634 \$121,920,566 \$18,627,747	\$2,808,561 \$1,736,27 \$1,736,27 \$1,736,27 \$1,756,511 \$30,532,480 \$13,964,622 \$147,960 \$4,269,460 \$13,530,477 \$29,427,711 \$143,695,281 \$20,473,755 \$6,789,982 \$10,881,833 \$7,149,560 \$2,992,100 \$5,839,484 \$21,44,677 \$26,7794,633 \$123,778,218
- East - Vest - West - West	San Luis Valley Health Conejos County Hospital Sedawick County Health Center Southeast Colorado Hospital District Spanish Peaks Regional Health Center St. Thomas More Hospital Sterling Regional MedCenter Weisbrod Menorial County Hospital Wray Community District Hospital Quano District Hospital Colorado Plains Medical Center San Luis Valley Health Regional Medical Center Animas Surgical Hospital Aspen Valley Hospital Grand River Hospital District Gunnison Yalley Health Middle Park Medical Center Pioneers Medical Center Pioneers Medical Center Pioneers Medical Center Rangely District Hospital Southwest Health System, Inc. St. Vincent General Hospital District Detta County Memorial Hospital Mercy Regional Medical Center Montrose Memorial Hospital	Centura Health CHI Banner Health San Luis Valley Centura Health CHI	Small Small Small Small Small Small Small Medium Small Medium Medium Medium Medium Medium Medium Medium	17 15 23 20 25 25 25 25 25 16 15 50 49 512 25 25 24 25 24 25 25 24 25 25 25 25 24 9 82 55 25 25 25 25 25 25 25 25 25 25 25 25	CAH CAH* CAH* CAH* CAH* CAH* CAH* CAH* C	\$1,340,130 \$1,013,736 \$3,096,779 \$24,619,301 \$13,280,430 \$850,713 \$2,406,363 \$23,910,542 \$17,304,295 \$134,374,343 \$6,387,406 \$4,197,318 \$1,566,765 \$460,170 \$340,591 \$21,856,237 \$67,040,214	\$1,320,251 \$997,460 \$3,985,951 \$25,988,999 \$12,557,720 \$761,717 \$1,691,347 \$26,506,448 \$21,815,902 \$141,492,483 \$7,419,589 \$4,751,821 \$1,527,973 \$439,117 \$13,775 \$21,506,630 \$82,089,666	\$1,996,119 \$650,159 \$4,784,273 \$30,254,509 \$12,931,386 \$507,769 \$1,160,422 \$26,748,514 \$20,561,063 \$144,754,480 \$7,519,594 \$6,562,738 \$2,968,499 \$351,420 \$22,598,708 \$86,093,031	\$1,896,225 \$620,459 \$3,732,859 \$1,136,507 \$29,496,923 \$14,038,286 \$1,121,300 \$2,823,032 \$27,069,915 \$23,016,940 \$150,381,431 \$10,952,350 \$6,924,537 \$3,118,691 \$556,814 \$313,133 \$24,548,226 \$105,994,777	\$1,898,002 \$1,557,293 \$5,017,208 \$1,357,573 \$13,866,830 \$14,839,947 \$533,934 \$3,887,520 \$24,067,583 \$28,212,930 \$167,666,182 \$10,806,667 \$12,273,949 \$4,125,789 \$291,560 \$313,680 \$26,827,634 \$12,1920,566	\$2,808,561 \$1,736,274 \$1,292,515 \$30,532,480 \$13,964,622 \$13,964,622 \$147,960 \$4,269,463 \$13,530,470 \$29,427,712 \$143,695,285 \$20,473,755 \$60,789,982

# Inpatient Charges Self Pay

- Boulder	Hospital	System		Beds	11-2	2014	2015	2016	2017	2018	2019
- Boulder	Avista Adventist Hospital Boulder Community Health	Centura Health Adventist	Large	114 167	Urban Urban	\$1,914,251 \$9,209,373	\$717,346 \$5,862,095	\$987,156 \$5,879,686	\$1,778,008 \$9,565,383	\$2,231,811 \$9,032,615	\$3,875,08 \$8,645,85
- Boulder	Good Samaritan Medical Center	SCL Health	Large	234	Urban	\$9,241,532	\$7,972,948	\$8,301,690	\$6,770,496	\$9,544,622	\$8,112,04
- Boulder otal	Longmont United Hospital	Centura Health CHI	Large	186 701	Urban	\$20,365,156	\$14,552,389	\$15,168,532	\$2,884,951 \$20,998,838	\$3,559,019 \$24,368,067	\$8,543,43 \$29,176,41
- Colorado Springs	Children's Hospital Colorado Springs	Children's Hospital CO	Large	99		Opened 5/28/2019	\$14,552,507	\$15,100,552	\$20,770,050		\$1,549,47
- Colorado Springs - Colorado Springs	UCHealth Grandview Hospital UCHealth Pikes Peak Regional Hospital	UCHealth UCHealth	Small	22 15	Urban CAH	Opened 1/1/2017				\$191,886	\$452,27 \$66,20
- Colorado Springs	Penrose-St. Francis Health Services	Centura Health CHI	Small Large	522	Urban	\$11,261,030	\$6,925,577	\$4,847,248	\$12,097,392	\$12,351,390	\$15,916,10
	UCHealth Memorial Hospital Central	UCHealth	Large	553	Urban	\$45,139,272	\$20,360,348	\$22,900,879	\$26,546,117	\$30,697,797	\$26,829,08
otal - Denver	UCHealth Broomfield Hospital	UCHealth	Medium	<u>1112</u> 40	Urban	\$56,400,302 Opened 9/1/2016	\$27,285,925	\$27,748,127	\$38,643,509	\$43,241,074 \$237,833	\$43,263,67 \$840,60
- Denver	Castle Rock Adventist Hospital	Centura Health Adventist	Medium	55	Urban	\$1,533,132	\$1,142,077	\$838,255	\$2,143,488	\$2,818,214	\$4,994,42
- Denver - Denver	National Jewish Health OrthoColorado Hospital	Centura Health CHI	Medium Medium	46 48	Urban Urban	\$9,646 \$485,849	\$34,381	\$713,381	\$578,607	\$1,141,737	\$1,606,26
- Denver	Children's Hospital Colorado	Children's Hospital CO	Large	465	Urban	\$3,074,420	\$5,345,375	\$4,903,438	\$7,500,284	\$5,967,107	\$7,502,01
- Denver	Denver Health Medical Center	<b>C</b>	Large	555	Urban	\$16,073,741	\$19,364,647	\$28,575,684	\$23,753,216	\$26,330,442	\$50,449,04
- Denver - Denver	Littleton Adventist Hospital Lutheran Medical Center	Centura Health Adventist SCL Health	Large	231 362	Urban Urban	\$6,772,483 \$22,721,674	\$5,156,822 \$15,974,513	\$4,576,630 \$14,492,629	\$6,956,779 \$15,254,874	\$4,144,582 \$20,678,020	\$13,273,96 \$17,749,84
- Denver	North Suburban Medical Center	HealthONE	Large	157	Urban	Charges by system	until 2019				\$30,389,00
- Denver - Denver	Parker Adventist Hospital Platte Valley Medical Center	Centura Health Adventist SCL Health	Large Large	170 98	Urban Urban	\$7,431,466 \$6,925,008	\$4,952,346 \$5,281,542	\$4,221,720 \$6,333,343	\$7,761,704 \$5,543,518	\$10,429,819 \$4,434,125	\$14,027,70 \$4,610,19
- Denver	Porter Adventist Hospital	Centura Health Adventist		368	Urban	\$9,985,404	\$6,046,403	\$6,420,272	\$9,156,734	\$11,893,599	\$19,174,78
- Denver	Presbyterian/St. Luke's Medical Center	HealthONE	Large	680		Charges by system					\$28,775,00
- Denver - Denver	Rose Medical Center Sky Ridge Medical Center	HealthONE HealthONE	Large Large	402 284		Charges by system Charges by system					\$19,060,00
- Denver	St. Anthony Hospital	Centura Health CHI	Large	237	Urban	\$24,441,894	\$11,441,954	\$13,235,124	\$18,210,771	\$20,393,632	\$24,800,05
- Denver	St. Anthony North Health Campus	Centura Health CHI	Large	100	Urban	\$10,193,879	\$3,535,371	\$4,160,098	\$3,313,450	\$5,446,624	\$8,225,99
- Denver - Denver	St. Joseph Hospital Swedish Medical Center	SCL Health HealthONE	Large Large	400 408	Urban	\$37,541,654 Charges by system	\$25,302,370 until 2019	\$17,708,583	\$19,899,544	\$23,922,758	\$26,149,8 \$61,501,0
- Denver	The Medical Center of Aurora	HealthONE	Large	346	Urban	Charges by system	until 2019				\$60,435,0
- Denver	UCHealth University of Colorado Hospital	UCHealth	Large	699	Urban	\$153,118,856	\$82,478,113	\$84,595,109	\$89,071,478	\$90,188,964	\$54,313,2
- Denver otal	HealthONE System (Charges by system until 201	RealthONE		2277 6238		\$111,204,000 \$411,513,106	\$154,050,001 \$340,105,915	\$132,633,000 \$323,407,265	\$143,099,000 \$352,243,446	\$176,527,000 \$404,554,454	
- Ft. Collins	Banner Fort Collins Medical Center	Banner Health	Small	23		Opened 4/3/2015		\$498,168	\$352,814	\$729,300	\$510,0
- Ft. Collins - Ft. Collins	Estes Park Health McKee Medical Center	Banner Health	Small Large	25 115	CAH Urban	\$166,632 \$3,042,900	\$100,322 \$1,526,580	\$137,877	\$69,621 \$1,823,800	\$206,117	\$91,90 \$2,367,78
- Ft. Collins	UCHealth Medical Center of the Rockies	UCHealth	Large	174	Urban	\$27,472,407	\$13,701,827	\$1,387,866 \$15,352,249	\$13,752,003	\$1,570,205 \$17,293,641	\$14,429,0
- Ft. Collins	UCHealth Poudre Valley Hospital	UCHealth	Large	255	Urban	\$20,910,312	\$10,213,467	\$8,509,882	\$8,300,303	\$10,148,702	\$9,192,1
otal - Grand Junction	Colorado Canyons Hospital and Medical Center		Small	592 25	CAH	\$51,592,251	\$25,542,196	\$25,886,043 \$145,527	\$24,298,541 \$74,840	\$29,947,966 \$84,595	\$26,591,0 \$105,75
- Grand Junction	Community Hospital		Medium	44	Urban			\$145,527	\$74,640	\$64,595	\$2,227,30
- Grand Junction	St. Mary's Hospital & Medical Center, Inc.	SCL Health	Large	346	Urban	\$12,256,100	\$12,762,459	\$19,181,134	\$17,884,677	\$24,133,536	\$18,018,78
otal - Greeley	UCHealth Longs Peak Hospital	UCHealth	Medium	415 51	Urban	\$12,256,100 Opened 8/31/2017	\$12,762,459	\$19,326,661	\$17,959,517	\$24,218,131 \$2,373,164	\$20,351,83 \$2,447,08
- Greeley	North Colorado Medical Center	Banner Health	Large	378	Urban	\$44,143,757	\$31,738,160	\$10,304,450	\$12,860,816	\$16,423,304	\$17,172,32
otal	Parlusian Hadical Canton		1.0.000	479	Urban	\$44,143,757	\$31,738,160	\$10,304,450	\$12,860,816	\$18,796,468	\$19,619,41
- Pueblo - Pueblo	Parkview Medical Center St. Mary-Corwin Medical Center	Centura Health CHI	Large Large	350 408	Urban Urban	\$8,603,689 \$1,407,572	\$3,774,938 \$895,797	\$4,577,420 \$805,204	\$5,426,126 \$1,285,139	\$6,652,896 \$1,600,759	\$9,026,28 \$928,83
otal				758		\$10,011,261	\$4,670,735	\$5,382,624	\$6,711,265	\$8,253,655	\$9,955,12
- East - East	Arkansas Valley Regional Medical Center East Morgan County Hospital	Banner Health	Medium Small	55 25	CAH CAH	\$1,154,266 \$128,250	\$426,124 \$105,292	\$314,882 \$157,235	\$232,387 \$155,199	\$232,387 \$137,900	\$590,36 \$152,57
- East	Haxtun Hospital District	bannet neaten	Small	25	CAH	\$120,250	\$624,284	\$835,421	\$710,992	\$849,278	J152,57
- East	Heart of the Rockies Regional Medical Center		Small	25	CAH	\$504,202	\$647,208	\$552,517	\$489,574	\$640,787	\$666,48
- East - East	Keefe Memorial Health Service District Kit Carson County Health Service District		Small Small	25 19	CAH* CAH*	\$211,805	\$13,242	\$23,044	\$15,671	\$11,534	\$17,33
- East	Lincoln Community Hospital		Small	15	CAH*	+,	•••••	<b>4</b> -2,2 · · ·	<b></b> ,	<b>*</b> , <b>*</b> .	\$11,70
- East	Melissa Memorial Hospital		Small	15	CAH	\$51,261	\$35,892	\$20,507	6284 454	\$51,287	\$68,16
- East - East	Mt. San Rafael Hospital Prowers Medical Center		Small Small	25 25	CAH* CAH	\$387,728	\$261,220	\$337,207	\$286,154	\$386,869	\$321,13 \$317,45
- East	Rio Grande Hospital		Small	17	CAH	\$49,432	\$98,472	\$58,353	\$157,866	\$97,207	\$89,03
- East - East	San Luis Valley Health Conejos County Hospital Sedgwick County Health Center	San Luis Valley	Small Small	17 15	CAH CAH*	\$37,674 \$1,183,162	\$7,323	\$33,339 \$1,102,013	\$1 122 624	\$1,288,912	\$48,2 \$149,7
- East	Southeast Colorado Hospital District		Small	23	CAH*	1,103,102 ، ب	\$1,262,684	\$1,102,013	\$1,133,621	ş1,200,71Z	\$149,7 \$23,18
- East	Spanish Peaks Regional Health Center		Small	20	CAH*				\$13,389	A	\$104,70
- East - East	St. Thomas More Hospital Sterling Regional MedCenter	Centura Health CHI Banner Health	Small Small	25 25	CAH Rural	\$1,706,544 \$566,252	\$1,199,365 \$535,743	\$1,160,601 \$274,805	\$1,278,722 \$272,764	\$1,333,788 \$385,805	\$1,691,5 \$283,1
- East	Weisbrod Memorial County Hospital	- Line rieadi	Small	25	CAH*	\$323,262	\$324,620	\$350,593	\$343,044	\$344,300	\$1,8
- East	Wray Community District Hospital		Small	16	CAH*	\$251,846	\$71,916	\$106,685	\$131,003	\$133,306	\$135,6
- East - East	Yuma District Hospital Colorado Plains Medical Center		Small Medium	15 50	CAH* Rural	\$2,208,272	\$1,809,539	\$1,963,919	\$1,693,289	\$1,494,369	\$637,7
- East	San Luis Valley Health Regional Medical Center	San Luis Valley	Medium	49	Rural	\$2,214,349	\$1,464,065	\$2,084,626	\$1,768,556	\$3,315,116	\$2,324,1
- West	Animas Surgical Hespital		Small	551	Proce 1	\$10,978,305	\$8,886,989	\$9,375,747	\$8,682,231	\$10,702,845	\$7,634,1
	Animas Surgical Hospital Aspen Valley Hospital		Small Small	12 25	Rural CAH						\$2,218,1 \$1,040,1
West	Grand River Hospital District		Small	25	CAH	\$1,266,229	\$573,738	\$616,327	\$1,055,791	\$955,684	\$1,120,4
· West · West	Gunnison Valley Health Memorial Regional Health		Small Small	24 25	CAH CAH*			\$261,360	\$261,111	\$331,799	\$763,3
- West	Middle Park Medical Center - Kremmling		Small	23	CAH						
- West	Pagosa Springs Medical Center		Small	11	CAH	6470.07	64 057 745	C3 200 200	62 (50 005	6400 0CC	\$273,0
- West - West	Pioneers Medical Center Rangely District Hospital		Medium Small	40 25	CAH* CAH*	\$179,871 \$25,319	\$1,957,716	\$3,298,332 \$13,378	\$2,650,887	\$120,092 \$13,739	\$129,1
- West	Southwest Health System, Inc.		Small	25	CAH			215,570			
- West	St. Vincent General Hospital District		Small	25	CAH	\$105,593	\$1,357	A	\$70,677	\$55,522	\$21,7
- West - West	Delta County Memorial Hospital Mercy Regional Medical Center	Centura Health CHI	Medium Medium	49 82	Rural Rural	\$884,814 \$1,980,800	\$711,877 \$952,734	\$318,762 \$1,196,385	\$597,492 \$3,563,590	\$724,185 \$2,000,480	\$591,1 \$4,484,0
- West	Montrose Memorial Hospital		Medium	75	Rural	÷.,,00,000	,,, <u>,</u> ,,,,,,	÷.,.,0,505	\$5,505,570	÷2,000,400	\$1,702,6
- West	St. Anthony Summit Medical Center	Centura Health CHI	Medium	35	Rural	\$2,122,156	\$1,426,987	\$762,877	\$1,088,110	\$2,139,959	\$2,972,5
- West - West	UCHealth Yampa Valley Medical Center Vail Health Hospital	UCHealth	Medium Medium	39 58	Rural Rural	\$4,035,576	\$3,328,054	\$2,978,169	\$3,750,494	\$734,297 \$3,327,625	\$632,7 \$3,835,7
- West	Valley View Hospital		Medium	78	Rural	\$2,599,631	\$1,727,832	\$2,502,565	\$2,411,658	\$2,028,164	\$3,157,74
otal				676		\$13,199,988	\$10,680,295	\$11,948,155	\$15,449,811	\$12,431,545	\$22,942,8

## Inpatient Charges Total

DOI	Hospital	System	Size	Beds		2014	2015	2016	2017	2018	2019
1 - Boulder	Avista Adventist Hospital	Centura Health Adventist	Large	114	Urban	\$126,689,673	\$146,960,989	\$155,953,547	\$149,449,519	\$171,041,786	\$196,620,92
1 - Boulder 1 - Boulder	Boulder Community Health Good Samaritan Medical Center	SCL Health	Large Large	167 234	Urban Urban	\$434,718,777 \$659,330,632	\$491,664,588 \$690,184,106	\$539,985,301 \$739,811,407	\$592,311,253 \$786,703,626	\$588,027,857 \$774,276,327	\$633,029,54 \$754,538,14
1 - Boulder	Longmont United Hospital	Centura Health CHI	Large	186	Urban			\$294,401,719	\$302,920,172	\$289,388,588	\$283,212,26
Fotal 2 - Colorado Springs	Children's Hospital Colorado Springs	Children's Hospital CO	Large	701 99	Urban	\$1,220,739,082 Opened 5/28/2019	\$1,328,809,683	\$1,730,151,973	\$1,831,384,570	\$1,822,734,559	\$1,867,400,88 \$170,036,310
2 - Colorado Springs 2 - Colorado Springs		UCHealth	Small	22		Opened 1/1/2017				\$6,948,802	\$51,605,920
2 - Colorado Springs		UCHealth	Small	15	CAH	64 024 844 402	64 474 444 422	64 247 045 (22	64 339 405 040	\$1,692,245	\$7,107,75
2 - Colorado Springs 2 - Colorado Springs	Penrose-St. Francis Health Services UCHealth Memorial Hospital Central	Centura Health CHI UCHealth	Large Large	522 553	Urban Urban	\$1,026,846,102 \$889,801,963	\$1,176,416,623 \$994,967,046	\$1,217,045,622 \$1,214,262,101	\$1,328,495,010 \$1,433,776,149	\$1,510,192,733 \$1,672,639,383	\$1,681,791,96 \$1,841,018,66
Total				1112		\$1,916,648,065	\$2,171,383,668	\$2,431,307,723	\$2,762,271,159	\$3,191,473,163	\$3,581,524,304
3 - Denver 3 - Denver	UCHealth Broomfield Hospital Castle Rock Adventist Hospital	UCHealth Centura Health Adventist	Medium Medium	40 55	Urban Urban	Opened 9/1/2016 \$75,121,938	\$116,018,564	\$122,420,186	\$144,598,339	\$2,693,502 \$168,447,579	\$17,850,72 \$175,984,55
3 - Denver	National Jewish Health	centura ricatari Adventise	Medium	46	Urban	\$544,423	\$482,648	\$217,286	\$301,577	\$706,185	\$752,59
3 - Denver	OrthoColorado Hospital	Centura Health CHI	Medium	48	Urban	\$173,091,204	\$192,712,896	\$253,519,945	\$265,773,623	\$281,150,365	\$277,789,10
3 - Denver 3 - Denver	Children's Hospital Colorado Denver Health Medical Center	Children's Hospital CO	Large Large	465 555	Urban Urban	\$1,225,754,398 \$897,363,609	\$1,242,843,701 \$958,921,243	\$1,246,257,505 \$920,072,209	\$1,296,849,095 \$895,170,546	\$1,494,354,502 \$961,950,054	\$1,534,249,59 \$998,215,89
3 - Denver	Littleton Adventist Hospital		Large	231	Urban	\$521,172,288	\$609,976,500	\$621,249,863	\$635,141,776	\$690,999,729	\$726,094,69
3 - Denver 3 - Denver	Lutheran Medical Center North Suburban Medical Center	SCL Health HealthONE	Large Large	362 157	Urban	\$690,736,940 Charges by system	\$719,115,229 until 2019	\$803,992,138	\$875,150,656	\$887,049,179	\$742,336,98 \$771,605,00
3 - Denver	Parker Adventist Hospital	Centura Health Adventist	Large	170	Urban	\$388,307,128	\$476,892,956	\$528,711,913	\$517,714,328	\$554,688,353	\$573,683,83
3 - Denver 3 - Denver	Platte Valley Medical Center	SCL Health	Large	98 368	Urban Urban	\$101,263,101	\$91,458,020	\$115,313,683	\$129,825,875	\$128,046,269	\$121,180,33
3 - Denver	Porter Adventist Hospital Presbyterian/St. Luke's Medical Center	Centura Health Adventist HealthONE	Large Large	680		\$670,012,583 Charges by system	\$773,484,896 until 2019	\$774,721,769	\$774,949,158	\$804,909,404	\$752,391,42 \$2,416,931,00
3 - Denver	Rose Medical Center	HealthONE	Large	402	Urban	Charges by system	until 2019				\$1,149,137,00
3 - Denver 3 - Denver	Sky Ridge Medical Center St. Anthony Hospital	HealthONE Centura Health CHI	Large Large	284 237	Urban Urban	Charges by system \$845,759,896	until 2019 \$996,079,295	\$1,045,232,286	\$1,037,326,132	\$1,038,013,709	\$2,021,736,00 \$1,097,162,94
3 - Denver	St. Anthony North Health Campus	Centura Health CHI	Large	100	Urban	\$260,141,068	\$270,492,024	\$269,526,123	\$246,513,049	\$273,545,591	\$341,263,90
3 - Denver	St. Joseph Hospital	SCL Health	Large	400	Urban	\$1,133,520,217	\$1,268,333,855	\$1,377,058,068	\$1,533,879,845	\$1,544,402,314	\$1,605,065,39
3 - Denver 3 - Denver	Swedish Medical Center The Medical Center of Aurora	HealthONE HealthONE	Large Large	408 346		Charges by system Charges by system					\$2,989,701,00 \$1,726,432,00
3 - Denver	UCHealth University of Colorado Hospital	UCHealth	Large	699	Urban	\$2,409,901,209	\$2,680,938,996	\$3,004,766,796	\$3,360,640,264	\$3,815,994,788	\$4,110,816,90
3 - Denver Total	HealthONE System (Charges by system until 2019	) HealthONE	_	2277 6238	_	\$6,558,785,000 \$15,951,475,001	\$7,249,556,999 \$17,647,307,823	\$8,186,624,000 \$19,269,683,770	\$9,294,034,000 \$21,007,868,263	\$10,226,181,000 \$22,873,132,523	\$11,075,542,00 \$24,152,446,80
4 - Ft. Collins	Banner Fort Collins Medical Center	Banner Health	Small	23	Urban	Opened 4/3/2015	\$17,047,307,023	\$25,781,857	\$31,593,280	\$36,933,973	\$43,393,79
4 - Ft. Collins	Estes Park Health		Small	25	CAH	\$10,885,539	\$11,530,059	\$11,014,771	\$11,627,258	\$13,079,371	\$12,088,53
4 - Ft. Collins 4 - Ft. Collins	McKee Medical Center UCHealth Medical Center of the Rockies	Banner Health UCHealth	Large Large	115 174	Urban Urban	\$127,037,719 \$509,137,597	\$122,884,476 \$569,804,677	\$116,105,224 \$620,324,983	\$118,821,496 \$685,686,165	\$128,327,471 \$753,974,594	\$116,127,50 \$826,880,11
4 - Ft. Collins	UCHealth Poudre Valley Hospital	UCHealth	Large	255	Urban	\$500,964,743	\$549,305,453	\$537,846,032	\$597,354,380	\$631,454,201	\$671,001,07
Total	Coloredo Comoro User Ital and Hadiral Contar		Grandil	592	CAH	\$1,148,025,598	\$1,253,524,665	\$1,311,072,867	\$1,445,082,579	\$1,563,769,610	\$1,669,491,02
5 - Grand Junction 5 - Grand Junction	Colorado Canyons Hospital and Medical Center Community Hospital		Small Medium	25 44	Urban		\$10,453,603	\$10,555,479	\$9,896,630	\$8,223,228	\$6,205,14 \$151,309,20
5 - Grand Junction	St. Mary's Hospital & Medical Center, Inc.	SCL Health	Large	346	Urban	\$608,363,253	\$634,343,123	\$672,561,738	\$680,216,321	\$712,391,209	\$727,451,55
Total 6 - Greeley	LiCklealth Longs Deak Haspital	UCHealth	Madium	415 51	Urban	\$608,363,253 Opened 8/31/2017	\$644,796,726	\$683,117,217	\$690,112,951	\$720,614,437	\$884,965,902 \$145,903,39
6 - Greeley	UCHealth Longs Peak Hospital North Colorado Medical Center	UCHealth Banner Health	Medium Large	378	Urban	\$500,632,857	\$496,765,418	\$492,664,622	\$545,606,752	\$84,572,334 \$542,281,640	\$567,707,56
Total				479		\$500,632,857	\$496,765,418	\$492,664,622	\$545,606,752	\$626,853,974	\$713,610,95
7 - Pueblo 7 - Pueblo	Parkview Medical Center St. Mary-Corwin Medical Center	Centura Health CHI	Large Large	350 408	Urban Urban	\$710,152,924 \$252,568,180	\$770,245,234 \$281,426,147	\$872,778,593 \$306,944,924	\$944,439,323 \$345,048,785	\$1,021,019,083 \$307,357,422	\$1,146,105,88 \$138,478,36
Total				758		\$962,721,104	\$1,051,671,381	\$1,179,723,517	\$1,289,488,108	\$1,328,376,505	\$1,284,584,24
8 - East 8 - East	Arkansas Valley Regional Medical Center East Morgan County Hospital	Banner Health	Medium Small	55 25	CAH CAH	\$24,557,649 \$10,354,526	\$17,649,553 \$9,389,130	\$20,981,666 \$8,480,144	\$22,084,274 \$8,417,857	\$20,729,642 \$8,151,792	\$19,358,19 \$5,804,93
B - East	Haxtun Hospital District	Danner neatur	Small	25	CAH	\$10,554,520	\$3,591,748	\$2,574,029	\$3,209,271	\$3,200,926	\$3,004,75
B - East	Heart of the Rockies Regional Medical Center		Small	25	CAH	\$20,473,016	\$22,314,765	\$23,143,680	\$22,782,800	\$25,652,262	\$26,491,69
8 - East 8 - East	Keefe Memorial Health Service District Kit Carson County Health Service District		Small Small	25 19	CAH* CAH*	\$1,324,212	\$422,240	\$1,705,690	\$373,316	\$388,161	\$521,68
B - East	Lincoln Community Hospital		Small	15	CAH*	\$1,521,212	<i>v</i> 122,2 10	\$1,705,070	\$575,510	\$500,101	\$2,600,75
B - East B - East	Melissa Memorial Hospital		Small	15 25	CAH CAH*	\$2,311,700	\$2,164,428	\$2,003,403	611 404 360	\$7,329,807	\$4,166,46
B - East	Mt. San Rafael Hospital Prowers Medical Center		Small Small	25	CAH	\$12,362,280	\$12,274,209	\$12,091,394	\$11,494,260	\$11,969,055	\$10,424,36 \$8,536,10
8 - East	Rio Grande Hospital	6 1 1 V V	Small	17	CAH	\$5,319,177	\$5,548,607	\$6,645,010	\$6,034,846	\$6,728,265	\$4,241,34
8 - East 8 - East	San Luis Valley Health Conejos County Hospital Sedgwick County Health Center	San Luis Valley	Small Small	17 15	CAH CAH*	\$1,517,624 \$3,964,423	\$1,554,973 \$4,192,321	\$2,451,746 \$3,495,068	\$2,181,249 \$3,616,111	\$2,098,937 \$5,053,534	\$2,504,64
B - East	Southeast Colorado Hospital District		Small	23	CAH*	\$6,373,875	\$8,022,475	\$8,426,080	\$7,456,989	\$8,469,378	\$1,894,75
8 - East	Spanish Peaks Regional Health Center	Conture Health CIII	Small	20	CAH*				\$1,976,710	\$1,964,707	\$2,846,55
B - East B - East	St. Thomas More Hospital Sterling Regional MedCenter	Centura Health CHI Banner Health	Small Small	25 25	CAH Rural	\$49,660,040 \$22,727,358	\$55,509,721 \$24,596,679	\$56,049,317 \$23,576,933	\$60,122,895 \$24,775,532	\$61,930,327 \$26,871,500	\$61,584,99 \$25,754,75
B - East	Weisbrod Memorial County Hospital		Small	25	CAH*	\$2,183,361	\$2,240,636	\$2,095,253	\$2,477,225	\$1,796,553	\$185,04
8 - East 8 - East	Wray Community District Hospital Yuma District Hospital		Small Small	16 15	CAH* CAH*	\$4,806,997	\$4,546,654	\$4,157,024	\$6,380,380	\$8,113,644	\$9,416,48
8 - East	Colorado Plains Medical Center		Medium	50	Rural	\$47,608,148	\$48,691,873	\$47,829,253	\$48,996,823	\$44,600,143	\$35,101,04
8 - East	San Luis Valley Health Regional Medical Center	San Luis Valley	Medium	49	Rural	\$37,543,443	\$45,022,554	\$44,640,209	\$47,863,799	\$57,920,511	6224 422 24
Total 9 - West	Animas Surgical Hospital		Small	551 12	Rural	\$253,087,829	\$267,732,566	\$270,345,899	\$280,244,337	\$302,969,144	\$221,433,81 \$34,969,63
9 - West	Aspen Valley Hospital		Small	25	CAH						\$24,584,96
9 - West 9 - West	Grand River Hospital District Gunnison Valley Health		Small Small	25	CAH	\$13,242,381 \$10,369,807	\$14,182,366 \$10,150,238	\$13,788,891 \$12,723,924	\$18,601,900 \$13,427,563	\$20,772,010 \$18,985,009	\$21,326,11 \$14,204,53
9 - West 9 - West	Memorial Regional Health		Small	24 25	CAH CAH*	\$10,369,807	\$10,150,238	\$12,723,924	\$13,427,363	\$10,985,009	\$14,204,53
9 - West	Middle Park Medical Center - Kremmling		Small	23	CAH						
9 - West 9 - West	Pagosa Springs Medical Center Pioneers Medical Center		Small Medium	11 40	CAH CAH*	\$4,301,834	\$4,774,917	\$8,245,830	\$7,796,727	\$7,907,490	\$11,612,51
9 - West	Rangely District Hospital		Small	25	CAH*	\$625,402	\$658,423	\$619,772	\$615,885	\$411,828	φ. 1,012,J1
9 - West	Southwest Health System, Inc.		Small	25	CAH						£0/0 -
9 - West 9 - West	St. Vincent General Hospital District Delta County Memorial Hospital		Small Medium	25 49	CAH Rural	\$1,086,384 \$34,417,378	\$44,383 \$34,332,110	\$45,102 \$34,269,472	\$757,810 \$37,578,802	\$740,695 \$39,961,877	\$962,91 \$39,478,27
9 - West	Mercy Regional Medical Center	Centura Health CHI	Medium	82	Rural	\$144,538,624	\$179,934,350	\$194,621,196	\$224,183,536	\$241,828,587	\$247,991,90
	Montrose Memorial Hospital		Medium	75	Rural			450 040 000			\$75,093,59
		Conturn Health CIII	Madher	25							
9 - West 9 - West 9 - West	St. Anthony Summit Medical Center	Centura Health CHI UCHealth	Medium Medium	35 39	Rural Rural	\$48,765,276	\$50,924,120	\$52,818,083	\$51,223,215	\$64,436,534 \$32,414,156	
		Centura Health CHI UCHealth	Medium Medium Medium	35 39 58 78	Rural Rural Rural Rural	\$48,765,276 \$83,581,935 \$103,061,199	\$50,924,120 \$77,933,989 \$124,116,656	\$52,818,083 \$81,782,040 \$147,035,572	\$51,223,215 \$97,871,866 \$141,988,826	\$64,436,534 \$32,414,156 \$99,500,599 \$144,044,615	\$55,150,38 \$47,322,38 \$106,432,07 \$159,236,99

DOI	Hospital	System	Size	Beds		2014	2015	2016	2017	2018	2019
- Boulder	Avista Adventist Hospital	Centura Health Adventist		114	Urban	\$1,789,676	\$1,709,904	\$1,493,132	\$1,347,799	\$1,200,279	\$1,241,9
- Boulder	Boulder Community Health		Large	167	Urban	\$2,182,552	\$4,188,663	\$4,298,799	\$4,479,747	\$3,963,633	\$4,270,2
- Boulder - Boulder	Good Samaritan Medical Center Longmont United Hospital	SCL Health Centura Health CHI	Large Large	234 186	Urban Urban	\$7,420,990	\$7,141,183	\$6,870,922 \$3,966,068	\$6,589,475 \$3,551,115	\$6,291,058 \$3,518,830	\$5,939,5 \$3,517,9
otal			Large	701	orban	\$11,393,218	\$13,039,750	\$16,628,921	\$15,968,136	\$14,973,800	\$14,970,2
- Colorado Springs	Children's Hospital Colorado Springs	Children's Hospital CO	Large	99		Opened 5/28/2019					\$2,531,9
- Colorado Springs - Colorado Springs	UCHealth Grandview Hospital UCHealth Pikes Peak Regional Hospital	UCHealth UCHealth	Small Small	22 15	CAH	Opened 1/1/2017					\$272,9 \$247,4
- Colorado Springs	Penrose-St. Francis Health Services	Centura Health CHI	Large	522	Urban	\$5,388,161	\$4,519,419	\$4,962,534	\$4,949,465	\$4,684,726	\$4,574,9
- Colorado Springs otal	UCHealth Memorial Hospital Central	UCHealth	Large	553 1112	Urban	\$15,323,071 \$20,711,232	\$15,212,229 \$19,731,647	\$14,483,555 \$19,446,089	\$15,430,079 \$20,379,544	\$14,664,984 \$19,349,710	\$11,136,8
- Denver	UCHealth Broomfield Hospital	UCHealth	Medium	40	Urban	Opened 9/1/2016	\$17,751,047	\$17,440,007	\$20,577,544	\$8,660	\$237,9
- Denver	Castle Rock Adventist Hospital	Centura Health Adventist	Medium	55	Urban	-\$191,046			\$254,234	\$294,437	\$315,4
- Denver - Denver	National Jewish Health OrthoColorado Hospital	Centura Health CHI	Medium Medium	46 48	Urban Urban	\$1,966,722 \$5,655,628	\$1,833,172 \$5,682,755	\$1,713,532 \$5,781,580	\$1,715,340 \$5,912,872	\$1,782,227 \$5,958,508	\$1,649, \$5,996,2
- Denver	Children's Hospital Colorado	Children's Hospital CO	Large	465	Urban	\$21,979,670	\$21,207,033	\$21,499,206	\$18,324,967	\$18,607,589	\$16,172,
- Denver - Denver	Denver Health Medical Center Littleton Adventist Hospital	Centura Health Adventist	Large	555 231	Urban Urban	\$15,018,529 \$5,072,998	\$16,106,578 \$4,772,310	\$15,408,986 \$3,727,898	\$14,389,229 \$3,763,958	\$15,205,031 \$3,029,285	\$15,829,3 \$3,493,0
- Denver	Lutheran Medical Center	SCL Health	Large Large	362	Urban	\$2,662,522	\$2,689,577	\$2,714,455	\$2,845,756	\$3,029,285	\$3,083,1
- Denver	North Suburban Medical Center	HealthONE	Large	157	Urban	Charges by system u	ntil 2019				\$55,0
- Denver - Denver	Parker Adventist Hospital Platte Valley Medical Center	Centura Health Adventist SCL Health	Large Large	170 98	Urban Urban	\$2,433,230 \$3,936,258	\$2,193,748 \$3,772,401	\$1,428,072 \$2,544,617	\$2,203,686 \$2,688,250	\$2,157,936 \$2,440,888	\$2,184,0 \$2,391,8
- Denver	Porter Adventist Hospital	Centura Health Adventist	Large	368	Urban	\$6,072,610	\$5,585,420	\$4,877,195	\$4,403,723	\$3,582,270	\$3,972,
- Denver	Presbyterian/St. Luke's Medical Center	HealthONE	Large	680		Charges by system u					\$98,
- Denver - Denver	Rose Medical Center Sky Ridge Medical Center	HealthONE HealthONE	Large Large	402 284		Charges by system u Charges by system u					\$35, \$168,
- Denver	St. Anthony Hospital	Centura Health CHI	Large	237	Urban	-\$1,251,797	-\$1,462,185	-\$2,722,319	-\$2,800,183	-\$3,056,717	-\$3,199,
- Denver - Denver	St. Anthony North Health Campus St. Joseph Hospital	Centura Health CHI SCL Health	Large	100 400	Urban Urban	\$451,263 \$2,276,842	-\$1,235,958 \$12,347,298	\$3,302,012 \$12,056,361	\$2,997,634 \$11,746,400	\$2,929,348 \$11,418,783	\$2,871,
- Denver	Swedish Medical Center	HealthONE	Large Large	400		۶۲,276,642 Charges by system u		\$12,000,301	\$11,740,400	\$11,418,783	\$11,081, \$482,
- Denver	The Medical Center of Aurora	HealthONE	Large	346	Urban	Charges by system u	ntil 2019				\$96,
- Denver - Denver	UCHealth University of Colorado Hospital	UCHealth HealthONE	Large	699	Urban	\$32,448,111	\$32,752,805	\$28,990,250	\$35,419,742	\$42,709,067	\$49,373 \$934
tal	HealthONE System (Charges by system until 2019	HEALLIONE		2277 6238		\$18,582,000 \$117,113,538	\$2,034,000 \$108,278,955	\$1,581,000 \$102,902,845	\$2,381,000 \$106,822,149	\$2,191,000 \$113,911,361	\$119,378
- Ft. Collins	Banner Fort Collins Medical Center	Banner Health	Small	23		Opened 4/3/2015		\$3,669,996	\$3,082,056	\$2,714,964	\$2,708
Ft. Collins Ft. Collins	Estes Park Health McKee Medical Center	Banner Health	Small Large	25 115	CAH Urban	\$42,001 \$3,395,412	\$32,346 \$3,272,244	\$504,914 \$3,505,265	\$432,886 \$2,786,291	\$409,377 \$2,561,179	\$395 \$2,826
- Ft. Collins	UCHealth Medical Center of the Rockies	UCHealth	Large	174	Urban	\$8,712,412	\$8,600,769	\$8,300,400	\$8,418,243	\$9,092,628	\$6,234
- Ft. Collins	UCHealth Poudre Valley Hospital	UCHealth	Large	255	Urban	\$10,360,874	\$7,289,907	\$4,538,424	\$5,320,511	\$5,687,626	\$4,156
tal - Grand Junction	Colorado Canyons Hospital and Medical Center		Small	592 25	CAH	\$22,510,698	\$19,195,265 \$2,108,120	\$20,518,998 \$2,000,565	\$20,039,987 \$2,084,397	\$20,465,774 \$4,054,270	\$16,322 \$2,077
- Grand Junction	Community Hospital		Medium	44	Urban						\$5,745
- Grand Junction	St. Mary's Hospital & Medical Center, Inc.	SCL Health	Large	346	Urban	\$1,233,762	\$1,016,293	\$789,550	\$554,578	\$300,173	\$56
otal - Greeley	UCHealth Longs Peak Hospital	UCHealth	Medium	415 51	Urban	\$1,233,762 Opened 8/31/2017	\$3,124,413	\$2,790,115 \$111,434	\$2,638,975 \$1,765,484	\$4,354,443 \$5,036,430	\$7,879, \$6,398,
- Greeley	North Colorado Medical Center	Banner Health	Large	378	Urban	\$12,841,659	\$32,655,457	\$18,500,638	\$6,486,228	\$12,915,922	\$5,206,
otal - Pueblo	Parkview Medical Center		Large	479 350	Urban	\$12,841,659 \$4,562,000	\$32,655,457 \$3,900,000	\$18,612,072 \$4,502,454	\$8,732,843 \$4,414,892	\$18,959,580 \$4,004,633	\$11,605, \$4,743,
- Pueblo	St. Mary-Corwin Medical Center	Centura Health CHI	Large	408	Urban	\$797,225	\$774,809	\$629,079	\$651,090	\$624,781	\$567
otal				758	6.111	\$5,359,225	\$4,674,809	\$5,131,533	\$5,065,982	\$4,629,414	\$5,310
- East - East	Arkansas Valley Regional Medical Center East Morgan County Hospital	Banner Health	Medium Small	55 25	CAH CAH	\$17,437	\$12,138	\$42,122	\$80,771	\$48,727	\$38
- East	Haxtun Hospital District		Small	25	CAH		\$24,742	\$33,461	\$31,244	\$31,869	
- East - East	Heart of the Rockies Regional Medical Center Keefe Memorial Health Service District		Small Small	25 25	CAH CAH*	\$1,458,827	\$1,398,141	\$1,205,072	\$684,795	\$732,597	\$924 \$8
- East	Kit Carson County Health Service District		Small	19	CAH*	\$816,319	\$815,795		\$728,612	\$724,702	ço
- East	Lincoln Community Hospital		Small	15	CAH*						\$134
- East - East	Melissa Memorial Hospital Mt. San Rafael Hospital		Small Small	15 25	CAH CAH*	\$538,617 \$103,882	\$551,400 \$111,596	\$564,167 \$77,226	\$80,515	\$477,318 \$140,704	
- East	Prowers Medical Center		Small	25	CAH	\$105,002	\$111,570	\$77,220	300,313		
East	Rio Grande Hospital		Small	17	CAH	\$342,084	\$315,292	\$313,343	\$389,975	\$688,257	\$652
- East - East	San Luis Valley Health Conejos County Hospital Sedgwick County Health Center	San Luis Valley	Small Small	17 15	CAH CAH*	\$18,716 \$84,161	\$10,926 \$80,929	\$1,614 \$64,438	\$3,850 \$71,928	\$2,972 \$75,624	\$2 \$48
- East	Southeast Colorado Hospital District		Small	23	CAH*	\$25,961	\$14,319	\$41,861	\$4,572	\$76,374	\$74
- East	Spanish Peaks Regional Health Center	Contrast Unable City	Small	20	CAH*	624 4 205	6250.255	6240 40-	6353 344	6007 75	\$115
· East · East	St. Thomas More Hospital Sterling Regional MedCenter	Centura Health CHI Banner Health	Small Small	25 25	CAH Rural	\$264,285 \$891,744	\$259,352 \$722,558	\$218,407 \$999,966	\$223,311 \$905,988	\$207,756 \$813,449	\$198 \$853
- East	Weisbrod Memorial County Hospital		Small	25	CAH*	\$20,322	\$47,028	\$14,588	\$5,936	\$5,438	
· East · East	Wray Community District Hospital Yuma District Hospital		Small	16	CAH* CAH*	\$3,201	\$105	\$11,612	\$27,433	\$29,760	\$39
- East	Colorado Plains Medical Center		Small Medium	15 50	Rural	\$51,821	\$48,268				
East	San Luis Valley Health Regional Medical Center	San Luis Valley	Medium	49	Rural	\$602,367	\$582,674	\$130,513	\$666,141	\$862,501	\$858
tal West	Animas Surgical Hospital		Small	551 12	Rural	\$5,239,744	\$4,995,263	\$3,718,390	\$3,905,071	\$4,918,048	\$3,948 \$304
West	Aspen Valley Hospital		Small	25	CAH						\$1,926
West	Grand River Hospital District		Small	25	CAH	\$1,048	\$281,463	\$308,070	\$170,448		\$441
West West	Gunnison Valley Health Memorial Regional Health		Small Small	24 25	CAH CAH*	\$403,290	\$374,243	\$329,296	\$276,539	\$194,244	\$219
West	Middle Park Medical Center - Kremmling		Small	23	CAH						
West	Pagosa Springs Medical Center		Small	11	CAH		6111 7 10	t4 44 4 000	\$4.001 D.1	C4 000 3/2	\$1,094
West West	Pioneers Medical Center Rangely District Hospital		Medium Small	40 25	CAH* CAH*	\$1,757,178	\$661,742 \$1,688,118	\$1,164,009 \$1,604,191	\$1,086,244 \$1,530,829	\$1,009,363 \$1,435,129	\$1,358
West	Southwest Health System, Inc.		Small	25	CAH						
West	St. Vincent General Hospital District		Small	25	CAH	\$211,842	\$218,099	\$149,337	\$107,957	\$53,837	\$14
West West	Delta County Memorial Hospital Mercy Regional Medical Center	Centura Health CHI	Medium Medium	49 82	Rural Rural	\$726,588 \$814,044	\$677,873 \$792,714	\$628,318 \$604,061	\$579,056 \$625,670	\$558,415 \$589,368	\$519 \$565
West	Montrose Memorial Hospital	containe meaterr enn	Medium	75	Rural	÷217,074	<i>.,,</i> ,,,,+	2004,007	<i>4023,010</i>	2507,500	\$848
- West	St. Anthony Summit Medical Center	Centura Health CHI	Medium	35	Rural	\$450,698	\$439,759	\$372,611	\$375,676	\$351,902	\$344
- West	UCHealth Yampa Valley Medical Center	UCHealth	Medium Medium	39 58	Rural Rural	\$750,338	\$400,583	\$153,534	\$1,085,620	\$21,550 \$1,497,837	-\$19 \$1,566
					NUIDU	2/30,330	2400,003	2100,004			200,100
· West · West	Vail Health Hospital Valley View Hospital		Medium	78	Rural	\$5,485,330	\$5,648,319	\$6,036,765	\$5,591,518	\$5,723,922	\$5,84

DOI	Hospital	System	Size	Beds		2014	2015	2016	2017	2018	2019
- Boulder	Avista Adventist Hospital	Centura Health Adventist		114	Urban	\$88,806,713	\$93,714,731	\$105,355,798	\$104,745,107	\$121,954,268	\$158,924,4
- Boulder	Boulder Community Health	centura ricatar Adventise	Large	167	Urban	\$270,423,778	\$290,821,878	\$312,181,859	\$309,853,009	\$310,983,770	\$346,545,5
- Boulder - Boulder	Good Samaritan Medical Center Longmont United Hospital	SCL Health Centura Health CHI	Large Large	234 186	Urban Urban	\$262,973,196	\$281,238,597	\$297,456,827 \$171,803,319	\$315,998,933 \$178,805,872	\$324,021,421 \$145,180,188	\$288,155,0 \$144,299,4
otal		Centura Health Chi	Laige	701		\$622,203,687	\$665,775,206	\$886,797,803	\$909,402,921	\$902,139,647	\$937,924,
- Colorado Springs - Colorado Springs	Children's Hospital Colorado Springs UCHealth Grandview Hospital	Children's Hospital CO UCHealth	Large Small	99 22		Opened 5/28/2019 Opened 1/1/2017				\$17,915,578	\$77,998,9 \$35,717,1
	UCHealth Pikes Peak Regional Hospital	UCHealth	Small	15	CAH	pened 1/1/2017				\$4,535,130	\$19,179,2
- Colorado Springs	Penrose-St. Francis Health Services	Centura Health CHI	Large	522	Urban	\$464,066,247	\$518,701,489	\$572,727,333	\$617,350,066	\$655,066,523	\$715,791,1
2 - Colorado Springs Fotal	UCHealth Memorial Hospital Central	UCHealth	Large	553 1112	Urban	\$550,297,659 \$1,014,363,906	\$612,083,933 \$1,130,785,421	\$693,797,296 \$1,266,524,629	\$781,425,389 \$1,398,775,455	\$893,217,865 \$1,570,735,096	\$918,404,6
3 - Denver	UCHealth Broomfield Hospital	UCHealth	Medium	40		Opened 9/1/2016		(17 ( 17 70)		\$30,541,077	\$22,889,1
3 - Denver 3 - Denver	Castle Rock Adventist Hospital National Jewish Health	Centura Health Adventist	Medium Medium	55 46	Urban Urban	\$52,067,588 \$67,444,625	\$71,973,375 \$73,430,276	\$77,647,781 \$99,007,206	\$90,138,132 \$96,992,138	\$109,865,268 \$97,805,859	\$121,689,5 \$102,664,2
3 - Denver	OrthoColorado Hospital	Centura Health CHI	Medium	48	Urban	\$53,634,306	\$60,553,223	\$76,540,326	\$82,698,558	\$90,376,794	\$93,844,5
3 - Denver 3 - Denver	Children's Hospital Colorado Denver Health Medical Center	Children's Hospital CO	Large Large	465 555	Urban Urban	\$864,770,382 \$597,208,458	\$908,163,373 \$675,985,140	\$911,886,368 \$706,546,492	\$960,772,037 \$763,391,747	\$1,102,847,373 \$781,052,776	\$1,128,945,1 \$789,248,5
3 - Denver	Littleton Adventist Hospital		Large	231	Urban	\$257,686,366	\$266,620,007	\$271,505,551	\$285,674,670	\$294,539,816	\$310,195,3
3 - Denver 3 - Denver	Lutheran Medical Center North Suburban Medical Center	SCL Health HealthONE	Large Large	362 157	Urban Urban (	\$317,332,185 harges by system u	\$337,103,411	\$349,016,455	\$371,665,245	\$373,782,636	\$344,260,6
3 - Denver	Parker Adventist Hospital		Large	170	Urban	\$197,201,161	\$231,729,832	\$261,245,804	\$279,039,461	\$301,268,087	\$312,227,7
3 - Denver	Platte Valley Medical Center	SCL Health	Large	98	Urban	\$98,420,557	\$104,892,477	\$105,762,457	\$114,719,649	\$121,681,009	\$133,971,8
3 - Denver 3 - Denver	Porter Adventist Hospital Presbyterian/St. Luke's Medical Center	Centura Health Adventist HealthONE	Large Large	368 680	Urban Urban C	\$276,746,529 harges by system u	\$310,722,489 until 2019	\$314,135,220	\$318,073,182	\$311,572,483	\$300,126,5
3 - Denver	Rose Medical Center	HealthONE	Large	402	Urban C	harges by system u	until 2019				
3 - Denver 3 - Denver	Sky Ridge Medical Center St. Anthony Hospital	HealthONE Centura Health CHI	Large Large	284 237	Urban C Urban	harges by system u \$353,899,753	until 2019 \$385,843,392	\$413,256,855	\$426,006,882	\$420,944,799	\$425,351,1
3 - Denver	St. Anthony North Health Campus	Centura Health CHI	Large	100	Urban	\$134,031,611	\$130,987,752	\$158,576,032	\$170,964,599	\$170,682,815	\$201,682,0
3 - Denver 3 - Denver	St. Joseph Hospital Swedish Medical Center	SCL Health HealthONE	Large Large	400 408	Urban	\$456,768,969 harges by system u	\$482,942,380	\$520,647,127	\$552,395,270	\$571,385,015	\$566,455,5
3 - Denver 3 - Denver	The Medical Center of Aurora	HealthONE	Large	346		charges by system t Charges by system t					
3 - Denver	UCHealth University of Colorado Hospital	UCHealth	Large	699	Urban	\$1,144,523,346	\$1,323,476,673	\$1,457,674,657	\$1,623,587,700	\$1,873,879,465	
3 - Denver Total	HealthONE System (Charges by system until 2019	) HealthONE		2277 6238		\$2,353,530,000 \$7,225,265,833	\$2,448,475,004 \$7,812,898,803	\$2,587,199,000 \$8,310,647,330	\$2,743,136,000 \$8,879,255,270	\$2,943,475,000 \$9,595,700,272	
4 - Ft. Collins	Banner Fort Collins Medical Center	Banner Health	Small	23		Opened 4/3/2015		\$33,041,132	\$33,516,716	\$39,648,959	\$46,913,1
4 - Ft. Collins 4 - Ft. Collins	Estes Park Health McKee Medical Center	Banner Health	Small Large	25 115	CAH Urban	\$28,689,415 \$140,274,414	\$33,240,525 \$138,027,079	\$30,949,206 \$140,484,083	\$34,334,366 \$134,641,213	\$48,449,293 \$136,883,178	\$48,337,0 \$138,711,7
4 - Ft. Collins	UCHealth Medical Center of the Rockies	UCHealth	Large	174	Urban	\$342,816,689	\$403,497,822	\$423,942,697	\$460,443,738	\$521,708,123	\$567,602,2
4 - Ft. Collins	UCHealth Poudre Valley Hospital	UCHealth	Large	255	Urban	\$441,340,021	\$480,432,955	\$523,910,492	\$589,282,380	\$631,468,133	\$681,034,1
Total 5 - Grand Junction	Colorado Canyons Hospital and Medical Center		Small	592 25	CAH	\$953,120,538	\$1,055,198,381 \$36,547,883	\$1,152,327,610 \$35,128,976	\$1,252,218,413 \$38,832,918	\$1,378,157,686 \$40,315,850	\$1,482,598,3 \$57,214,7
5 - Grand Junction	Community Hospital		Medium	44	Urban						\$179,830,7
5 - Grand Junction Total	St. Mary's Hospital & Medical Center, Inc.	SCL Health	Large	346 415	Urban	\$395,536,168 \$395,536,168	\$418,323,586 \$454,871,469	\$423,714,539 \$458,843,515	\$425,196,577 \$464,029,495	\$428,590,754 \$468,906,604	\$405,279,6 \$642,325,1
6 - Greeley	UCHealth Longs Peak Hospital	UCHealth	Medium	51		Opened 8/31/2017				\$48,602,877	\$91,398,8
6 - Greeley Total	North Colorado Medical Center	Banner Health	Large	378 479	Urban	\$353,624,751 \$353,624,751	\$340,955,983 \$340,955,983	\$354,308,500 \$354,308,500	\$360,684,173 \$360,684,173	\$377,383,938 \$425,986,815	\$370,360,9 \$461,759,7
7 - Pueblo	Parkview Medical Center		Large	350	Urban	\$288,804,916	\$303,330,574	\$348,568,105	\$362,995,114	\$387,879,500	\$341,045,9
7 - Pueblo Total	St. Mary-Corwin Medical Center	Centura Health CHI	Large	408 758	Urban	\$164,713,092 \$453,518,008	\$169,263,751	\$179,041,094	\$187,369,251 \$550,364,365	\$165,843,641 \$553,723,141	\$125,111,8 \$466,157,8
8 - East	Arkansas Valley Regional Medical Center		Medium	55	CAH	\$30,607,453	\$472,594,325 \$24,203,940	\$527,609,199 \$26,624,319	\$25,026,769	\$21,065,328	\$35,606,4
8 - East	East Morgan County Hospital	Banner Health	Small	25	CAH	\$24,900,084	\$28,135,026	\$29,454,386	\$29,805,271	\$33,920,310	\$34,610,8
8 - East 8 - East	Haxtun Hospital District Heart of the Rockies Regional Medical Center		Small Small	25 25	CAH CAH	\$43,651,402	\$8,053,499 \$50,644,811	\$8,645,965 \$59,501,482	\$8,829,520 \$64,971,681	\$7,745,465 \$76,203,308	\$81,499,0
8 - East	Keefe Memorial Health Service District		Small	25	CAH*						\$6,969,5
8 - East 8 - East	Kit Carson County Health Service District Lincoln Community Hospital		Small Small	19 15	CAH* CAH*	\$9,548,879	\$9,989,438	\$10,627,237	\$9,079,240	\$8,227,459	\$16,504,3
8 - East	Melissa Memorial Hospital		Small	15	CAH	\$11,227,388	\$10,594,176	\$9,960,906		\$13,853,381	\$16,398,4
8 - East 8 - East	Mt. San Rafael Hospital		Small	25	CAH*	\$23,523,361	\$29,697,759	\$29,537,285	\$30,145,060	\$33,500,834	\$32,755,4
8 - East	Prowers Medical Center Rio Grande Hospital		Small Small	25 17	CAH CAH	\$13,846,599	\$15,053,379	\$15,633,059	\$17,181,448	\$19,425,138	\$32,581,8 \$24,005,3
8 - East	San Luis Valley Health Conejos County Hospital	San Luis Valley	Small	17	CAH	\$9,250,501	\$10,591,555	\$9,415,022	\$9,345,986	\$11,434,562	\$10,926,5
B - East B - East	Sedgwick County Health Center Southeast Colorado Hospital District		Small Small	15 23	CAH* CAH*	\$8,924,688 \$12,601,912	\$10,545,796 \$13,770,155	\$9,288,968 \$14,006,579	\$9,090,791 \$13,735,644	\$10,194,696 \$16,062,895	\$12,984,0 \$16,931,9
8 - East	Spanish Peaks Regional Health Center		Small	20	CAH*				-\$143,976,390	\$11,839,399	\$10,707,0
8 - East 8 - East	St. Thomas More Hospital	Centura Health CHI Banner Health	Small Small	25 25	CAH Rural	\$51,870,837	\$59,788,961 \$51,352,867	\$64,434,795 \$49,609,231	\$69,106,665 \$55,017,990	\$67,520,713 \$59,510,335	\$72,485,3 \$58,511,2
8 - East	Sterling Regional MedCenter Weisbrod Memorial County Hospital	pariller near(i)	Small	25	CAH*	\$47,629,531 \$4,181,678	\$51,352,867 \$4,187,914	\$49,609,231 \$3,338,992	\$55,017,990 \$4,116,459	\$59,510,335 \$4,189,952	\$58,511,2 \$6,339,0
8 - East	Wray Community District Hospital		Small	16	CAH*	\$10,302,845	\$15,002,623	\$14,444,356	\$17,994,063	\$19,766,924	\$21,376,9
8 - East 8 - East	Yuma District Hospital Colorado Plains Medical Center		Small Medium	15 50	CAH* Rural	\$56,522,287	\$58,740,233	\$61,842,999	\$56,676,998	\$54,566,999	\$42,142,3
8 - East	San Luis Valley Health Regional Medical Center	San Luis Valley	Medium	49	Rural	\$55,940,271	\$62,211,469	\$68,667,794	\$74,159,896	\$82,082,481	\$96,003,3
Fotal 9 - West	Animas Surgical Hospital		Small	551 12	Rural	\$414,529,716	\$462,563,601	\$485,033,375	\$350,307,091	\$551,110,179	\$629,339,0 \$34,213,8
9 - West	Aspen Valley Hospital		Small	25	CAH						\$91,668,8
9 - West	Grand River Hospital District		Small	25	CAH	\$36,930,608	\$43,125,627	\$44,214,126	\$45,372,384	\$47,946,323	\$52,798,5
9 - West 9 - West	Gunnison Valley Health Memorial Regional Health		Small Small	24 25	CAH CAH*	\$30,668,533	\$31,162,333	\$35,849,577	\$37,144,728	\$49,672,618	\$53,357,5
9 - West	Middle Park Medical Center - Kremmling		Small	23	CAH						Ann
9 - West 9 - West	Pagosa Springs Medical Center Pioneers Medical Center		Small Medium	11 40	CAH CAH*	\$11,630,273	\$12,308,999	\$18,174,700	\$19,247,515	\$15,500,399	\$33,601,5 \$19,331,2
9 - West	Rangely District Hospital		Small	25	CAH*	\$5,143,813	\$6,984,666	\$6,481,383	\$5,539,909	\$6,508,003	÷.,,551,2
9 - West	Southwest Health System, Inc.		Small	25	CAH	C9 (E0 205	¢4 733 943	\$5 304 070	65 757 340	\$7.004 E 43	(7 /7/ /
9 - West 9 - West	St. Vincent General Hospital District Delta County Memorial Hospital		Small Medium	25 49	CAH Rural	\$8,650,285 \$63,836,093	\$4,732,863 \$68,450,891	\$5,206,970 \$68,352,193	\$5,757,218 \$74,692,783	\$7,001,543 \$81,284,772	\$7,676,8 \$83,963,8
- West	Mercy Regional Medical Center	Centura Health CHI	Medium	82	Rural	\$152,034,949	\$177,157,227	\$202,484,136	\$226,270,518	\$245,940,984	\$240,987,5
- West	Montrose Memorial Hospital St. Anthony Summit Medical Center	Centura Health CHI	Medium Medium	75 35	Rural Rural	\$64,816,334	\$71,661,886	\$85,428,119	\$100,441,005	\$118,058,939	\$118,371,5 \$121,814,8
			meaturit			2010,010,004	,,,,,,,,,,,,,,,,,,,,,,,,,,,,,,,,,,,,,,	203,420,119	2100,441,000		
9 - West 9 - West	UCHealth Yampa Valley Medical Center	UCHealth	Medium	39	Rural					\$79,868,229	\$103,382,0
- West				39 58 78	Rural Rural Rural	\$143,977,305 \$174,654,805	\$145,165,929 \$201,719,114	\$146,519,236 \$224,803,352	\$165,304,979 \$220,913,142	\$79,868,229 \$184,860,396 \$234,194,668	\$103,382,0 \$188,137,0 \$246,313,5

DOI	Hospital	System	Size	Beds		2014	2015	2016	2017	2018	20
Boulder Boulder	Avista Adventist Hospital	Centura Health Adventist		114	Urban	78137	89995	100724	111312	117284	
Boulder	Boulder Community Health Good Samaritan Medical Center	SCL Health	Large Large	167 234	Urban Urban	412684 97392	414290 98338	418568 91766	425255 94176	443163 93678	
Boulder	Longmont United Hospital	Centura Health CHI	Large	186	Urban	500242	(02/22	182685	162492	141531	
tal Colorado Springs	Children's Hospital Colorado Springs	Children's Hospital CO	Large	701	Urban	588213 Opened 5/28/2019	602623	793743	793235	795656	78:
Colorado Springs	UCHealth Grandview Hospital	UCHealth	Small	22		Opened 1/1/2017		11796	28403	45287	
Colorado Springs Colorado Springs	UCHealth Pikes Peak Regional Hospital Penrose-St. Francis Health Services	UCHealth Centura Health CHI	Small Large	15 522	CAH Urban	284350	341162	440614	459916	16936 515791	
Colorado Springs	UCHealth Memorial Hospital Central	UCHealth	Large	553	Urban	566737	612399	652770	771494	919667	
tal			14 1:	1112		851087	953561	1105180	1259813	1497681	
Denver Denver	UCHealth Broomfield Hospital Castle Rock Adventist Hospital	UCHealth Centura Health Adventist	Medium Medium	40 55	Urban Urban	Opened 9/1/2016 45929	77241	26873 76117	56056 90787	57194 111310	
Denver	National Jewish Health		Medium	46	Urban	76229	79726	100546	99276	98614	10
Denver Denver	OrthoColorado Hospital Children's Hospital Colorado	Centura Health CHI Children's Hospital CO	Medium	48 465	Urban Urban	4845 685661	3965 715208	4050 715525	10679 748014	12082 756607	
Denver	Denver Health Medical Center	Children's Hospital CO	Large Large	465	Urban	573003	640848	715525	730589	886614	
Denver	Littleton Adventist Hospital	Centura Health Adventist	Large	231	Urban	146330	150115	153396	154594	144974	15
Denver Denver	Lutheran Medical Center North Suburban Medical Center	SCL Health HealthONE	Large Large	362 157	Urban Urban	195026 100476	174632 101591	173560 94436	173406 89930	181471 87988	
Denver	Parker Adventist Hospital	Centura Health Adventist	Large	170	Urban	153079	178202	187604	227847	252634	
Denver	Platte Valley Medical Center	SCL Health	Large	98	Urban	80721	84386	80141	79513	87608	9
Denver Denver	Porter Adventist Hospital	Centura Health Adventist	Large	368	Urban	142864 101788	152931 103925	159566 103839	188639 99618	187239 98439	
Denver	Presbyterian/St. Luke's Medical Center Rose Medical Center	HealthONE HealthONE	Large Large	680 402	Urban Urban	101788	103925	105839	112304	107893	
Denver	Sky Ridge Medical Center	HealthONE	Large	284	Urban	88211	93934	94024	96464	100103	1
Denver Denver	St. Anthony Hospital	Centura Health CHI	Large	237	Urban	146444	183874	222928	288486	276896	
enver	St. Anthony North Health Campus St. Joseph Hospital	Centura Health CHI SCL Health	Large Large	100 400	Urban Urban	156262 149597	165755 143795	180785 133719	221059 132343	214842 128337	
enver	Swedish Medical Center	HealthONE	Large	408	Urban	123211	129549	152044	151242	149913	1
Denver	The Medical Center of Aurora	HealthONE	Large	346	Urban	140991	141795	133978	135495	139306	
lenver lenver	UCHealth University of Colorado Hospital HealthONE System (Charges by system until 2019	UCHealth HealthONE	Large	699 2277	Urban	953588 658684	1028690 677275	1134446 684059	1246162 685053	1372227 683642	
ıl	incurrent bystem (endiges by system direct bor	neutrione		6238		4168262	4456643	4744642	5132503	5452291	
t. Collins	Banner Fort Collins Medical Center	Banner Health	Small	23		Opened 4/3/2015		39603	42430	44537	
t. Collins t. Collins	Estes Park Health McKee Medical Center	Banner Health	Small Large	25 115	CAH Urban	218576	224147	213848	211220	193545	1
t. Collins	UCHealth Medical Center of the Rockies	UCHealth	Large	174	Urban	74461	85787	88275	95663	105919	
t. Collins	UCHealth Poudre Valley Hospital	UCHealth	Large	255	Urban	283008	301566	316993	355818	366278	
l rand Junction	Colorado Canyons Hospital and Medical Center		Small	592 25	CAH	576046	611500 52247	658719 52971	705131 63505	710279 66313	
irand Junction	Community Hospital		Medium	44	Urban		52247	52971	03505	00313	5
Grand Junction	St. Mary's Hospital & Medical Center, Inc.	SCL Health	Large	346	Urban	199336	191747	187582	190099	189783	1
il Greeley	UCHealth Longs Peak Hospital	UCHealth	Modium	415 51	Urban	199336 Opened 8/31/2017	243994	240553	253604	256096 15953	
Greeley	North Colorado Medical Center	Banner Health	Medium Large	378	Urban	484854	487328	495112	449356	426854	
al				479		484854	511487	521939	477503	471494	4
Pueblo Pueblo	Parkview Medical Center St. Mary-Corwin Medical Center	Centura Health CHI	Large Large	350 408	Urban Urban	208835 209229	222616 213979	227662 212091	232084 228919	236736 211212	
al	St. Mary corwin medical center	centara ricatar eri	Lurge	758	orbail	418064	436595	439753	461003	447948	
ast	Arkansas Valley Regional Medical Center		Medium	55	CAH	39485	44054	43962	43030	36880	
ast ast	East Morgan County Hospital Haxtun Hospital District	Banner Health	Small Small	25 25	CAH CAH	78655	80014 24961	78897 28931	85598 28342	96356 31752	
ast	Heart of the Rockies Regional Medical Center		Small	25	CAH	54606	66366	77547	85866	92729	
ast	Keefe Memorial Health Service District		Small	25	CAH*						
ast	Kit Carson County Health Service District Lincoln Community Hospital		Small Small	19 15	CAH* CAH*						
ast ast	Melissa Memorial Hospital		Small	15	CAH	11078	12236	13007		22934	
ast	Mt. San Rafael Hospital		Small	25	CAH*	39941	37866	37114	40014	40739	
ast	Prowers Medical Center		Small	25	CAH	12.105	4 4 2 0 2	10.125	54055	507.42	
ast ast	Rio Grande Hospital San Luis Valley Health Conejos County Hospital	San Luis Valley	Small Small	17 17	CAH CAH	42485 19062	44293 22415	48435 8200	51055 7990	50743 7978	
ast	Sedgwick County Health Center		Small	15	CAH*	7302	7536	7398	7186	6322	
ast	Southeast Colorado Hospital District		Small	23	CAH*	42912	42239	46386	40771	46165	
ast ast	Spanish Peaks Regional Health Center St. Thomas More Hospital	Centura Health CHI	Small Small	20 25	CAH* CAH	72341	91143	102273	16765 105091	17729 107249	
ast	Sterling Regional MedCenter	Banner Health	Small	25	Rural	115733	82400	93602	143392	117005	
ast	Weisbrod Memorial County Hospital		Small	25	CAH*	8490	8048	7195	6391	8297	
ast ast	Wray Community District Hospital Yuma District Hospital		Small Small	16 15	CAH* CAH*	9773	9346	11804	8809	9082	
ast	Colorado Plains Medical Center		Medium	50	Rural	100203	106262	105464	90391	90342	
ast	San Luis Valley Health Regional Medical Center	San Luis Valley	Medium	49	Rural	49954	62121	118967	132912	134328	1
l Vest	Animas Surgical Hospital		Small	551 12	Rural	692020	741300	829182	893603	916630	8 (
/est	Aspen Valley Hospital		Small	25	CAH						
/est	Grand River Hospital District		Small	25	CAH	42955	46542	50772	53483	51875	
/est /est	Gunnison Valley Health Memorial Regional Health		Small Small	24 25	CAH CAH*	39779	42186	46701	48290	54506	,
/est	Middle Park Medical Center - Kremmling		Small	23	CAH						
/est	Pagosa Springs Medical Center		Small	11	CAH						
Vest	Pioneers Medical Center		Medium	40	CAH*	13389	11718	14260	13272	12448	
Vest Vest	Rangely District Hospital Southwest Health System, Inc.		Small Small	25 25	CAH* CAH	14331	14525	15765	14659	11329	
Vest	St. Vincent General Hospital District		Small	25	CAH	6938	5383	5128	5508	6190	
Vest	Delta County Memorial Hospital		Medium	49	Rural	100099	106532	110306	115013	120097	' 1
Vest Vest	Mercy Regional Medical Center Montrose Memorial Hospital	Centura Health CHI	Medium Medium	82 75	Rural Rural	204899	251781	288594	293868	307059	2
West	St. Anthony Summit Medical Center	Centura Health CHI	Medium	35	Rural	33763	37449	91646	108010	109461	
West	UCHealth Yampa Valley Medical Center	UCHealth	Medium	39	Rural			68484	65775	53020	)
West	Vail Health Hospital		Medium	58	Rural	129021	130491	133284	123138	121300	1
Vest	Valley View Hospital		Medium	78	Rural	222160	239642	278618	282272	299734	

## Salaries, Wages, & Benefits Expense

DOI	Hospital	System	Size			2014	2015	2016	2017	2018	2019
- Boulder	Avista Adventist Hospital	Centura Health Adventist		114	Urban	\$45,634,717	\$48,057,520	\$53,711,465	\$55,856,859	\$57,644,004	\$68,002,366
- Boulder - Boulder	Boulder Community Health	SCL Health	Large	167 234	Urban Urban	\$160,703,311	\$172,896,579	\$178,414,484	\$197,661,036 \$113,583,877	\$199,663,260 \$116,058,563	\$201,719,484 \$109,066,463
1 - Boulder	Good Samaritan Medical Center Longmont United Hospital	Centura Health CHI	Large Large	186	Urban	\$104,114,883	\$104,044,018	\$109,032,024 \$88,974,647	\$89,421,678	\$72,363,860	\$76,532,276
Total			Editse	701	orban	\$310,452,911	\$324,998,117	\$430,132,620	\$456,523,450	\$445,729,686	\$455,320,588
2 - Colorado Springs	Children's Hospital Colorado Springs	Children's Hospital CO	Large	99		pened 5/28/2019					\$36,904,828
2 - Colorado Springs	UCHealth Grandview Hospital UCHealth Pikes Peak Regional Hospital	UCHealth	Small	22		pened 1/1/2017				\$8,287,986	\$12,647,839
2 - Colorado Springs 2 - Colorado Springs	Penrose-St. Francis Health Services	UCHealth Centura Health CHI	Small Large	15 522	CAH Urban	\$180,500,128	\$201,962,846	\$222,131,998	\$238,111,217	\$2,270,370 \$240,408,003	\$11,003,477 \$298,044,794
	UCHealth Memorial Hospital Central	UCHealth	Large	553	Urban	\$292,420,017	\$285,315,606	\$337,290,973	\$385,816,783	\$462,129,930	\$343,833,635
Total			<b>j</b> .	1112		\$472,920,145	\$487,278,452	\$559,422,971	\$623,928,000	\$713,096,290	\$665,529,744
3 - Denver	UCHealth Broomfield Hospital	UCHealth	Medium	40		pened 9/1/2016				\$15,979,060	\$14,806,168
3 - Denver 3 - Denver	Castle Rock Adventist Hospital National Jewish Health	Centura Health Adventist	Medium	55 46	Urban Urban	\$31,841,272 \$132,474,887	\$37,728,184 \$136,876,223	\$38,845,391 \$144,443,418	\$42,779,646 \$153,545,549	\$49,417,846 \$159,224,046	\$61,682,383 \$162,996,796
3 - Denver	OrthoColorado Hospital	Centura Health CHI	Medium Medium	40	Urban	\$9,992,798	\$11,396,240	\$14,589,900	\$15,773,712	\$17,714,701	\$22,862,293
3 - Denver	Children's Hospital Colorado	Children's Hospital CO	Large	465	Urban	\$448,844,262	\$474,909,830	\$514,064,423	\$536,905,252	\$577,723,014	\$610,776,642
3 - Denver	Denver Health Medical Center		Large	555	Urban	\$497,870,694	\$543,990,815	\$623,337,294	\$640,112,378	\$659,520,101	\$722,058,130
3 - Denver	Littleton Adventist Hospital	Centura Health Adventist	Large	231	Urban	\$96,019,712	\$97,489,396	\$102,179,913	\$108,426,931	\$103,826,283	\$124,121,955
3 - Denver 3 - Denver	Lutheran Medical Center North Suburban Medical Center	SCL Health HealthONE	Large Large	362 157	Urban Urban C	\$136,053,273 harges by system (	\$133,402,256	\$144,754,454	\$150,734,304	\$156,290,876	\$154,734,742 \$68,966,000
3 - Denver	Parker Adventist Hospital	Centura Health Adventist	Large	170	Urban	\$75,211,243	\$86,023,482	\$99,024,156	\$111,628,856	\$109,203,227	\$126,150,252
3 - Denver	Platte Valley Medical Center	SCL Health	Large	98	Urban	\$41,510,643	\$42,298,610	\$47,340,028	\$50,769,969	\$47,608,843	\$50,021,324
3 - Denver	Porter Adventist Hospital	Centura Health Adventist	Large	368	Urban	\$120,040,658	\$131,192,516	\$137,704,032	\$151,013,196	\$147,891,255	\$154,549,313
3 - Denver	Presbyterian/St. Luke's Medical Center	HealthONE	Large	680		harges by system i					\$149,025,000
3 - Denver 3 - Denver	Rose Medical Center Sky Ridge Medical Center	HealthONE HealthONE	Large Large	402 284		harges by system i harges by system i					\$99,958,000 \$112,880,000
3 - Denver	St. Anthony Hospital	Centura Health CHI	Large	237	Urban	\$127,149,771	\$140,307,359	\$160,012,679	\$169,663,617	\$158,615,037	\$186,113,151
3 - Denver	St. Anthony North Health Campus	Centura Health CHI	Large	100	Urban	\$66,284,786	\$69,721,911	\$79,728,594	\$84,478,945	\$79,487,506	\$95,061,242
3 - Denver	St. Joseph Hospital	SCL Health	Large	400	Urban	\$194,818,427	\$189,888,078	\$191,773,082	\$195,674,195	\$203,885,462	\$214,778,048
3 - Denver	Swedish Medical Center	HealthONE	Large	408		harges by system i					\$167,286,000
3 - Denver 3 - Denver	The Medical Center of Aurora UCHealth University of Colorado Hospital	HealthONE UCHealth	Large Large	346 699	Urban Cl Urban	harges by system i \$438,136,054	until 2019 \$471,847,645	\$531,011,069	\$556,329,720	\$605,850,208	\$136,151,000 \$660,296,573
3 - Denver	HealthONE System (Charges by system until 2019		Laige	2277	Urban	\$822,568,000	\$849,301,000	\$872,372,000	\$891,796,000	\$956,477,000	\$734,266,000
Total		,		6238		\$3,238,816,480	\$3,416,373,546	\$3,701,180,433	\$3,860,083,915	\$4,050,414,814	\$4,113,078,264
4 - Ft. Collins	Banner Fort Collins Medical Center	Banner Health	Small	23		pened 4/3/2015		\$13,988,887	\$14,606,213	\$14,551,701	\$15,416,696
4 - Ft. Collins	Estes Park Health McKee Medical Center	Papper Health	Small	25	CAH	\$14,820,505	\$14,878,265	\$15,211,778	\$17,423,621	\$26,830,890	\$35,292,645
4 - Ft. Collins 4 - Ft. Collins	UCHealth Medical Center of the Rockies	Banner Health UCHealth	Large Large	115 174	Urban Urban	\$43,435,122 \$112,584,388	\$44,525,167 \$123,470,478	\$45,187,171 \$135,466,471	\$44,799,552 \$142,813,089	\$43,215,466 \$156,754,243	\$42,818,956 \$166,391,900
4 - Ft, Collins	UCHealth Poudre Valley Hospital	UCHealth	Large	255	Urban	\$184,064,755	\$185,973,756	\$205,653,173	\$218,794,774	\$233,185,585	\$246,941,157
Total				592		\$354,904,770	\$368,847,665	\$415,507,480	\$438,437,249	\$474,537,885	\$506,861,353
5 - Grand Junction	Colorado Canyons Hospital and Medical Center		Small	25	CAH		\$15,494,598	\$17,661,489	\$19,901,425	\$24,210,112	\$27,287,509
5 - Grand Junction 5 - Grand Junction	Community Hospital St. Mary's Hospital & Medical Center, Inc.	SCL Health	Medium Large	44 346	Urban Urban	\$161,008,926	\$137,866,216	\$143,264,778	\$140,687,463	\$148,272,620	\$85,887,151 \$150,378,945
Total	st. mary's nospitat a medical center, inc.	JCL Health	Laige	415	Urban	\$161,008,926	\$153,360,814	\$160,926,267	\$160,588,888	\$172,482,732	\$263,553,605
6 - Greeley	UCHealth Longs Peak Hospital	UCHealth	Medium	51	Urban O	pened 8/31/2017	<i></i>	\$469,580	\$3,362,998	\$34,305,897	\$42,652,909
6 - Greeley	North Colorado Medical Center	Banner Health	Large	378	Urban	\$119,230,701	\$120,440,153	\$124,522,760	\$125,569,113	\$122,815,674	\$126,118,384
Total	Participant Madical Conton		Laura	479	United	\$119,230,701	\$120,440,153	\$124,992,340	\$129,203,334	\$158,471,096	\$168,771,293
7 - Pueblo 7 - Pueblo	Parkview Medical Center St. Mary-Corwin Medical Center	Centura Health CHI	Large Large	350 408	Urban Urban	\$140,845,321 \$86,986,695	\$148,368,880 \$90,142,924	\$163,926,351 \$91,478,333	\$181,371,258 \$99,010,488	\$190,212,811 \$84,315,926	\$174,634,688 \$70,192,215
Total	ber mary convintineencer center	centara meatar em	Editse	758	orban	\$227,832,016	\$238,511,804	\$255,404,684	\$280,381,746	\$274,528,737	\$244,826,903
8 - East	Arkansas Valley Regional Medical Center		Medium	55	CAH	\$23,120,926	\$23,615,226	\$20,768,747	\$20,926,549	\$22,063,550	\$20,814,192
8 - East	East Morgan County Hospital	Banner Health	Small	25	CAH	\$14,074,240	\$14,021,215	\$14,889,588	\$14,698,881	\$16,762,632	\$17,449,274
8 - East 8 - East	Haxtun Hospital District Heart of the Rockies Regional Medical Center		Small Small	25 25	CAH CAH	\$22,880,889	\$4,733,765	\$5,176,562	\$5,544,286 \$32,888,937	\$5,764,162	\$43,171,393
8 - East	Keefe Memorial Health Service District		Small	25	CAH*	\$22,000,009	\$26,031,351	\$30,429,241	\$32,000,937	\$38,179,147	\$2,972,740
8 - East	Kit Carson County Health Service District		Small	19	CAH*	\$7,961,516	\$8,228,420	\$7,168,360	\$9,547,419	\$9,417,359	<i>\$2,772,710</i>
8 - East	Lincoln Community Hospital		Small	15	CAH*						\$15,570,789
8 - East	Melissa Memorial Hospital		Small	15	CAH	\$5,216,612	\$5,673,468	\$6,130,293		\$8,017,592	\$12,996,548
8 - East 8 - East	Mt. San Rafael Hospital		Small	25	CAH*	\$14,044,020	\$15,403,347	\$15,316,866	\$17,382,005	\$19,681,152	\$20,221,765
8 - East 8 - East	Prowers Medical Center Rio Grande Hospital		Small Small	25 17	CAH CAH	\$7,831,242	\$8,369,582	\$9,424,733	\$9,740,032	\$10,450,550	\$17,586,339 \$12,405,712
8 - East	San Luis Valley Health Conejos County Hospital	San Luis Valley	Small	17	CAH	\$5,402,809	\$5,593,352	\$4,615,244	\$5,235,795	\$5,445,326	\$6,470,523
8 - East	Sedgwick County Health Center		Small	15	CAH*	\$5,814,186	\$6,034,296	\$6,196,611	\$6,166,501	\$6,537,513	\$7,602,916
8 - East	Southeast Colorado Hospital District		Small	23	CAH*	\$8,460,697	\$9,137,909	\$9,967,225	\$10,287,026	\$10,972,725	\$12,838,504
8 - East 8 - East	Spanish Peaks Regional Health Center St. Thomas More Hospital	Centura Health CHI	Small Small	20 25	CAH* CAH	\$29,242,984	\$33,558,574	\$36,131,066	\$38,436,043	\$35,013,482	\$10,974,019 \$37,076,329
8 - East 8 - East	Sterling Regional MedCenter	Banner Health	Small	25	Rural	\$17,916,211	\$17,274,325	\$19,131,357	\$19,957,220	\$20,105,719	\$20,239,955
8 - East	Weisbrod Memorial County Hospital		Small	25	CAH*	\$3,509,299	\$3,876,996	\$4,254,386	\$4,554,053	\$5,214,697	\$4,545,966
8 - East	Wray Community District Hospital		Small	16	CAH*	\$6,519,156	\$6,260,723	\$6,869,610	\$7,888,802	\$8,379,606	\$11,066,527
8 - East	Yuma District Hospital		Small	15	CAH*	(22, (20, (0))	(22,000,255	634.410.005	(22,200,000	(22, 110, 05-	647 354 754
8 - East 8 - Fast	Colorado Plains Medical Center	San Luis Vallou	Medium	50 49	Rural	\$23,439,106	\$23,080,359	\$24,148,999 \$39,890,608	\$22,298,999 \$42,279,465	\$22,418,999 \$46,348,063	\$16,351,696
8 - East Total	San Luis Valley Health Regional Medical Center	Juil Luis Valley	Medium	49 551	Rural	\$35,798,400 \$231,232,293	\$36,859,677 \$247,752,585	\$39,890,608	\$42,279,465 \$267,832,013	\$46,348,063 \$290,772,274	\$345,726,868
9 - West	Animas Surgical Hospital		Small	12	Rural						\$11,023,853
9 - West	Aspen Valley Hospital		Small	25	CAH						\$52,333,681
9 - West	Grand River Hospital District Gunnison Valley Health		Small	25	CAH	\$21,574,302	\$22,938,368 \$13,692,601	\$25,108,142	\$27,346,762	\$29,653,712	\$33,256,154
9 - West 9 - West	Gunnison Valley Health Memorial Regional Health		Small Small	24 25	CAH CAH*	\$11,587,374	\$13,692,601	\$17,462,525	\$18,670,404	\$21,801,210	\$25,818,201
9 - West	Middle Park Medical Center - Kremmling		Small	23	CAH						
9 - West	Pagosa Springs Medical Center		Small	11	CAH						\$22,312,346
9 - West	Pioneers Medical Center		Medium	40	CAH*	\$10,712,281	\$11,319,312	\$13,002,883	\$14,289,010	\$15,389,432	\$12,555,265
9 - West	Rangely District Hospital		Small	25	CAH*	\$11,283,472	\$11,759,821	\$11,450,133	\$11,178,241	\$11,302,027	
9 - West 9 - West	Southwest Health System, Inc. St. Vincent General Hospital District		Small Small	25 25	CAH CAH	\$8,002,394	\$4,146,428	\$4,941,681	\$5,300,614	\$6,295,838	\$8,323,455
9 - West	Delta County Memorial Hospital		Medium	49	Rural	\$31,642,398	\$34,466,087	\$38,467,638	\$44,614,268	\$45,314,842	\$49,724,783
9 - West	Mercy Regional Medical Center	Centura Health CHI	Medium	82	Rural	\$72,881,547	\$82,025,838	\$94,127,194	\$100,671,408	\$107,757,919	\$117,695,881
9 - West	Montrose Memorial Hospital		Medium	75	Rural						\$56,641,262
		Centura Health CHI	Medium	35	Rural	\$20,349,769	\$21,576,056	\$30,080,760	\$35,378,547	\$35,208,214	\$41,635,650
9 - West	St. Anthony Summit Medical Center										
9 - West 9 - West	UCHealth Yampa Valley Medical Center	UCHealth	Medium	39	Rural	640 334 050	670 457 005			\$36,253,259	\$45,837,729
9 - West						\$68,231,058 \$97,415,021	\$72,457,925 \$118,958,015	\$71,989,619 \$132,259,367	\$69,823,744 \$127,044,720		\$45,837,729 \$83,888,019 \$137,503,002

Supply Expen	ise										
DOI	Hospital	System	Size	Beds		2014	2015	2016	2017	2018	2019
	Avista Adventist Hospital	Centura Health Adventist		114	Urban	\$11,105,145	\$12,604,980	\$14,533,041	\$15,486,502	\$28,340,983	\$35,890,938
	Boulder Community Health Good Samaritan Medical Center	SCL Health	Large Large	167 234	Urban Urban	\$48,527,361 \$53,204,031	\$53,063,045 \$60,388,658	\$55,169,801 \$62,141,805	\$57,934,012 \$58,760,776	\$57,962,431 \$58,890,534	\$61,622,816 \$54,899,673
1 - Boulder   Total	Longmont United Hospital	Centura Health CHI	Large	186 701	Urban	\$112,836,537	\$126,056,683	\$26,244,148 \$158,088,795	\$22,053,230 \$154,234,520	\$19,260,912 \$164,454,860	\$19,426,741 \$171,840,168
2 - Colorado Springs	Children's Hospital Colorado Springs	Children's Hospital CO	Large	99		Opened 5/28/2019	\$120,050,005	\$130,000,773	\$134,234,320		\$14,789,323
	UCHealth Grandview Hospital UCHealth Pikes Peak Regional Hospital	UCHealth UCHealth	Small Small	22 15	Urban ( CAH	Opened 1/1/2017				\$2,428,986 \$465,069	\$9,356,754 \$2,830,647
2 - Colorado Springs	Penrose-St. Francis Health Services	Centura Health CHI	Large	522	Urban	\$81,771,399	\$91,273,244	\$106,009,629	\$114,561,042	\$118,864,408	\$126,588,217
2 - Colorado Springs   Total	UCHealth Memorial Hospital Central	UCHealth	Large	553 1112	Urban	\$123,443,218 \$205,214,617	\$120,741,203 \$212,014,447	\$132,469,213 \$238,478,842	\$148,875,797 \$263,436,839	\$165,213,842 \$286,972,305	\$186,239,399 \$325,015,018
3 - Denver	UCHealth Broomfield Hospital	UCHealth	Medium	40		Opened 9/1/2016				\$2,957,300	\$4,581,435
	Castle Rock Adventist Hospital National Jewish Health	Centura Health Adventist	Medium Medium	55 46	Urban Urban	\$8,054,695 \$9,845,810	\$10,385,068 \$11,608,276	\$10,781,992 \$14,620,865	\$12,293,867 \$16,849,034	\$15,100,975 \$18,045,528	\$15,930,063 \$19,671,892
3 - Denver	OrthoColorado Hospital	Centura Health CHI	Medium	48	Urban	\$14,585,521	\$15,825,746	\$21,471,336	\$22,633,596	\$22,965,751	\$24,748,415
	Children's Hospital Colorado Denver Health Medical Center	Children's Hospital CO	Large Large	465 555	Urban Urban	\$109,140,470 \$99,988,227	\$105,243,841 \$121,305,950	\$110,435,802 \$126,455,527	\$121,118,718 \$142,027,203	\$150,075,181 \$147,663,724	\$170,767,746 \$150,545,033
	Littleton Adventist Hospital	Centura Health Adventist	Large	231	Urban	\$45,546,309	\$46,192,421	\$46,949,532	\$47,089,234	\$42,958,210	\$46,192,412
	Lutheran Medical Center North Suburban Medical Center	SCL Health HealthONE	Large Large	362 157	Urban Urban	\$47,552,529 Charges by system	\$48,090,579 until 2019	\$53,095,059	\$61,073,642	\$60,897,927	\$60,506,246 \$23,120,000
	Parker Adventist Hospital	Centura Health Adventist	Large	170	Urban Urban	\$33,536,586	\$41,050,543	\$42,540,393	\$46,208,939	\$51,594,505	\$49,495,176
	Platte Valley Medical Center Porter Adventist Hospital	SCL Health Centura Health Adventist	Large Large	98 368	Urban	\$13,875,166 \$66,031,226	\$15,861,212 \$73,651,049	\$18,159,331 \$76,179,134	\$16,373,146 \$78,783,317	\$18,743,739 \$74,743,564	\$19,156,801 \$67,755,953
	Presbyterian/St. Luke's Medical Center Rose Medical Center	HealthONE HealthONE	Large Large	680 402		Charges by system Charges by system					\$117,880,000 \$51,046,000
	Sky Ridge Medical Center	HealthONE	Large	284		Charges by system					\$89,039,000
	St. Anthony Hospital St. Anthony North Health Campus	Centura Health CHI Centura Health CHI	Large Large	237 100	Urban Urban	\$53,462,246 \$15,214,834	\$57,055,519 \$15,009,986	\$59,552,196 \$19,914,768	\$59,856,213 \$21,308,654	\$56,746,812 \$23,554,261	\$60,374,733 \$25,093,714
3 - Denver	St. Joseph Hospital	SCL Health	Large	400	Urban	\$93,667,212	\$105,179,051	\$109,925,300	\$107,231,665	\$105,849,553	\$106,914,684
	Swedish Medical Center The Medical Center of Aurora	HealthONE HealthONE	Large Large	408 346		Charges by system Charges by system					\$108,862,000 \$60,977,000
3 - Denver	UCHealth University of Colorado Hospital	UCHealth	Large	699	Urban	\$254,088,135	\$302,572,030	\$341,357,831	\$385,460,457	\$464,795,126	\$542,393,805
3 - Denver Total	HealthONE System (Charges by system until 2019	) HealthONE	_	2277 6238	-	\$427,360,000 \$1,291,948,966	\$440,935,999 \$1,409,967,269	\$462,993,000 \$1,514,432,066	\$480,666,000 \$1,618,975,250	\$506,345,000 \$1,763,048,909	\$450,924,000 \$1,818,653,922
4 - Ft. Collins	Banner Fort Collins Medical Center	Banner Health	Small	23		Opened 4/3/2015		\$3,694,201	\$4,272,651	\$5,032,615	\$5,435,899
	Estes Park Health McKee Medical Center	Banner Health	Small Large	25 115	CAH Urban	\$3,279,597 \$22,086,398	\$3,582,628 \$24,009,780	\$3,557,880 \$20,244,068	\$4,310,139 \$19,518,372	\$5,322,815 \$21,472,063	\$5,977,620 \$22,764,123
4 - Ft. Collins	UCHealth Medical Center of the Rockies	UCHealth	Large	174	Urban	\$60,661,660	\$69,790,780	\$71,936,328	\$83,214,095	\$96,184,712	\$103,175,528
4 - Ft. Collins Total	UCHealth Poudre Valley Hospital	UCHealth	Large	255 592	Urban	\$72,851,768 \$158,879,423	\$78,871,762 \$176,254,950	\$94,843,666 \$194,276,143	\$121,125,080 \$232,440,337	\$123,793,965 \$251,806,169	\$135,653,201 \$273,006,371
5 - Grand Junction	Colorado Canyons Hospital and Medical Center		Small	25	CAH		\$6,202,963	\$7,141,534	\$7,707,058	\$7,955,844	\$10,151,585
	Community Hospital St. Mary's Hospital & Medical Center, Inc.	SCL Health	Medium Large	44 346	Urban Urban	\$70,216,733	\$71,934,932	\$77,405,787	\$81,234,941	\$80,198,499	\$36,393,340 \$74,788,499
Total 6 - Greeley	UCUselah Lenge Deck Useriasi	UCHealth	Ma dia ma	415	Universit	\$70,216,733	\$78,137,895	\$84,547,321	\$88,941,999	\$88,154,343	\$121,333,424 \$15,853,103
	UCHealth Longs Peak Hospital North Colorado Medical Center	Banner Health	Medium Large	51 378	Urban	Opened 8/31/2017 \$53,032,784	\$47,374,241	\$191 \$52,168,210	\$55,064 \$52,065,784	\$8,501,130 \$55,129,032	\$15,853,105 \$59,296,905
Total 7 - Pueblo	Parkview Medical Center		Large	479 350	Urban	\$53,032,784 \$52,370,000	\$47,374,241 \$55,588,000	\$52,168,401 \$65,392,014	\$52,130,304 \$65,655,034	\$63,635,917 \$72,005,100	\$75,150,008 \$77,894,485
7 - Pueblo	St. Mary-Corwin Medical Center	Centura Health CHI	Large	408	Urban	\$28,203,286	\$27,080,524	\$31,026,713	\$30,533,346	\$29,184,495	\$24,220,228
Total 8 - East	Arkansas Valley Regional Medical Center		Medium	758	CAH	\$80,573,286 \$5,544,766	\$82,668,524 \$5,661,783	\$96,418,727 \$4,828,827	\$96,188,380 \$4,438,550	\$101,189,595 \$3,802,962	\$102,114,713 \$3,753,224
8 - East	East Morgan County Hospital	Banner Health	Small	25	CAH	\$2,304,527	\$2,222,487	\$2,582,814	\$2,223,269	\$2,389,700	\$2,307,557
	Haxtun Hospital District Heart of the Rockies Regional Medical Center		Small Small	25 25	CAH CAH	\$6,994,304	\$950,044 \$8,877,509	\$1,299,071 \$10,290,999	\$1,397,321 \$11,208,494	\$1,285,866 \$13,125,129	\$13,972,660
8 - East	Keefe Memorial Health Service District		Small	25	CAH*						
	Kit Carson County Health Service District Lincoln Community Hospital		Small Small	19 15	CAH* CAH*	\$1,585,608	\$1,669,825	\$1,504,288	\$1,371,961	\$1,349,581	\$1,355,327
	Melissa Memorial Hospital		Small	15 25	CAH	\$826,590	\$956,256	\$1,085,922	62 700 724	\$2,027,845	\$2,236,018
	Mt. San Rafael Hospital Prowers Medical Center		Small Small	25	CAH* CAH	\$2,202,122	\$2,454,274	\$2,466,048	\$2,789,726	\$3,287,990	\$3,885,007 \$5,244,359
	Rio Grande Hospital San Luis Valley Health Conejos County Hospital	San Luis Vallou	Small Small	17 17	CAH CAH	\$1,234,616 \$708,581	\$1,326,313	\$1,694,159 \$681,245	\$2,365,238 \$666,188	\$1,837,297 \$787 142	\$722,555
8 - East :	Sedgwick County Health Center	San Luis valley	Small	15	CAH*	\$834,518	\$765,620 \$931,157	\$944,839	\$988,365	\$787,142 \$984,799	\$722,555 \$1,166,774
	Southeast Colorado Hospital District Spanish Peaks Regional Health Center		Small Small	23 20	CAH* CAH*	\$927,094	\$947,676	\$1,167,214	\$1,295,726	\$800,159	\$1,379,099
8 - East :	St. Thomas More Hospital	Centura Health CHI	Small	25	CAH	\$5,384,340	\$6,052,378	\$6,729,688	\$7,030,448	\$7,675,220	\$7,788,678
	Sterling Regional MedCenter Weisbrod Memorial County Hospital	Banner Health	Small Small	25 25	Rural CAH*	\$6,843,990 \$183,696	\$6,498,165 \$159,858	\$7,614,114 \$152,930	\$7,404,336 \$253,972	\$8,573,956 \$287,497	\$9,120,180
8 - East	Wray Community District Hospital		Small	16	CAH*	\$2,089,237	\$2,124,770	\$2,053,126	\$3,042,844	\$3,159,760	\$3,802,455
	Yuma District Hospital Colorado Plains Medical Center		Small Medium	15 50	CAH* Rural	\$4,525,904	\$4,464,603	\$4,497,000	\$3,988,000	\$4,237,000	\$3,238,910
8 - East	San Luis Valley Health Regional Medical Center	San Luis Valley	Medium	49	Rural	\$6,613,758	\$7,707,420	\$9,073,581	\$10,789,263	\$12,606,007	\$13,505,967
Total 9 - West	Animas Surgical Hospital		Small	551 12	Rural	\$48,803,651	\$53,770,138	\$58,665,865	\$61,253,701	\$68,217,910	\$73,478,770 \$8,466,802
9 - West	Aspen Valley Hospital		Small	25	CAH	64 005 055	C 4 000 177	(F 200 77-	t/ 500 005	t/ 000 //-	\$11,461,401
	Grand River Hospital District Gunnison Valley Health		Small Small	25 24	CAH CAH	\$4,235,923 \$3,929,740	\$4,229,477 \$3,659,937	\$5,320,728 \$5,087,322	\$6,582,833 \$5,357,155	\$6,903,413 \$5,863,560	\$7,693,198 \$7,003,016
9 - West	Memorial Regional Health		Small	25	CAH*						
	Middle Park Medical Center - Kremmling Pagosa Springs Medical Center		Small Small	23 11	CAH CAH						\$4,915,129
9 - West	Pioneers Medical Center		Medium	40	CAH*	\$722,930	\$1,184,001	\$1,664,231	\$1,746,405	\$2,001,911	
	Rangely District Hospital Southwest Health System, Inc.		Small Small	25 25	CAH* CAH	\$1,856,634	\$1,915,426	\$1,762,952	\$1,816,177	\$1,941,921	
9 - West 1	St. Vincent General Hospital District Delta County Memorial Hospital		Small	25	CAH	\$660,584	\$433,554	\$431,101	\$474,042	\$709,558	\$734,177
	Mercy Regional Medical Center	Centura Health CHI	Medium Medium	49 82	Rural Rural	\$14,319,209 \$23,241,927	\$14,729,321 \$28,051,182	\$12,676,711 \$30,200,709	\$12,935,850 \$33,925,516	\$17,050,791 \$38,279,858	\$17,377,786 \$39,241,691
9 - West	Montrose Memorial Hospital St. Anthony Summit Medical Center	Centura Health CHI	Medium	75	Rural					\$8,420,921	\$20,362,783 \$9,042,143
			Medium	35 39	Rural Rural	\$4,694,925	\$4,757,653	\$6,143,190	\$6,747,208	\$8,420,921 \$15,917,581	\$9,042,143 \$20,853,137
9 - West	UCHealth Yampa Valley Medical Center	UCHealth	Medium								\$20,055,157
9 - West 9 - West		UCHealth	Medium Medium	58 78	Rural Rural	\$25,283,129 \$20,635,361	\$24,369,804 \$25,483,895	\$26,105,566 \$28,163,685	\$29,830,162 \$28,501,233	\$35,641,081 \$33,505,353	\$42,041,598 \$38,649,008

## Total Charges Commercial

Def Mode         Control Statem         Control State		es Commercial	System	Gizo	Pode		2014	2015	2014	2017	2019	2010	
	DOI 1. Revider	Hospital	System				2014	2015	2016	2017	2018	2019	
Bunder         Conditionante interior Lander         Schultz         Sc			Centura Health Adventist										
Num         Jack Mark         Jack	1 - Boulder	Good Samaritan Medical Center		Large	234	Urban			\$544,283,522	\$586,060,412	\$580,457,645	\$564,877,213	
c closes         Closes        Closes <thcloses< th=""> <thcloses< <="" td=""><td></td><td>Longmont United Hospital</td><td>Centura Health CHI</td><td>Large</td><td></td><td>Urban</td><td>¢4 330 309 335</td><td>¢1 241 245 901</td><td></td><td></td><td></td><td></td></thcloses<></thcloses<>		Longmont United Hospital	Centura Health CHI	Large		Urban	¢4 330 309 335	¢1 241 245 901					
Control         Control <t< td=""><td>2 - Colorado Springs</td><td>Children's Hospital Colorado Springs</td><td>Children's Hospital CO</td><td>Large</td><td></td><td>Urban (</td><td></td><td>\$1,201,343,091</td><td>\$1,909,040,904</td><td>\$1,777,905,072</td><td>\$1,090,410,131</td><td>\$76,659,677</td></t<>	2 - Colorado Springs	Children's Hospital Colorado Springs	Children's Hospital CO	Large		Urban (		\$1,201,343,091	\$1,909,040,904	\$1,777,905,072	\$1,090,410,131	\$76,659,677	
Control         Control <t< td=""><td>2 - Colorado Springs</td><td>UCHealth Grandview Hospital</td><td></td><td>Small</td><td>22</td><td></td><td>Dpened 1/1/2017</td><td></td><td></td><td></td><td></td><td>\$43,654,255</td></t<>	2 - Colorado Springs	UCHealth Grandview Hospital		Small	22		Dpened 1/1/2017					\$43,654,255	
Control         Distanti Normani Angual Cameri         Distanti Normani         Distanti Normani <thdistanti normani<="" th=""> <thdistanti normani<="" th=""> <t< td=""><td></td><td></td><td></td><td></td><td></td><td></td><td>\$754 409 577</td><td>\$876 784 859</td><td>\$978 507 352</td><td>\$994 176 914</td><td></td><td></td></t<></thdistanti></thdistanti>							\$754 409 577	\$876 784 859	\$978 507 352	\$994 176 914			
Hand         Catable Base Anderes Registance												\$992,667,600	
Server         Caller Biols Allering York (1997)         Centure Health Name         State (1997)	Total							\$1,332,401,140	\$1,536,396,243	\$1,717,963,588		\$1,943,582,897	
Server         National Jones Instantia         Meeting         Meeting         Sole List (Meeting         Sole List (Meeting <th< td=""><td></td><td></td><td></td><td></td><td></td><td></td><td></td><td>\$139,800,608</td><td>\$148 519 371</td><td>\$176 271 708</td><td></td><td></td></th<>								\$139,800,608	\$148 519 371	\$176 271 708			
Control         Control         Control         Control         Part Action         Part Acti	3 - Denver											\$84,829,575	
S - Benery         Description         Description <thdescription< th=""> <thdescription< th=""></thdescription<></thdescription<>	3 - Denver											\$170,031,573	
1         Non-off         Non-			Children's Hospital CO										
<ul> <li>a benome</li> <li>benome</li> <li>chemome</li> <li>chemome</li></ul>	3 - Denver	Littleton Adventist Hospital		Large	231	Urban	\$481,455,252	\$494,151,097	\$499,814,631	\$521,585,844	\$549,553,013	\$575,144,481	
S. Butower         Packer Anhenet Hangkal         Carrier Anders Markander Lange         Tage         Tage         Hank         Start Anders         Start Ander									\$385,422,673	\$434,610,427	\$446,071,831		
a tensore         Patter kalley Medral Center         C.L. Health         Login         30         Login         300         300,00.00         300,00.00         300,00.00         300,00,00 <th< td=""><td>3 - Denver</td><td></td><td></td><td></td><td></td><td></td><td></td><td></td><td>\$537,696,370</td><td>\$548,999,973</td><td>\$591,989,099</td><td></td></th<>	3 - Denver								\$537,696,370	\$548,999,973	\$591,989,099		
Denome         Prophysical Construct         Marchae Construct <th <="" td=""><td>3 - Denver</td><td>Platte Valley Medical Center</td><td></td><td>Large</td><td>98</td><td>Urban</td><td>\$85,580,476</td><td>\$82,006,562</td><td>\$92,510,412</td><td>\$100,786,989</td><td>\$104,794,101</td><td>\$122,827,296</td></th>	<td>3 - Denver</td> <td>Platte Valley Medical Center</td> <td></td> <td>Large</td> <td>98</td> <td>Urban</td> <td>\$85,580,476</td> <td>\$82,006,562</td> <td>\$92,510,412</td> <td>\$100,786,989</td> <td>\$104,794,101</td> <td>\$122,827,296</td>	3 - Denver	Platte Valley Medical Center		Large	98	Urban	\$85,580,476	\$82,006,562	\$92,510,412	\$100,786,989	\$104,794,101	\$122,827,296
3 - Benome         Figure Medical Content         HealthOffs         Large         420         Unitso Diagnet System unit 2017         UNITSO Diagnet Medical Content         555320.22         5552.00.22									\$507,813,865	\$492,276,954	\$492,632,792		
3 - Benery         St. Anthony Instituti Campa Centra: Health CH1         Large         200         2000	3 - Denver											\$850,716,000	
- Denserver         Sc. Anthony Isoton Health Campa         Centure Health Campa         Centure Health Campa         Still JABE.246         Still JABE.24	3 - Denver	Sky Ridge Medical Center	HealthONE	Large	284	Urban (	harges by system	until 2019	····	A.F.	\$/00	\$1,535,625,000	
3 - Benner         St. Jaegeh Rachi Actual Carter         St. Health         Large 40         Urban         STRS.116.0.33         STRS.116.0													
a Denery         The Medical Center of Aurona         Featholite         Large         20         Unter S1000000000000000000000000000000000000	3 - Denver	St. Joseph Hospital	SCL Health		400	Urban	\$755,016,433	\$786,895,104				\$1,012,869,840	
a - Benerer         UCheath Mulershy of Colorado Hoginal Mulershy         UDE and Mulershy of Colorado Hoginal Mulershy	3 - Denver											\$1,414,380,000	
s - Denor         HealthORE System (Charge by system (Charge by System (Charge by System) (Char									\$1,955,222,345	\$2,237,233.093	\$2,677,469.087		
4 - P. Collins       Barner For Collins Modulal Center       Barner For Collins Modulal Center       Singli 200	3 - Denver			Luise	2277	orban					\$7,201,311,000	\$6,324,128,000	
4 - FL Collins         Exter Park Health         Small         25         CM         51,12,43.81         51,12,43	Total	Person Fact Calling Hadical Contan	Dana an Uanlah	Greet		Link e.e. (		\$12,267,769,380				\$15,896,082,341	
a + P. Collins         McGre Medical Center         Bunner Health         Large         115         Unha         52,252,257,01700         532,257,227         537,238,447,44         551,017,25         537,238,447,44         551,0172,58         537,218,448         511,712,56         537,218,448         511,712,56         537,218,448         511,712,56         537,218,448         511,712,56         537,218,44         537,218,45         537,218,44         537,218,45         537,218,45         537,218,45         537,218,45         537,218,45         537,218,45         537,218,45         537,218,45         537,218,45         537,218,45         537,218,45         537,218,47         538,218,75         537,218,45         538,219,27         537,218,45         538,219,27         537,218,45         538,219,27         537,218,45         538,219,27         537,218,45         538,219,27         537,218,45         538,219,27         537,218,45         537,218,28         538,219,27         537,218,28         538,219,27         537,218,28         538,219,27         537,218,28         538,219,27         537,218,28         538,218,28         548,218,28         548,27,28         548,27,28         547,218,28         548,27,28         547,218,28         548,27,28         547,218,28         548,27,28         547,28,28         548,27,28         548,27,28         548,27,28         <			Banner Health					\$16,896,726					
4 - Pt Collins         UCheath Mouder Valuey Hospital         UCheath Mouder Valuey Hospital         UCheath Mouder Valuey Hospital         Size 7, 170.8         Size 7, 170.8 <td>4 - Ft. Collins</td> <td>McKee Medical Center</td> <td></td> <td>Large</td> <td>115</td> <td>Urban</td> <td>\$82,852,820</td> <td>\$91,480,032</td> <td>\$84,975,157</td> <td>\$80,945,727</td> <td>\$77,308,444</td> <td>\$117,760,019</td>	4 - Ft. Collins	McKee Medical Center		Large	115	Urban	\$82,852,820	\$91,480,032	\$84,975,157	\$80,945,727	\$77,308,444	\$117,760,019	
Tesh         Tesh <th< td=""><td></td><td></td><td></td><td></td><td></td><td></td><td></td><td></td><td></td><td></td><td></td><td></td></th<>													
- Grand Junction         Colorado Canyons Hospital and Redical Center         Sell. 21         CAH         S22.003.07         S3.496,579         S3.01.01         S4.122.12           - Grand Junction         S1. Mary 1 Anopital is Medical Center, Inc.         SL. Health         Large         Mell         Urbas         S23.574.77         S24.612.47.02         S24.812.47.02         S24.812.47.02<	Total	ocheatth Foudre Valley Hospital	ocheatth	Laige		orban						\$1,237,405,578	
5 - Grand Junction         St. Mayy Frequential B. Medical Center, Inc.         SCI. Health         Large         346         Urban         S232,978,275         S237,747,77         S246,174,721         S242,857,978         S252,977         S277,857,978         S242,857,978         S252,978,978         S242,857,978         S252,978,978         S252	5 - Grand Junction				25							\$41,221,220	
Gradi         Unchast Long Feek Hospital         UCHeast Long Feek Hospital         UCHeast Long Feek Hospital         State Hospit			SCI Health				\$238 919 525	\$733 794 779	\$7.48 174 932	\$243 851 998	\$248 847 734		
6 - Greely         North Colarado Medical Center         Banner Health         Large         78         Urban         5114.431,175         518.997.866         5124.644.63         510.3252.33         519.071,287         524.724.80           7 - Pueblo         Partoiew Medical Center         Centura Health CH         Large         350         Urban         517.024.817         517.937.946         517.035.341         557.537.38         577.087.81         577.087.81         577.087.81         577.087.81         577.087.81         577.087.81         577.087.81         577.087.81         577.087.81         577.097.81         577.097.81         577.097.81         577.097.81         577.097.81         577.097.81         577.097.81         577.097.81         577.097.81         577.097.81         577.097.81         577.097.81         577.097.81         577.097.91	Total	st. mary's hospitat a medical center, inc.	See nearch	Luige		orban						\$434,739,205	
Gral         error         477         518.097.06         514.448.40.37.27         518.097.066         514.448.40.40         517.23.23         518.007.74         517.23.23         518.007.74         517.23.23         518.07.20.74         517.23.23.23         518.07.20.74         517.23.23.23         518.07.20.74         517.23.23.23.23         517.23.23.23.23.23.23.23.23.23.23.23.23.23.	6 - Greeley											\$132,499,045	
Parkelw         Parkelw         Large         Uban         Size		North Colorado Medical Center	Banner Health	Large		Urban							
Total         Process Medium         Sorts	7 - Pueblo	Parkview Medical Center		Large		Urban						\$429,135,537	
B         EAst         Arkanss Valley Regional Medical Center         Medium         55         CAH         551,073,261         514,73,171         511,858,018         512,599,42         514,428,92           B         East         Bart Morgan County Hospital         Banner Health         Small         25         CAH         551,073,246         514,773,177         511,878,018         512,599,42         514,428,92           B         East         Heart of the Rocke Regional Medical Center         Small         25         CAH         552,032,514         55,784,614         533,059,407         531,485,21         533,056,47           B         East         Medican Community Neith Service District         Small         15         CAH         55,785,786         54,410,09         54,646,421         53,075,40         54,793,448         54,763,48         54,763,78         55,778,57         55,785,785         53,778,78         53,778,78         53,778,78         53,778,78         55,778,78         55,778,78         55,778,78         55,778,78         55,778,78         55,778,78         55,778,78         55,778,78         55,778,78         53,778,77         53,787,77         53,787,77         53,787,77         53,787,77         53,787,77         53,787,77         53,787,77         53,787,77         53,787,77	7 - Pueblo	St. Mary-Corwin Medical Center	Centura Health CHI	Large		Urban							
B         East         East Network Process Medical Center         Small         25         CAH         58,134,366         57,770,971         510,077,276         511,114,435         513,857,389         516,070,020           B         East         Heatr of the Rockies Regional Medical Center         Small         25         CAH         52,000,4         53,145,621         53,006,472         53,004         53,416,21         53,006,472           B         East         Keefe Memoral Networks Bevice District         Small         17         CAH         55,637,514         53,776,461         54,7574,41         55,7574,574         52,758,754         52,7574,574,7374,	8 - East	Arkansas Valley Regional Medical Center		Medium		CAH							
B - East         Heart of the Rockies Regional Medical Center         Small         25         CAH         529,803,803         534,355,008         500,603,141         338,001,407         359,614,307         544,148,407           B - East         Kreef Memorial Heath Service District         Small         19         CAH         55,657,514         55,784,614         54,750,408         54,410,09         54,649,421           B - East         Lincoln Community Hospital         Small         15         CAH         55,657,514         55,784,614         54,750,405         55,678,421         55,678,423         56,879,391         52,128,446         51,891,443         52,128,446         51,891,443         52,128,446         51,891,443         52,128,447         52,686,4592         55,678,423         52,189,791,893         52,1	8 - East	East Morgan County Hospital	Banner Health	Small	25	CAH		\$7,770,971	\$10,097,276	\$11,114,435	\$13,857,839	\$16,090,028	
8 - East       Kit Carson County Health Service District       Small       12       CAH       S5, 273, 514       S5, 784, 614       S7, 784, 784							\$20 802 842					\$ 41 468 464	
8 - East         Lincol Community Hospital         Small         15         CAH*         Staty Melissa Memorial Hospital         Staty Melissa Melissa Melissa         Staty Staty Melissa         Staty Melissa	8 - East						\$27,005,005	\$54,555,400	\$40,003,141	\$30,001,407	\$37,014,370	\$1,943,387	
8       East       Meliss Memorial insopial       Small       25       CAH       \$3,995,980       \$4,191,120       \$4,790,445       \$5,678,421       \$5,678,421       \$5,678,421       \$5,678,421       \$5,678,421       \$5,678,421       \$5,678,421       \$5,678,421       \$5,778,579       \$5,857,578       \$5,877,579       \$5,877,579       \$5,877,579       \$5,877,478       \$5,477,475       \$5,477,475       \$5,477,879       \$5,877,879       \$5,877,879       \$5,877,879       \$5,877,879       \$5,877,879       \$5,877,879       \$5,877,879       \$5,877,879       \$5,877,878       \$5,877,878       \$5,877,878       \$5,877,878       \$5,877,878       \$5,877,878       \$5,877,878       \$5,877,878       \$5,877,878       \$5,877,879       \$5,877,879       \$5,877,879       \$5,877,879       \$5,977,879       \$5,877,879       \$5,877,879       \$5,977,879       \$5,877,879       \$5,977,978       \$5,877,879       \$5,977,9	8 - East						\$5,637,514	\$5,784,614	\$4,735,408	\$4,410,099	\$4,664,921		
a East       Mt. San Rafael Hospital       Small       25       CAH*       Str. Jond, 372       Sta, 825, 100       Sta, 854, 726       St2, 738, 379       St28, 532, 201       Sta, 854, 726       St2, 738, 379       St28, 532, 201       Sta, 854, 846       Sta, 854, 876       Sta, 848, 854, 803, 776       Sta, 448, 727       Sta, 457, 457       Sta, 446, 757       Sta, 457, 457       Sta, 457, 457       <							\$3 595 980	\$4 191 120	\$4 790 445		\$5 678 421		
a East       Brokende Hospital       Smalt       17       CAH       \$5,170,074       \$5,421,072       \$5,833,222       \$7,00,00,33       \$8,28,89,21       \$1,283,483         a East       San Luis Valley Health Conter       Smalt       17       CAH       \$1,819,410       \$2,073,288       \$2,198,484       \$1,409,727       \$3,449,727       \$3,449,727       \$3,449,727       \$3,489,721       \$3,788,522         a East       Southeast Colorade Hospital District       Smalt       20       CAH       \$3,796,577       \$5,640,6592       \$5,641,593,975       \$5,899,997       \$3,999,447       \$3,289,766       \$5,741,570,776       \$2,333,568       \$67,205,708       \$68,199,6397       \$56,748,228       \$64,159,377       \$56,841,594,375       \$5,556,544       \$569,567       \$52,119,072       \$23,377,967       \$23,233,546       \$27,949,777       \$68,970,578       \$59,840,572       \$50,970,578       \$50,970,578       \$50,970,578       \$50,970,578       \$50,970,578 <t< td=""><td>8 - East</td><td></td><td></td><td></td><td></td><td></td><td></td><td></td><td></td><td>\$21,864,726</td><td></td><td>\$28,532,528</td></t<>	8 - East									\$21,864,726		\$28,532,528	
a East         San Luis Valley Health Concips County Heady Lead         Small         17         CAH         \$1,219,410         \$2,103,248         \$1,213,844         \$1,203,273         \$1,849,174         \$2,2132,273           a East         Sodukheast, Colorado Hospital District.         Small         23         CAH         \$2,473,647         \$2,470,647         \$2,490,645         \$2,339,265         \$2,397,785         \$2,392,737         \$3,849,673           a East         Southeast, Colorado Hospital         Centura Health CHI         Small         25         CAH         \$3,779,575         \$56,406,592         \$56,748,228         \$64,154,975         \$58,199,638         \$57,206,607           a East         Sterling Regional MedCenter         Banner Health         Small         25         CAH         \$36,6137         \$587,662         \$52,597,978         \$52,979,778	8 - East						65 470 074	65 494 979	65 053 533	67 000 0/2	60.040.004	\$10,713,049	
a East       Sequyick County Health Center       Small       15       CAH       \$3,024,525       \$3,364,133       \$3,008,297       \$3,446,727       \$3,448,737       \$3,288,227         b East       Southeast Colorado Hospital District       Small       20       CAH       \$2,2475,647       \$2,249,266       \$2,579,757       \$2,399,477       \$2,389,237       \$3,899,238       \$5,797,675       \$21,219,10,77       \$22,237,546       \$2,794,775       \$22,237,796       \$22,237,256       \$5,798,747       \$3,899,238       \$5,899,797       \$22,237,546       \$29,99,775       \$22,237,797       \$28,99,477       \$23,923,546       \$27,948,717       \$3,891,407       \$22,837,467,275       \$5,997,548       \$40,344,645       \$5,959,544       \$5,959,544       \$5,959,544       \$5,959,544       \$5,959,544       \$5,959,544       \$5,959,544       \$5,959,544       \$5,959,544       \$5,959,544       \$5,959,548       \$41,151,548,497,378       \$22,952,313,948			San Luis Valley										
a East       Spanish Peaks Regional Health Center       Snall       20       CAH*       S1, 245, 979       53, 245, 979       53, 245, 979       53, 245, 979       53, 245, 979       53, 245, 979       53, 245, 979       53, 245, 979       53, 245, 979       552, 255, 255, 255, 255, 255, 255, 255,	8 - East	Sedgwick County Health Center										\$3,788,523	
B East         St. Thomas More Hospital         Centura Health CHI         Small         25         CAH         S37,795,571         S56,748,228         S64,149,975         S68,199,638         S47,206,603           B East         Sterling Regional MedCenter         Banner Health         Small         25         Rural         S13,583,140         S25,990,567         S21,519,072         S23,777,95         S8,81,99,638         S67,742,232         S59,939         S96,201         S1,633,505           B East         Wray Community District Hospital         Small         CAH         S49,987,479         S5,505,444         S5,597,023         S6,978,798         S8,070,956         S43,044,64           B East         Colorado Plains Medical Center         Medium         50         Rural         S40,344,664         S37,322,566         S41,117,344         S43,034,804         S40,562,143         S36,049,412           B East         Colorado Plains Medical Center         San Luis Valley         Medium         50         S22,343,530         S263,130,943         S27,02,077         S28,841,863         S304,822,684         S32,827,863           B - Mest         Animas Surgical Hospital         Small         25         CAH         S22,343,530         S263,130,943         S27,03,775         S31,736,750         S31,736,750 <t< td=""><td>8 - East</td><td></td><td></td><td></td><td></td><td></td><td>\$2,475,647</td><td>\$2,740,061</td><td>\$2,369,266</td><td></td><td></td><td>\$3,899,683</td></t<>	8 - East						\$2,475,647	\$2,740,061	\$2,369,266			\$3,899,683	
B East         Sterling Regional Medicenter         Banner Health         Small         25         Rural         \$13,583,140         \$25,990,567         \$21,151,072         \$23,777,967         \$23,233,546         \$27,948,777           S East         Weisbrod Memorial County Hospital         Small         16         CAH*         \$6,897,979         \$505,021         \$51,033,003         \$509,787,7967         \$523,777,967 <td< td=""><td>8 - East 8 - East</td><td></td><td>Centura Health CHI</td><td></td><td></td><td></td><td>\$37,795,571</td><td>\$56,406,592</td><td>\$56,748,228</td><td></td><td></td><td>\$67,206,608</td></td<>	8 - East 8 - East		Centura Health CHI				\$37,795,571	\$56,406,592	\$56,748,228			\$67,206,608	
8 East       Wray Community District Hospital       Small       16       CAH*       \$4,598,479       \$5,595,444       \$5,595,023       \$6,978,798       \$8,070,956       \$9,441,420         8 - East       Colorado Plains Medical Center       Medium       49       Rural       \$40,344,664       \$37,322,566       \$41,117,344       \$43,034,804       \$40,562,143       \$36,004,212         8 - East       San Luis Valley Health Regional Medical Center       San Luis Valley       Medium       49       Rural       \$32,212,662       \$35,472,830       \$36,271,393       \$38,937,996       \$38,624,189       \$42,417,923         9 - West       Animas Surgical Hospital       Small       12       Rural       \$27,031,578       \$27,013,073       \$38,637,670       \$30,832,684       \$32,82,881       \$37,622,779       \$44,1763       \$34,832,684       \$32,82,881       \$33,637,996       \$38,614,189       \$42,417,923       \$36,621,109       \$38,614,189       \$36,52,663       \$34,831,369       \$34,832,684       \$32,820,881       \$33,637,996       \$38,618,239       \$41,616,997       \$38,618,239       \$41,616,997       \$38,618,239       \$41,616,997       \$38,518,239       \$41,616,997       \$38,518,239       \$41,616,997       \$38,518,239       \$41,616,997       \$38,518,239       \$41,616,997       \$38,518,239       \$41,	8 - East	Sterling Regional MedCenter		Small	25	Rural	\$13,583,140	\$25,990,567	\$21,519,072	\$23,777,967	\$23,233,546	\$27,948,778	
B East         Yuma District Hospital         Small         15         CAH*           8 - East         Colorado Plains Medical Center         Medium         50         Rural         \$40,344,664         \$37,322,566         \$41,117,344         \$43,034,804         \$40,562,143         \$36,004,217           6 - East         San Luis Valley Headth Regional Medical Center         San Luis Valley         Medium         49         Rural         \$32,212,662         \$35,472,303         \$38,937,896         \$38,624,189         \$42,417,927           Total         51         \$222,343,500         \$263,10,943         \$272,051,707         \$288,441,663         \$304,832,684         \$33,888,132,888,137         \$34,814,182,284         \$33,862,726           9 - West         Animas Surgical Hospital         Small         25         CAH         \$272,631,578         \$27,631,578         \$27,888,721         \$30,872,123         \$34,812,284         \$33,862,726           9 - West         Gunnison Valley Health         Small         25         CAH         \$27,631,578         \$27,631,578         \$27,888,721         \$30,872,133         \$33,818,12,39         \$41,416,699           9 - West         Memorial Regional Health         Small         25         CAH         \$22,593,771         \$33,619,06         \$5,002,098         \$4,144,80	8 - East 8 - Fast												
B - East         San Luis Valley Health Regional Medical Center         San Luis Valley Health Regional Medical Center         San Luis Valley Health Regional Medical Center         San Luis Valley         Medium         49         Rural         S32,712,662         S35,727,830         S38,937,896         S38,624,189         S42,417,923           Total         51         5222,343,530         \$226,3130,943         \$272,051,707         \$288,441,563         \$304,832,664         \$332,888,13           9 - West         Animas Surgical Hospital         Small         12         Rural         \$222,343,530         \$227,631,578         \$277,033         \$31,942,682         \$31,736,750         \$38,518,239         \$41,66,997           9 - West         Giannik District         Small         25         CAH         \$25,637,203         \$31,042,682         \$31,736,750         \$37,520,479         \$45,194,130           9 - West         Memorial Regional Health         Small         23         CAH         \$25,637,303         \$31,042,682         \$31,736,750         \$37,520,479         \$45,194,130           9 - West         Pagosa Springs Medical Center         Small         23         CAH         \$25,849,936         \$33,611,906         \$5,002,098         \$4,144,809         \$6,590,101         \$12,2503,777         \$2,983,771         \$32,213,0053	8 - East	Yuma District Hospital					4/ <del>4</del> /9		23, 373, 023	20,770,790			
Total         551         5222, 343, 530         5263, 130, 943         5272, 051, 707         5288, 441, 563         5304, 832, 684         533, 852, 853           9 - West         Appen Valley Hospital         Small         12         Rural         S33, 862, 326         S33, 563, 351, 942, 682         S33, 563, 351, 942, 682         S33, 563, 551, 942, 936         S33, 611, 906         S53, 610, 906         S52, 269, 707         S32, 886, 182         S22, 598, 771         S3, 211, 598         S2, 289, 709, 101         S12, 203, 779           9 - West         Pagosa Springs Medical Center         Medium         40         CAH*         S5, 849, 936         S3, 317, 153, 311, 598         S2, 280, 101         S12, 203, 779         S2, 298, 771 </td <td>8 - East</td> <td></td> <td></td> <td></td> <td>10</td> <td></td> <td>633 343 443</td> <td>COF (70 000</td> <td>624 274 202</td> <td></td> <td>COO ( 0 ( 100</td> <td>\$36,004,212</td>	8 - East				10		633 343 443	COF (70 000	624 274 202		COO ( 0 ( 100	\$36,004,212	
9 - West         Animas Surgical Hospital         Small         12         Rural         Stargard           9 - West         Aspen Valiey Hospital District         Small         25         CAH         St7, 637, 758         St7, 838, 721         St0, 872, 723         St0, 872, 724         St0, 872, 728         St0, 972, 723         St0, 972, 724         St0, 750, 727         St0, 750         St0, 750, 725         St0, 750, 727         St0, 750         St0, 750, 750         St0, 750, 750         St0, 750, 750         St0, 750, 7	8 - East Total	San Luis Valley Health Regional Medical Center	San Luis Valley	Medium		Rural						\$42,417,922	
9         West         Grand River Hospital District         Small         25         CAH         \$27,631,578         \$27,838,721         \$30,872,123         \$34,913,369         \$38,518,239         \$41,616,996           9         West         Gunnison Valley Health         Small         24         CAH         \$25,432,347         \$25,573,203         \$31,042,682         \$31,736,750         \$37,520,479         \$45,194,339           9         West         Middle Park Medical Center / Kremming         Small         25         CAH         \$25,673,203         \$31,042,682         \$31,736,750         \$37,520,479         \$45,194,313           9         West         Middle Park Medical Center / Kremming         Small         23         CAH         \$25,849,936         \$3,611,906         \$5,002,098         \$4,144,809         \$6,590,101         \$12,503,772           9         West         Pioneers Medical Center         Medium         40         CAH*         \$2,690,307         \$2,2380,053         \$2,288,132         \$2,280,132           9         West         Southwest Health System, Inc.         Small         25         CAH         \$2,690,063         \$3,375,835         \$4,206,993         \$5,273,912         \$23,573,912         \$23,573,912         \$24,3406,366         \$49,332,627	9 - West				12						,,	\$38,625,261	
9 - West         Gunnison Valley Health         Small         24         CAH         \$25,432,347         \$25,573,203         \$31,042,682         \$31,736,750         \$37,520,479         \$45,194,130           9 - West         Memorial Regional Health         Small         25         CAH         Scatter	9 - West						(27 / 24 570	(27 000 724	(20, 072, 422	624 024 240	630 540 330	\$71,623,771	
9- West         Memorial Regional Health         Small         25         CAH*           9- West         Middle Park Medical Center - Kremmling         Small         23         CAH         \$22,598,172           9- West         Pagoas Springs Medical Center         Small         11         CAH         \$22,598,172           9- West         Pioneers Medical Center         Small         25         CAH         \$5,849,936         \$3,611,906         \$5,002,098         \$4,144,809         \$6,590,101         \$12,503,775           9- West         Rangely District Hospital         Small         25         CAH         \$2,902,007         \$2,983,771         \$3,211,598         \$2,380,053         \$2,2828,132           9- West         Sutvincent General Hospital District         Small         25         CAH         \$4,137,298         \$2,969,063         \$3,375,835         \$4,206,993         \$5,277,598         \$6,608,323           9- West         Deta County Memorial Hospital         Medium         49         Rural         \$36,431,359         \$37,002,679         \$38,238,065         \$41,205,026         \$43,406,366         \$49,332,62           9- West         Mercy Regional Medical Center         Centura Health CHI         Medium         78         Rural         \$144,798,710         \$164,531,050	9 - West 9 - West											\$41,616,990 \$45,194,130	
9 - West         Pagoas Springs Medical Center         Small         11         CAH         State	9 - West	Memorial Regional Health		Small	25	CAH*							
9         West         Pioneers Medical Center         Medium         40         CAH*         \$5,849,936         \$3,611,906         \$5,002,098         \$4,144,809         \$6,590,101         \$12,503,775           9         West         Rangely District Hospital         Small         25         CAH*         \$2,293,775         \$2,11,598         \$2,380,053         \$2,288,132         \$2,288,132           9         West         St. Vincent General Hospital District         Small         25         CAH         \$2,296,063         \$3,375,835         \$4,206,993         \$5,277,598         \$6,608,32           9         West         Delta County Memorial Hospital         Medium         49         Rural         \$36,634,359         \$37,002,679         \$38,238,065         \$41,205,062         \$43,406,366         \$49,332,62           9         West         Delta County Memorial Hospital         Medium         82         Rural         \$164,531,050         \$193,050,081         \$218,579,125         \$256,373,912         \$235,018,60           9         West         Montrose Memorial Hospital         Medium         75         Rural         \$144,798,710         \$164,531,050         \$193,050,843         \$162,565,199         \$164,508,18           9         West         UCHealth Yampa Valley Medical												\$77 509 170	
9 - West         Rangely District Hospital         Small         25         CAH*         \$2,983,771         \$3,211,598         \$2,380,053         \$2,828,132           9 - West         Southwest Health System, Inc.         Small         25         CAH         \$2,983,771         \$3,211,598         \$2,380,053         \$2,282,132           9 - West         Southwest Health System, Inc.         Small         25         CAH         \$4,137,298         \$2,969,063         \$3,375,835         \$4,206,993         \$5,297,598         \$6,608,322           9 - West         Delta County, Memorial Hospital         Centura Health CH         Medium         49         Rural         \$164,797,10         \$164,531,050         \$41,205,062         \$43,406,366         \$49,332,625         \$24,300,33         \$27,833,719         \$23,217,912         \$23,5108,607         \$38,218,005         \$41,205,062         \$454,306,366         \$49,332,625         \$41,337,912         \$235,517,912         \$235,517,912         \$235,517,912         \$235,518,607         \$14,384,817,918         \$93,241,280         \$106,843,840         \$128,096,406         \$162,565,199         \$164,459,818           9 - West         UCHealth Yampa Valley Medical Center         Centura Health CH         Medium         39         Rural         \$163,325,42,529         \$149,425,078         \$148,429,888 <td>9 - West</td> <td></td> <td></td> <td></td> <td></td> <td></td> <td>\$5,849,936</td> <td>\$3,611,906</td> <td>\$5,002,098</td> <td>\$4,144,809</td> <td>\$6,590,101</td> <td>\$12,503,779</td>	9 - West						\$5,849,936	\$3,611,906	\$5,002,098	\$4,144,809	\$6,590,101	\$12,503,779	
9 - West         St. Vincent General Hospital District         Snall         25         CAH         \$4,137,298         \$2,969,063         \$3,37,835         \$4,206,993         \$5,277,598         \$6,608,322           9 - West         Delta County Memorial Hospital         Medium         49         Rural         \$36,634,359         \$37,002,679         \$38,238,065         \$41,205,062         \$43,406,366         \$49,332,623           9 - West         Mercry Regional Medical Center         Centura Health CHI         Medium         82         Rural         \$144,571,050         \$193,250,861         \$218,579,125         \$255,579,125         \$255,579,125         \$255,519,501         \$274,334,373           9 - West         Montrose Memorial Hospital         Medium         75         Rural         \$144,451,988         \$93,241,280         \$106,843,840         \$128,096,400         \$164,556,199         \$164,508,187           9 - West         UCHealth Yampa Valley Medical Center         UCHealth         Medium         39         Rural         \$153,532,542         \$148,455,209         \$149,425,078         \$148,299,868         \$154,24,944         \$55,917,974         \$74,044,555           9 - West         Valley View Hospital         Medium         78         Rural         \$153,352,542         \$148,455,209         \$149,425,078         <	9 - West			Small	25	CAH*							
9 - West         Delta County Memorial Hospital         Medium         49         Rural         \$36,634,359         \$37,002,679         \$38,238,065         \$41,205,062         \$43,406,366         \$49,332,627           9 - West         Mercy Regional Medical Center         Centura Health CHI         Medium         82         Rural         \$144,798,710         \$164,531,050         \$193,050,881         \$218,579,125         \$256,373,912         \$25,018,050           9 - West         Montrose Memorial Hospital         Medium         75         Rural         \$84,451,988         \$93,241,280         \$106,843,840         \$128,096,406         \$162,565,199         \$164,508,18           9 - West         UCHealth Yampa Valley Medical Center         Centura Health CHI         Medium         35         Rural         \$84,451,988         \$93,241,280         \$106,843,840         \$128,096,406         \$162,565,199         \$164,508,18           9 - West         UCHealth Yampa Valley Medical Center         UCHealth         Medium         36         Rural         \$153,532,542         \$148,455,209         \$149,425,078         \$148,290,858         \$154,234,984         \$172,945,577           9 - West         Vail Health Hospital         Medium         78         Rural         \$163,206,726         \$148,455,209         \$148,425,078         \$148,425,0							\$4,137 298	\$2,969.063	\$3,375,835	\$4,206,993	\$5,297 598	56 608 322	
9 - West         Mercy Regional Medical Center         Centura Health CHI         Medium         82         Rural         \$144,798,710         \$164,531,050         \$193,050,881         \$218,579,125         \$256,373,912         \$256,373,912         \$256,373,912         \$256,373,912         \$256,373,912         \$256,373,912         \$274,374,373         \$74,334,373           9 - West         St. Anthony Summit Medical Center         Centura Health CHI         Medium         75         Rural         \$84,451,988         \$93,241,280         \$106,843,840         \$182,096,406         \$162,565,199         \$164,508,183         \$74,304,373           9 - West         UCHealth Yampa Valley Medical Center         UCHealth         Medium         39         Rural         \$153,532,542         \$148,455,209         \$149,425,078         \$154,234,984         \$172,945,575           9 - West         Vall Health Hospital         Medium         78         Rural         \$153,030,726         \$172,075,539         \$203,482,607         \$188,299,858         \$154,534,959         \$194,925,078         \$148,459,505         \$194,925,078         \$148,459,505         \$194,925,078         \$148,299,858         \$154,234,984         \$172,945,575         \$196,567,916         \$216,459,505         \$196,579,516         \$216,459,505         \$196,579,516         \$201,645,955         \$164,539,505	9 - West	Delta County Memorial Hospital		Medium	49	Rural	\$36,634,359	\$37,002,679	\$38,238,065	\$41,205,062	\$43,406,366	\$49,332,621	
9 - West         St. Anthony Summit Medical Center         Centura Health CHI         Medium         35         Rural         \$84,451,988         \$93,241,280         \$106,843,840         \$128,096,406         \$162,565,199         \$164,508,18'           9 - West         UCHealth Yampa Valley Medical Center         UCHealth         Medium         39         Rural         5102,552,199         \$164,508,18'         \$55,917,974         \$55,917,974         \$57,4044,555         \$74,044,555         \$74,044,555         \$74,044,555         \$148,455,209         \$149,425,078         \$148,299,858         \$154,234,984         \$172,945,573'         \$149,425,078         \$148,299,858         \$154,234,984         \$172,945,573'         \$149,425,078         \$148,299,858         \$154,53,935         \$154,53,935         \$154,53,935         \$154,53,935         \$154,53,957,545         \$116,459,935         \$154,53,537,545         \$116,459,935         \$154,53,537,545         \$116,459,935         \$154,53,537,545         \$116,459,935         \$154,531,537,545         \$116,459,935         \$154,531,537,545         \$116,459,945         \$153,537,545         \$116,459,955         \$154,531,537,545         \$116,459,955         \$154,531,537,545         \$116,459,955         \$154,531,537,545         \$116,459,955         \$154,531,537,545         \$116,459,955         \$154,531,537,545         \$116,459,955         \$154,531,537,545	9 - West		Centura Health CHI		82		\$144,798,710	\$164,531,050	\$193,050,881	\$218,579,125	\$256,373,912	\$235,018,601	
9-West         UCHealth Yampa Valley Medical Center         UCHealth         Medium         39         Rural         555, 917, 974         557, 917, 974         574, 044, 557           9-West         Vall Health hospital         Medium         58         Rural         \$153, 532, 542         \$148, 455, 209         \$149, 425, 078         \$148, 299, 858         \$154, 234, 948         \$172, 945, 577           9-West         Valley View Hospital         Medium         78         Rural \$162, 306, 726         \$172, 075, 539         \$203, 482, 607         \$198, 587, 971         \$201, 645, 935         \$196, 937, 138	9 - West 9 - West		Centura Health CHI				\$84,451 988	\$93,241 280	\$106,843,840	\$128,096 406	\$162,565,199		
9 - West         Vail Health Hospital         Medium         58         Rural         \$153,532,542         \$148,455,209         \$149,425,078         \$148,299,858         \$154,234,984         \$172,945,572           9 - West         Valley View Hospital         Medium         78         Rural         \$162,306,726         \$172,075,539         \$203,482,607         \$198,587,916         \$201,645,935         \$196,372,138	9 - West	UCHealth Yampa Valley Medical Center		Medium	39	Rural					\$55,917,974	\$74,044,557	
	9 - West											\$172,945,573	
	9 - West Total	valley view Hospital		meatum	676	Kural	\$162,306,726 \$647,277,792	\$172,075,539 \$678,332,420	\$203,482,607 \$764,544,807	\$198,587,916 \$812,168,341	\$201,645,935 \$964,898,919	\$196,372,138	

## Total Charges Medicaid

DOI	Hospital	System	Size	Beds		2014	2015	2016	2017	2018	2019
1 - Boulder	Avista Adventist Hospital	Centura Health Adventist	Large	114	Urban	\$45,849,566	\$57,868,706	\$64,309,164	\$74,028,741	\$85,604,359	\$93,819,902
1 - Boulder	Boulder Community Health	661 H. H.	Large	167	Urban	\$122,567,446	\$155,136,263	\$165,743,083	\$177,200,387	\$179,307,425	\$152,557,863
1 - Boulder 1 - Boulder	Good Samaritan Medical Center Longmont United Hospital	SCL Health Centura Health CHI	Large Large	234 186	Urban Urban	\$93,024,303	\$116,262,456	\$129,076,606	\$135,244,475 \$100,610,511	\$140,819,309 \$141,446,967	\$129,810,134 \$137,025,665
Total		centara neatar em	Luise	701	orban	\$261,441,315	\$329,267,425	\$359,128,853	\$487,084,114	\$547,178,060	\$513,213,564
2 - Colorado Springs	Children's Hospital Colorado Springs	Children's Hospital CO	Large	99		Opened 5/28/2019				6 4 4 0 4 0 F 17	\$140,120,939
2 - Colorado Springs 2 - Colorado Springs	UCHealth Grandview Hospital UCHealth Pikes Peak Regional Hospital	UCHealth UCHealth	Small Small	22 15	CAH	Opened 1/1/2017				\$44,068,547 \$2,317,360	\$38,577,814 \$10,374,833
2 - Colorado Springs	Penrose-St. Francis Health Services	Centura Health CHI	Large	522	Urban	\$240,734,096	\$364,162,781	\$401,158,423	\$458,920,541	\$508,361,172	\$564,419,171
	UCHealth Memorial Hospital Central	UCHealth	Large	553	Urban	\$392,389,563	\$551,009,616	\$753,505,646	\$885,474,598	\$1,040,125,848	\$1,084,186,214
Total 3 - Denver	UCHealth Broomfield Hospital	UCHealth	Medium	<u>1112</u> 40	Urban (	\$633,123,659 Opened 9/1/2016	\$915,172,397	\$1,154,664,069	\$1,344,395,139	\$1,594,872,927 \$52,056,740	\$1,697,558,032 \$24,256,911
3 - Denver	Castle Rock Adventist Hospital	Centura Health Adventist	Medium	55	Urban	\$23,014,297	\$36,927,019	\$48,247,274	\$58,987,543	\$69,161,488	\$72,638,196
3 - Denver	National Jewish Health	C	Medium	46	Urban	\$19,075,984	\$29,362,234	\$38,592,788	\$39,099,816	\$38,213,726	\$39,843,022
3 - Denver 3 - Denver	OrthoColorado Hospital Children's Hospital Colorado	Centura Health CHI Children's Hospital CO	Medium Large	48 465	Urban Urban	\$48,080 \$1,212,483,682	\$1,201,528,513	\$16,511 \$1,241,091,283	\$132,051 \$1,375,740,206	\$31,176 \$1,507,708,632	-\$86,776 \$1,468,963,331
3 - Denver	Denver Health Medical Center	cinterens nospitat eo	Large	555	Urban	\$943,912,029	\$1,063,929,681	\$1,057,657,865	\$1,133,063,095	\$1,162,817,037	\$1,230,887,520
3 - Denver	Littleton Adventist Hospital	Centura Health Adventist	Large	231	Urban	\$107,951,176	\$131,859,408	\$145,168,445	\$156,190,852	\$157,922,552	\$153,955,159
3 - Denver 3 - Denver	Lutheran Medical Center North Suburban Medical Center	SCL Health HealthONE	Large Large	362 157	Urban Urban (	\$244,967,361 Charges by system	\$294,457,113 until 2019	\$334,625,846	\$361,284,674	\$318,905,776	\$325,855,999 \$678,629,000
3 - Denver	Parker Adventist Hospital	Centura Health Adventist	Large	170	Urban	\$75,678,357	\$113,000,724	\$146,130,331	\$151,966,966	\$154,892,931	\$165,646,847
3 - Denver	Platte Valley Medical Center	SCL Health	Large	98	Urban	\$61,685,735	\$63,949,213	\$71,590,190	\$83,913,463	\$82,298,922	\$89,304,130
3 - Denver 3 - Denver	Porter Adventist Hospital Presbyterian/St. Luke's Medical Center	Centura Health Adventist HealthONE	Large Large	368 680	Urban Urban (	\$134,283,553 Charges by system	\$197,481,968 until 2019	\$191,405,883	\$213,045,288	\$221,317,356	\$205,940,842 \$1,032,791,000
3 - Denver	Rose Medical Center	HealthONE	Large	402		Charges by system					\$388,681,000
3 - Denver	Sky Ridge Medical Center	HealthONE	Large	284	Urban (	Charges by system	until 2019	639.4	6202 · · · ·	6202	\$316,633,000
3 - Denver 3 - Denver	St. Anthony Hospital St. Anthony North Health Campus	Centura Health CHI Centura Health CHI	Large Large	237 100	Urban Urban	\$225,326,112 \$140,503,995	\$335,994,262 \$170,779,011	\$384,395,028 \$197,507,569	\$393,645,122 \$202,098,911	\$383,981,582 \$195,015,890	\$370,526,273 \$225,908,243
3 - Denver	St. Joseph Hospital	SCL Health	Large	400	Urban	\$229,686,374	\$320,925,144	\$363,024,820	\$409,297,333	\$398,785,282	\$414,635,292
3 - Denver	Swedish Medical Center	HealthONE	Large	408	Urban (	Charges by system	until 2019				\$939,215,000
3 - Denver	The Medical Center of Aurora UCHealth University of Colorado Hospital	HealthONE	Large	346		Charges by system		\$1 270 119 202	\$1 437 621 004	\$1 663 675 1FF	\$784,393,000 \$1,841,490,064
3 - Denver 3 - Denver	HealthONE System (Charges by system until 2019	UCHealth 9) HealthONE	Large	699 2277	Urban	\$839,679,057 \$2,138,627,000	\$1,086,884,209 \$2,668,923,999	\$1,270,118,302 \$3,142,221,000	\$1,437,631,994 \$3,557,193,000	\$1,663,675,155 \$4,010,374,000	\$1,841,490,064 \$4,140,342,000
Total				6238		\$6,396,922,795	\$7,716,002,499	\$8,631,793,135	\$9,573,290,314	\$10,417,158,245	\$10,770,602,908
4 - Ft. Collins	Banner Fort Collins Medical Center	Banner Health	Small	23		Opened 4/3/2015	\$8,336,002	\$15,788,324	\$21,628,912	\$22,194,680 \$12,340,393	\$23,753,798
4 - Ft. Collins 4 - Ft. Collins	Estes Park Health McKee Medical Center	Banner Health	Small Large	25 115	CAH Urban	\$4,865,730 \$57,851,570	\$61,386,934	\$6,806,600 \$88,919,876	\$8,661,545 \$72,209,278	\$65,751,912	\$13,600,113 \$73,842,347
4 - Ft, Collins	UCHealth Medical Center of the Rockies	UCHealth	Large	174	Urban	\$92,848,340	\$135,080,332	\$153,641,438	\$170,783,250	\$188,814,174	\$197,378,797
4 - Ft, Collins	UCHealth Poudre Valley Hospital	UCHealth	Large	255	Urban	\$143,819,356	\$200,744,918	\$231,315,851	\$272,337,540	\$290,245,825	\$292,671,917
Total 5 - Grand Junction	Colorado Canyons Hospital and Medical Center		Small	592 25	CAH	\$299,384,996	\$405,548,187	\$496,472,090 \$5,413,147	\$545,620,525 \$5,798,823	\$579,346,983 \$6,750,438	\$601,246,972 \$7,447,555
5 - Grand Junction	Community Hospital		Medium	44	Urban				<b>*</b> *,, <b>*</b> ==		\$75,079,702
5 - Grand Junction	St. Mary's Hospital & Medical Center, Inc.	SCL Health	Large	346	Urban	\$224,805,866	\$246,591,883	\$264,516,394	\$281,285,047	\$273,219,063	\$280,996,749
Total 6 - Greeley	UCHealth Longs Peak Hospital	UCHealth	Medium	415 51	Urban (	\$224,805,866 Opened 8/31/2017	\$246,591,883	\$269,929,541	\$287,083,870	\$279,969,501 \$45,467,167	\$363,524,006 \$77,202,653
6 - Greeley	North Colorado Medical Center	Banner Health	Large	378	Urban	\$81,120,537	\$111,931,410	\$155,832,711	\$180,323,727	\$219,190,184	\$266,013,564
Total				479		\$81,120,537	\$111,931,410	\$155,832,711	\$180,323,727	\$264,657,351	\$343,216,217
7 - Pueblo 7 - Pueblo	Parkview Medical Center St. Mary-Corwin Medical Center	Centura Health CHI	Large Large	350 408	Urban Urban	\$305,705,694 \$159,049,433	\$403,580,262 \$208,893,622	\$473,628,377 \$235,590,422	\$533,972,949 \$247,962,592	\$564,692,122 \$229,413,217	\$581,219,166 \$184,724,835
Total	Ser mary commenced center	centara neatar em	Luise	758	orban	\$464,755,127	\$612,473,884	\$709,218,799	\$781,935,541	\$794,105,339	\$765,944,001
8 - East	Arkansas Valley Regional Medical Center		Medium	55	CAH	\$18,512,904	\$22,526,716	\$26,930,515	\$27,136,449	\$25,649,988	\$25,785,502
8 - East 8 - East	East Morgan County Hospital Haxtun Hospital District	Banner Health	Small Small	25 25	CAH CAH	\$7,741,086	\$5,457,545 \$1,165,745	\$9,196,056 \$1,194,056	\$11,448,105 \$1,455,884	\$14,072,349 \$1,600,261	\$12,039,850
8 - East	Heart of the Rockies Regional Medical Center		Small	25	CAH	\$13,820,408	\$17,047,172	\$18,528,972	\$19,331,891	\$20,642,452	\$23,062,826
8 - East	Keefe Memorial Health Service District		Small	25	CAH*						\$1,393,674
8 - East 8 - East	Kit Carson County Health Service District Lincoln Community Hospital		Small Small	19 15	CAH* CAH*	\$3,400,233	\$3,247,961	\$3,396,700	\$3,265,845	\$3,357,213	\$5,144,643
8 - East	Melissa Memorial Hospital		Small	15	CAH	\$1,496,489	\$1,854,084	\$2,213,500		\$2,947,111	\$2,619,430
8 - East	Mt. San Rafael Hospital		Small	25	CAH*	\$16,528,222	\$18,773,997	\$20,920,024	\$22,299,569	\$20,543,136	\$20,094,286
8 - East 8 - East	Prowers Medical Center Rio Grande Hospital		Small Small	25 17	CAH CAH	\$4,963,019	\$6,127,417	\$6,400,670	\$7,075,036	\$6,925,847	\$15,202,720 \$7,721,737
8 - East 8 - East	San Luis Valley Health Conejos County Hospital	San Luis Valley	Small	17	CAH	\$4,002,158	\$5,605,955	\$4,595,134	\$4,431,479	\$4,930,600	\$4,787,337
8 - East	Sedgwick County Health Center		Small	15	CAH*	\$3,085,957	\$3,431,889	\$3,144,650	\$3,571,638	\$3,613,717	\$4,239,645
8 - East 8 - East	Southeast Colorado Hospital District Spanish Peaks Regional Health Center		Small Small	23 20	CAH* CAH*	\$5,223,071	\$5,890,565	\$5,937,411	\$6,152,555 \$4,558,611	\$6,534,400 \$5,523,953	\$6,838,073 \$5,890,297
8 - East 8 - East	St. Thomas More Hospital	Centura Health CHI	Small	20	CAH	\$31,183,604	\$44,241,629	\$49,445,954	\$56,365,558	\$5,523,953	\$5,890,297 \$59,374,372
8 - East	Sterling Regional MedCenter	Banner Health	Small	25	Rural	\$14,323,989	\$14,936,141	\$18,920,457	\$21,343,690	\$24,229,022	\$24,742,233
8 - East 8 - East	Weisbrod Memorial County Hospital		Small	25	CAH*	\$1,415,099	\$1,546,039	\$1,510,282	\$1,393,623	\$1,502,620	\$1,908,294
8 - East 8 - East	Wray Community District Hospital Yuma District Hospital		Small Small	16 15	CAH* CAH*	\$3,001,161	\$3,139,492	\$3,429,572	\$3,959,927	\$4,716,920	\$6,162,712
8 - East	Colorado Plains Medical Center		Medium	50	Rural	\$24,508,349	\$29,481,389	\$32,104,211	\$33,046,625	\$33,567,601	\$32,542,729
8 - East	San Luis Valley Health Regional Medical Center	San Luis Valley	Medium	49	Rural	\$37,289,650	\$51,519,090	\$54,081,214	\$56,005,442	\$59,883,098	\$60,385,010
Total 9 - West	Animas Surgical Hospital		Small	551 12	Rural	\$190,495,399	\$235,992,826	\$261,949,379	\$282,841,927	\$294,386,828	\$319,935,370 \$10,831,950
9 - West	Aspen Valley Hospital		Small	25	CAH						\$9,959,669
9 - West	Grand River Hospital District		Small	25	CAH	\$16,518,346	\$22,256,085	\$25,110,279	\$25,085,009	\$22,864,645	\$24,137,392
9 - West 9 - West	Gunnison Valley Health Memorial Regional Health		Small Small	24 25	CAH CAH*	\$7,541,260	\$9,349,025	\$10,504,528	\$11,742,270	\$12,499,009	\$13,409,271
	Middle Park Medical Center - Kremmling		Small	23	CAH						
9 - West			Small	11	CAH	AD		A	AD	40	\$10,676,229
9 - West 9 - West	Pagosa Springs Medical Center			40	CAH*	\$3,277,227	\$1,196,040	\$1,736,842	\$3,234,706	\$2,675,028	\$3,345,734
9 - West 9 - West	Pioneers Medical Center		Medium		C^H*	\$7 115 665	\$7 770 6/0	\$7 530 1/7			
9 - West			Medium Small Small	25	CAH* CAH	\$2,115,665	\$2,229,649	\$2,539,143	\$2,623,894	\$1,842,055	
9 - West 9 - West 9 - West 9 - West 9 - West	Pioneers Medical Center Rangely District Hospital Southwest Health System, Inc. St. Vincent General Hospital District		Small Small Small	25 25 25	CAH CAH	\$3,566,160	\$2,219,503	\$2,404,335	\$2,623,894 \$2,695,073	\$1,842,055 \$3,235,192	
9 - West 9 - West 9 - West 9 - West 9 - West 9 - West	Pioneers Medical Center Rangely District Hospital Southwest Health System, Inc. St. Vincent General Hospital District Delta County Memorial Hospital	Conture Health CIII	Small Small Small Medium	25 25 25 49	CAH CAH Rural	\$3,566,160 \$23,966,368	\$2,219,503 \$32,084,803	\$2,404,335 \$32,571,612	\$2,623,894 \$2,695,073 \$38,624,637	\$1,842,055 \$3,235,192 \$38,009,328	\$36,403,825
9 - West 9 - West 9 - West 9 - West 9 - West 9 - West 9 - West	Pioneers Medical Center Rangely District Hospital Southwest Health System, Inc. St. Vincent General Hospital District	Centura Health CHI	Small Small Small Medium Medium	25 25 25 49 82	CAH CAH Rural Rural	\$3,566,160	\$2,219,503	\$2,404,335	\$2,623,894 \$2,695,073	\$1,842,055 \$3,235,192	\$36,403,825 \$128,642,382
9 - West 9 - West	Pioneers Medical Center Rangely District Hospital Southwest Health System, Inc. St. Vincent General Hospital District Delta County Memorial Hospital Mercy Regional Medical Center Montrose Memorial Hospital St. Anthony Summit Medical Center	Centura Health CHI	Small Small Small Medium Medium Medium	25 25 49 82 75 35	CAH CAH Rural Rural Rural Rural	\$3,566,160 \$23,966,368	\$2,219,503 \$32,084,803	\$2,404,335 \$32,571,612	\$2,623,894 \$2,695,073 \$38,624,637	\$1,842,055 \$3,235,192 \$38,009,328 \$119,716,194 \$33,610,288	\$128,642,382 \$56,376,415 \$43,109,951
9 - West 9 - West	Pioneers Medical Center Rangely District Hospital Southwest Health System, Inc. St. Vincent General Hospital District Delta County Memorial Hospital Mercy Regional Medical Center Montrose Memorial Hospital St. Anthony Summit Medical Center UCHealth Yampa Valley Medical Center		Small Small Small Medium Medium Medium Medium	25 25 49 82 75 35 39	CAH CAH Rural Rural Rural Rural Rural	\$3,566,160 \$23,966,368 \$44,928,055 \$13,400,203	\$2,219,503 \$32,084,803 \$73,090,133 \$19,665,034	\$2,404,335 \$32,571,612 \$87,458,016 \$26,893,662	\$2,623,894 \$2,695,073 \$38,624,637 \$106,298,334 \$29,962,626	\$1,842,055 \$3,235,192 \$38,009,328 \$119,716,194 \$33,610,288 \$15,073,720	\$36,403,825 \$128,642,382 \$56,376,415 \$43,109,951 \$20,524,085
9 - West 9 - West	Pioneers Medical Center Rangely District Hospital Southwest Health System, Inc. St. Vincent General Hospital District Delta County Memorial Hospital Mercy Regional Medical Center Montrose Memorial Hospital St. Anthony Summit Medical Center	Centura Health CHI	Small Small Small Medium Medium Medium	25 25 49 82 75 35	CAH CAH Rural Rural Rural Rural	\$3,566,160 \$23,966,368 \$44,928,055	\$2,219,503 \$32,084,803 \$73,090,133	\$2,404,335 \$32,571,612 \$87,458,016	\$2,623,894 \$2,695,073 \$38,624,637 \$106,298,334	\$1,842,055 \$3,235,192 \$38,009,328 \$119,716,194 \$33,610,288	\$36,403,825 \$128,642,382 \$56,376,415 \$43,109,951

## Total Charges Medicare

DOI	Hospital	System	Size	Beds		2014	2015	2016	2017	2018	2019
- Boulder	Avista Adventist Hospital	Centura Health Adventist	Large	114	Urban	\$83,271,103	\$93,146,939	\$105,180,586	\$111,215,986	\$146,400,202	\$214,230,250
- Boulder	Boulder Community Health	661 H. H.	Large	167	Urban	\$431,372,952	\$518,153,363	\$564,212,868	\$649,365,217	\$668,462,850	\$738,192,134
1 - Boulder 1 - Boulder	Good Samaritan Medical Center Longmont United Hospital	SCL Health Centura Health CHI	Large Large	234 186	Urban Urban	\$530,326,277	\$557,544,966	\$610,389,188	\$668,640,294 \$197,452,486	\$694,206,143 \$284,207,609	\$717,355,306 \$285,430,045
Fotal				701		\$1,044,970,332	\$1,168,845,268	\$1,279,782,642	\$1,626,673,983	\$1,793,276,804	\$1,955,207,735
2 - Colorado Springs	Children's Hospital Colorado Springs UCHealth Grandview Hospital	Children's Hospital CO UCHealth	Large Small	99 22		Opened 5/28/2019 Opened 1/1/2017				\$22,088,737	\$101,161 \$48,274,734
2 - Colorado Springs 2 - Colorado Springs	UCHealth Pikes Peak Regional Hospital	UCHealth	Small	15	CAH	opened 1/1/2017				\$5,012,102	\$22,731,161
2 - Colorado Springs	Penrose-St. Francis Health Services	Centura Health CHI	Large	522	Urban	\$926,237,733	\$1,041,390,310	\$1,115,569,743	\$1,243,447,083	\$1,475,977,213	\$1,688,232,159
2 - Colorado Springs Total	UCHealth Memorial Hospital Central	UCHealth	Large	553 1112	Urban	\$749,196,216 \$1,675,433,949	\$788,470,439 \$1,829,860,749	\$911,069,129 \$2,026,638,871	\$1,060,168,165 \$2,303,615,248	\$1,291,024,151 \$2,794,102,203	\$1,479,981,558 \$3,239,219,612
3 - Denver	UCHealth Broomfield Hospital	UCHealth	Medium	40	Urban	Opened 9/1/2016	\$1,027,000,747	\$2,020,030,071	\$2,505,015,240	\$18,744,699	\$17,543,363
3 - Denver	Castle Rock Adventist Hospital	Centura Health Adventist	Medium	55	Urban	\$64,580,309	\$89,699,487	\$94,724,315	\$128,344,926	\$151,320,214	\$167,724,152
3 - Denver 3 - Denver	National Jewish Health OrthoColorado Hospital	Centura Health CHI	Medium Medium	46 48	Urban Urban	\$55,100,332 \$93,808,004	\$62,078,046 \$103,228,294	\$86,449,830 \$145,042,771	\$98,485,859 \$163,267,167	\$107,318,428 \$180,594,864	\$120,901,842 \$195,842,260
3 - Denver	Children's Hospital Colorado	Children's Hospital CO	Large	465	Urban	\$11,119,303	\$13,618,048	\$15,542,505	\$6,791,071	\$10,371,909	\$8,749,941
3 - Denver	Denver Health Medical Center	Contrary Unable Advantiat	Large	555	Urban	\$237,788,171	\$278,360,645	\$260,964,522	\$288,792,284	\$334,322,356	\$550,657,400
3 - Denver 3 - Denver	Littleton Adventist Hospital Lutheran Medical Center	Centura Health Adventist SCL Health	Large Large	231 362	Urban Urban	\$465,529,559 \$588,437,491	\$511,442,720 \$627,039,080	\$554,588,276 \$719,078,845	\$591,887,775 \$801,074,968	\$653,272,052 \$793,744,426	\$701,841,873 \$901,314,158
3 - Denver	North Suburban Medical Center	HealthONE	Large	157	Urban	Charges by system	until 2019				\$553,898,000
3 - Denver 3 - Denver	Parker Adventist Hospital	Centura Health Adventist SCL Health	Large	170 98	Urban Urban	\$251,576,435 \$87,170,606	\$305,471,548 \$81,509,717	\$358,124,158 \$103,287,727	\$405,946,351 \$110,666,067	\$460,714,939 \$122,954,409	\$484,694,577 \$119,048,902
3 - Denver	Platte Valley Medical Center Porter Adventist Hospital	Centura Health Adventist	Large Large	368	Urban	\$543,022,606	\$602,652,855	\$648,990,041	\$680,971,913	\$678,607,683	\$667,056,535
3 - Denver	Presbyterian/St. Luke's Medical Center	HealthONE	Large	680		Charges by system	until 2019				\$854,871,000
3 - Denver 3 - Denver	Rose Medical Center Sky Ridge Medical Center	HealthONE HealthONE	Large	402 284		Charges by system Charges by system					\$910,636,000 \$1,612,628,000
3 - Denver	St. Anthony Hospital	Centura Health CHI	Large Large	237	Urban	\$649,992,195	\$709,777,073	\$746,373,084	\$797,008,523	\$816,360,495	\$921,799,860
3 - Denver	St. Anthony North Health Campus	Centura Health CHI	Large	100	Urban	\$258,794,708	\$244,582,568	\$242,851,336	\$261,151,062	\$305,035,333	\$369,875,770
3 - Denver 3 - Denver	St. Joseph Hospital Swedish Medical Center	SCL Health HealthONE	Large Large	400 408	Urban	\$763,602,699 Charges by system	\$821,689,013 until 2019	\$912,147,059	\$995,854,852	\$1,043,954,735	\$1,156,741,202 \$2,029,725,000
3 - Denver	The Medical Center of Aurora	HealthONE	Large	346		Charges by system					\$1,349,363,000
3 - Denver	UCHealth University of Colorado Hospital	UCHealth	Large	699	Urban	\$1,538,303,514	\$1,758,730,207	\$2,021,273,244	\$2,328,381,516	\$2,833,240,394	\$3,278,754,696
3 - Denver Total	HealthONE System (Charges by system until 2019	) HealthONE	_	2277 6238	_	\$4,093,398,000 \$9,702,223,933	\$4,621,931,000 \$10,831,810,301	\$5,211,607,000 \$12,121,044,712	\$6,056,447,000 \$13,715,071,333	\$6,952,156,000 \$15,462,712,935	\$7,311,121,000 \$16,975,012,626
4 - Ft, Collins	Banner Fort Collins Medical Center	Banner Health	Small	23	Urban	Opened 4/3/2015	\$10,051,010,501	\$25,402,905	\$34,148,768	\$40,337,616	\$37,190,231
4 - Ft. Collins	Estes Park Health	5 U W	Small	25	CAH	\$27,680,709	\$29,518,272	\$31,619,860	\$37,659,690	\$44,057,339	\$48,962,377
4 - Ft. Collins 4 - Ft. Collins	McKee Medical Center UCHealth Medical Center of the Rockies	Banner Health UCHealth	Large Large	115 174	Urban Urban	\$183,120,967 \$425,890,524	\$199,732,147 \$475,089,996	\$173,878,276 \$533,978,582	\$203,656,218 \$631,204,429	\$224,579,420 \$716,315,643	\$188,782,394 \$850,836,043
4 - Ft. Collins	UCHealth Poudre Valley Hospital	UCHealth	Large	255	Urban	\$453,870,745	\$510,550,690	\$575,563,803	\$725,635,124	\$790,715,255	\$877,743,138
Total	Colore de Convers Handlad and Madical Contar		Gradil	592	CALL	\$1,090,562,945	\$1,214,891,106	\$1,340,443,426	\$1,632,304,230	\$1,816,005,273	\$2,003,514,183
5 - Grand Junction 5 - Grand Junction	Colorado Canyons Hospital and Medical Center Community Hospital		Small Medium	25 44	CAH Urban			\$29,834,951	\$34,070,455	\$34,565,473	\$45,976,685 \$229,526,910
5 - Grand Junction	St. Mary's Hospital & Medical Center, Inc.	SCL Health	Large	346	Urban	\$413,492,391	\$456,705,861	\$479,614,602	\$533,610,018	\$584,459,586	\$616,110,931
Total	UCUselah Lenge Desk Useritet	UCUselah	Madium	415	Universit	\$413,492,391	\$456,705,861	\$509,449,553	\$567,680,473	\$619,025,059	\$891,614,526
6 - Greeley 6 - Greeley	UCHealth Longs Peak Hospital North Colorado Medical Center	UCHealth Banner Health	Medium Large	51 378	Urban Urban	Opened 8/31/2017 \$654,595,145	\$620,079,483	\$713,173,825	\$748,764,591	\$75,161,571 \$781,584,097	\$148,915,569 \$515,962,241
Total				479		\$654,595,145	\$620,079,483	\$713,173,825	\$748,764,591	\$856,745,669	\$664,877,810
7 - Pueblo 7 - Pueblo	Parkview Medical Center St. Mary-Corwin Medical Center	Centura Health CHI	Large Large	350 408	Urban Urban	\$502,043,684 \$336,186,553	\$521,537,865 \$354,114,670	\$599,873,205 \$401,677,451	\$651,168,018 \$436,045,824	\$698,284,260 \$429,238,229	\$1,195,902,122 \$331,005,932
Total	St. Mary corwin medical center	centara ricatar em	Large	758	orbair	\$838,230,237	\$875,652,535	\$1,001,550,656	\$1,087,213,842	\$1,127,522,489	\$1,526,908,054
8 - East	Arkansas Valley Regional Medical Center	8 U U	Medium	55	CAH	\$34,205,423	\$30,675,066	\$36,374,610	\$36,347,823	\$35,566,132	\$34,132,805
8 - East 8 - East	East Morgan County Hospital Haxtun Hospital District	Banner Health	Small Small	25 25	CAH CAH	\$26,162,638	\$31,331,057 \$4,100,331	\$26,816,183 \$3,579,716	\$29,325,215 \$4,054,840	\$27,376,634 \$4,469,377	\$25,516,987
8 - East	Heart of the Rockies Regional Medical Center		Small	25	CAH	\$36,716,527	\$42,031,424	\$48,926,926	\$70,294,782	\$85,965,591	\$88,976,181
8 - East 8 - East	Keefe Memorial Health Service District		Small	25	CAH*	CT 24E 429	67 600 739	\$7.014 EE4	\$7,040,109	CT 43E 304	\$3,593,482
8 - East	Kit Carson County Health Service District Lincoln Community Hospital		Small Small	19 15	CAH* CAH*	\$7,245,628	\$7,690,728	\$7,916,554	\$7,040,109	\$7,425,386	\$12,144,050
8 - East	Melissa Memorial Hospital		Small	15	CAH	\$6,394,722	\$6,620,076	\$6,851,781		\$14,217,747	\$12,891,243
8 - East 8 - East	Mt. San Rafael Hospital Prowers Medical Center		Small Small	25 25	CAH* CAH	\$24,970,511	\$26,023,383	\$25,378,075	\$28,540,688	\$30,712,501	\$30,994,133 \$19,813,882
8 - East	Rio Grande Hospital		Small	17	CAH	\$12,616,870	\$13,094,904	\$14,937,663	\$14,901,195	\$18,350,379	\$18,844,884
8 - East	San Luis Valley Health Conejos County Hospital	San Luis Valley	Small	17	CAH	\$5,616,523	\$6,628,547	\$6,252,607	\$6,623,978	\$7,556,509	\$8,703,346
8 - East 8 - East	Sedgwick County Health Center Southeast Colorado Hospital District		Small Small	15 23	CAH* CAH*	\$5,876,470 \$10,865,083	\$5,964,348 \$11,400,519	\$5,998,218 \$12,606,693	\$6,488,622 \$11,355,766	\$7,154,096 \$12,945,139	\$8,302,396 \$11,232,880
8 - East	Spanish Peaks Regional Health Center		Small	20	CAH*	\$10,000,000	\$11,100,517		\$11,361,199	\$11,944,887	\$12,031,921
8 - East	St. Thomas More Hospital	Centura Health CHI	Small	25	CAH	\$61,850,237	\$67,706,245	\$78,913,185	\$84,845,025	\$89,089,230	\$95,672,565
8 - East 8 - East	Sterling Regional MedCenter Weisbrod Memorial County Hospital	Banner Health	Small Small	25 25	Rural CAH*	\$56,007,659 \$2,233,844	\$52,166,151 \$1,934,231	\$55,596,401 \$1,760,131	\$63,213,923 \$2,295,952	\$65,087,762 \$2,061,286	\$56,688,596 \$2,759,318
8 - East	Wray Community District Hospital		Small	16	CAH*	\$6,740,355	\$6,627,374	\$6,792,393	\$9,787,241	\$11,010,748	\$13,000,609
8 - East	Yuma District Hospital		Small	15	CAH*	644.043 733	649 (04 5/0	(E1 (42 OFT	(E) F // 0/ ·	(E) 070 72 (	640 774 444
8 - East 8 - East	Colorado Plains Medical Center San Luis Valley Health Regional Medical Center	San Luis Vallev	Medium Medium	50 49	Rural Rural	\$44,963,720 \$45,667,543	\$48,691,568 \$53,944,633	\$51,612,957 \$59,072,069	\$53,546,864 \$68,099,947	\$52,070,734 \$76,077,889	\$49,776,664 \$82,870,367
Total		-,		551		\$388,133,755	\$416,630,585	\$449,386,162	\$508,123,170	\$559,082,027	\$587,946,309
9 - West 9 - West	Animas Surgical Hospital Aspen Valley Hospital		Small Small	12 25	Rural CAH						\$55,053,232 \$45,129,743
9 - West	Grand River Hospital District		Small	25	CAH	\$21,358,391	\$23,650,621	\$26,744,409	\$33,855,669	\$34,232,824	\$38,934,787
9 - West	Gunnison Valley Health		Small	24	CAH	\$14,317,967	\$15,224,358	\$19,358,511	\$22,747,666	\$31,825,273	\$33,129,573
9 - West 9 - West	Memorial Regional Health Middle Park Medical Center - Kremmling		Small Small	25 23	CAH* CAH						
9 - West	Pagosa Springs Medical Center		Small	11	CAH						\$22,886,294
9 - West	Pioneers Medical Center		Medium	40	CAH*	\$5,737,302	\$5,305,716	\$8,171,838	\$8,897,699	\$8,624,348	\$14,043,095
9 - West 9 - West	Rangely District Hospital Southwest Health System, Inc.		Small Small	25 25	CAH* CAH	\$2,635,030	\$3,170,449	\$2,568,888	\$2,447,202	\$2,685,048	
9 - West	St. Vincent General Hospital District		Small	25	CAH	\$4,733,095	\$2,185,815	\$2,379,112	\$2,928,327	\$3,245,128	\$3,382,197
9 - West	Delta County Memorial Hospital	Contura Health CHI	Medium	49	Rural	\$70,713,425	\$75,847,348	\$83,307,989	\$90,537,648	\$103,740,802	\$112,812,580
9 - West	Mercy Regional Medical Center Montrose Memorial Hospital	Centura Health CHI	Medium Medium	82 75	Rural Rural	\$160,622,814	\$196,088,694	\$210,727,081	\$260,138,359	\$303,446,622	\$336,298,581 \$164,618,614
9 - West											
9 - West 9 - West	St. Anthony Summit Medical Center	Centura Health CHI	Medium	35	Rural	\$25,723,509	\$29,762,253	\$36,125,629	\$42,128,402	\$57,412,001	\$57,234,588
9 - West 9 - West	St. Anthony Summit Medical Center UCHealth Yampa Valley Medical Center	Centura Health CHI UCHealth	Medium	39	Rural					\$41,452,437	\$58,795,416
9 - West	St. Anthony Summit Medical Center					\$25,723,509 \$54,617,315 \$85,573,772	\$29,762,253 \$58,763,142 \$119,119,480	\$36,125,629 \$58,577,060 \$143,594,725	\$42,128,402 \$73,187,418 \$156,910,965		

## Total Charges Self Pay

DOI	Hospital	System	Size	Beds		2014	2015	2016	2017	2018	2019
- Boulder	Avista Adventist Hospital	Centura Health Adventist	Large	114	Urban	\$6,602,038	\$4,148,035	\$5,194,461	\$14,217,927	\$17,431,121	\$29,387,337
- Boulder - Boulder	Boulder Community Health Good Samaritan Medical Center	SCL Health	Large Large	167 234	Urban Urban	\$29,220,875 \$16,532,306	\$22,857,440 \$16,949,107	\$25,035,284 \$13,960,344	\$30,309,568 \$17,775,583	\$36,317,789 \$21,440,330	\$30,645,795 \$20,224,063
1 - Boulder	Longmont United Hospital	Centura Health CHI	Large	186	Urban	\$10,552,500	\$10,747,107	\$15,700,544	\$11,870,190	\$12,473,642	\$25,860,300
Total	Childrenia Unemital Calenada Carlosa	Children's User its I CO	1	701	Lister (	\$52,355,219	\$43,954,582	\$44,190,089	\$74,173,267	\$87,662,882	\$106,117,495
2 - Colorado Springs 2 - Colorado Springs	Children's Hospital Colorado Springs UCHealth Grandview Hospital	Children's Hospital CO UCHealth	Large Small	99 22		Opened 5/28/2019 Opened 1/1/2017				\$6,850,766	\$3,658,910 \$5,982,036
2 - Colorado Springs	UCHealth Pikes Peak Regional Hospital	UCHealth	Small	15	CAH					\$399,696	\$1,668,793
	Penrose-St. Francis Health Services UCHealth Memorial Hospital Central	Centura Health CHI UCHealth	Large Large	522 553	Urban Urban	\$43,264,624 \$149,323,288	\$30,290,365 \$68,413,507	\$27,394,302 \$70,932,011	\$44,075,723 \$78,712,576	\$42,059,988 \$100,104,610	\$66,098,197 \$99,288,924
Total	ocheater menorial riospital central	beneatth	Large	1112	orbaii	\$192,587,912	\$98,703,872	\$98,326,313	\$122,788,299	\$149,415,060	\$173,037,950
3 - Denver	UCHealth Broomfield Hospital	UCHealth	Medium	40		Opened 9/1/2016				\$12,945,065	\$5,971,561
3 - Denver 3 - Denver	Castle Rock Adventist Hospital National Jewish Health	Centura Health Adventist	Medium Medium	55 46	Urban Urban	\$7,841,912 \$581,474	\$5,557,222 \$576,255	\$5,617,894 \$748,847	\$12,260,995 \$923,740	\$16,506,462 \$820,854	\$22,615,698 \$875,393
3 - Denver	OrthoColorado Hospital	Centura Health CHI	Medium	48	Urban	\$861,893	\$398,716	\$1,134,270	\$967,065	\$1,824,292	\$1,955,993
3 - Denver	Children's Hospital Colorado	Children's Hospital CO	Large	465	Urban	\$13,227,002	\$13,138,774	\$12,595,336	\$20,418,963	\$20,846,367	\$23,736,614
3 - Denver 3 - Denver	Denver Health Medical Center Littleton Adventist Hospital	Centura Health Adventist	Large Large	555 231	Urban Urban	\$146,143,054 \$25,150,727	\$149,101,401 \$16,420,545	\$167,491,697 \$14,845,247	\$158,193,199 \$20,366,623	\$167,676,634 \$17,760,114	\$308,859,941 \$41,260,173
3 - Denver	Lutheran Medical Center	SCL Health	Large	362	Urban	\$56,072,590	\$38,646,568	\$36,346,866	\$35,812,039	\$49,239,635	\$53,384,295
3 - Denver 3 - Denver	North Suburban Medical Center Parker Adventist Hospital	HealthONE Centura Health Adventist	Large Large	157 170	Urban ( Urban	2harges by system \$28,370,812	until 2019 \$22,308,894	\$20,752,513	\$25,316,557	\$27,184,421	\$134,776,000 \$39,200,021
3 - Denver	Platte Valley Medical Center	SCL Health	Large	98	Urban	\$17,164,097	\$14,653,235	\$15,992,786	\$18,696,372	\$16,878,673	\$19,492,284
3 - Denver	Porter Adventist Hospital	Centura Health Adventist	Large	368	Urban	\$24,785,946	\$14,766,541	\$13,547,020	\$19,106,346	\$19,847,708	\$39,298,235
3 - Denver 3 - Denver	Presbyterian/St. Luke's Medical Center Rose Medical Center	HealthONE HealthONE	Large Large	680 402		Charges by system ( Charges by system (					\$160,322,000 \$141,592,000
3 - Denver	Sky Ridge Medical Center	HealthONE	Large	284		Charges by system i					\$89,368,000
3 - Denver	St. Anthony Hospital	Centura Health CHI	Large	237	Urban	\$61,776,472	\$36,676,130	\$36,825,871	\$47,567,767	\$44,768,726	\$61,241,905
3 - Denver 3 - Denver	St. Anthony North Health Campus St. Joseph Hospital	Centura Health CHI SCL Health	Large Large	100 400	Urban Urban	\$40,381,125 \$105,055,661	\$21,080,419 \$100,485,222	\$20,680,093 \$84,979,565	\$24,996,587 \$100,115,271	\$26,418,161 \$106,719,280	\$43,450,265 \$119,199,392
3 - Denver	Swedish Medical Center	HealthONE	Large	408	Urban (	Charges by system (	until 2019	<i></i> ,,,,,,,,,,,,,,,,,,,,,,,,,,,,,,,,,	÷,	,,,,,,,,,,,,,,,,,,,,,,,,,,,,,,,,,,,	\$151,596,000
3 - Denver	The Medical Center of Aurora	HealthONE	Large	346		Charges by system i		6474 044 070	6109 029 246	\$340.080 E00	\$199,674,000
3 - Denver 3 - Denver	UCHealth University of Colorado Hospital HealthONE System (Charges by system until 2019	UCHealth ) HealthONE	Large	699 2277	Urban	\$312,774,919 \$486,093,000	\$175,632,067 \$557,160,002	\$171,814,828 \$573,825,000	\$198,928,246 \$665,713,000	\$219,089,590 \$786,043,000	\$202,833,691 \$877,328,000
Total				6238		\$1,326,280,683	\$1,166,601,991	\$1,177,197,833	\$1,349,382,770	\$1,534,568,983	\$1,861,176,649
4 - Ft. Collins 4 - Ft. Collins	Banner Fort Collins Medical Center Estes Park Health	Banner Health	Small Small	23 25	Urban ( CAH	Opened 4/3/2015 \$1,508,286	\$1,218,413	\$1,120,824 \$1,746,023	\$757,944 \$1,809,860	\$1,608,825 \$3,230,103	\$2,326,363 \$3,335,856
4 - Ft, Collins	McKee Medical Center	Banner Health	Large	115	Urban	\$10,736,908	\$3,714,807	\$3,687,204	\$6,008,760	\$2,874,345	\$10,214,430
4 - Ft. Collins	UCHealth Medical Center of the Rockies	UCHealth	Large	174	Urban	\$49,309,875	\$28,620,535	\$30,021,588	\$28,699,137	\$37,087,369	\$35,620,297
4 - Ft. Collins Total	UCHealth Poudre Valley Hospital	UCHealth	Large	255 592	Urban	\$56,961,651 \$118,516,721	\$32,151,466 \$65,705,221	\$30,630,141 \$67,205,780	\$32,643,168 \$69,918,870	\$36,930,275 \$81,730,918	\$35,159,082 \$86,656,028
5 - Grand Junction	Colorado Canyons Hospital and Medical Center		Small	25	CAH	<i>•••••••••••••••••••••••••••••••••••••</i>	<i>,</i>	\$1,247,610	\$1,120,000	\$2,540,515	\$2,259,165
5 - Grand Junction	Community Hospital	CCI Health	Medium	44	Urban	\$31,299,216	621 660 257	\$37,088,748	620 774 257	\$42,637,155	\$10,452,449
5 - Grand Junction Total	St. Mary's Hospital & Medical Center, Inc.	SCL Health	Large	346 415	Urban	\$31,299,216	\$31,660,257 \$31,660,257	\$38,336,358	\$38,774,257 \$39,894,257	\$45,177,670	\$37,715,347 \$50,426,961
6 - Greeley	UCHealth Longs Peak Hospital	UCHealth	Medium	51		Opened 8/31/2017				\$8,529,145	\$13,335,362
6 - Greeley Total	North Colorado Medical Center	Banner Health	Large	378 479	Urban	\$91,969,584 \$91,969,584	\$65,243,666 \$65,243,666	\$13,341,368 \$13,341,368	\$9,108,942 \$9,108,942	\$12,770,217 \$21,299,362	\$44,243,869 \$57,579,231
7 - Pueblo	Parkview Medical Center		Large	350	Urban	\$30,952,420	\$18,757,466	\$19,464,920	\$22,220,425	\$27,956,806	\$32,052,625
7 - Pueblo	St. Mary-Corwin Medical Center	Centura Health CHI	Large	408	Urban	\$8,666,465	\$4,875,038	\$4,390,065	\$7,055,791	\$8,092,930	\$12,276,186
Total 8 - East	Arkansas Valley Regional Medical Center		Medium	758 55	CAH	\$39,618,885 \$5,929,705	\$23,632,504 \$2,556,162	\$23,854,985 \$2,165,193	\$29,276,216 \$2,037,876	\$36,049,736 \$2,558,833	\$44,328,811 \$4,153,549
8 - East	East Morgan County Hospital	Banner Health	Small	25	CAH	\$978,167	\$925,511	\$1,298,617	\$1,543,799	\$1,778,012	\$2,006,600
8 - East 8 - East	Haxtun Hospital District Heart of the Rockies Regional Medical Center		Small Small	25 25	CAH CAH	\$3,110,312	\$737,496 \$3,025,531	\$979,340 \$3,591,686	\$777,645 \$3,535,707	\$965,364 \$4,576,038	\$5,301,489
8 - East	Keefe Memorial Health Service District		Small	25	CAH*	\$5,110,512	\$5,025,551	\$5,571,000	\$5,555,767	Ş4,570,050	\$287,243
8 - East	Kit Carson County Health Service District		Small	19	CAH*	\$936,188	\$1,076,587	\$955,436	\$1,274,091	\$947,696	
8 - East 8 - East	Lincoln Community Hospital Melissa Memorial Hospital		Small Small	15 15	CAH* CAH	\$606,780	\$464,436	\$322,818		\$507,300	\$1,580,912 \$465,252
8 - East	Mt. San Rafael Hospital		Small	25	CAH*	\$3,400,716	\$2,827,342	\$3,202,919	\$2,971,476	\$3,859,007	\$2,039,268
8 - East 8 - East	Prowers Medical Center Rio Grande Hospital		Small Small	25 17	CAH CAH	\$1,560,508	\$1,479,247	\$1,543,156	\$1,660,280	\$1,708,169	\$2,529,229 \$1,736,987
8 - East	San Luis Valley Health Conejos County Hospital	San Luis Valley	Small	17	CAH	\$1,093,416	\$669,988	\$450,292	\$402,386	\$806,416	\$828,680
8 - East	Sedgwick County Health Center		Small	15	CAH*	\$1,751,830	\$1,794,809	\$1,599,603	\$1,667,859	\$1,819,737	\$2,322,202
8 - East 8 - East	Southeast Colorado Hospital District Spanish Peaks Regional Health Center		Small Small	23 20	CAH* CAH*	\$980,568	\$589,055	\$397,661	\$367,984 \$460,156	\$568,819 \$626,487	\$1,890,543 \$572,271
8 - East	St. Thomas More Hospital	Centura Health CHI	Small	25	CAH	\$3,978,444	\$2,916,811	\$2,650,011	\$3,577,760	\$3,697,009	\$5,778,193
8 - East	Sterling Regional MedCenter	Banner Health	Small	25	Rural CAH*	\$2,439,694	\$2,254,800	\$1,474,024	\$1,496,338	\$2,074,033	\$2,737,289
8 - East 8 - East	Weisbrod Memorial County Hospital Wray Community District Hospital		Small Small	25 16	CAH <sup>*</sup>	\$497,806 \$786,494	\$440,557 \$549,875	\$472,511 \$698,015	\$503,901 \$640,721	\$520,027 \$659,052	\$553,569 \$744,452
8 - East	Yuma District Hospital		Small	15	CAH*						
8 - East 8 - East	Colorado Plains Medical Center San Luis Valley Health Regional Medical Center	San Luis Valley	Medium	50 49	Rural	\$10,026,042 \$10,026,231	\$8,688,643 \$5,377,475	\$10,326,901	\$9,508,499	\$9,269,138 \$9,778,900	\$5,477,787 \$7,929,582
Total	san cois rattey nearth regional medical Center	Sur Luis faucy	Medium	551	Rural	\$48,102,901	\$36,374,325	\$38,661,172	\$38,614,395	\$46,720,035	\$48,935,097
9 - West	Animas Surgical Hospital		Small	12	Rural						\$8,749,507
9 - West 9 - West	Aspen Valley Hospital Grand River Hospital District		Small Small	25 25	CAH CAH	\$8,084,963	\$7,063,090	\$7,179,886	\$7,914,043	\$8,491,695	\$5,701,530 \$7,374,908
9 - West	Gunnison Valley Health		Small	24	CAH	\$1,944,172	\$2,443,520	\$1,966,878	\$2,912,919	\$3,455,865	\$5,468,256
9 - West 9 - West	Memorial Regional Health Middle Park Medical Center - Kremmling		Small Small	25 23	CAH* CAH						
9 - West	Pagosa Springs Medical Center		Small	11	CAH						\$2,809,930
9 - West	Pioneers Medical Center		Medium	40	CAH*	\$643,146	\$6,494,616	\$9,433,176	\$7,968,557	\$846,571	\$587,291
9 - West 9 - West	Rangely District Hospital Southwest Health System, Inc.		Small Small	25 25	CAH* CAH	\$334,047	\$382,016	\$682,307	\$685,693	\$757,568	
9 - West	St. Vincent General Hospital District		Small	25	CAH	\$2,152,516	\$1,323,438	\$1,434,310	\$1,733,377	\$1,079,432	\$841,469
9 - West	Delta County Memorial Hospital	Conturn Health CIU	Medium	49	Rural	\$3,830,980	\$3,820,855	\$3,652,118	\$4,248,143	\$4,362,484	\$5,187,073
0 West	Mercy Regional Medical Center	Centura Health CHI	Medium Medium	82 75	Rural Rural	\$10,128,323	\$6,857,095	\$6,971,575	\$13,074,095	\$9,277,242	\$15,889,095 \$8,030,745
9 - West 9 - West	Montrose Memorial Hospital										
9 - West 9 - West	St. Anthony Summit Medical Center	Centura Health CHI	Medium	35	Rural	\$8,344,218	\$7,178,218	\$7,096,711	\$12,501,750	\$13,678,351	\$21,642,055
9 - West 9 - West 9 - West	St. Anthony Summit Medical Center UCHealth Yampa Valley Medical Center	Centura Health CHI UCHealth	Medium Medium	35 39	Rural Rural					\$4,817,277	\$4,364,265
9 - West 9 - West	St. Anthony Summit Medical Center		Medium	35	Rural	\$8,344,218 \$14,669,385 \$9,834,647	\$7,178,218 \$12,575,268 \$10,185,817	\$7,096,711 \$12,167,400 \$12,390,673	\$12,501,750 \$12,221,233 \$11,634,678		

Total	Charges	Total

DOI	Hospital	System		Beds		2014	2015	2016	2017	2018	2019
- Boulder	Avista Adventist Hospital	Centura Health Adventist		114	Urban	\$319,821,717	\$340,438,823	\$383,457,587	\$403,491,521	\$484,882,304	\$625,015,46
- Boulder - Boulder	Boulder Community Health Good Samaritan Medical Center	SCL Health	Large Large	167 234	Urban Urban	\$1,128,426,649 \$1,184,413,576	\$1,253,982,704 \$1,252,386,648	\$1,402,741,958 \$1,337,348,020	\$1,527,213,594 \$1,455,246,713	\$1,583,646,441 \$1,491,696,083	\$1,687,959,42 \$1,474,869,44
- Boulder	Longmont United Hospital	Centura Health CHI	Large	186	Urban	\$1,101,115,570	\$1,252,500,010	\$578,662,153	\$640,358,356	\$635,260,370	\$640,938,42
otal				701		\$2,632,661,942	\$2,846,808,175	\$3,702,209,718	\$4,026,310,185	\$4,195,485,198	\$4,428,782,79
- Colorado Springs		Children's Hospital CO	Large	99		Opened 5/28/2019				C105 000 701	\$276,463,91
- Colorado Springs - Colorado Springs	UCHealth Grandview Hospital UCHealth Pikes Peak Regional Hospital	UCHealth UCHealth	Small Small	22 15	CAH	Opened 1/1/2017				\$125,898,781 \$11,218,588	\$150,909,27 \$49,597,58
2 - Colorado Springs		Centura Health CHI	Large	522	Urban	\$2,018,391,988	\$2,280,402,729	\$2,487,917,748	\$2,754,468,195	\$3,085,541,388	\$3,463,257,87
	UCHealth Memorial Hospital Central	UCHealth	Large	553	Urban	\$2,047,467,633	\$2,187,854,938	\$2,607,154,642	\$3,051,971,728	\$3,658,383,769	\$4,079,634,76
Total				1112		\$4,065,859,621	\$4,468,257,667	\$5,095,072,390	\$5,806,439,923	\$6,881,042,526	\$7,743,399,50
8 - Denver 8 - Denver	UCHealth Broomfield Hospital Castle Rock Adventist Hospital	UCHealth Centura Health Adventist	Medium Medium	40 55	Urban Urban	Opened 9/1/2016 \$201,958,512	\$273,153,417	\$298,154,395	\$376,625,398	\$146,491,651 \$453,070,222	\$88,157,83 \$501,413,30
3 - Denver	National Jewish Health	Centura meaturi Adventist	Medium	46	Urban	\$145,299,706	\$161,894,748	\$219,803,939	\$230,239,322	\$237,858,324	\$254,723,75
- Denver	OrthoColorado Hospital	Centura Health CHI	Medium	48	Urban	\$206,948,936	\$236,015,852	\$310,018,755	\$322,052,730	\$356,330,563	\$372,379,03
8 - Denver	Children's Hospital Colorado	Children's Hospital CO	Large	465	Urban	\$2,177,945,044	\$2,227,178,563	\$2,289,318,626	\$2,506,512,977	\$2,827,003,615	\$3,004,329,29
- Denver	Denver Health Medical Center		Large	555	Urban	\$1,878,875,785	\$2,058,906,272	\$2,113,879,042	\$2,282,875,125	\$2,423,198,236	\$2,668,611,24
- Denver	Littleton Adventist Hospital Lutheran Medical Center	Centura Health Adventist	Large	231	Urban	\$1,088,237,918 \$1,315,760,591	\$1,157,788,664	\$1,218,937,634	\$1,292,346,831 \$1,714,484,500	\$1,384,605,822	\$1,492,776,22
8 - Denver 8 - Denver	North Suburban Medical Center	SCL Health HealthONE	Large Large	362 157	Urban Urban	Charges by system	\$1,369,368,564 until 2019	\$1,550,494,476	\$1,714,404,500	\$1,766,450,410	\$1,812,325,14 \$1,814,526,00
8 - Denver	Parker Adventist Hospital	Centura Health Adventist	Large	170	Urban	\$789,201,481	\$934,038,779	\$1,066,073,532	\$1,135,305,596	\$1,238,608,738	\$1,299,144,12
- Denver	Platte Valley Medical Center	SCL Health	Large	98	Urban	\$263,531,562	\$255,531,040	\$296,287,657	\$331,141,208	\$348,420,303	\$373,933,70
- Denver	Porter Adventist Hospital	Centura Health Adventist	Large	368	Urban	\$1,161,980,435	\$1,336,669,955	\$1,365,036,820	\$1,408,850,838	\$1,418,000,282	\$1,405,565,20
- Denver	Presbyterian/St. Luke's Medical Center	HealthONE	Large	680		Charges by system					\$3,550,513,00
- Denver - Denver	Rose Medical Center Sky Ridge Medical Center	HealthONE HealthONE	Large Large	402 284		Charges by system Charges by system					\$2,400,168,00 \$3,756,462,00
- Denver	St. Anthony Hospital	Centura Health CHI	Large	237	Urban	\$1,567,043,281	\$1,737,952,615	\$1,839,044,182	\$1,896,059,640	\$1,889,690,082	\$1,999,068,66
- Denver	St. Anthony North Health Campus	Centura Health CHI	Large	100	Urban	\$616,788,909	\$607,536,033	\$657,644,176	\$691,875,239	\$779,237,632	\$946,286,50
- Denver	St. Joseph Hospital	SCL Health	Large	400	Urban	\$1,893,332,127	\$2,060,242,353	\$2,222,748,651	\$2,460,666,697	\$2,515,305,192	\$2,721,733,51
- Denver	Swedish Medical Center	HealthONE	Large	408		Charges by system					\$4,764,992,00
- Denver	The Medical Center of Aurora	HealthONE	Large	346		Charges by system		CE 011 705 /00	64 440 542 0.11	67 034 574 310	\$3,220,604,00
- Denver	UCHealth University of Colorado Hospital HealthONE System (Charges by system until 2019	UCHealth HealthONE	Large	699 2277	Urban	\$4,504,008,608 \$12,167,444,000	\$5,129,785,441 \$13,601,962,004	\$5,811,795,699 \$15,465,377,000	\$6,610,543,946 \$17,406,228,000	\$7,834,571,348 \$19,623,101,000	\$8,959,463,80 \$19,507,265,00
Total	incurrent of the system (charges by system ultit 2019	, neattrione		6238		\$29,978,356,896	\$33,148,024,299	\$36,724,614,583	\$40,665,808,046	\$45,241,943,420	\$47,411,837,56
- Ft. Collins	Banner Fort Collins Medical Center	Banner Health	Small	23	Urban	Opened 4/3/2015	,,	\$71,774,105	\$83,195,834	\$95,105,801	\$108,728,08
- Ft. Collins	Estes Park Health		Small	25	CAH	\$53,213,419	\$60,925,781	\$62,718,134	\$71,244,906	\$90,001,168	\$91,195,53
- Ft. Collins	McKee Medical Center	Banner Health	Large	115	Urban	\$348,476,247	\$363,004,207	\$361,343,711	\$371,913,135	\$382,255,428	\$401,904,55
- Ft. Collins	UCHealth Medical Center of the Rockies	UCHealth	Large	174	Urban	\$869,554,461	\$997,281,519	\$1,093,317,550	\$1,240,804,026	\$1,424,626,583	\$1,632,957,03
I - Ft. Collins Total	UCHealth Poudre Valley Hospital	UCHealth	Large	255 592	Urban	\$1,053,658,386 \$2,324,902,513	\$1,173,930,030 \$2,595,141,537	\$1,304,984,712 \$2,894,138,212	\$1,573,342,917 \$3,340,500,818	\$1,705,651,321 \$3,697,640,301	\$1,837,750,08 \$4,072,535,29
6 - Grand Junction	Colorado Canyons Hospital and Medical Center		Small	25	CAH	\$2,324,702,313	\$66,439,529	\$68,506,085	\$75,885,538	\$82,575,498	\$106,376,77
- Grand Junction	Community Hospital		Medium	44	Urban		<b>***</b> ,, <b>*</b>	+,	,	<b>+-</b> -,,,	\$535,454,70
5 - Grand Junction	St. Mary's Hospital & Medical Center, Inc.	SCL Health	Large	346	Urban	\$1,023,956,931	\$1,066,596,801	\$1,119,850,092	\$1,202,409,737	\$1,267,746,939	\$1,320,127,07
Total				415		\$1,023,956,931	\$1,133,036,330	\$1,188,356,177	\$1,278,295,275	\$1,350,322,437	\$1,961,958,55
6 - Greeley	UCHealth Longs Peak Hospital	UCHealth Designed Line lab	Medium	51		Opened 8/31/2017	64 007 444 700	64 052 024 570	64 404 255 454	\$206,001,667	\$385,221,55
6 - Greeley Fotal	North Colorado Medical Center	Banner Health	Large	378 479	Urban	\$966,593,802 \$966,593,802	\$1,007,141,780 \$1,007,141,780	\$1,053,924,570 \$1,053,924,570	\$1,106,255,656 \$1,106,255,656	\$1,129,073,114 \$1,335,074,781	\$1,158,933,05 \$1,544,154,61
7 - Pueblo	Parkview Medical Center		Large	350	Urban	\$1,383,685,372	\$1,477,173,824	\$1,711,700,700	\$1,887,459,947	\$2,091,592,831	\$2,276,650,76
7 - Pueblo	St. Mary-Corwin Medical Center	Centura Health CHI	Large	408	Urban	\$710,768,952	\$757,631,004	\$829,523,220	\$887,666,942	\$858,513,104	\$679,774,37
Fotal				758		\$2,094,454,324	\$2,234,804,828	\$2,541,223,920	\$2,775,126,889	\$2,950,105,935	\$2,956,425,14
3 - East	Arkansas Valley Regional Medical Center	<b>a</b>	Medium	55	CAH	\$77,304,194	\$73,930,153	\$84,243,105	\$84,196,160	\$82,421,510	\$83,540,82
3 - East 3 - East	East Morgan County Hospital Haxtun Hospital District	Banner Health	Small Small	25 25	CAH CAH	\$43,851,716	\$46,349,106 \$8,065,804	\$49,154,162 \$8,104,016	\$54,652,472 \$9,706,990	\$59,022,267 \$10,121,474	\$58,297,91
3 - East	Heart of the Rockies Regional Medical Center		Small	25	CAH	\$83,451,110	\$96,459,535	\$111,650,725	\$131,223,787	\$150,798,451	\$163,073,18
3 - East	Keefe Memorial Health Service District		Small	25	CAH*	<i>400,000,000</i>	<i>,</i>	•••••••••••••••••	····	<b></b> ,,,	\$7,419,62
3 - East	Kit Carson County Health Service District		Small	19	CAH*	\$17,219,926	\$17,799,890	\$17,078,746	\$16,108,148	\$16,466,820	
3 - East	Lincoln Community Hospital		Small	15	CAH*						\$28,642,80
3 - East	Melissa Memorial Hospital		Small	15	CAH	\$12,463,192	\$13,450,080	\$14,436,812	C7E 676 4E0	\$24,180,240	\$25,525,98
3 - East 3 - East	Mt. San Rafael Hospital Prowers Medical Center		Small Small	25 25	CAH* CAH	\$61,939,841	\$65,949,832	\$68,052,686	\$75,676,459	\$80,853,023	\$81,660,21 \$49,403,42
3 - East	Rio Grande Hospital		Small	17	CAH	\$24,589,117	\$26,522,389	\$29,291,044	\$31,277,104	\$35,896,524	\$42,376,53
3 - East	San Luis Valley Health Conejos County Hospital	San Luis Valley	Small	17	CAH	\$12,810,553	\$15,375,762	\$13,851,251	\$13,954,372	\$15,859,402	\$17,090,94
3 - East	Sedgwick County Health Center		Small	15	CAH*	\$14,058,382	\$15,078,933	\$14,925,716	\$15,477,526	\$16,236,548	\$18,802,14
- East	Southeast Colorado Hospital District		Small	23	CAH*	\$19,679,442	\$20,620,200	\$21,311,839	\$20,456,090	\$22,441,095	\$23,865,50
- East - East	Spanish Peaks Regional Health Center St. Thomas More Hospital	Centura Health CHI	Small Small	20 25	CAH* CAH	\$140 277 024	\$172,693,921	\$188,684,720	\$19,911,898 \$210,428,016	\$22,383,168 \$216,058,953	\$22,594,20 \$234,537,63
- East	Sterling Regional MedCenter	Banner Health	Small	25	Rural	\$140,277,021 \$90,726,680	\$96,290,655	\$101,135,333	\$113,154,490	\$119,469,067	\$234,537,63 \$120,259,38
- East	Weisbrod Memorial County Hospital		Small	25	CAH*	\$5,020,517	\$4,830,178	\$4,420,535	\$4,878,120	\$5,134,407	\$6,914,93
8 - East	Wray Community District Hospital		Small	16	CAH*	\$15,399,112	\$19,714,225	\$20,965,006	\$27,084,583	\$30,865,432	\$36,187,77
- East	Yuma District Hospital		Small	15	CAH*						
3 - East	Colorado Plains Medical Center	Can Luis Valler	Medium	50	Rural	\$132,312,579	\$136,042,749	\$148,404,999	\$151,083,998	\$147,358,999	\$132,378,42
s - East Total	San Luis Valley Health Regional Medical Center	San Luis valley	Medium	49 551	Rural	\$130,192,382 \$881,295,764	\$152,364,725 \$981,538,137	\$162,171,132 \$1,057,881,827	\$178,016,284 \$1,157,286,497	\$192,353,384 \$1,247,920,764	\$205,730,44 \$1,358,301,90
- West	Animas Surgical Hospital		Small	12	Rural		\$701,550,157		\$1,137,200,497	720,704	\$119,766,69
- West	Aspen Valley Hospital		Small	25	CAH						\$139,410,47
- West	Grand River Hospital District		Small	25	CAH	\$73,593,278	\$80,858,517	\$89,906,697	\$101,786,090	\$104,107,403	\$114,108,10
- West	Gunnison Valley Health		Small	24	CAH	\$49,235,746	\$52,590,107	\$62,872,599	\$69,139,605	\$87,809,605	\$97,201,23
- West - West	Memorial Regional Health		Small	25	CAH*						
- West - West	Middle Park Medical Center - Kremmling Pagosa Springs Medical Center		Small Small	23 11	CAH CAH						\$61,769,25
- West	Pioneers Medical Center		Medium	40	CAH*	\$15,507,610	\$16,608,279	\$24,343,953	\$24,245,770	\$18,736,047	\$30,479,89
9 - West	Rangely District Hospital		Small	25	CAH*	\$7,587,049	\$8,765,885	\$9,001,937	\$8,136,842	\$8,112,804	,,, ., .,
- West	Southwest Health System, Inc.		Small	25	CAH						
- West	St. Vincent General Hospital District		Small	25	CAH	\$14,589,069	\$8,697,819	\$9,593,592	\$11,563,770	\$12,857,350	\$13,989,9
- West	Delta County Memorial Hospital	Conturn Health CIII	Medium	49	Rural	\$137,456,457	\$150,697,587	\$160,048,238	\$176,892,735	\$191,841,739	\$206,652,32
- West - West	Mercy Regional Medical Center Montrose Memorial Hospital	Centura Health CHI	Medium Medium	82	Rural Rural	\$367,634,229	\$443,338,189	\$501,649,958	\$599,741,312	\$691,771,966	\$733,119,89 \$327,760,49
- West	St. Anthony Summit Medical Center	Centura Health CHI	Medium	75 35	Rural Rural	\$134,540,810	\$150,759,184	\$177,855,435	\$213,719,749	\$269,840,434	\$293,822,82
	UCHealth Yampa Valley Medical Center	UCHealth	Medium	39	Rural	2.3.,5-0,010	÷. 50,7 57,104	÷,055,-55	y2.3,717,747	\$121,014,412	\$164,614,46
9 - West					Rural	\$239,718,782	\$241,307,998	\$243,023,162	\$262,215,325		\$329,124,61
- West	Vail Health Hospital		Medium	58	Ruiat					\$291,971,956	
- West - West - West otal	Vail Health Hospital Valley View Hospital		Medium	58 78	Rural	\$311,877,780	\$374,144,502	\$449,313,341 \$1,727,608,911	\$450,366,973 \$1,917,808,171	\$463,047,824 \$2,261,111,540	\$511,464,2

## Total Operating Expense

Total Operat DOI	Hospital	System	Size	Beds		2014	2015	2016	2017	2018	2019
1 - Boulder	Avista Adventist Hospital	Centura Health Adventist	Large	114	Urban	\$89,318,213	\$99,140,906	\$109,943,680	\$112,934,250	\$125,892,375	\$141,439,930
1 - Boulder	Boulder Community Health	661 H. H.	Large	167	Urban	\$243,263,990	\$269,160,898	\$268,748,348	\$291,991,547	\$293,926,840	\$369,352,303
1 - Boulder 1 - Boulder	Good Samaritan Medical Center Longmont United Hospital	SCL Health Centura Health CHI	Large Large	234 186	Urban Urban	\$254,000,706	\$264,940,636	\$266,779,624 \$185,283,777	\$283,169,903 \$193,644,170	\$290,719,902 \$162,850,938	\$272,870,307 \$155,860,153
Total				701		\$586,582,909	\$633,242,440	\$830,755,429	\$881,739,869	\$873,390,055	\$939,522,693
2 - Colorado Springs 2 - Colorado Springs	Children's Hospital Colorado Springs UCHealth Grandview Hospital	Children's Hospital CO UCHealth	Large Small	99 22		Opened 5/28/2019 Opened 1/1/2017				\$25,626,859	\$92,994,098 \$39,142,273
	UCHealth Pikes Peak Regional Hospital	UCHealth	Small	15	CAH	opened 1/1/2017				\$4,104,450	\$23,106,177
2 - Colorado Springs	Penrose-St. Francis Health Services	Centura Health CHI	Large	522	Urban	\$458,162,704	\$511,009,946	\$563,088,060	\$600,727,920	\$624,512,132	\$668,974,844
	UCHealth Memorial Hospital Central	UCHealth	Large	553 1112	Urban	\$597,173,494 \$1,055,336,197	\$589,306,050	\$670,969,314	\$754,444,619	\$863,051,531 \$1,517,294,972	\$847,665,225 \$1,578,888,519
Total 3 - Denver	UCHealth Broomfield Hospital	UCHealth	Medium	40	Urban	Opened 9/1/2016	\$1,100,315,996	\$1,234,057,374	\$1,355,172,539	\$53,763,961	\$45,852,883
3 - Denver	Castle Rock Adventist Hospital	Centura Health Adventist	Medium	55	Urban	\$66,988,620	\$82,739,929	\$83,818,256	\$90,227,412	\$107,955,805	\$116,138,586
3 - Denver 3 - Denver	National Jewish Health OrthoColorado Hospital	Centura Health CHI	Medium Medium	46 48	Urban Urban	\$207,370,000 \$42,451,644	\$220,392,000 \$46,431,679	\$229,079,000 \$56,317,363	\$238,964,000 \$60,275,132	\$247,794,000 \$64,110,123	\$282,844,395 \$65,851,108
3 - Denver	Children's Hospital Colorado	Children's Hospital CO	Large	465	Urban	\$854,464,151	\$932,703,817	\$946,359,350	\$993,186,178	\$1,090,860,123	\$1,160,741,972
3 - Denver	Denver Health Medical Center		Large	555	Urban	\$854,551,275	\$928,049,271	\$1,017,920,803	\$1,070,867,217	\$1,078,403,937	\$1,073,934,329
3 - Denver 3 - Denver	Littleton Adventist Hospital Lutheran Medical Center	Centura Health Adventist SCL Health	Large Large	231 362	Urban Urban	\$237,731,602 \$303,970,886	\$243,773,060 \$313,882,916	\$249,357,097 \$329,474,083	\$268,157,584 \$358,394,569	\$270,532,506 \$363,533,277	\$274,786,354 \$349,672,369
3 - Denver	North Suburban Medical Center	HealthONE	Large	157		Charges by system		\$527,474,005	\$550,574,507	\$505,555,277	\$177,472,000
3 - Denver	Parker Adventist Hospital	Centura Health Adventist	Large	170	Urban	\$172,871,028	\$202,047,367	\$219,236,509	\$246,123,792	\$258,389,827	\$263,857,373
3 - Denver 3 - Denver	Platte Valley Medical Center Porter Adventist Hospital	SCL Health Centura Health Adventist	Large Large	98 368	Urban Urban	\$93,248,713 \$275,517,671	\$101,549,116 \$302,787,796	\$107,132,838 \$308,147,176	\$119,256,259 \$326,717,281	\$112,502,455 \$320,831,582	\$129,887,815 \$318,616,777
3 - Denver	Presbyterian/St. Luke's Medical Center	HealthONE	Large	680		Charges by system		\$500,147,170	\$520,717,201	\$520,051,502	\$475,568,000
3 - Denver	Rose Medical Center	HealthONE	Large	402	Urban (	Charges by system	until 2019				\$281,130,000
3 - Denver 3 - Denver	Sky Ridge Medical Center St. Anthony Hospital	HealthONE Centura Health CHI	Large Large	284 237	Urban ( Urban	Charges by system \$321,587,728	until 2019 \$348,396,028	\$371,992,597	\$387,646,290	\$383,650,623	\$371,010,000 \$391,181,648
3 - Denver	St. Anthony North Health Campus	Centura Health CHI	Large	100	Urban	\$143,261,271	\$150,063,606	\$175,948,847	\$174,723,382	\$176,177,588	\$189,570,461
3 - Denver	St. Joseph Hospital	SCL Health	Large	400	Urban	\$455,496,657	\$481,811,669	\$491,884,038	\$504,770,777	\$521,532,842	\$528,016,703
3 - Denver 3 - Denver	Swedish Medical Center The Medical Center of Aurora	HealthONE HealthONE	Large Large	408 346		Charges by system Charges by system					\$505,246,000 \$367,869,000
3 - Denver	UCHealth University of Colorado Hospital	UCHealth	Large	699	Urban	\$1,037,261,472	\$1,145,611,395	\$1,266,288,327	\$1,426,117,277	\$1,620,359,251	\$1,812,156,860
3 - Denver	HealthONE System (Charges by system until 2019			2277		\$2,000,607,000	\$2,044,961,998	\$2,171,599,000	\$2,294,288,000	\$2,439,334,000	\$2,178,295,000
Total 4 - Ft, Collins	Banner Fort Collins Medical Center	Banner Health	Small	6238 23	Urban	\$7,067,379,719 Opened 4/3/2015	\$7,545,201,647	\$8,024,555,284 \$44,623,930	\$8,561,135,872 \$46,849,778	\$9,113,775,104 \$43,786,529	\$9,216,653,724 \$47,113,028
4 - Ft. Collins	Estes Park Health	banner neatur	Small	25	CAH	\$31,953,412	\$31,458,757	\$34,267,288	\$38,600,027	\$50,600,459	\$52,688,039
4 - Ft. Collins	McKee Medical Center	Banner Health	Large	115	Urban	\$120,086,317	\$126,001,414	\$120,071,678	\$125,238,442	\$117,762,160	\$122,283,504
4 - Ft. Collins 4 - Ft. Collins	UCHealth Medical Center of the Rockies UCHealth Poudre Valley Hospital	UCHealth UCHealth	Large Large	174 255	Urban Urban	\$259,070,499 \$367,317,222	\$283,139,684 \$374,587,866	\$300,912,097 \$414,049,059	\$329,310,525 \$455,095,951	\$365,151,757 \$482,265,937	\$454,985,652 \$539,691,030
Total	ocheatth Foddre Valley Hospital	ocheatth	Large	592	Urban	\$778,427,451	\$815,187,721	\$913,924,052	\$995,094,723	\$1,059,566,843	\$1,216,761,254
5 - Grand Junction	Colorado Canyons Hospital and Medical Center		Small	25	CAH		\$29,015,259	\$32,304,640	\$35,161,472	\$42,080,315	\$46,353,289
5 - Grand Junction 5 - Grand Junction	Community Hospital St. Mary's Hospital & Medical Center, Inc.	SCL Health	Medium Large	44 346	Urban Urban	\$371,544,467	\$359,531,057	\$385,686,098	\$385,351,990	\$403,907,788	\$167,994,988 \$396,467,392
Total	st. mary's nospitat a medical center, me.	See nearen	Luige	415	orbail	\$371,544,467	\$388,546,316	\$417,990,738	\$420,513,462	\$445,988,103	\$610,815,669
6 - Greeley	UCHealth Longs Peak Hospital	UCHealth	Medium	51		Opened 8/31/2017		\$607,237	\$5,865,984	\$78,751,103	\$123,351,279
6 - Greeley Total	North Colorado Medical Center	Banner Health	Large	378 479	Urban	\$323,335,575 \$323,335,575	\$319,864,782 \$319,864,782	\$337,962,309 \$338,569,546	\$347,702,362 \$354,345,709	\$335,529,587 \$416,808,178	\$351,171,235 \$474,522,514
7 - Pueblo	Parkview Medical Center		Large	350	Urban	\$283,962,983	\$299,526,764	\$348,049,316	\$355,791,534	\$379,254,156	\$398,729,751
7 - Pueblo	St. Mary-Corwin Medical Center	Centura Health CHI	Large	408	Urban	\$178,255,627	\$182,291,778	\$186,673,561	\$194,878,880	\$173,853,026	\$138,370,640
Total 8 - East	Arkansas Valley Regional Medical Center		Medium	758	CAH	\$462,218,610 \$32,847,190	\$481,818,542 \$34,590,021	\$534,722,877 \$30,637,710	\$550,670,414 \$30,577,839	\$553,107,182 \$31,337,872	\$537,100,391 \$38,544,213
8 - East	East Morgan County Hospital	Banner Health	Small	25	CAH	\$24,615,564	\$24,967,268	\$27,426,834	\$28,386,205	\$31,439,062	\$32,138,054
8 - East	Haxtun Hospital District		Small	25	CAH		\$7,789,641	\$8,523,969	\$9,256,420	\$9,248,720	
8 - East 8 - East	Heart of the Rockies Regional Medical Center Keefe Memorial Health Service District		Small Small	25 25	CAH CAH*	\$42,460,391	\$48,805,411	\$55,216,000	\$60,123,981	\$67,707,859	\$75,817,764 \$4,073,309
8 - East	Kit Carson County Health Service District		Small	19	CAH*	\$11,948,865	\$12,456,656	\$10,203,728	\$13,242,459	\$12,800,587	\$4,075,507
8 - East	Lincoln Community Hospital		Small	15	CAH*						\$18,984,177
8 - East 8 - East	Melissa Memorial Hospital Mt. San Rafael Hospital		Small Small	15 25	CAH CAH*	\$11,005,808 \$24,134,901	\$11,858,988 \$28,030,678	\$12,712,092 \$27,316,262	\$29,195,876	\$17,153,531 \$32,186,969	\$18,229,389 \$33,947,917
8 - East	Prowers Medical Center		Small	25	CAH	\$24,154,701	\$20,030,070	\$27,510,202	\$27,175,070	\$52,100,707	\$32,509,202
8 - East	Rio Grande Hospital		Small	17	CAH	\$13,475,333	\$14,438,390	\$16,335,838	\$18,083,829	\$18,792,742	\$26,375,356
8 - East 8 - East	San Luis Valley Health Conejos County Hospital Sedgwick County Health Center	San Luis Valley	Small Small	17 15	CAH CAH*	\$9,493,015 \$9,084,552	\$9,924,423 \$9,564,916	\$8,823,720 \$9,721,418	\$9,313,920 \$9,970,996	\$9,909,950 \$10,446,912	\$10,309,926 \$11,999,529
8 - East	Southeast Colorado Hospital District		Small	23	CAH*	\$12,662,414	\$13,603,085	\$14,712,315	\$15,433,400	\$16,462,659	\$19,456,769
8 - East	Spanish Peaks Regional Health Center		Small	20	CAH*		A				\$17,112,864
8 - East 8 - East	St. Thomas More Hospital Sterling Regional MedCenter	Centura Health CHI Banner Health	Small Small	25 25	CAH Rural	\$53,395,878 \$40,607,247	\$61,314,104 \$41,122,216	\$64,946,179 \$42,765,470	\$68,814,349 \$45,591,585	\$66,060,066 \$48,468,623	\$66,725,268 \$50,619,254
8 - East	Weisbrod Memorial County Hospital		Small	25	CAH*	\$4,463,965	\$4,758,290	\$4,670,195	\$5,148,828	\$6,810,276	\$8,678,926
8 - East	Wray Community District Hospital		Small	16	CAH*	\$15,108,977	\$15,273,195	\$17,512,928	\$20,596,689	\$20,968,471	\$23,958,672
8 - East 8 - East	Yuma District Hospital Colorado Plains Medical Center		Small Medium	15 50	CAH* Rural	\$41,888,745	\$43,517,880	\$45,549,999	\$44,144,999	\$45,473,999	\$35,542,503
8 - East	San Luis Valley Health Regional Medical Center	San Luis Valley	Medium	49	Rural	\$60,220,272	\$63,906,742	\$69,666,541	\$75,525,404	\$82,636,423	\$88,766,991
Total			C	551	D. 1	\$407,413,117	\$445,921,904	\$466,741,198	\$483,406,779	\$527,904,721	\$613,790,082
9 - West 9 - West	Animas Surgical Hospital Aspen Valley Hospital		Small Small	12 25	Rural CAH						\$31,767,375 \$107,284,641
9 - West	Grand River Hospital District		Small	25	CAH	\$38,961,122	\$41,895,768	\$46,420,434	\$51,681,129	\$55,338,167	\$59,066,257
	Gunnison Valley Health		Small	24	CAH	\$25,803,747	\$26,962,961	\$33,804,295	\$35,195,376	\$39,377,780	\$45,346,580
9 - West			Small	25 23	CAH* CAH						
9 - West 9 - West	Memorial Regional Health		Small								
9 - West 9 - West 9 - West 9 - West	Memorial Regional Health Middle Park Medical Center - Kremmling Pagosa Springs Medical Center		Small Small	11	CAH						\$35,570,898
9 - West 9 - West 9 - West 9 - West 9 - West	Memorial Regional Health Middle Park Medical Center - Kremmling Pagosa Springs Medical Center Pioneers Medical Center		Small Medium	11 40	CAH*	\$13,049,284	\$16,829,786	\$21,441,016	\$22,360,416	\$23,950,465	\$35,570,898 \$29,624,556
9 - West 9 - West 9 - West 9 - West 9 - West 9 - West	Memorial Regional Health Middle Park Medical Center - Kremmling Pagosa Springs Medical Center Pioneers Medical Center Rangely District Hospital		Small Medium Small	11 40 25	CAH* CAH*	\$13,049,284 \$19,163,381	\$16,829,786 \$19,713,646	\$21,441,016 \$18,012,077	\$22,360,416 \$17,725,197	\$23,950,465 \$17,246,331	
9 - West 9 - West 9 - West 9 - West 9 - West 9 - West 9 - West	Memorial Regional Health Middle Park Medical Center - Kremmling Pagosa Springs Medical Center Pioneers Medical Center		Small Medium	11 40	CAH*						\$29,624,556 \$11,222,349
9 - West 9 - West	Memorial Regional Health Middle Park Medical Center - Kremmling Pagosa Springs Medical Center Pioneers Medical Center Rangely District Hospital Southwest Health System, Inc. St. Vincent General Hospital District Delta County Memorial Hospital		Small Medium Small Small Small Medium	11 40 25 25 25 25 49	CAH* CAH* CAH CAH Rural	\$19,163,381 \$12,027,479 \$64,885,478	\$19,713,646 \$7,821,019 \$69,353,264	\$18,012,077 \$8,698,573 \$71,142,935	\$17,725,197 \$8,842,182 \$78,594,535	\$17,246,331 \$9,670,129 \$83,025,410	\$29,624,556 \$11,222,349 \$89,089,575
9 - West 9 - West	Memorial Regional Health Middle Park Medical Center - Kremmling Pagosa Springs Medical Center Pioneers Medical Center Rangely District Hospital Southwest Health System, Inc. St. Vincent General Hospital District Delta County Memorial Hospital Mercy Regional Medical Center	Centura Health CHI	Small Medium Small Small Small Medium Medium	11 40 25 25 25 25 49 82	CAH* CAH* CAH CAH Rural Rural	\$19,163,381 \$12,027,479	\$19,713,646 \$7,821,019	\$18,012,077 \$8,698,573	\$17,725,197 \$8,842,182	\$17,246,331 \$9,670,129	\$29,624,556 \$11,222,349 \$89,089,575 \$211,077,395
9 - West 9 - West 9 - West 9 - West	Memorial Regional Health Middle Park Medical Center - Kremmling Pagosa Springs Medical Center Pioneers Medical Center Rangely District Hospital Southwest Health System, Inc. St. Vincent General Hospital District Delta County Memorial Hospital Mercy Regional Medical Center Montrose Memorial Hospital St. Anthony Summit Medical Center	Centura Health CHI	Small Medium Small Small Small Medium	11 40 25 25 25 25 49	CAH* CAH* CAH CAH Rural	\$19,163,381 \$12,027,479 \$64,885,478	\$19,713,646 \$7,821,019 \$69,353,264	\$18,012,077 \$8,698,573 \$71,142,935	\$17,725,197 \$8,842,182 \$78,594,535	\$17,246,331 \$9,670,129 \$83,025,410 \$211,130,952 \$80,187,854	\$29,624,556 \$11,222,349 \$89,089,575 \$211,077,395 \$118,211,742 \$82,932,984
9 - West 9 - West	Memorial Regional Health Middle Park Medical Center - Kremmling Pagosa Springs Medical Center Pioneers Medical Center Rangely District Hospital Southwest Health System, Inc. St. Vincent General Hospital District Delta County Memorial Hospital Mercy Regional Medical Center Montrose Memorial Hospital St. Anthony Summit Medical Center UCHealth Yampa Valley Medical Center		Small Medium Small Small Medium Medium Medium Medium	11 40 25 25 25 49 82 75 35 39	CAH* CAH* CAH Rural Rural Rural Rural Rural Rural	\$19,163,381 \$12,027,479 \$64,885,478 \$145,562,969 \$46,810,081	\$19,713,646 \$7,821,019 \$69,353,264 \$166,065,908 \$50,609,314	\$18,012,077 \$8,698,573 \$71,142,935 \$185,226,734 \$63,689,808	\$17,725,197 \$8,842,182 \$78,594,535 \$200,513,202 \$74,703,857	\$17,246,331 \$9,670,129 \$83,025,410 \$211,130,952 \$80,187,854 \$81,391,016	\$29,624,556 \$11,222,349 \$89,089,575 \$211,077,395 \$118,211,742 \$82,932,984 \$102,824,259
9 - West 9 - West	Memorial Regional Health Middle Park Medical Center - Kremmling Pagosa Springs Medical Center Pioneers Medical Center Rangely District Hospital Southwest Health System, Inc. St. Vincent General Hospital District Delta County Memorial Hospital Mercy Regional Medical Center Montrose Memorial Hospital St. Anthony Summit Medical Center	Centura Health CHI	Small Medium Small Small Medium Medium Medium Medium	11 40 25 25 25 49 82 75 35	CAH* CAH CAH CAH Rural Rural Rural Rural	\$19,163,381 \$12,027,479 \$64,885,478 \$145,562,969	\$19,713,646 \$7,821,019 \$69,353,264 \$166,065,908	\$18,012,077 \$8,698,573 \$71,142,935 \$185,226,734	\$17,725,197 \$8,842,182 \$78,594,535 \$200,513,202	\$17,246,331 \$9,670,129 \$83,025,410 \$211,130,952 \$80,187,854	\$29,624,556 \$11,222,349 \$89,089,575 \$211,077,395 \$118,211,742 \$82,932,984

DOI	Hospital	System	Size	Beds		2014	2015	2016	2017	2018	2019
- Boulder	Avista Adventist Hospital	Centura Health Adventist	Large	114	Urban	\$10,335,398	\$7,331,533	\$9,786,336	\$14,866,002	\$11,911,961	\$13,499
- Boulder	Boulder Community Health		Large	167	Urban	\$26,727,765	\$28,228,160	\$25,418,718	\$30,335,927	\$35,207,193	\$26,188
- Boulder	Good Samaritan Medical Center	SCL Health	Large	234	Urban	\$11,997,010	\$13,151,595	\$13,850,751	\$15,916,647	\$14,805,090	\$11,345
Boulder tal	Longmont United Hospital	Centura Health CHI	Large	186 701	Urban	\$49,060,173	\$48,711,288	\$19,477,036 \$68,532,841	\$12,720,396 \$73,838,972	\$21,627,290 \$83,551,534	\$19,874 \$70,904
Colorado Springs	Children's Hospital Colorado Springs	Children's Hospital CO	Large	99		pened 5/28/2019	, ,				\$6,01
Colorado Springs Colorado Springs	UCHealth Grandview Hospital UCHealth Pikes Peak Regional Hospital	UCHealth UCHealth	Small Small	22 15	Urban C CAH	pened 1/1/2017				\$4,744,020 \$307,387	\$7,36 \$2,06
Colorado Springs	Penrose-St. Francis Health Services	Centura Health CHI	Large	522	Urban	\$95,766,195	\$47,124,659	\$39,819,348	\$88,949,331	\$41,989,587	\$69,52
	UCHealth Memorial Hospital Central	UCHealth	Large	553	Urban	\$131,561,028	\$48,984,507	\$58,842,716	\$65,170,797	\$85,062,737	\$101,62
tal · Denver	UCHealth Broomfield Hospital	UCHealth	Medium	<u>1112</u> 40	Urban (	\$227,327,223 pened 9/1/2016	\$96,109,166	\$98,662,064	\$154,120,127	\$132,103,731 \$8,794,809	\$180,58 \$9,96
Denver	Castle Rock Adventist Hospital	Centura Health Adventist	Medium	55	Urban	\$9,707,577	\$8,401,764	\$5,733,761	\$13,066,641	\$7,370,265	\$9,52
Denver	National Jewish Health	Contrary Unable City	Medium	46	Urban	\$2,559,155	\$2,794,817	\$2,082,207	\$2,031,325	\$1,914,950	\$2,72
Denver Denver	OrthoColorado Hospital Children's Hospital Colorado	Centura Health CHI Children's Hospital CO	Medium Large	48 465	Urban Urban	\$478,622 \$27,604,891	\$263,536 \$18,552,869	\$607,888 \$27,572,761	\$1,401,234 \$27,802,048	\$452,133 \$21,371,669	\$59 \$47,05
Denver	Denver Health Medical Center		Large	555	Urban	\$246,402,550	\$234,617,461	\$245,349,299	\$244,717,135	\$246,053,465	\$291,99
Denver	Littleton Adventist Hospital	Centura Health Adventist	Large	231	Urban	\$33,618,855	\$21,904,660	\$18,244,398	\$31,567,291	\$17,650,403	\$23,17
Denver Denver	Lutheran Medical Center North Suburban Medical Center	SCL Health HealthONE	Large Large	362 157	Urban Urban C	\$37,252,032 harges by system	\$23,776,316 until 2019	\$25,525,453	\$26,119,592	\$32,651,226	\$28,85 \$58,78
Denver	Parker Adventist Hospital	Centura Health Adventist	Large	170	Urban	\$26,907,887	\$18,365,543	\$17,598,536	\$31,379,506	\$16,194,270	\$22,02
Denver	Platte Valley Medical Center	SCL Health	Large	98	Urban	\$13,561,827	\$8,733,197	\$14,189,260	\$15,511,955	\$16,526,376	\$18,50
Denver Denver	Porter Adventist Hospital Presbyterian/St. Luke's Medical Center	Centura Health Adventist HealthONE	Large Large	368 680	Urban Urban C	\$35,621,711 harges by system	\$18,787,202 until 2019	\$14,609,957	\$33,283,213	\$14,429,750	\$18,92 \$33,82
Denver	Rose Medical Center	HealthONE	Large	402	Urban C	harges by system	until 2019				\$26,13
Denver Denver	Sky Ridge Medical Center St. Anthony Hospital	HealthONE Centura Health CHI	Large Large	284 237	Urban C Urban	harges by system \$79,335,114	until 2019 \$52,453,526	¢16 111 671	\$72,667,185	\$41,204,925	\$27,4 \$42,5
Denver	St. Anthony North Health Campus	Centura Health CHI	Large	100	Urban	\$51,948,927	\$30,866,957	\$46,414,671 \$23,678,657	\$34,508,422	\$20,246,123	\$26,9
Denver	St. Joseph Hospital	SCL Health	Large	400	Urban	\$73,543,068	\$86,732,631	\$73,476,815	\$69,375,073	\$73,491,451	\$83,7
Denver Denver	Swedish Medical Center The Medical Center of Aurora	HealthONE HealthONE	Large Large	408 346		harges by system harges by system					\$83,3 \$87,1
Denver	UCHealth University of Colorado Hospital	UCHealth	Large	699	Urban	\$243,704,378	\$110,841,007	\$106,149,863	\$131,107,072	\$146,872,424	\$164,5
Denver	HealthONE System (Charges by system until 2019	) HealthONE		2277		\$104,731,000	\$161,199,001	\$144,738,000	\$154,009,000	\$234,823,000	\$316,7
tal Ft. Collins	Banner Fort Collins Medical Center	Banner Health	Small	6238 23	Urban (	\$986,977,594 pened 4/3/2015	\$798,290,487	\$765,971,526 \$4,351,842	\$888,546,692 \$2,946,696	\$900,047,241 \$3,751,902	\$1,108,2 \$4,3
Ft. Collins	Estes Park Health	banner neuten	Small	25	CAH	\$3,291,377	\$3,229,102	\$2,220,755	\$4,432,936	\$1,622,891	\$2,1
Ft. Collins	McKee Medical Center	Banner Health	Large	115	Urban	\$8,857,258	\$5,520,283	\$6,934,529	\$9,512,419	\$10,594,613	\$12,3
Ft. Collins Ft. Collins	UCHealth Medical Center of the Rockies UCHealth Poudre Valley Hospital	UCHealth UCHealth	Large Large	174 255	Urban Urban	\$62,632,686 \$70,203,843	\$34,269,587 \$36,485,275	\$33,264,612 \$32,414,781	\$30,636,382 \$32,911,017	\$39,107,756 \$36,872,114	\$43,9 \$39,3
al	ocheater ratey hospitat	oeneatan	Luise	592	orbait	\$144,985,164	\$79,504,247	\$79,186,520	\$80,439,450	\$91,949,276	\$102,1
Grand Junction	Colorado Canyons Hospital and Medical Center		Small	25	CAH			\$1,496,857	\$1,349,651	\$1,542,218	\$1,9
Grand Junction Grand Junction	Community Hospital St. Mary's Hospital & Medical Center, Inc.	SCL Health	Medium Large	44 346	Urban Urban	\$32,995,709	\$33,331,157	\$27,313,839	\$24,714,031	\$29,362,883	\$13,53 \$40,54
tal				415		\$32,995,709	\$33,331,157	\$28,810,696	\$26,063,682	\$30,905,101	\$56,09
Greeley	UCHealth Longs Peak Hospital	UCHealth Designed to a lab	Medium	51		pened 8/31/2017	634 ((0.500	635 (74 404	620 554 244	\$6,351,472	\$11,6
Greeley tal	North Colorado Medical Center	Banner Health	Large	378 479	Urban	\$50,673,078 \$50,673,078	\$31,669,589 \$31,669,589	\$35,671,104 \$35,671,104	\$39,551,216 \$39,551,216	\$49,750,699 \$56,102,171	\$46,4 \$58,0
Pueblo	Parkview Medical Center		Large	350	Urban	\$67,768,282	\$34,349,900	\$36,451,083	\$19,359,073	\$30,754,866	\$27,2
Pueblo tal	St. Mary-Corwin Medical Center	Centura Health CHI	Large	408 758	Urban	\$38,371,292 \$106,139,574	\$12,758,890 \$47,108,790	\$15,477,551 \$51,928,634	\$29,330,439 \$48,689,512	\$10,162,384 \$40,917,250	\$11,3 \$38,5
East	Arkansas Valley Regional Medical Center		Medium	55	CAH	\$6,171,125	\$1,982,445	\$2,390,775	\$2,475,778	\$5,494,868	\$4,4
East	East Morgan County Hospital	Banner Health	Small	25	CAH	\$2,009,061	\$1,448,754	\$1,487,868	\$2,034,628	\$2,228,873	\$2,1
East	Haxtun Hospital District Heart of the Rockies Regional Medical Center		Small Small	25 25	CAH CAH	\$3,482,272	\$200,509 \$3,184,863	\$317,628 \$4,237,023	\$208,450 \$3,124,125	\$188,672 \$3,196,442	\$2,8
East	Keefe Memorial Health Service District		Small	25	CAH*	\$5,402,272	\$5,104,005	\$4,257,025	\$5,124,125	\$5,170,442	\$4
East	Kit Carson County Health Service District		Small	19	CAH*						
East	Lincoln Community Hospital Melissa Memorial Hospital		Small Small	15 15	CAH* CAH	-\$459,576	\$23,148	\$505,857		\$709,645	\$2,2 \$1,0
East	Mt. San Rafael Hospital		Small	25	CAH*	\$3,491,487	\$5,048,999	\$3,374,080	\$3,520,197	\$4,483,202	\$3,9
East	Prowers Medical Center		Small	25	CAH						\$1,0
East	Rio Grande Hospital San Luis Valley Health Conejos County Hospital	San Luis Valley	Small Small	17 17	CAH CAH	\$2,263,020 \$1,297,047	\$1,398,288 \$1,290,552	\$1,918,265 \$238,175	\$1,680,967 -\$291,611	\$1,652,714 \$402,532	\$2,6
East	Sedgwick County Health Center	San Eurs valley	Small	15	CAH*	\$863,162	\$714,865	\$625,535	\$679,470	\$837,437	\$1,0
East	Southeast Colorado Hospital District		Small	23	CAH*	\$470,319	\$462,204	\$1,014,318	\$18,176	-\$55,662	\$1
East	Spanish Peaks Regional Health Center St. Thomas More Hospital	Centura Health CHI	Small Small	20 25	CAH* CAH	\$7,586,966	\$3,250,275	\$3,012,145	\$154,330,109 \$11,179,429	\$684,037 \$3,025,201	\$9 \$4,9
East	Sterling Regional MedCenter	Banner Health	Small	25	Rural	\$2,608,163	\$2,480,575	\$3,231,955	\$3,320,557	\$3,688,824	\$3,7
East	Weisbrod Memorial County Hospital		Small	25	CAH*	\$156,289	\$328,293	\$227,764	\$344,730	\$343,170	\$
East East	Wray Community District Hospital Yuma District Hospital		Small Small	16 15	CAH* CAH*	\$713,682	\$850,348	\$796,544	\$1,178,410	\$1,245,659	\$1,4
East	Colorado Plains Medical Center		Medium	50	Rural	\$5,815,543	\$4,050,223	\$4,899,000	\$5,284,000	\$5,571,000	\$5,1
East	San Luis Valley Health Regional Medical Center	San Luis Valley	Medium	49	Rural	\$6,161,530	\$2,627,119	\$4,952,462	\$2,843,962	\$6,743,465	620.0
al West	Animas Surgical Hospital		Small	551 12	Rural	\$42,630,090	\$29,341,460	\$33,229,394	\$191,931,377	\$40,440,079	\$38,2 \$1,2
West	Aspen Valley Hospital		Small	25	CAH						\$5,8
West	Grand River Hospital District		Small	25	CAH	\$8,082,125	\$7,725,852	\$9,120,669	\$6,486,754	\$9,133,158	\$7,3
West West	Gunnison Valley Health Memorial Regional Health		Small Small	24 25	CAH CAH*	\$2,651,988	\$1,711,440	\$2,853,223	\$3,079,219	\$4,415,534	\$3,0
West	Middle Park Medical Center - Kremmling		Small	23	CAH						
West	Pagosa Springs Medical Center		Small	11	CAH	¢ 400 E75	6733 503	6407 730	6037 300	61 004 701	60
West West	Pioneers Medical Center Rangely District Hospital		Medium Small	40 25	CAH* CAH*	\$498,575 \$986,936	\$733,582 \$358,572	\$697,738 \$504,302	\$937,200 \$713,980	\$1,221,701 \$293,312	\$9
West	Southwest Health System, Inc.		Small	25	CAH						
West	St. Vincent General Hospital District		Small	25	CAH	\$1,590,801	\$717,021	\$822,242	\$886,709	\$1,145,093	\$1,7
West West	Delta County Memorial Hospital Mercy Regional Medical Center	Centura Health CHI	Medium Medium	49 82	Rural Rural	\$2,400,209 \$16,211,058	\$1,355,436 \$9,554,103	\$1,532,428 \$9,429,251	\$2,085,877 \$21,058,731	\$1,931,839 \$8,636,210	\$2,8 \$10,7
West	Montrose Memorial Hospital	centura ricatur erii	Medium	75	Rural	210,211,030	÷,,,,,,,,,,,,,,,,,,,,,,,,,,,,,,,,,,,,,	,,,,∠7,∠JI	÷,000,751	20,030,210	\$10,7
West	St. Anthony Summit Medical Center	Centura Health CHI	Medium	35	Rural	\$9,747,571	\$7,703,001	\$6,448,586	\$14,009,124	\$9,516,030	\$16,9
				39	Rural					\$3,390,155	\$5,9
West West	UCHealth Yampa Valley Medical Center Vail Health Hospital	UCHealth	Medium Medium	58	Rural	\$16,229,720	\$8,784,004	\$11,931,863	\$11,317,950	\$11,580,240	\$17,1